

Global Portable Benzene Gas Detector Market Growth 2023-2029

https://marketpublishers.com/r/G2FCF4AF6A8DEN.html

Date: May 2023

Pages: 108

Price: US\$ 3,660.00 (Single User License)

ID: G2FCF4AF6A8DEN

Abstracts

The report requires updating with new data and is sent in 48 hours after order is placed.

The global Portable Benzene Gas Detector market size is projected to grow from US\$ million in 2022 to US\$ million in 2029; it is expected to grow at a CAGR of % from 2023 to 2029.

United States market for Portable Benzene Gas Detector is estimated to increase from US\$ million in 2022 to US\$ million by 2029, at a CAGR of % from 2023 through 2029.

China market for Portable Benzene Gas Detector is estimated to increase from US\$ million in 2022 to US\$ million by 2029, at a CAGR of % from 2023 through 2029.

Europe market for Portable Benzene Gas Detector is estimated to increase from US\$ million in 2022 to US\$ million by 2029, at a CAGR of % from 2023 through 2029.

Global key Portable Benzene Gas Detector players cover Honeywell, RAE Systems, Industrial Scientific, Dr?ger, GfG Instrumentation, MSA Safety, Crowcon Detection Instruments, Ion Science and RKI Instruments, etc. In terms of revenue, the global two largest companies occupied for a share nearly % in 2022.

Portable Benzene Gas Detector is a handheld device used to detect the presence of benzene gas in the environment. Benzene is a highly toxic and carcinogenic gas that is commonly found in industrial settings such as oil refineries, chemical plants, and gas stations. The detector works by measuring the concentration of benzene in the air and alerting the user if it exceeds safe levels.



Upstream industries involved in the production of Portable Benzene Gas Detectors include manufacturers of sensors, microprocessors, and other electronic components. Downstream industries that use the product include oil and gas companies, chemical plants, and environmental monitoring agencies.

In terms of world market share, the distribution of Portable Benzene Gas Detectors is primarily concentrated in North America, Europe, and Asia-Pacific regions. The Asia-Pacific region is expected to experience the highest growth rate due to increasing industrialization and government regulations aimed at improving workplace safety.

LPI (LP Information)' newest research report, the "Portable Benzene Gas Detector Industry Forecast" looks at past sales and reviews total world Portable Benzene Gas Detector sales in 2022, providing a comprehensive analysis by region and market sector of projected Portable Benzene Gas Detector sales for 2023 through 2029. With Portable Benzene Gas Detector sales broken down by region, market sector and subsector, this report provides a detailed analysis in US\$ millions of the world Portable Benzene Gas Detector industry.

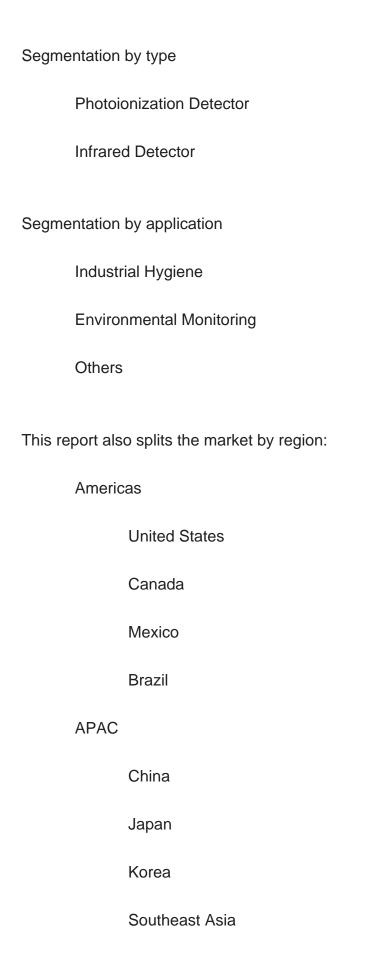
This Insight Report provides a comprehensive analysis of the global Portable Benzene Gas Detector landscape and highlights key trends related to product segmentation, company formation, revenue, and market share, latest development, and M&A activity. This report also analyzes the strategies of leading global companies with a focus on Portable Benzene Gas Detector portfolios and capabilities, market entry strategies, market positions, and geographic footprints, to better understand these firms' unique position in an accelerating global Portable Benzene Gas Detector market.

This Insight Report evaluates the key market trends, drivers, and affecting factors shaping the global outlook for Portable Benzene Gas Detector and breaks down the forecast by type, by application, geography, and market size to highlight emerging pockets of opportunity. With a transparent methodology based on hundreds of bottom-up qualitative and quantitative market inputs, this study forecast offers a highly nuanced view of the current state and future trajectory in the global Portable Benzene Gas Detector.

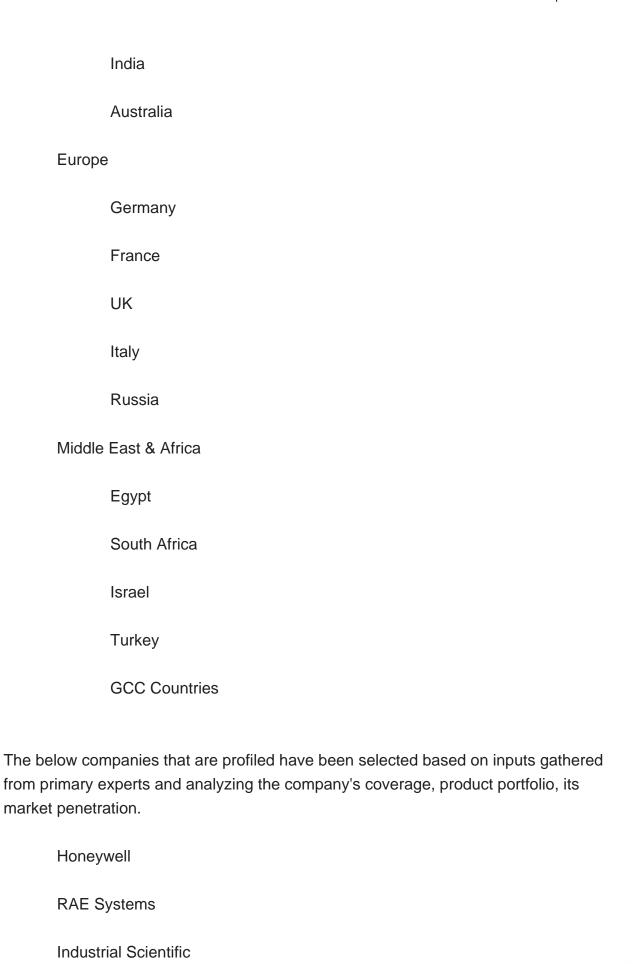
This report presents a comprehensive overview, market shares, and growth opportunities of Portable Benzene Gas Detector market by product type, application, key manufacturers and key regions and countries.

Market Segmentation:

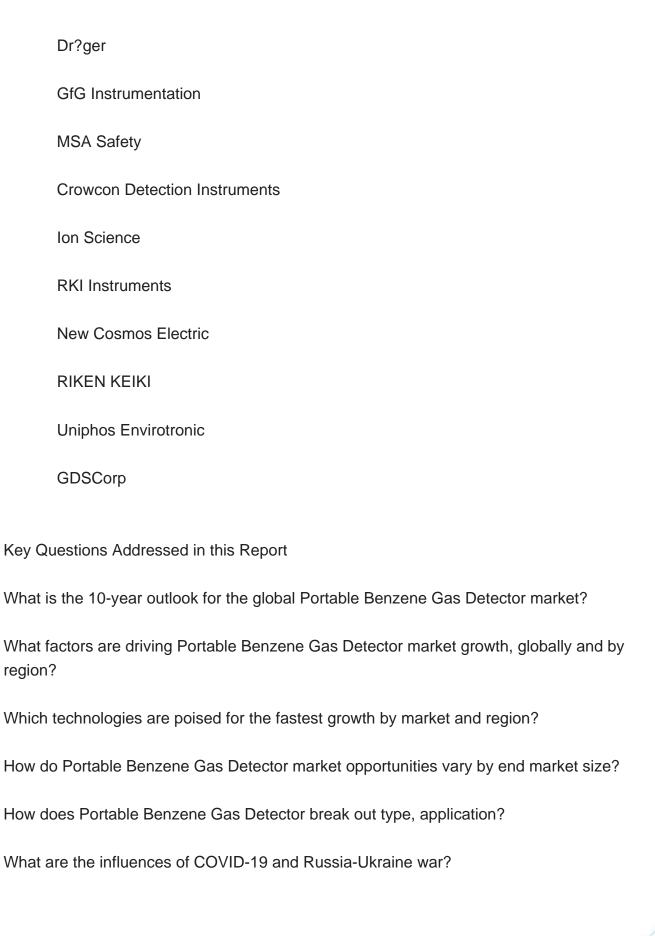














Contents

1 SCOPE OF THE REPORT

- 1.1 Market Introduction
- 1.2 Years Considered
- 1.3 Research Objectives
- 1.4 Market Research Methodology
- 1.5 Research Process and Data Source
- 1.6 Economic Indicators
- 1.7 Currency Considered
- 1.8 Market Estimation Caveats

2 EXECUTIVE SUMMARY

- 2.1 World Market Overview
 - 2.1.1 Global Portable Benzene Gas Detector Annual Sales 2018-2029
- 2.1.2 World Current & Future Analysis for Portable Benzene Gas Detector by Geographic Region, 2018, 2022 & 2029
- 2.1.3 World Current & Future Analysis for Portable Benzene Gas Detector by Country/Region, 2018, 2022 & 2029
- 2.2 Portable Benzene Gas Detector Segment by Type
 - 2.2.1 Photoionization Detector
 - 2.2.2 Infrared Detector
- 2.3 Portable Benzene Gas Detector Sales by Type
 - 2.3.1 Global Portable Benzene Gas Detector Sales Market Share by Type (2018-2023)
- 2.3.2 Global Portable Benzene Gas Detector Revenue and Market Share by Type (2018-2023)
- 2.3.3 Global Portable Benzene Gas Detector Sale Price by Type (2018-2023)
- 2.4 Portable Benzene Gas Detector Segment by Application
 - 2.4.1 Industrial Hygiene
 - 2.4.2 Environmental Monitoring
 - 2.4.3 Others
- 2.5 Portable Benzene Gas Detector Sales by Application
- 2.5.1 Global Portable Benzene Gas Detector Sale Market Share by Application (2018-2023)
- 2.5.2 Global Portable Benzene Gas Detector Revenue and Market Share by Application (2018-2023)
 - 2.5.3 Global Portable Benzene Gas Detector Sale Price by Application (2018-2023)



3 GLOBAL PORTABLE BENZENE GAS DETECTOR BY COMPANY

- 3.1 Global Portable Benzene Gas Detector Breakdown Data by Company
 - 3.1.1 Global Portable Benzene Gas Detector Annual Sales by Company (2018-2023)
- 3.1.2 Global Portable Benzene Gas Detector Sales Market Share by Company (2018-2023)
- 3.2 Global Portable Benzene Gas Detector Annual Revenue by Company (2018-2023)
 - 3.2.1 Global Portable Benzene Gas Detector Revenue by Company (2018-2023)
- 3.2.2 Global Portable Benzene Gas Detector Revenue Market Share by Company (2018-2023)
- 3.3 Global Portable Benzene Gas Detector Sale Price by Company
- 3.4 Key Manufacturers Portable Benzene Gas Detector Producing Area Distribution, Sales Area, Product Type
 - 3.4.1 Key Manufacturers Portable Benzene Gas Detector Product Location Distribution
 - 3.4.2 Players Portable Benzene Gas Detector Products Offered
- 3.5 Market Concentration Rate Analysis
 - 3.5.1 Competition Landscape Analysis
 - 3.5.2 Concentration Ratio (CR3, CR5 and CR10) & (2018-2023)
- 3.6 New Products and Potential Entrants
- 3.7 Mergers & Acquisitions, Expansion

4 WORLD HISTORIC REVIEW FOR PORTABLE BENZENE GAS DETECTOR BY GEOGRAPHIC REGION

- 4.1 World Historic Portable Benzene Gas Detector Market Size by Geographic Region (2018-2023)
- 4.1.1 Global Portable Benzene Gas Detector Annual Sales by Geographic Region (2018-2023)
- 4.1.2 Global Portable Benzene Gas Detector Annual Revenue by Geographic Region (2018-2023)
- 4.2 World Historic Portable Benzene Gas Detector Market Size by Country/Region (2018-2023)
- 4.2.1 Global Portable Benzene Gas Detector Annual Sales by Country/Region (2018-2023)
- 4.2.2 Global Portable Benzene Gas Detector Annual Revenue by Country/Region (2018-2023)
- 4.3 Americas Portable Benzene Gas Detector Sales Growth
- 4.4 APAC Portable Benzene Gas Detector Sales Growth



- 4.5 Europe Portable Benzene Gas Detector Sales Growth
- 4.6 Middle East & Africa Portable Benzene Gas Detector Sales Growth

5 AMERICAS

- 5.1 Americas Portable Benzene Gas Detector Sales by Country
- 5.1.1 Americas Portable Benzene Gas Detector Sales by Country (2018-2023)
- 5.1.2 Americas Portable Benzene Gas Detector Revenue by Country (2018-2023)
- 5.2 Americas Portable Benzene Gas Detector Sales by Type
- 5.3 Americas Portable Benzene Gas Detector Sales by Application
- 5.4 United States
- 5.5 Canada
- 5.6 Mexico
- 5.7 Brazil

6 APAC

- 6.1 APAC Portable Benzene Gas Detector Sales by Region
 - 6.1.1 APAC Portable Benzene Gas Detector Sales by Region (2018-2023)
 - 6.1.2 APAC Portable Benzene Gas Detector Revenue by Region (2018-2023)
- 6.2 APAC Portable Benzene Gas Detector Sales by Type
- 6.3 APAC Portable Benzene Gas Detector Sales by Application
- 6.4 China
- 6.5 Japan
- 6.6 South Korea
- 6.7 Southeast Asia
- 6.8 India
- 6.9 Australia
- 6.10 China Taiwan

7 EUROPE

- 7.1 Europe Portable Benzene Gas Detector by Country
- 7.1.1 Europe Portable Benzene Gas Detector Sales by Country (2018-2023)
- 7.1.2 Europe Portable Benzene Gas Detector Revenue by Country (2018-2023)
- 7.2 Europe Portable Benzene Gas Detector Sales by Type
- 7.3 Europe Portable Benzene Gas Detector Sales by Application
- 7.4 Germany
- 7.5 France



- 7.6 UK
- 7.7 Italy
- 7.8 Russia

8 MIDDLE EAST & AFRICA

- 8.1 Middle East & Africa Portable Benzene Gas Detector by Country
- 8.1.1 Middle East & Africa Portable Benzene Gas Detector Sales by Country (2018-2023)
- 8.1.2 Middle East & Africa Portable Benzene Gas Detector Revenue by Country (2018-2023)
- 8.2 Middle East & Africa Portable Benzene Gas Detector Sales by Type
- 8.3 Middle East & Africa Portable Benzene Gas Detector Sales by Application
- 8.4 Egypt
- 8.5 South Africa
- 8.6 Israel
- 8.7 Turkey
- 8.8 GCC Countries

9 MARKET DRIVERS, CHALLENGES AND TRENDS

- 9.1 Market Drivers & Growth Opportunities
- 9.2 Market Challenges & Risks
- 9.3 Industry Trends

10 MANUFACTURING COST STRUCTURE ANALYSIS

- 10.1 Raw Material and Suppliers
- 10.2 Manufacturing Cost Structure Analysis of Portable Benzene Gas Detector
- 10.3 Manufacturing Process Analysis of Portable Benzene Gas Detector
- 10.4 Industry Chain Structure of Portable Benzene Gas Detector

11 MARKETING, DISTRIBUTORS AND CUSTOMER

- 11.1 Sales Channel
 - 11.1.1 Direct Channels
 - 11.1.2 Indirect Channels
- 11.2 Portable Benzene Gas Detector Distributors
- 11.3 Portable Benzene Gas Detector Customer



12 WORLD FORECAST REVIEW FOR PORTABLE BENZENE GAS DETECTOR BY GEOGRAPHIC REGION

- 12.1 Global Portable Benzene Gas Detector Market Size Forecast by Region
 - 12.1.1 Global Portable Benzene Gas Detector Forecast by Region (2024-2029)
- 12.1.2 Global Portable Benzene Gas Detector Annual Revenue Forecast by Region (2024-2029)
- 12.2 Americas Forecast by Country
- 12.3 APAC Forecast by Region
- 12.4 Europe Forecast by Country
- 12.5 Middle East & Africa Forecast by Country
- 12.6 Global Portable Benzene Gas Detector Forecast by Type
- 12.7 Global Portable Benzene Gas Detector Forecast by Application

13 KEY PLAYERS ANALYSIS

- 13.1 Honeywell
 - 13.1.1 Honeywell Company Information
- 13.1.2 Honeywell Portable Benzene Gas Detector Product Portfolios and Specifications
- 13.1.3 Honeywell Portable Benzene Gas Detector Sales, Revenue, Price and Gross Margin (2018-2023)
 - 13.1.4 Honeywell Main Business Overview
 - 13.1.5 Honeywell Latest Developments
- 13.2 RAE Systems
 - 13.2.1 RAE Systems Company Information
- 13.2.2 RAE Systems Portable Benzene Gas Detector Product Portfolios and Specifications
- 13.2.3 RAE Systems Portable Benzene Gas Detector Sales, Revenue, Price and Gross Margin (2018-2023)
 - 13.2.4 RAE Systems Main Business Overview
 - 13.2.5 RAE Systems Latest Developments
- 13.3 Industrial Scientific
 - 13.3.1 Industrial Scientific Company Information
- 13.3.2 Industrial Scientific Portable Benzene Gas Detector Product Portfolios and Specifications
- 13.3.3 Industrial Scientific Portable Benzene Gas Detector Sales, Revenue, Price and Gross Margin (2018-2023)



- 13.3.4 Industrial Scientific Main Business Overview
- 13.3.5 Industrial Scientific Latest Developments
- 13.4 Dr?ger
 - 13.4.1 Dr?ger Company Information
 - 13.4.2 Dr?ger Portable Benzene Gas Detector Product Portfolios and Specifications
- 13.4.3 Dr?ger Portable Benzene Gas Detector Sales, Revenue, Price and Gross Margin (2018-2023)
 - 13.4.4 Dr?ger Main Business Overview
 - 13.4.5 Dr?ger Latest Developments
- 13.5 GfG Instrumentation
 - 13.5.1 GfG Instrumentation Company Information
- 13.5.2 GfG Instrumentation Portable Benzene Gas Detector Product Portfolios and Specifications
- 13.5.3 GfG Instrumentation Portable Benzene Gas Detector Sales, Revenue, Price and Gross Margin (2018-2023)
 - 13.5.4 GfG Instrumentation Main Business Overview
 - 13.5.5 GfG Instrumentation Latest Developments
- 13.6 MSA Safety
 - 13.6.1 MSA Safety Company Information
- 13.6.2 MSA Safety Portable Benzene Gas Detector Product Portfolios and Specifications
- 13.6.3 MSA Safety Portable Benzene Gas Detector Sales, Revenue, Price and Gross Margin (2018-2023)
 - 13.6.4 MSA Safety Main Business Overview
 - 13.6.5 MSA Safety Latest Developments
- 13.7 Crowcon Detection Instruments
 - 13.7.1 Crowcon Detection Instruments Company Information
- 13.7.2 Crowcon Detection Instruments Portable Benzene Gas Detector Product
- Portfolios and Specifications
 - 13.7.3 Crowcon Detection Instruments Portable Benzene Gas Detector Sales,
- Revenue, Price and Gross Margin (2018-2023)
 - 13.7.4 Crowcon Detection Instruments Main Business Overview
 - 13.7.5 Crowcon Detection Instruments Latest Developments
- 13.8 Ion Science
 - 13.8.1 Ion Science Company Information
- 13.8.2 Ion Science Portable Benzene Gas Detector Product Portfolios and Specifications
- 13.8.3 Ion Science Portable Benzene Gas Detector Sales, Revenue, Price and Gross Margin (2018-2023)



- 13.8.4 Ion Science Main Business Overview
- 13.8.5 Ion Science Latest Developments
- 13.9 RKI Instruments
 - 13.9.1 RKI Instruments Company Information
- 13.9.2 RKI Instruments Portable Benzene Gas Detector Product Portfolios and Specifications
- 13.9.3 RKI Instruments Portable Benzene Gas Detector Sales, Revenue, Price and Gross Margin (2018-2023)
 - 13.9.4 RKI Instruments Main Business Overview
 - 13.9.5 RKI Instruments Latest Developments
- 13.10 New Cosmos Electric
 - 13.10.1 New Cosmos Electric Company Information
- 13.10.2 New Cosmos Electric Portable Benzene Gas Detector Product Portfolios and Specifications
- 13.10.3 New Cosmos Electric Portable Benzene Gas Detector Sales, Revenue, Price and Gross Margin (2018-2023)
 - 13.10.4 New Cosmos Electric Main Business Overview
 - 13.10.5 New Cosmos Electric Latest Developments
- 13.11 RIKEN KEIKI
 - 13.11.1 RIKEN KEIKI Company Information
- 13.11.2 RIKEN KEIKI Portable Benzene Gas Detector Product Portfolios and Specifications
- 13.11.3 RIKEN KEIKI Portable Benzene Gas Detector Sales, Revenue, Price and Gross Margin (2018-2023)
 - 13.11.4 RIKEN KEIKI Main Business Overview
 - 13.11.5 RIKEN KEIKI Latest Developments
- 13.12 Uniphos Envirotronic
 - 13.12.1 Uniphos Envirotronic Company Information
- 13.12.2 Uniphos Envirotronic Portable Benzene Gas Detector Product Portfolios and Specifications
- 13.12.3 Uniphos Envirotronic Portable Benzene Gas Detector Sales, Revenue, Price and Gross Margin (2018-2023)
 - 13.12.4 Uniphos Envirotronic Main Business Overview
 - 13.12.5 Uniphos Envirotronic Latest Developments
- 13.13 GDSCorp
 - 13.13.1 GDSCorp Company Information
- 13.13.2 GDSCorp Portable Benzene Gas Detector Product Portfolios and Specifications
- 13.13.3 GDSCorp Portable Benzene Gas Detector Sales, Revenue, Price and Gross



Margin (2018-2023)
13.13.4 GDSCorp Main Business Overview
13.13.5 GDSCorp Latest Developments

14 RESEARCH FINDINGS AND CONCLUSION



List Of Tables

LIST OF TABLES

- Table 1. Portable Benzene Gas Detector Annual Sales CAGR by Geographic Region (2018, 2022 & 2029) & (\$ millions)
- Table 2. Portable Benzene Gas Detector Annual Sales CAGR by Country/Region (2018, 2022 & 2029) & (\$ millions)
- Table 3. Major Players of Photoionization Detector
- Table 4. Major Players of Infrared Detector
- Table 5. Global Portable Benzene Gas Detector Sales by Type (2018-2023) & (Units)
- Table 6. Global Portable Benzene Gas Detector Sales Market Share by Type (2018-2023)
- Table 7. Global Portable Benzene Gas Detector Revenue by Type (2018-2023) & (\$ million)
- Table 8. Global Portable Benzene Gas Detector Revenue Market Share by Type (2018-2023)
- Table 9. Global Portable Benzene Gas Detector Sale Price by Type (2018-2023) & (US\$/Unit)
- Table 10. Global Portable Benzene Gas Detector Sales by Application (2018-2023) & (Units)
- Table 11. Global Portable Benzene Gas Detector Sales Market Share by Application (2018-2023)
- Table 12. Global Portable Benzene Gas Detector Revenue by Application (2018-2023)
- Table 13. Global Portable Benzene Gas Detector Revenue Market Share by Application (2018-2023)
- Table 14. Global Portable Benzene Gas Detector Sale Price by Application (2018-2023) & (US\$/Unit)
- Table 15. Global Portable Benzene Gas Detector Sales by Company (2018-2023) & (Units)
- Table 16. Global Portable Benzene Gas Detector Sales Market Share by Company (2018-2023)
- Table 17. Global Portable Benzene Gas Detector Revenue by Company (2018-2023) (\$ Millions)
- Table 18. Global Portable Benzene Gas Detector Revenue Market Share by Company (2018-2023)
- Table 19. Global Portable Benzene Gas Detector Sale Price by Company (2018-2023) & (US\$/Unit)
- Table 20. Key Manufacturers Portable Benzene Gas Detector Producing Area



Distribution and Sales Area

Table 21. Players Portable Benzene Gas Detector Products Offered

Table 22. Portable Benzene Gas Detector Concentration Ratio (CR3, CR5 and CR10) & (2018-2023)

Table 23. New Products and Potential Entrants

Table 24. Mergers & Acquisitions, Expansion

Table 25. Global Portable Benzene Gas Detector Sales by Geographic Region (2018-2023) & (Units)

Table 26. Global Portable Benzene Gas Detector Sales Market Share Geographic Region (2018-2023)

Table 27. Global Portable Benzene Gas Detector Revenue by Geographic Region (2018-2023) & (\$ millions)

Table 28. Global Portable Benzene Gas Detector Revenue Market Share by Geographic Region (2018-2023)

Table 29. Global Portable Benzene Gas Detector Sales by Country/Region (2018-2023) & (Units)

Table 30. Global Portable Benzene Gas Detector Sales Market Share by Country/Region (2018-2023)

Table 31. Global Portable Benzene Gas Detector Revenue by Country/Region (2018-2023) & (\$ millions)

Table 32. Global Portable Benzene Gas Detector Revenue Market Share by Country/Region (2018-2023)

Table 33. Americas Portable Benzene Gas Detector Sales by Country (2018-2023) & (Units)

Table 34. Americas Portable Benzene Gas Detector Sales Market Share by Country (2018-2023)

Table 35. Americas Portable Benzene Gas Detector Revenue by Country (2018-2023) & (\$ Millions)

Table 36. Americas Portable Benzene Gas Detector Revenue Market Share by Country (2018-2023)

Table 37. Americas Portable Benzene Gas Detector Sales by Type (2018-2023) & (Units)

Table 38. Americas Portable Benzene Gas Detector Sales by Application (2018-2023) & (Units)

Table 39. APAC Portable Benzene Gas Detector Sales by Region (2018-2023) & (Units)

Table 40. APAC Portable Benzene Gas Detector Sales Market Share by Region (2018-2023)

Table 41. APAC Portable Benzene Gas Detector Revenue by Region (2018-2023) & (\$



Millions)

Table 42. APAC Portable Benzene Gas Detector Revenue Market Share by Region (2018-2023)

Table 43. APAC Portable Benzene Gas Detector Sales by Type (2018-2023) & (Units)

Table 44. APAC Portable Benzene Gas Detector Sales by Application (2018-2023) & (Units)

Table 45. Europe Portable Benzene Gas Detector Sales by Country (2018-2023) & (Units)

Table 46. Europe Portable Benzene Gas Detector Sales Market Share by Country (2018-2023)

Table 47. Europe Portable Benzene Gas Detector Revenue by Country (2018-2023) & (\$ Millions)

Table 48. Europe Portable Benzene Gas Detector Revenue Market Share by Country (2018-2023)

Table 49. Europe Portable Benzene Gas Detector Sales by Type (2018-2023) & (Units)

Table 50. Europe Portable Benzene Gas Detector Sales by Application (2018-2023) & (Units)

Table 51. Middle East & Africa Portable Benzene Gas Detector Sales by Country (2018-2023) & (Units)

Table 52. Middle East & Africa Portable Benzene Gas Detector Sales Market Share by Country (2018-2023)

Table 53. Middle East & Africa Portable Benzene Gas Detector Revenue by Country (2018-2023) & (\$ Millions)

Table 54. Middle East & Africa Portable Benzene Gas Detector Revenue Market Share by Country (2018-2023)

Table 55. Middle East & Africa Portable Benzene Gas Detector Sales by Type (2018-2023) & (Units)

Table 56. Middle East & Africa Portable Benzene Gas Detector Sales by Application (2018-2023) & (Units)

Table 57. Key Market Drivers & Growth Opportunities of Portable Benzene Gas Detector

Table 58. Key Market Challenges & Risks of Portable Benzene Gas Detector

Table 59. Key Industry Trends of Portable Benzene Gas Detector

Table 60. Portable Benzene Gas Detector Raw Material

Table 61. Key Suppliers of Raw Materials

Table 62. Portable Benzene Gas Detector Distributors List

Table 63. Portable Benzene Gas Detector Customer List

Table 64. Global Portable Benzene Gas Detector Sales Forecast by Region (2024-2029) & (Units)



Table 65. Global Portable Benzene Gas Detector Revenue Forecast by Region (2024-2029) & (\$ millions)

Table 66. Americas Portable Benzene Gas Detector Sales Forecast by Country (2024-2029) & (Units)

Table 67. Americas Portable Benzene Gas Detector Revenue Forecast by Country (2024-2029) & (\$ millions)

Table 68. APAC Portable Benzene Gas Detector Sales Forecast by Region (2024-2029) & (Units)

Table 69. APAC Portable Benzene Gas Detector Revenue Forecast by Region (2024-2029) & (\$ millions)

Table 70. Europe Portable Benzene Gas Detector Sales Forecast by Country (2024-2029) & (Units)

Table 71. Europe Portable Benzene Gas Detector Revenue Forecast by Country (2024-2029) & (\$ millions)

Table 72. Middle East & Africa Portable Benzene Gas Detector Sales Forecast by Country (2024-2029) & (Units)

Table 73. Middle East & Africa Portable Benzene Gas Detector Revenue Forecast by Country (2024-2029) & (\$ millions)

Table 74. Global Portable Benzene Gas Detector Sales Forecast by Type (2024-2029) & (Units)

Table 75. Global Portable Benzene Gas Detector Revenue Forecast by Type (2024-2029) & (\$ Millions)

Table 76. Global Portable Benzene Gas Detector Sales Forecast by Application (2024-2029) & (Units)

Table 77. Global Portable Benzene Gas Detector Revenue Forecast by Application (2024-2029) & (\$ Millions)

Table 78. Honeywell Basic Information, Portable Benzene Gas Detector Manufacturing Base, Sales Area and Its Competitors

Table 79. Honeywell Portable Benzene Gas Detector Product Portfolios and Specifications

Table 80. Honeywell Portable Benzene Gas Detector Sales (Units), Revenue (\$ Million), Price (US\$/Unit) and Gross Margin (2018-2023)

Table 81. Honeywell Main Business

Table 82. Honeywell Latest Developments

Table 83. RAE Systems Basic Information, Portable Benzene Gas Detector Manufacturing Base, Sales Area and Its Competitors

Table 84. RAE Systems Portable Benzene Gas Detector Product Portfolios and Specifications

Table 85. RAE Systems Portable Benzene Gas Detector Sales (Units), Revenue (\$



Million), Price (US\$/Unit) and Gross Margin (2018-2023)

Table 86. RAE Systems Main Business

Table 87. RAE Systems Latest Developments

Table 88. Industrial Scientific Basic Information, Portable Benzene Gas Detector

Manufacturing Base, Sales Area and Its Competitors

Table 89. Industrial Scientific Portable Benzene Gas Detector Product Portfolios and Specifications

Table 90. Industrial Scientific Portable Benzene Gas Detector Sales (Units), Revenue (\$ Million), Price (US\$/Unit) and Gross Margin (2018-2023)

Table 91. Industrial Scientific Main Business

Table 92. Industrial Scientific Latest Developments

Table 93. Dr?ger Basic Information, Portable Benzene Gas Detector Manufacturing

Base, Sales Area and Its Competitors

Table 94. Dr?ger Portable Benzene Gas Detector Product Portfolios and Specifications

Table 95. Dr?ger Portable Benzene Gas Detector Sales (Units), Revenue (\$ Million),

Price (US\$/Unit) and Gross Margin (2018-2023)

Table 96. Dr?ger Main Business

Table 97. Dr?ger Latest Developments

Table 98. GfG Instrumentation Basic Information, Portable Benzene Gas Detector

Manufacturing Base, Sales Area and Its Competitors

Table 99. GfG Instrumentation Portable Benzene Gas Detector Product Portfolios and Specifications

Table 100. GfG Instrumentation Portable Benzene Gas Detector Sales (Units), Revenue

(\$ Million), Price (US\$/Unit) and Gross Margin (2018-2023)

Table 101. GfG Instrumentation Main Business

Table 102. GfG Instrumentation Latest Developments

Table 103. MSA Safety Basic Information, Portable Benzene Gas Detector

Manufacturing Base, Sales Area and Its Competitors

Table 104. MSA Safety Portable Benzene Gas Detector Product Portfolios and Specifications

Table 105. MSA Safety Portable Benzene Gas Detector Sales (Units), Revenue (\$

Million), Price (US\$/Unit) and Gross Margin (2018-2023)

Table 106. MSA Safety Main Business

Table 107. MSA Safety Latest Developments

Table 108. Crowcon Detection Instruments Basic Information, Portable Benzene Gas

Detector Manufacturing Base, Sales Area and Its Competitors

Table 109. Crowcon Detection Instruments Portable Benzene Gas Detector Product Portfolios and Specifications

Table 110. Crowcon Detection Instruments Portable Benzene Gas Detector Sales



(Units), Revenue (\$ Million), Price (US\$/Unit) and Gross Margin (2018-2023)

Table 111. Crowcon Detection Instruments Main Business

Table 112. Crowcon Detection Instruments Latest Developments

Table 113. Ion Science Basic Information, Portable Benzene Gas Detector

Manufacturing Base, Sales Area and Its Competitors

Table 114. Ion Science Portable Benzene Gas Detector Product Portfolios and Specifications

Table 115. Ion Science Portable Benzene Gas Detector Sales (Units), Revenue (\$

Million), Price (US\$/Unit) and Gross Margin (2018-2023)

Table 116. Ion Science Main Business

Table 117. Ion Science Latest Developments

Table 118. RKI Instruments Basic Information, Portable Benzene Gas Detector

Manufacturing Base, Sales Area and Its Competitors

Table 119. RKI Instruments Portable Benzene Gas Detector Product Portfolios and Specifications

Table 120. RKI Instruments Portable Benzene Gas Detector Sales (Units), Revenue (\$

Million), Price (US\$/Unit) and Gross Margin (2018-2023)

Table 121. RKI Instruments Main Business

Table 122. RKI Instruments Latest Developments

Table 123. New Cosmos Electric Basic Information, Portable Benzene Gas Detector

Manufacturing Base, Sales Area and Its Competitors

Table 124. New Cosmos Electric Portable Benzene Gas Detector Product Portfolios and Specifications

Table 125. New Cosmos Electric Portable Benzene Gas Detector Sales (Units),

Revenue (\$ Million), Price (US\$/Unit) and Gross Margin (2018-2023)

Table 126. New Cosmos Electric Main Business

Table 127. New Cosmos Electric Latest Developments

Table 128. RIKEN KEIKI Basic Information, Portable Benzene Gas Detector

Manufacturing Base, Sales Area and Its Competitors

Table 129. RIKEN KEIKI Portable Benzene Gas Detector Product Portfolios and Specifications

Table 130. RIKEN KEIKI Portable Benzene Gas Detector Sales (Units), Revenue (\$

Million), Price (US\$/Unit) and Gross Margin (2018-2023)

Table 131. RIKEN KEIKI Main Business

Table 132. RIKEN KEIKI Latest Developments

Table 133. Uniphos Envirotronic Basic Information, Portable Benzene Gas Detector

Manufacturing Base, Sales Area and Its Competitors

Table 134. Uniphos Envirotronic Portable Benzene Gas Detector Product Portfolios and Specifications



Table 135. Uniphos Envirotronic Portable Benzene Gas Detector Sales (Units),

Revenue (\$ Million), Price (US\$/Unit) and Gross Margin (2018-2023)

Table 136. Uniphos Envirotronic Main Business

Table 137. Uniphos Envirotronic Latest Developments

Table 138. GDSCorp Basic Information, Portable Benzene Gas Detector Manufacturing

Base, Sales Area and Its Competitors

Table 139. GDSCorp Portable Benzene Gas Detector Product Portfolios and

Specifications

Table 140. GDSCorp Portable Benzene Gas Detector Sales (Units), Revenue (\$

Million), Price (US\$/Unit) and Gross Margin (2018-2023)

Table 141. GDSCorp Main Business

Table 142. GDSCorp Latest Developments



List Of Figures

LIST OF FIGURES

- Figure 1. Picture of Portable Benzene Gas Detector
- Figure 2. Portable Benzene Gas Detector Report Years Considered
- Figure 3. Research Objectives
- Figure 4. Research Methodology
- Figure 5. Research Process and Data Source
- Figure 6. Global Portable Benzene Gas Detector Sales Growth Rate 2018-2029 (Units)
- Figure 7. Global Portable Benzene Gas Detector Revenue Growth Rate 2018-2029 (\$ Millions)
- Figure 8. Portable Benzene Gas Detector Sales by Region (2018, 2022 & 2029) & (\$ Millions)
- Figure 9. Product Picture of Photoionization Detector
- Figure 10. Product Picture of Infrared Detector
- Figure 11. Global Portable Benzene Gas Detector Sales Market Share by Type in 2022
- Figure 12. Global Portable Benzene Gas Detector Revenue Market Share by Type (2018-2023)
- Figure 13. Portable Benzene Gas Detector Consumed in Industrial Hygiene
- Figure 14. Global Portable Benzene Gas Detector Market: Industrial Hygiene (2018-2023) & (Units)
- Figure 15. Portable Benzene Gas Detector Consumed in Environmental Monitoring
- Figure 16. Global Portable Benzene Gas Detector Market: Environmental Monitoring (2018-2023) & (Units)
- Figure 17. Portable Benzene Gas Detector Consumed in Others
- Figure 18. Global Portable Benzene Gas Detector Market: Others (2018-2023) & (Units)
- Figure 19. Global Portable Benzene Gas Detector Sales Market Share by Application (2022)
- Figure 20. Global Portable Benzene Gas Detector Revenue Market Share by Application in 2022
- Figure 21. Portable Benzene Gas Detector Sales Market by Company in 2022 (Units)
- Figure 22. Global Portable Benzene Gas Detector Sales Market Share by Company in 2022
- Figure 23. Portable Benzene Gas Detector Revenue Market by Company in 2022 (\$ Million)
- Figure 24. Global Portable Benzene Gas Detector Revenue Market Share by Company in 2022
- Figure 25. Global Portable Benzene Gas Detector Sales Market Share by Geographic



Region (2018-2023)

Figure 26. Global Portable Benzene Gas Detector Revenue Market Share by Geographic Region in 2022

Figure 27. Americas Portable Benzene Gas Detector Sales 2018-2023 (Units)

Figure 28. Americas Portable Benzene Gas Detector Revenue 2018-2023 (\$ Millions)

Figure 29. APAC Portable Benzene Gas Detector Sales 2018-2023 (Units)

Figure 30. APAC Portable Benzene Gas Detector Revenue 2018-2023 (\$ Millions)

Figure 31. Europe Portable Benzene Gas Detector Sales 2018-2023 (Units)

Figure 32. Europe Portable Benzene Gas Detector Revenue 2018-2023 (\$ Millions)

Figure 33. Middle East & Africa Portable Benzene Gas Detector Sales 2018-2023 (Units)

Figure 34. Middle East & Africa Portable Benzene Gas Detector Revenue 2018-2023 (\$ Millions)

Figure 35. Americas Portable Benzene Gas Detector Sales Market Share by Country in 2022

Figure 36. Americas Portable Benzene Gas Detector Revenue Market Share by Country in 2022

Figure 37. Americas Portable Benzene Gas Detector Sales Market Share by Type (2018-2023)

Figure 38. Americas Portable Benzene Gas Detector Sales Market Share by Application (2018-2023)

Figure 39. United States Portable Benzene Gas Detector Revenue Growth 2018-2023 (\$ Millions)

Figure 40. Canada Portable Benzene Gas Detector Revenue Growth 2018-2023 (\$ Millions)

Figure 41. Mexico Portable Benzene Gas Detector Revenue Growth 2018-2023 (\$ Millions)

Figure 42. Brazil Portable Benzene Gas Detector Revenue Growth 2018-2023 (\$ Millions)

Figure 43. APAC Portable Benzene Gas Detector Sales Market Share by Region in 2022

Figure 44. APAC Portable Benzene Gas Detector Revenue Market Share by Regions in 2022

Figure 45. APAC Portable Benzene Gas Detector Sales Market Share by Type (2018-2023)

Figure 46. APAC Portable Benzene Gas Detector Sales Market Share by Application (2018-2023)

Figure 47. China Portable Benzene Gas Detector Revenue Growth 2018-2023 (\$ Millions)



- Figure 48. Japan Portable Benzene Gas Detector Revenue Growth 2018-2023 (\$ Millions)
- Figure 49. South Korea Portable Benzene Gas Detector Revenue Growth 2018-2023 (\$ Millions)
- Figure 50. Southeast Asia Portable Benzene Gas Detector Revenue Growth 2018-2023 (\$ Millions)
- Figure 51. India Portable Benzene Gas Detector Revenue Growth 2018-2023 (\$ Millions)
- Figure 52. Australia Portable Benzene Gas Detector Revenue Growth 2018-2023 (\$ Millions)
- Figure 53. China Taiwan Portable Benzene Gas Detector Revenue Growth 2018-2023 (\$ Millions)
- Figure 54. Europe Portable Benzene Gas Detector Sales Market Share by Country in 2022
- Figure 55. Europe Portable Benzene Gas Detector Revenue Market Share by Country in 2022
- Figure 56. Europe Portable Benzene Gas Detector Sales Market Share by Type (2018-2023)
- Figure 57. Europe Portable Benzene Gas Detector Sales Market Share by Application (2018-2023)
- Figure 58. Germany Portable Benzene Gas Detector Revenue Growth 2018-2023 (\$ Millions)
- Figure 59. France Portable Benzene Gas Detector Revenue Growth 2018-2023 (\$ Millions)
- Figure 60. UK Portable Benzene Gas Detector Revenue Growth 2018-2023 (\$ Millions)
- Figure 61. Italy Portable Benzene Gas Detector Revenue Growth 2018-2023 (\$ Millions)
- Figure 62. Russia Portable Benzene Gas Detector Revenue Growth 2018-2023 (\$ Millions)
- Figure 63. Middle East & Africa Portable Benzene Gas Detector Sales Market Share by Country in 2022
- Figure 64. Middle East & Africa Portable Benzene Gas Detector Revenue Market Share by Country in 2022
- Figure 65. Middle East & Africa Portable Benzene Gas Detector Sales Market Share by Type (2018-2023)
- Figure 66. Middle East & Africa Portable Benzene Gas Detector Sales Market Share by Application (2018-2023)
- Figure 67. Egypt Portable Benzene Gas Detector Revenue Growth 2018-2023 (\$ Millions)
- Figure 68. South Africa Portable Benzene Gas Detector Revenue Growth 2018-2023 (\$



Millions)

Figure 69. Israel Portable Benzene Gas Detector Revenue Growth 2018-2023 (\$ Millions)

Figure 70. Turkey Portable Benzene Gas Detector Revenue Growth 2018-2023 (\$ Millions)

Figure 71. GCC Country Portable Benzene Gas Detector Revenue Growth 2018-2023 (\$ Millions)

Figure 72. Manufacturing Cost Structure Analysis of Portable Benzene Gas Detector in 2022

Figure 73. Manufacturing Process Analysis of Portable Benzene Gas Detector

Figure 74. Industry Chain Structure of Portable Benzene Gas Detector

Figure 75. Channels of Distribution

Figure 76. Global Portable Benzene Gas Detector Sales Market Forecast by Region (2024-2029)

Figure 77. Global Portable Benzene Gas Detector Revenue Market Share Forecast by Region (2024-2029)

Figure 78. Global Portable Benzene Gas Detector Sales Market Share Forecast by Type (2024-2029)

Figure 79. Global Portable Benzene Gas Detector Revenue Market Share Forecast by Type (2024-2029)

Figure 80. Global Portable Benzene Gas Detector Sales Market Share Forecast by Application (2024-2029)

Figure 81. Global Portable Benzene Gas Detector Revenue Market Share Forecast by Application (2024-2029)



I would like to order

Product name: Global Portable Benzene Gas Detector Market Growth 2023-2029

Product link: https://marketpublishers.com/r/G2FCF4AF6A8DEN.html

Price: US\$ 3,660.00 (Single User License / Electronic Delivery)

If you want to order Corporate License or Hard Copy, please, contact our Customer

Service:

info@marketpublishers.com

Payment

To pay by Credit Card (Visa, MasterCard, American Express, PayPal), please, click button on product page https://marketpublishers.com/r/G2FCF4AF6A8DEN.html

To pay by Wire Transfer, please, fill in your contact details in the form below:

First name:		
Last name:		
Email:		
Company:		
Address:		
City:		
Zip code:		
Country:		
Tel:		
Fax:		
Your message:		
	**All fields are required	
	Custumer signature	

Please, note that by ordering from marketpublishers.com you are agreeing to our Terms & Conditions at https://marketpublishers.com/docs/terms.html

To place an order via fax simply print this form, fill in the information below and fax the completed form to +44 20 7900 3970