

# Global Pool Outdoor Shower Market Growth 2024-2030

https://marketpublishers.com/r/G7B2CB647BBBEN.html

Date: June 2024

Pages: 136

Price: US\$ 3,660.00 (Single User License)

ID: G7B2CB647BBBEN

#### **Abstracts**

The report requires updating with new data and is sent in 48 hours after order is placed.

According to our LPI (LP Information) latest study, the global Pool Outdoor Shower market size was valued at US\$ million in 2023. With growing demand in downstream market, the Pool Outdoor Shower is forecast to a readjusted size of US\$ million by 2030 with a CAGR of % during review period.

The research report highlights the growth potential of the global Pool Outdoor Shower market. Pool Outdoor Shower are expected to show stable growth in the future market. However, product differentiation, reducing costs, and supply chain optimization remain crucial for the widespread adoption of Pool Outdoor Shower. Market players need to invest in research and development, forge strategic partnerships, and align their offerings with evolving consumer preferences to capitalize on the immense opportunities presented by the Pool Outdoor Shower market.

#### Key Features:

The report on Pool Outdoor Shower market reflects various aspects and provide valuable insights into the industry.

Market Size and Growth: The research report provide an overview of the current size and growth of the Pool Outdoor Shower market. It may include historical data, market segmentation by Type (e.g., Detached, Wall-mounted), and regional breakdowns.

Market Drivers and Challenges: The report can identify and analyse the factors driving the growth of the Pool Outdoor Shower market, such as government regulations,



environmental concerns, technological advancements, and changing consumer preferences. It can also highlight the challenges faced by the industry, including infrastructure limitations, range anxiety, and high upfront costs.

Competitive Landscape: The research report provides analysis of the competitive landscape within the Pool Outdoor Shower market. It includes profiles of key players, their market share, strategies, and product offerings. The report can also highlight emerging players and their potential impact on the market.

Technological Developments: The research report can delve into the latest technological developments in the Pool Outdoor Shower industry. This include advancements in Pool Outdoor Shower technology, Pool Outdoor Shower new entrants, Pool Outdoor Shower new investment, and other innovations that are shaping the future of Pool Outdoor Shower.

Downstream Procumbent Preference: The report can shed light on customer procumbent behaviour and adoption trends in the Pool Outdoor Shower market. It includes factors influencing customer 'purchasing decisions, preferences for Pool Outdoor Shower product.

Government Policies and Incentives: The research report analyse the impact of government policies and incentives on the Pool Outdoor Shower market. This may include an assessment of regulatory frameworks, subsidies, tax incentives, and other measures aimed at promoting Pool Outdoor Shower market. The report also evaluates the effectiveness of these policies in driving market growth.

Environmental Impact and Sustainability: The research report assess the environmental impact and sustainability aspects of the Pool Outdoor Shower market.

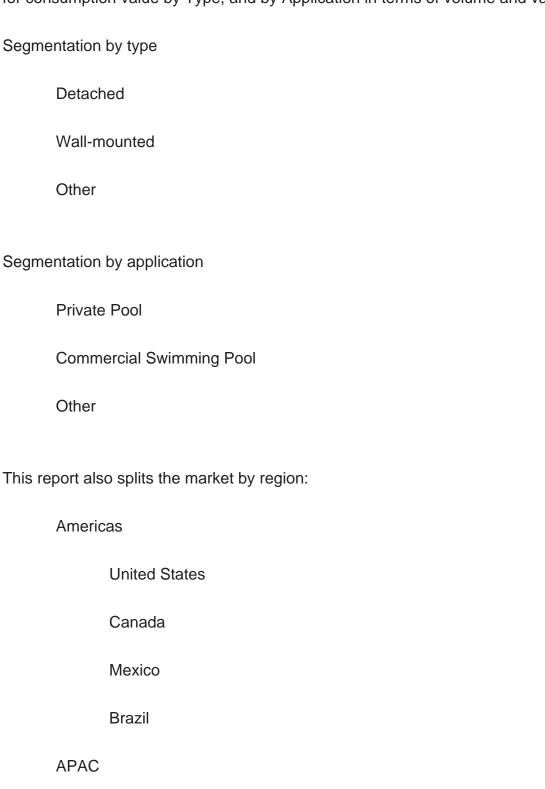
Market Forecasts and Future Outlook: Based on the analysis conducted, the research report provide market forecasts and outlook for the Pool Outdoor Shower industry. This includes projections of market size, growth rates, regional trends, and predictions on technological advancements and policy developments.

Recommendations and Opportunities: The report conclude with recommendations for industry stakeholders, policymakers, and investors. It highlights potential opportunities for market players to capitalize on emerging trends, overcome challenges, and contribute to the growth and development of the Pool Outdoor Shower market.



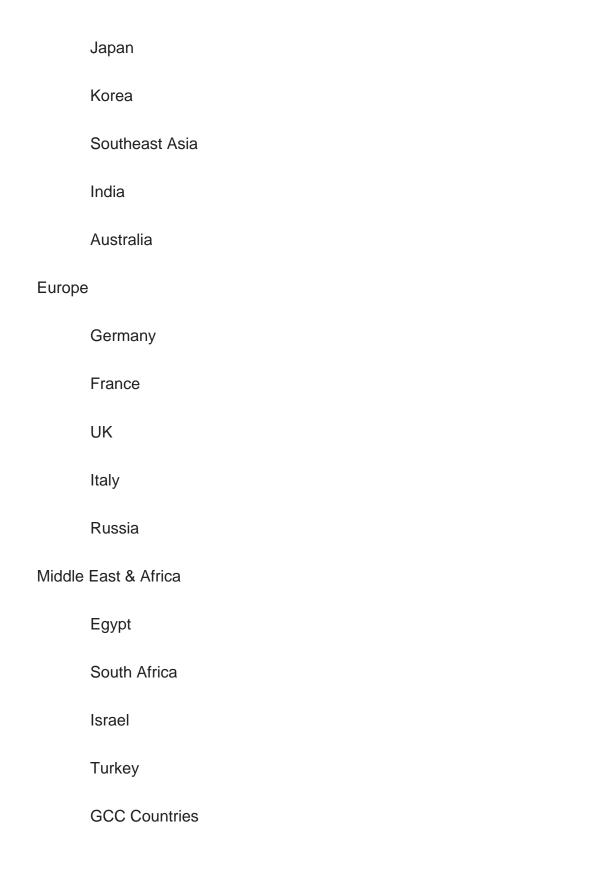
#### Market Segmentation:

Pool Outdoor Shower market is split by Type and by Application. For the period 2019-2030, the growth among segments provides accurate calculations and forecasts for consumption value by Type, and by Application in terms of volume and value.



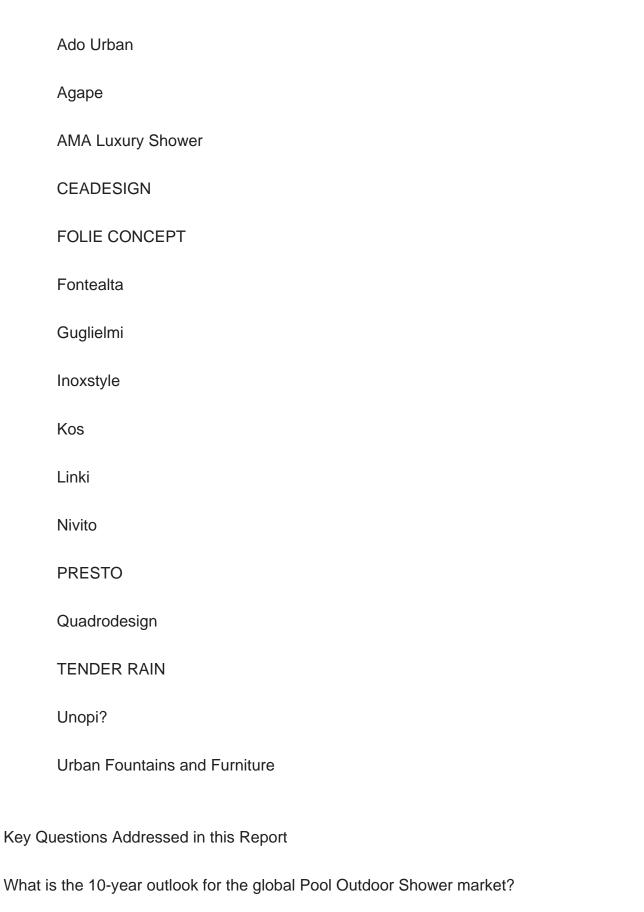
China





The below companies that are profiled have been selected based on inputs gathered from primary experts and analyzing the company's coverage, product portfolio, its market penetration.





What factors are driving Pool Outdoor Shower market growth, globally and by region?



Which technologies are poised for the fastest growth by market and region?

How do Pool Outdoor Shower market opportunities vary by end market size?

How does Pool Outdoor Shower break out type, application?



#### **Contents**

#### 1 SCOPE OF THE REPORT

- 1.1 Market Introduction
- 1.2 Years Considered
- 1.3 Research Objectives
- 1.4 Market Research Methodology
- 1.5 Research Process and Data Source
- 1.6 Economic Indicators
- 1.7 Currency Considered
- 1.8 Market Estimation Caveats

#### **2 EXECUTIVE SUMMARY**

- 2.1 World Market Overview
  - 2.1.1 Global Pool Outdoor Shower Annual Sales 2019-2030
- 2.1.2 World Current & Future Analysis for Pool Outdoor Shower by Geographic Region, 2019, 2023 & 2030
- 2.1.3 World Current & Future Analysis for Pool Outdoor Shower by Country/Region, 2019, 2023 & 2030
- 2.2 Pool Outdoor Shower Segment by Type
  - 2.2.1 Detached
  - 2.2.2 Wall-mounted
  - 2.2.3 Other
- 2.3 Pool Outdoor Shower Sales by Type
  - 2.3.1 Global Pool Outdoor Shower Sales Market Share by Type (2019-2024)
  - 2.3.2 Global Pool Outdoor Shower Revenue and Market Share by Type (2019-2024)
  - 2.3.3 Global Pool Outdoor Shower Sale Price by Type (2019-2024)
- 2.4 Pool Outdoor Shower Segment by Application
  - 2.4.1 Private Pool
  - 2.4.2 Commercial Swimming Pool
  - 2.4.3 Other
- 2.5 Pool Outdoor Shower Sales by Application
  - 2.5.1 Global Pool Outdoor Shower Sale Market Share by Application (2019-2024)
- 2.5.2 Global Pool Outdoor Shower Revenue and Market Share by Application (2019-2024)
  - 2.5.3 Global Pool Outdoor Shower Sale Price by Application (2019-2024)



#### 3 GLOBAL POOL OUTDOOR SHOWER BY COMPANY

- 3.1 Global Pool Outdoor Shower Breakdown Data by Company
  - 3.1.1 Global Pool Outdoor Shower Annual Sales by Company (2019-2024)
- 3.1.2 Global Pool Outdoor Shower Sales Market Share by Company (2019-2024)
- 3.2 Global Pool Outdoor Shower Annual Revenue by Company (2019-2024)
  - 3.2.1 Global Pool Outdoor Shower Revenue by Company (2019-2024)
- 3.2.2 Global Pool Outdoor Shower Revenue Market Share by Company (2019-2024)
- 3.3 Global Pool Outdoor Shower Sale Price by Company
- 3.4 Key Manufacturers Pool Outdoor Shower Producing Area Distribution, Sales Area, Product Type
  - 3.4.1 Key Manufacturers Pool Outdoor Shower Product Location Distribution
  - 3.4.2 Players Pool Outdoor Shower Products Offered
- 3.5 Market Concentration Rate Analysis
  - 3.5.1 Competition Landscape Analysis
  - 3.5.2 Concentration Ratio (CR3, CR5 and CR10) & (2019-2024)
- 3.6 New Products and Potential Entrants
- 3.7 Mergers & Acquisitions, Expansion

# 4 WORLD HISTORIC REVIEW FOR POOL OUTDOOR SHOWER BY GEOGRAPHIC REGION

- 4.1 World Historic Pool Outdoor Shower Market Size by Geographic Region (2019-2024)
  - 4.1.1 Global Pool Outdoor Shower Annual Sales by Geographic Region (2019-2024)
- 4.1.2 Global Pool Outdoor Shower Annual Revenue by Geographic Region (2019-2024)
- 4.2 World Historic Pool Outdoor Shower Market Size by Country/Region (2019-2024)
  - 4.2.1 Global Pool Outdoor Shower Annual Sales by Country/Region (2019-2024)
- 4.2.2 Global Pool Outdoor Shower Annual Revenue by Country/Region (2019-2024)
- 4.3 Americas Pool Outdoor Shower Sales Growth
- 4.4 APAC Pool Outdoor Shower Sales Growth
- 4.5 Europe Pool Outdoor Shower Sales Growth
- 4.6 Middle East & Africa Pool Outdoor Shower Sales Growth

#### **5 AMERICAS**

- 5.1 Americas Pool Outdoor Shower Sales by Country
  - 5.1.1 Americas Pool Outdoor Shower Sales by Country (2019-2024)



- 5.1.2 Americas Pool Outdoor Shower Revenue by Country (2019-2024)
- 5.2 Americas Pool Outdoor Shower Sales by Type
- 5.3 Americas Pool Outdoor Shower Sales by Application
- 5.4 United States
- 5.5 Canada
- 5.6 Mexico
- 5.7 Brazil

#### 6 APAC

- 6.1 APAC Pool Outdoor Shower Sales by Region
  - 6.1.1 APAC Pool Outdoor Shower Sales by Region (2019-2024)
  - 6.1.2 APAC Pool Outdoor Shower Revenue by Region (2019-2024)
- 6.2 APAC Pool Outdoor Shower Sales by Type
- 6.3 APAC Pool Outdoor Shower Sales by Application
- 6.4 China
- 6.5 Japan
- 6.6 South Korea
- 6.7 Southeast Asia
- 6.8 India
- 6.9 Australia
- 6.10 China Taiwan

#### **7 EUROPE**

- 7.1 Europe Pool Outdoor Shower by Country
  - 7.1.1 Europe Pool Outdoor Shower Sales by Country (2019-2024)
  - 7.1.2 Europe Pool Outdoor Shower Revenue by Country (2019-2024)
- 7.2 Europe Pool Outdoor Shower Sales by Type
- 7.3 Europe Pool Outdoor Shower Sales by Application
- 7.4 Germany
- 7.5 France
- 7.6 UK
- 7.7 Italy
- 7.8 Russia

#### **8 MIDDLE EAST & AFRICA**

8.1 Middle East & Africa Pool Outdoor Shower by Country



- 8.1.1 Middle East & Africa Pool Outdoor Shower Sales by Country (2019-2024)
- 8.1.2 Middle East & Africa Pool Outdoor Shower Revenue by Country (2019-2024)
- 8.2 Middle East & Africa Pool Outdoor Shower Sales by Type
- 8.3 Middle East & Africa Pool Outdoor Shower Sales by Application
- 8.4 Egypt
- 8.5 South Africa
- 8.6 Israel
- 8.7 Turkey
- 8.8 GCC Countries

#### 9 MARKET DRIVERS, CHALLENGES AND TRENDS

- 9.1 Market Drivers & Growth Opportunities
- 9.2 Market Challenges & Risks
- 9.3 Industry Trends

#### 10 MANUFACTURING COST STRUCTURE ANALYSIS

- 10.1 Raw Material and Suppliers
- 10.2 Manufacturing Cost Structure Analysis of Pool Outdoor Shower
- 10.3 Manufacturing Process Analysis of Pool Outdoor Shower
- 10.4 Industry Chain Structure of Pool Outdoor Shower

#### 11 MARKETING, DISTRIBUTORS AND CUSTOMER

- 11.1 Sales Channel
  - 11.1.1 Direct Channels
  - 11.1.2 Indirect Channels
- 11.2 Pool Outdoor Shower Distributors
- 11.3 Pool Outdoor Shower Customer

## 12 WORLD FORECAST REVIEW FOR POOL OUTDOOR SHOWER BY GEOGRAPHIC REGION

- 12.1 Global Pool Outdoor Shower Market Size Forecast by Region
  - 12.1.1 Global Pool Outdoor Shower Forecast by Region (2025-2030)
  - 12.1.2 Global Pool Outdoor Shower Annual Revenue Forecast by Region (2025-2030)
- 12.2 Americas Forecast by Country
- 12.3 APAC Forecast by Region



- 12.4 Europe Forecast by Country
- 12.5 Middle East & Africa Forecast by Country
- 12.6 Global Pool Outdoor Shower Forecast by Type
- 12.7 Global Pool Outdoor Shower Forecast by Application

#### 13 KEY PLAYERS ANALYSIS

- 13.1 Ado Urban
  - 13.1.1 Ado Urban Company Information
  - 13.1.2 Ado Urban Pool Outdoor Shower Product Portfolios and Specifications
- 13.1.3 Ado Urban Pool Outdoor Shower Sales, Revenue, Price and Gross Margin (2019-2024)
  - 13.1.4 Ado Urban Main Business Overview
  - 13.1.5 Ado Urban Latest Developments
- 13.2 Agape
- 13.2.1 Agape Company Information
- 13.2.2 Agape Pool Outdoor Shower Product Portfolios and Specifications
- 13.2.3 Agape Pool Outdoor Shower Sales, Revenue, Price and Gross Margin (2019-2024)
- 13.2.4 Agape Main Business Overview
- 13.2.5 Agape Latest Developments
- 13.3 AMA Luxury Shower
  - 13.3.1 AMA Luxury Shower Company Information
- 13.3.2 AMA Luxury Shower Pool Outdoor Shower Product Portfolios and Specifications
- 13.3.3 AMA Luxury Shower Pool Outdoor Shower Sales, Revenue, Price and Gross Margin (2019-2024)
  - 13.3.4 AMA Luxury Shower Main Business Overview
  - 13.3.5 AMA Luxury Shower Latest Developments
- 13.4 CEADESIGN
  - 13.4.1 CEADESIGN Company Information
  - 13.4.2 CEADESIGN Pool Outdoor Shower Product Portfolios and Specifications
- 13.4.3 CEADESIGN Pool Outdoor Shower Sales, Revenue, Price and Gross Margin (2019-2024)
  - 13.4.4 CEADESIGN Main Business Overview
  - 13.4.5 CEADESIGN Latest Developments
- 13.5 FOLIE CONCEPT
  - 13.5.1 FOLIE CONCEPT Company Information
  - 13.5.2 FOLIE CONCEPT Pool Outdoor Shower Product Portfolios and Specifications



- 13.5.3 FOLIE CONCEPT Pool Outdoor Shower Sales, Revenue, Price and Gross Margin (2019-2024)
  - 13.5.4 FOLIE CONCEPT Main Business Overview
  - 13.5.5 FOLIE CONCEPT Latest Developments
- 13.6 Fontealta
  - 13.6.1 Fontealta Company Information
  - 13.6.2 Fontealta Pool Outdoor Shower Product Portfolios and Specifications
- 13.6.3 Fontealta Pool Outdoor Shower Sales, Revenue, Price and Gross Margin (2019-2024)
  - 13.6.4 Fontealta Main Business Overview
  - 13.6.5 Fontealta Latest Developments
- 13.7 Guglielmi
- 13.7.1 Guglielmi Company Information
- 13.7.2 Guglielmi Pool Outdoor Shower Product Portfolios and Specifications
- 13.7.3 Guglielmi Pool Outdoor Shower Sales, Revenue, Price and Gross Margin (2019-2024)
  - 13.7.4 Guglielmi Main Business Overview
  - 13.7.5 Guglielmi Latest Developments
- 13.8 Inoxstyle
  - 13.8.1 Inoxstyle Company Information
  - 13.8.2 Inoxstyle Pool Outdoor Shower Product Portfolios and Specifications
- 13.8.3 Inoxstyle Pool Outdoor Shower Sales, Revenue, Price and Gross Margin (2019-2024)
  - 13.8.4 Inoxstyle Main Business Overview
  - 13.8.5 Inoxstyle Latest Developments
- 13.9 Kos
  - 13.9.1 Kos Company Information
  - 13.9.2 Kos Pool Outdoor Shower Product Portfolios and Specifications
- 13.9.3 Kos Pool Outdoor Shower Sales, Revenue, Price and Gross Margin (2019-2024)
  - 13.9.4 Kos Main Business Overview
  - 13.9.5 Kos Latest Developments
- 13.10 Linki
  - 13.10.1 Linki Company Information
  - 13.10.2 Linki Pool Outdoor Shower Product Portfolios and Specifications
- 13.10.3 Linki Pool Outdoor Shower Sales, Revenue, Price and Gross Margin (2019-2024)
  - 13.10.4 Linki Main Business Overview
  - 13.10.5 Linki Latest Developments



- 13.11 Nivito
  - 13.11.1 Nivito Company Information
  - 13.11.2 Nivito Pool Outdoor Shower Product Portfolios and Specifications
- 13.11.3 Nivito Pool Outdoor Shower Sales, Revenue, Price and Gross Margin (2019-2024)
  - 13.11.4 Nivito Main Business Overview
  - 13.11.5 Nivito Latest Developments
- **13.12 PRESTO** 
  - 13.12.1 PRESTO Company Information
  - 13.12.2 PRESTO Pool Outdoor Shower Product Portfolios and Specifications
- 13.12.3 PRESTO Pool Outdoor Shower Sales, Revenue, Price and Gross Margin (2019-2024)
  - 13.12.4 PRESTO Main Business Overview
  - 13.12.5 PRESTO Latest Developments
- 13.13 Quadrodesign
  - 13.13.1 Quadrodesign Company Information
  - 13.13.2 Quadrodesign Pool Outdoor Shower Product Portfolios and Specifications
- 13.13.3 Quadrodesign Pool Outdoor Shower Sales, Revenue, Price and Gross Margin (2019-2024)
  - 13.13.4 Quadrodesign Main Business Overview
  - 13.13.5 Quadrodesign Latest Developments
- 13.14 TENDER RAIN
- 13.14.1 TENDER RAIN Company Information
- 13.14.2 TENDER RAIN Pool Outdoor Shower Product Portfolios and Specifications
- 13.14.3 TENDER RAIN Pool Outdoor Shower Sales, Revenue, Price and Gross Margin (2019-2024)
  - 13.14.4 TENDER RAIN Main Business Overview
  - 13.14.5 TENDER RAIN Latest Developments
- 13.15 Unopi?
  - 13.15.1 Unopi? Company Information
  - 13.15.2 Unopi? Pool Outdoor Shower Product Portfolios and Specifications
- 13.15.3 Unopi? Pool Outdoor Shower Sales, Revenue, Price and Gross Margin (2019-2024)
  - 13.15.4 Unopi? Main Business Overview
  - 13.15.5 Unopi? Latest Developments
- 13.16 Urban Fountains and Furniture
- 13.16.1 Urban Fountains and Furniture Company Information
- 13.16.2 Urban Fountains and Furniture Pool Outdoor Shower Product Portfolios and Specifications



- 13.16.3 Urban Fountains and Furniture Pool Outdoor Shower Sales, Revenue, Price and Gross Margin (2019-2024)
  - 13.16.4 Urban Fountains and Furniture Main Business Overview
  - 13.16.5 Urban Fountains and Furniture Latest Developments

#### 14 RESEARCH FINDINGS AND CONCLUSION



#### **List Of Tables**

#### LIST OF TABLES

- Table 1. Pool Outdoor Shower Annual Sales CAGR by Geographic Region (2019, 2023 & 2030) & (\$ millions)
- Table 2. Pool Outdoor Shower Annual Sales CAGR by Country/Region (2019, 2023 &
- 2030) & (\$ millions)
- Table 3. Major Players of Detached
- Table 4. Major Players of Wall-mounted
- Table 5. Major Players of Other
- Table 6. Global Pool Outdoor Shower Sales by Type (2019-2024) & (K Units)
- Table 7. Global Pool Outdoor Shower Sales Market Share by Type (2019-2024)
- Table 8. Global Pool Outdoor Shower Revenue by Type (2019-2024) & (\$ million)
- Table 9. Global Pool Outdoor Shower Revenue Market Share by Type (2019-2024)
- Table 10. Global Pool Outdoor Shower Sale Price by Type (2019-2024) & (US\$/Unit)
- Table 11. Global Pool Outdoor Shower Sales by Application (2019-2024) & (K Units)
- Table 12. Global Pool Outdoor Shower Sales Market Share by Application (2019-2024)
- Table 13. Global Pool Outdoor Shower Revenue by Application (2019-2024)
- Table 14. Global Pool Outdoor Shower Revenue Market Share by Application (2019-2024)
- Table 15. Global Pool Outdoor Shower Sale Price by Application (2019-2024) & (US\$/Unit)
- Table 16. Global Pool Outdoor Shower Sales by Company (2019-2024) & (K Units)
- Table 17. Global Pool Outdoor Shower Sales Market Share by Company (2019-2024)
- Table 18. Global Pool Outdoor Shower Revenue by Company (2019-2024) (\$ Millions)
- Table 19. Global Pool Outdoor Shower Revenue Market Share by Company (2019-2024)
- Table 20. Global Pool Outdoor Shower Sale Price by Company (2019-2024) & (US\$/Unit)
- Table 21. Key Manufacturers Pool Outdoor Shower Producing Area Distribution and Sales Area
- Table 22. Players Pool Outdoor Shower Products Offered
- Table 23. Pool Outdoor Shower Concentration Ratio (CR3, CR5 and CR10) & (2019-2024)
- Table 24. New Products and Potential Entrants
- Table 25. Mergers & Acquisitions, Expansion
- Table 26. Global Pool Outdoor Shower Sales by Geographic Region (2019-2024) & (K Units)



- Table 27. Global Pool Outdoor Shower Sales Market Share Geographic Region (2019-2024)
- Table 28. Global Pool Outdoor Shower Revenue by Geographic Region (2019-2024) & (\$ millions)
- Table 29. Global Pool Outdoor Shower Revenue Market Share by Geographic Region (2019-2024)
- Table 30. Global Pool Outdoor Shower Sales by Country/Region (2019-2024) & (K Units)
- Table 31. Global Pool Outdoor Shower Sales Market Share by Country/Region (2019-2024)
- Table 32. Global Pool Outdoor Shower Revenue by Country/Region (2019-2024) & (\$ millions)
- Table 33. Global Pool Outdoor Shower Revenue Market Share by Country/Region (2019-2024)
- Table 34. Americas Pool Outdoor Shower Sales by Country (2019-2024) & (K Units)
- Table 35. Americas Pool Outdoor Shower Sales Market Share by Country (2019-2024)
- Table 36. Americas Pool Outdoor Shower Revenue by Country (2019-2024) & (\$ Millions)
- Table 37. Americas Pool Outdoor Shower Revenue Market Share by Country (2019-2024)
- Table 38. Americas Pool Outdoor Shower Sales by Type (2019-2024) & (K Units)
- Table 39. Americas Pool Outdoor Shower Sales by Application (2019-2024) & (K Units)
- Table 40. APAC Pool Outdoor Shower Sales by Region (2019-2024) & (K Units)
- Table 41. APAC Pool Outdoor Shower Sales Market Share by Region (2019-2024)
- Table 42. APAC Pool Outdoor Shower Revenue by Region (2019-2024) & (\$ Millions)
- Table 43. APAC Pool Outdoor Shower Revenue Market Share by Region (2019-2024)
- Table 44. APAC Pool Outdoor Shower Sales by Type (2019-2024) & (K Units)
- Table 45. APAC Pool Outdoor Shower Sales by Application (2019-2024) & (K Units)
- Table 46. Europe Pool Outdoor Shower Sales by Country (2019-2024) & (K Units)
- Table 47. Europe Pool Outdoor Shower Sales Market Share by Country (2019-2024)
- Table 48. Europe Pool Outdoor Shower Revenue by Country (2019-2024) & (\$ Millions)
- Table 49. Europe Pool Outdoor Shower Revenue Market Share by Country (2019-2024)
- Table 50. Europe Pool Outdoor Shower Sales by Type (2019-2024) & (K Units)
- Table 51. Europe Pool Outdoor Shower Sales by Application (2019-2024) & (K Units)
- Table 52. Middle East & Africa Pool Outdoor Shower Sales by Country (2019-2024) & (K Units)
- Table 53. Middle East & Africa Pool Outdoor Shower Sales Market Share by Country (2019-2024)
- Table 54. Middle East & Africa Pool Outdoor Shower Revenue by Country (2019-2024)



& (\$ Millions)

Table 55. Middle East & Africa Pool Outdoor Shower Revenue Market Share by Country (2019-2024)

Table 56. Middle East & Africa Pool Outdoor Shower Sales by Type (2019-2024) & (K Units)

Table 57. Middle East & Africa Pool Outdoor Shower Sales by Application (2019-2024) & (K Units)

Table 58. Key Market Drivers & Growth Opportunities of Pool Outdoor Shower

Table 59. Key Market Challenges & Risks of Pool Outdoor Shower

Table 60. Key Industry Trends of Pool Outdoor Shower

Table 61. Pool Outdoor Shower Raw Material

Table 62. Key Suppliers of Raw Materials

Table 63. Pool Outdoor Shower Distributors List

Table 64. Pool Outdoor Shower Customer List

Table 65. Global Pool Outdoor Shower Sales Forecast by Region (2025-2030) & (K Units)

Table 66. Global Pool Outdoor Shower Revenue Forecast by Region (2025-2030) & (\$ millions)

Table 67. Americas Pool Outdoor Shower Sales Forecast by Country (2025-2030) & (K Units)

Table 68. Americas Pool Outdoor Shower Revenue Forecast by Country (2025-2030) & (\$ millions)

Table 69. APAC Pool Outdoor Shower Sales Forecast by Region (2025-2030) & (K Units)

Table 70. APAC Pool Outdoor Shower Revenue Forecast by Region (2025-2030) & (\$ millions)

Table 71. Europe Pool Outdoor Shower Sales Forecast by Country (2025-2030) & (K Units)

Table 72. Europe Pool Outdoor Shower Revenue Forecast by Country (2025-2030) & (\$ millions)

Table 73. Middle East & Africa Pool Outdoor Shower Sales Forecast by Country (2025-2030) & (K Units)

Table 74. Middle East & Africa Pool Outdoor Shower Revenue Forecast by Country (2025-2030) & (\$ millions)

Table 75. Global Pool Outdoor Shower Sales Forecast by Type (2025-2030) & (K Units)

Table 76. Global Pool Outdoor Shower Revenue Forecast by Type (2025-2030) & (\$ Millions)

Table 77. Global Pool Outdoor Shower Sales Forecast by Application (2025-2030) & (K Units)



Table 78. Global Pool Outdoor Shower Revenue Forecast by Application (2025-2030) & (\$ Millions)

Table 79. Ado Urban Basic Information, Pool Outdoor Shower Manufacturing Base,

Sales Area and Its Competitors

Table 80. Ado Urban Pool Outdoor Shower Product Portfolios and Specifications

Table 81. Ado Urban Pool Outdoor Shower Sales (K Units), Revenue (\$ Million), Price (US\$/Unit) and Gross Margin (2019-2024)

Table 82. Ado Urban Main Business

Table 83. Ado Urban Latest Developments

Table 84. Agape Basic Information, Pool Outdoor Shower Manufacturing Base, Sales Area and Its Competitors

Table 85. Agape Pool Outdoor Shower Product Portfolios and Specifications

Table 86. Agape Pool Outdoor Shower Sales (K Units), Revenue (\$ Million), Price (US\$/Unit) and Gross Margin (2019-2024)

Table 87. Agape Main Business

Table 88. Agape Latest Developments

Table 89. AMA Luxury Shower Basic Information, Pool Outdoor Shower Manufacturing Base, Sales Area and Its Competitors

Table 90. AMA Luxury Shower Pool Outdoor Shower Product Portfolios and Specifications

Table 91. AMA Luxury Shower Pool Outdoor Shower Sales (K Units), Revenue (\$ Million), Price (US\$/Unit) and Gross Margin (2019-2024)

Table 92. AMA Luxury Shower Main Business

Table 93. AMA Luxury Shower Latest Developments

Table 94. CEADESIGN Basic Information, Pool Outdoor Shower Manufacturing Base, Sales Area and Its Competitors

Table 95. CEADESIGN Pool Outdoor Shower Product Portfolios and Specifications

Table 96. CEADESIGN Pool Outdoor Shower Sales (K Units), Revenue (\$ Million),

Price (US\$/Unit) and Gross Margin (2019-2024)

Table 97. CEADESIGN Main Business

Table 98. CEADESIGN Latest Developments

Table 99. FOLIE CONCEPT Basic Information, Pool Outdoor Shower Manufacturing

Base, Sales Area and Its Competitors

Table 100. FOLIE CONCEPT Pool Outdoor Shower Product Portfolios and Specifications

Table 101. FOLIE CONCEPT Pool Outdoor Shower Sales (K Units), Revenue (\$

Million), Price (US\$/Unit) and Gross Margin (2019-2024)

Table 102. FOLIE CONCEPT Main Business

Table 103. FOLIE CONCEPT Latest Developments



Table 104. Fontealta Basic Information, Pool Outdoor Shower Manufacturing Base,

Sales Area and Its Competitors

Table 105. Fontealta Pool Outdoor Shower Product Portfolios and Specifications

Table 106. Fontealta Pool Outdoor Shower Sales (K Units), Revenue (\$ Million), Price

(US\$/Unit) and Gross Margin (2019-2024)

Table 107. Fontealta Main Business

Table 108. Fontealta Latest Developments

Table 109. Guglielmi Basic Information, Pool Outdoor Shower Manufacturing Base,

Sales Area and Its Competitors

Table 110. Guglielmi Pool Outdoor Shower Product Portfolios and Specifications

Table 111. Guglielmi Pool Outdoor Shower Sales (K Units), Revenue (\$ Million), Price

(US\$/Unit) and Gross Margin (2019-2024)

Table 112. Guglielmi Main Business

Table 113. Guglielmi Latest Developments

Table 114. Inoxstyle Basic Information, Pool Outdoor Shower Manufacturing Base,

Sales Area and Its Competitors

Table 115. Inoxstyle Pool Outdoor Shower Product Portfolios and Specifications

Table 116. Inoxstyle Pool Outdoor Shower Sales (K Units), Revenue (\$ Million), Price

(US\$/Unit) and Gross Margin (2019-2024)

Table 117. Inoxstyle Main Business

Table 118. Inoxstyle Latest Developments

Table 119. Kos Basic Information, Pool Outdoor Shower Manufacturing Base, Sales

Area and Its Competitors

Table 120. Kos Pool Outdoor Shower Product Portfolios and Specifications

Table 121. Kos Pool Outdoor Shower Sales (K Units), Revenue (\$ Million), Price

(US\$/Unit) and Gross Margin (2019-2024)

Table 122. Kos Main Business

Table 123. Kos Latest Developments

Table 124. Linki Basic Information, Pool Outdoor Shower Manufacturing Base, Sales

Area and Its Competitors

Table 125. Linki Pool Outdoor Shower Product Portfolios and Specifications

Table 126. Linki Pool Outdoor Shower Sales (K Units), Revenue (\$ Million), Price

(US\$/Unit) and Gross Margin (2019-2024)

Table 127. Linki Main Business

Table 128. Linki Latest Developments

Table 129. Nivito Basic Information, Pool Outdoor Shower Manufacturing Base, Sales

Area and Its Competitors

Table 130. Nivito Pool Outdoor Shower Product Portfolios and Specifications

Table 131. Nivito Pool Outdoor Shower Sales (K Units), Revenue (\$ Million), Price



(US\$/Unit) and Gross Margin (2019-2024)

Table 132. Nivito Main Business

Table 133. Nivito Latest Developments

Table 134. PRESTO Basic Information, Pool Outdoor Shower Manufacturing Base,

Sales Area and Its Competitors

Table 135. PRESTO Pool Outdoor Shower Product Portfolios and Specifications

Table 136. PRESTO Pool Outdoor Shower Sales (K Units), Revenue (\$ Million), Price

(US\$/Unit) and Gross Margin (2019-2024)

Table 137, PRESTO Main Business

Table 138. PRESTO Latest Developments

Table 139. Quadrodesign Basic Information, Pool Outdoor Shower Manufacturing Base,

Sales Area and Its Competitors

Table 140. Quadrodesign Pool Outdoor Shower Product Portfolios and Specifications

Table 141. Quadrodesign Pool Outdoor Shower Sales (K Units), Revenue (\$ Million),

Price (US\$/Unit) and Gross Margin (2019-2024)

Table 142. Quadrodesign Main Business

Table 143. Quadrodesign Latest Developments

Table 144. TENDER RAIN Basic Information, Pool Outdoor Shower Manufacturing

Base, Sales Area and Its Competitors

Table 145. TENDER RAIN Pool Outdoor Shower Product Portfolios and Specifications

Table 146. TENDER RAIN Pool Outdoor Shower Sales (K Units), Revenue (\$ Million),

Price (US\$/Unit) and Gross Margin (2019-2024)

Table 147. TENDER RAIN Main Business

Table 148. TENDER RAIN Latest Developments

Table 149. Unopi? Basic Information, Pool Outdoor Shower Manufacturing Base, Sales

Area and Its Competitors

Table 150. Unopi? Pool Outdoor Shower Product Portfolios and Specifications

Table 151. Unopi? Pool Outdoor Shower Sales (K Units), Revenue (\$ Million), Price

(US\$/Unit) and Gross Margin (2019-2024)

Table 152. Unopi? Main Business

Table 153. Unopi? Latest Developments

Table 154. Urban Fountains and Furniture Basic Information, Pool Outdoor Shower

Manufacturing Base, Sales Area and Its Competitors

Table 155. Urban Fountains and Furniture Pool Outdoor Shower Product Portfolios and

**Specifications** 

Table 156. Urban Fountains and Furniture Pool Outdoor Shower Sales (K Units),

Revenue (\$ Million), Price (US\$/Unit) and Gross Margin (2019-2024)

Table 157. Urban Fountains and Furniture Main Business

Table 158. Urban Fountains and Furniture Latest Developments







### **List Of Figures**

#### LIST OF FIGURES

- Figure 1. Picture of Pool Outdoor Shower
- Figure 2. Pool Outdoor Shower Report Years Considered
- Figure 3. Research Objectives
- Figure 4. Research Methodology
- Figure 5. Research Process and Data Source
- Figure 6. Global Pool Outdoor Shower Sales Growth Rate 2019-2030 (K Units)
- Figure 7. Global Pool Outdoor Shower Revenue Growth Rate 2019-2030 (\$ Millions)
- Figure 8. Pool Outdoor Shower Sales by Region (2019, 2023 & 2030) & (\$ Millions)
- Figure 9. Product Picture of Detached
- Figure 10. Product Picture of Wall-mounted
- Figure 11. Product Picture of Other
- Figure 12. Global Pool Outdoor Shower Sales Market Share by Type in 2023
- Figure 13. Global Pool Outdoor Shower Revenue Market Share by Type (2019-2024)
- Figure 14. Pool Outdoor Shower Consumed in Private Pool
- Figure 15. Global Pool Outdoor Shower Market: Private Pool (2019-2024) & (K Units)
- Figure 16. Pool Outdoor Shower Consumed in Commercial Swimming Pool
- Figure 17. Global Pool Outdoor Shower Market: Commercial Swimming Pool (2019-2024) & (K Units)
- Figure 18. Pool Outdoor Shower Consumed in Other
- Figure 19. Global Pool Outdoor Shower Market: Other (2019-2024) & (K Units)
- Figure 20. Global Pool Outdoor Shower Sales Market Share by Application (2023)
- Figure 21. Global Pool Outdoor Shower Revenue Market Share by Application in 2023
- Figure 22. Pool Outdoor Shower Sales Market by Company in 2023 (K Units)
- Figure 23. Global Pool Outdoor Shower Sales Market Share by Company in 2023
- Figure 24. Pool Outdoor Shower Revenue Market by Company in 2023 (\$ Million)
- Figure 25. Global Pool Outdoor Shower Revenue Market Share by Company in 2023
- Figure 26. Global Pool Outdoor Shower Sales Market Share by Geographic Region (2019-2024)
- Figure 27. Global Pool Outdoor Shower Revenue Market Share by Geographic Region in 2023
- Figure 28. Americas Pool Outdoor Shower Sales 2019-2024 (K Units)
- Figure 29. Americas Pool Outdoor Shower Revenue 2019-2024 (\$ Millions)
- Figure 30. APAC Pool Outdoor Shower Sales 2019-2024 (K Units)
- Figure 31. APAC Pool Outdoor Shower Revenue 2019-2024 (\$ Millions)
- Figure 32. Europe Pool Outdoor Shower Sales 2019-2024 (K Units)



- Figure 33. Europe Pool Outdoor Shower Revenue 2019-2024 (\$ Millions)
- Figure 34. Middle East & Africa Pool Outdoor Shower Sales 2019-2024 (K Units)
- Figure 35. Middle East & Africa Pool Outdoor Shower Revenue 2019-2024 (\$ Millions)
- Figure 36. Americas Pool Outdoor Shower Sales Market Share by Country in 2023
- Figure 37. Americas Pool Outdoor Shower Revenue Market Share by Country in 2023
- Figure 38. Americas Pool Outdoor Shower Sales Market Share by Type (2019-2024)
- Figure 39. Americas Pool Outdoor Shower Sales Market Share by Application (2019-2024)
- Figure 40. United States Pool Outdoor Shower Revenue Growth 2019-2024 (\$ Millions)
- Figure 41. Canada Pool Outdoor Shower Revenue Growth 2019-2024 (\$ Millions)
- Figure 42. Mexico Pool Outdoor Shower Revenue Growth 2019-2024 (\$ Millions)
- Figure 43. Brazil Pool Outdoor Shower Revenue Growth 2019-2024 (\$ Millions)
- Figure 44. APAC Pool Outdoor Shower Sales Market Share by Region in 2023
- Figure 45. APAC Pool Outdoor Shower Revenue Market Share by Regions in 2023
- Figure 46. APAC Pool Outdoor Shower Sales Market Share by Type (2019-2024)
- Figure 47. APAC Pool Outdoor Shower Sales Market Share by Application (2019-2024)
- Figure 48. China Pool Outdoor Shower Revenue Growth 2019-2024 (\$ Millions)
- Figure 49. Japan Pool Outdoor Shower Revenue Growth 2019-2024 (\$ Millions)
- Figure 50. South Korea Pool Outdoor Shower Revenue Growth 2019-2024 (\$ Millions)
- Figure 51. Southeast Asia Pool Outdoor Shower Revenue Growth 2019-2024 (\$ Millions)
- Figure 52. India Pool Outdoor Shower Revenue Growth 2019-2024 (\$ Millions)
- Figure 53. Australia Pool Outdoor Shower Revenue Growth 2019-2024 (\$ Millions)
- Figure 54. China Taiwan Pool Outdoor Shower Revenue Growth 2019-2024 (\$ Millions)
- Figure 55. Europe Pool Outdoor Shower Sales Market Share by Country in 2023
- Figure 56. Europe Pool Outdoor Shower Revenue Market Share by Country in 2023
- Figure 57. Europe Pool Outdoor Shower Sales Market Share by Type (2019-2024)
- Figure 58. Europe Pool Outdoor Shower Sales Market Share by Application (2019-2024)
- Figure 59. Germany Pool Outdoor Shower Revenue Growth 2019-2024 (\$ Millions)
- Figure 60. France Pool Outdoor Shower Revenue Growth 2019-2024 (\$ Millions)
- Figure 61. UK Pool Outdoor Shower Revenue Growth 2019-2024 (\$ Millions)
- Figure 62. Italy Pool Outdoor Shower Revenue Growth 2019-2024 (\$ Millions)
- Figure 63. Russia Pool Outdoor Shower Revenue Growth 2019-2024 (\$ Millions)
- Figure 64. Middle East & Africa Pool Outdoor Shower Sales Market Share by Country in 2023
- Figure 65. Middle East & Africa Pool Outdoor Shower Revenue Market Share by Country in 2023
- Figure 66. Middle East & Africa Pool Outdoor Shower Sales Market Share by Type



(2019-2024)

Figure 67. Middle East & Africa Pool Outdoor Shower Sales Market Share by Application (2019-2024)

Figure 68. Egypt Pool Outdoor Shower Revenue Growth 2019-2024 (\$ Millions)

Figure 69. South Africa Pool Outdoor Shower Revenue Growth 2019-2024 (\$ Millions)

Figure 70. Israel Pool Outdoor Shower Revenue Growth 2019-2024 (\$ Millions)

Figure 71. Turkey Pool Outdoor Shower Revenue Growth 2019-2024 (\$ Millions)

Figure 72. GCC Country Pool Outdoor Shower Revenue Growth 2019-2024 (\$ Millions)

Figure 73. Manufacturing Cost Structure Analysis of Pool Outdoor Shower in 2023

Figure 74. Manufacturing Process Analysis of Pool Outdoor Shower

Figure 75. Industry Chain Structure of Pool Outdoor Shower

Figure 76. Channels of Distribution

Figure 77. Global Pool Outdoor Shower Sales Market Forecast by Region (2025-2030)

Figure 78. Global Pool Outdoor Shower Revenue Market Share Forecast by Region (2025-2030)

Figure 79. Global Pool Outdoor Shower Sales Market Share Forecast by Type (2025-2030)

Figure 80. Global Pool Outdoor Shower Revenue Market Share Forecast by Type (2025-2030)

Figure 81. Global Pool Outdoor Shower Sales Market Share Forecast by Application (2025-2030)

Figure 82. Global Pool Outdoor Shower Revenue Market Share Forecast by Application (2025-2030)



#### I would like to order

Product name: Global Pool Outdoor Shower Market Growth 2024-2030
Product link: <a href="https://marketpublishers.com/r/G7B2CB647BBBEN.html">https://marketpublishers.com/r/G7B2CB647BBBEN.html</a>

Price: US\$ 3,660.00 (Single User License / Electronic Delivery)

If you want to order Corporate License or Hard Copy, please, contact our Customer

Service:

info@marketpublishers.com

### **Payment**

To pay by Credit Card (Visa, MasterCard, American Express, PayPal), please, click button on product page <a href="https://marketpublishers.com/r/G7B2CB647BBBEN.html">https://marketpublishers.com/r/G7B2CB647BBBEN.html</a>

To pay by Wire Transfer, please, fill in your contact details in the form below:

First name:	
Last name:	
Email:	
Company:	
Address:	
City:	
Zip code:	
Country:	
Tel:	
Fax:	
Your message:	
	**All fields are required
	Custumer signature

Please, note that by ordering from marketpublishers.com you are agreeing to our Terms & Conditions at <a href="https://marketpublishers.com/docs/terms.html">https://marketpublishers.com/docs/terms.html</a>

To place an order via fax simply print this form, fill in the information below and fax the completed form to +44 20 7900 3970