

Global Pool Cues Market Growth 2024-2030

https://marketpublishers.com/r/G4F4480580BCEN.html

Date: August 2024

Pages: 142

Price: US\$ 3,660.00 (Single User License)

ID: G4F4480580BCEN

Abstracts

The report requires updating with new data and is sent in 48 hours after order is placed.

According to our LPI (LP Information) latest study, the global Pool Cues market size was valued at US\$ million in 2023. With growing demand in downstream market, the Pool Cues is forecast to a readjusted size of US\$ million by 2030 with a CAGR of % during review period.

The research report highlights the growth potential of the global Pool Cues market. Pool Cues are expected to show stable growth in the future market. However, product differentiation, reducing costs, and supply chain optimization remain crucial for the widespread adoption of Pool Cues. Market players need to invest in research and development, forge strategic partnerships, and align their offerings with evolving consumer preferences to capitalize on the immense opportunities presented by the Pool Cues market.

Key Features:

The report on Pool Cues market reflects various aspects and provide valuable insights into the industry.

Market Size and Growth: The research report provide an overview of the current size and growth of the Pool Cues market. It may include historical data, market segmentation by Type (e.g., One-piece Cue, Two-piece Cue (Middle Two-piece)), and regional breakdowns.

Market Drivers and Challenges: The report can identify and analyse the factors driving the growth of the Pool Cues market, such as government regulations, environmental concerns, technological advancements, and changing consumer preferences. It can



also highlight the challenges faced by the industry, including infrastructure limitations, range anxiety, and high upfront costs.

Competitive Landscape: The research report provides analysis of the competitive landscape within the Pool Cues market. It includes profiles of key players, their market share, strategies, and product offerings. The report can also highlight emerging players and their potential impact on the market.

Technological Developments: The research report can delve into the latest technological developments in the Pool Cues industry. This include advancements in Pool Cues technology, Pool Cues new entrants, Pool Cues new investment, and other innovations that are shaping the future of Pool Cues.

Downstream Procumbent Preference: The report can shed light on customer procumbent behaviour and adoption trends in the Pool Cues market. It includes factors influencing customer 'purchasing decisions, preferences for Pool Cues product.

Government Policies and Incentives: The research report analyse the impact of government policies and incentives on the Pool Cues market. This may include an assessment of regulatory frameworks, subsidies, tax incentives, and other measures aimed at promoting Pool Cues market. The report also evaluates the effectiveness of these policies in driving market growth.

Environmental Impact and Sustainability: The research report assess the environmental impact and sustainability aspects of the Pool Cues market.

Market Forecasts and Future Outlook: Based on the analysis conducted, the research report provide market forecasts and outlook for the Pool Cues industry. This includes projections of market size, growth rates, regional trends, and predictions on technological advancements and policy developments.

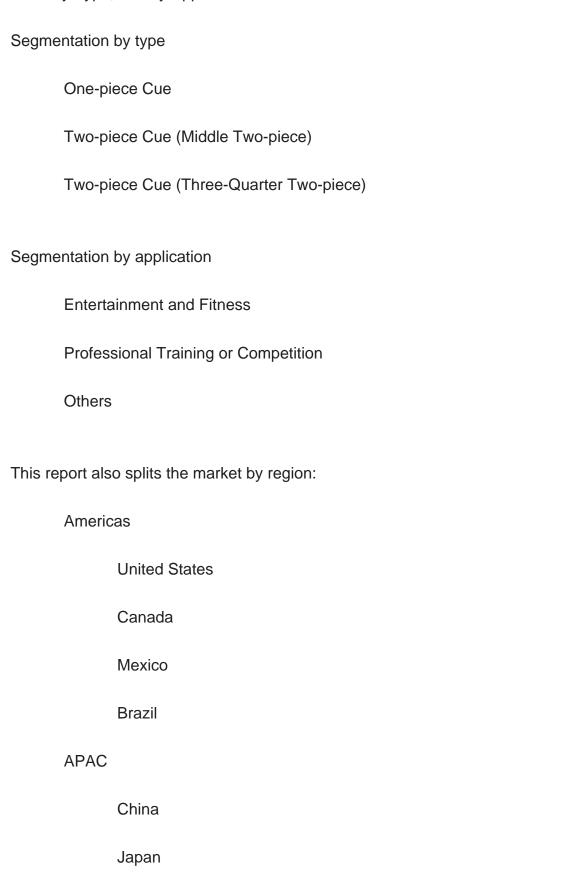
Recommendations and Opportunities: The report conclude with recommendations for industry stakeholders, policymakers, and investors. It highlights potential opportunities for market players to capitalize on emerging trends, overcome challenges, and contribute to the growth and development of the Pool Cues market.

Market Segmentation:

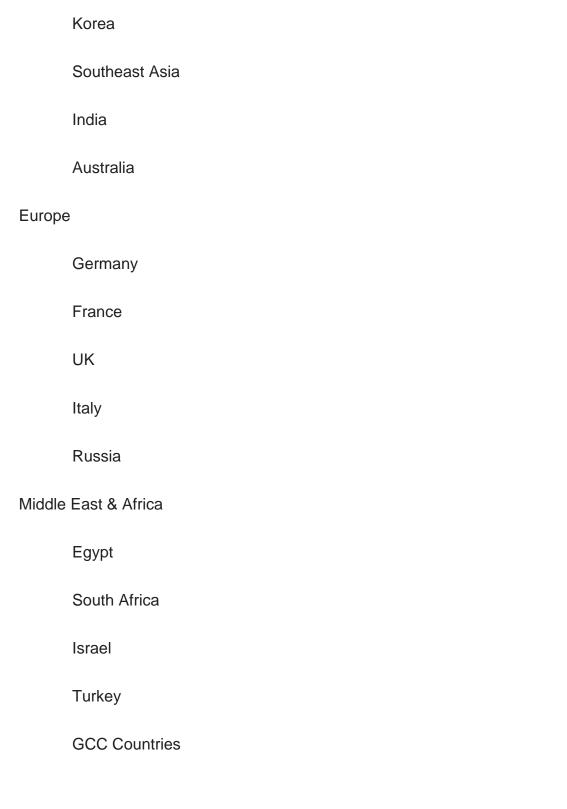
Pool Cues market is split by Type and by Application. For the period 2019-2030, the



growth among segments provides accurate calculations and forecasts for consumption value by Type, and by Application in terms of volume and value.



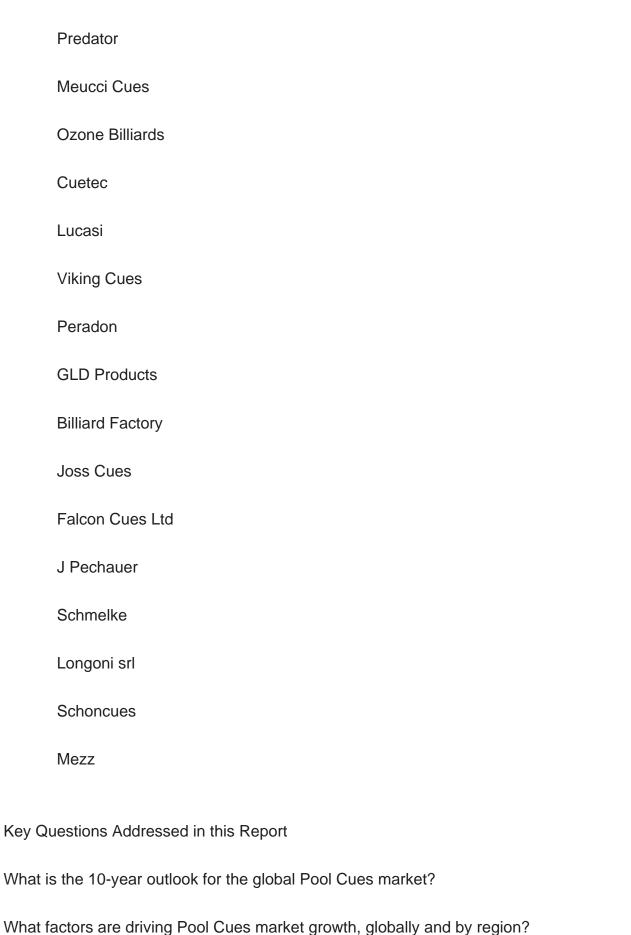




The below companies that are profiled have been selected based on inputs gathered from primary experts and analyzing the company's coverage, product portfolio, its market penetration.

McDermott







Which technologies are poised for the fastest growth by market and region?

How do Pool Cues market opportunities vary by end market size?

How does Pool Cues break out type, application?



Contents

1 SCOPE OF THE REPORT

- 1.1 Market Introduction
- 1.2 Years Considered
- 1.3 Research Objectives
- 1.4 Market Research Methodology
- 1.5 Research Process and Data Source
- 1.6 Economic Indicators
- 1.7 Currency Considered
- 1.8 Market Estimation Caveats

2 EXECUTIVE SUMMARY

- 2.1 World Market Overview
 - 2.1.1 Global Pool Cues Annual Sales 2019-2030
- 2.1.2 World Current & Future Analysis for Pool Cues by Geographic Region, 2019, 2023 & 2030
- 2.1.3 World Current & Future Analysis for Pool Cues by Country/Region, 2019, 2023 & 2030
- 2.2 Pool Cues Segment by Type
 - 2.2.1 One-piece Cue
 - 2.2.2 Two-piece Cue (Middle Two-piece)
 - 2.2.3 Two-piece Cue (Three-Quarter Two-piece)
- 2.3 Pool Cues Sales by Type
 - 2.3.1 Global Pool Cues Sales Market Share by Type (2019-2024)
 - 2.3.2 Global Pool Cues Revenue and Market Share by Type (2019-2024)
 - 2.3.3 Global Pool Cues Sale Price by Type (2019-2024)
- 2.4 Pool Cues Segment by Application
 - 2.4.1 Entertainment and Fitness
 - 2.4.2 Professional Training or Competition
 - 2.4.3 Others
- 2.5 Pool Cues Sales by Application
 - 2.5.1 Global Pool Cues Sale Market Share by Application (2019-2024)
 - 2.5.2 Global Pool Cues Revenue and Market Share by Application (2019-2024)
 - 2.5.3 Global Pool Cues Sale Price by Application (2019-2024)

3 GLOBAL POOL CUES BY COMPANY



- 3.1 Global Pool Cues Breakdown Data by Company
 - 3.1.1 Global Pool Cues Annual Sales by Company (2019-2024)
- 3.1.2 Global Pool Cues Sales Market Share by Company (2019-2024)
- 3.2 Global Pool Cues Annual Revenue by Company (2019-2024)
 - 3.2.1 Global Pool Cues Revenue by Company (2019-2024)
 - 3.2.2 Global Pool Cues Revenue Market Share by Company (2019-2024)
- 3.3 Global Pool Cues Sale Price by Company
- 3.4 Key Manufacturers Pool Cues Producing Area Distribution, Sales Area, Product Type
 - 3.4.1 Key Manufacturers Pool Cues Product Location Distribution
 - 3.4.2 Players Pool Cues Products Offered
- 3.5 Market Concentration Rate Analysis
 - 3.5.1 Competition Landscape Analysis
 - 3.5.2 Concentration Ratio (CR3, CR5 and CR10) & (2019-2024)
- 3.6 New Products and Potential Entrants
- 3.7 Mergers & Acquisitions, Expansion

4 WORLD HISTORIC REVIEW FOR POOL CUES BY GEOGRAPHIC REGION

- 4.1 World Historic Pool Cues Market Size by Geographic Region (2019-2024)
 - 4.1.1 Global Pool Cues Annual Sales by Geographic Region (2019-2024)
- 4.1.2 Global Pool Cues Annual Revenue by Geographic Region (2019-2024)
- 4.2 World Historic Pool Cues Market Size by Country/Region (2019-2024)
 - 4.2.1 Global Pool Cues Annual Sales by Country/Region (2019-2024)
 - 4.2.2 Global Pool Cues Annual Revenue by Country/Region (2019-2024)
- 4.3 Americas Pool Cues Sales Growth
- 4.4 APAC Pool Cues Sales Growth
- 4.5 Europe Pool Cues Sales Growth
- 4.6 Middle East & Africa Pool Cues Sales Growth

5 AMERICAS

- 5.1 Americas Pool Cues Sales by Country
 - 5.1.1 Americas Pool Cues Sales by Country (2019-2024)
 - 5.1.2 Americas Pool Cues Revenue by Country (2019-2024)
- 5.2 Americas Pool Cues Sales by Type
- 5.3 Americas Pool Cues Sales by Application
- 5.4 United States



- 5.5 Canada
- 5.6 Mexico
- 5.7 Brazil

6 APAC

- 6.1 APAC Pool Cues Sales by Region
 - 6.1.1 APAC Pool Cues Sales by Region (2019-2024)
 - 6.1.2 APAC Pool Cues Revenue by Region (2019-2024)
- 6.2 APAC Pool Cues Sales by Type
- 6.3 APAC Pool Cues Sales by Application
- 6.4 China
- 6.5 Japan
- 6.6 South Korea
- 6.7 Southeast Asia
- 6.8 India
- 6.9 Australia
- 6.10 China Taiwan

7 EUROPE

- 7.1 Europe Pool Cues by Country
 - 7.1.1 Europe Pool Cues Sales by Country (2019-2024)
 - 7.1.2 Europe Pool Cues Revenue by Country (2019-2024)
- 7.2 Europe Pool Cues Sales by Type
- 7.3 Europe Pool Cues Sales by Application
- 7.4 Germany
- 7.5 France
- 7.6 UK
- 7.7 Italy
- 7.8 Russia

8 MIDDLE EAST & AFRICA

- 8.1 Middle East & Africa Pool Cues by Country
- 8.1.1 Middle East & Africa Pool Cues Sales by Country (2019-2024)
- 8.1.2 Middle East & Africa Pool Cues Revenue by Country (2019-2024)
- 8.2 Middle East & Africa Pool Cues Sales by Type
- 8.3 Middle East & Africa Pool Cues Sales by Application



- 8.4 Egypt
- 8.5 South Africa
- 8.6 Israel
- 8.7 Turkey
- 8.8 GCC Countries

9 MARKET DRIVERS, CHALLENGES AND TRENDS

- 9.1 Market Drivers & Growth Opportunities
- 9.2 Market Challenges & Risks
- 9.3 Industry Trends

10 MANUFACTURING COST STRUCTURE ANALYSIS

- 10.1 Raw Material and Suppliers
- 10.2 Manufacturing Cost Structure Analysis of Pool Cues
- 10.3 Manufacturing Process Analysis of Pool Cues
- 10.4 Industry Chain Structure of Pool Cues

11 MARKETING, DISTRIBUTORS AND CUSTOMER

- 11.1 Sales Channel
 - 11.1.1 Direct Channels
- 11.1.2 Indirect Channels
- 11.2 Pool Cues Distributors
- 11.3 Pool Cues Customer

12 WORLD FORECAST REVIEW FOR POOL CUES BY GEOGRAPHIC REGION

- 12.1 Global Pool Cues Market Size Forecast by Region
 - 12.1.1 Global Pool Cues Forecast by Region (2025-2030)
 - 12.1.2 Global Pool Cues Annual Revenue Forecast by Region (2025-2030)
- 12.2 Americas Forecast by Country
- 12.3 APAC Forecast by Region
- 12.4 Europe Forecast by Country
- 12.5 Middle East & Africa Forecast by Country
- 12.6 Global Pool Cues Forecast by Type
- 12.7 Global Pool Cues Forecast by Application



13 KEY PLAYERS ANALYSIS

1	3.	1	M	lc.	\Box	e	rr	n	O	Ħ	ŀ
- 1	Ο.		IV	v	$\boldsymbol{-}$	v			v	u	Ļ

- 13.1.1 McDermott Company Information
- 13.1.2 McDermott Pool Cues Product Portfolios and Specifications
- 13.1.3 McDermott Pool Cues Sales, Revenue, Price and Gross Margin (2019-2024)
- 13.1.4 McDermott Main Business Overview
- 13.1.5 McDermott Latest Developments
- 13.2 Predator
 - 13.2.1 Predator Company Information
 - 13.2.2 Predator Pool Cues Product Portfolios and Specifications
 - 13.2.3 Predator Pool Cues Sales, Revenue, Price and Gross Margin (2019-2024)
 - 13.2.4 Predator Main Business Overview
 - 13.2.5 Predator Latest Developments
- 13.3 Meucci Cues
 - 13.3.1 Meucci Cues Company Information
 - 13.3.2 Meucci Cues Pool Cues Product Portfolios and Specifications
 - 13.3.3 Meucci Cues Pool Cues Sales, Revenue, Price and Gross Margin (2019-2024)
 - 13.3.4 Meucci Cues Main Business Overview
 - 13.3.5 Meucci Cues Latest Developments
- 13.4 Ozone Billiards
 - 13.4.1 Ozone Billiards Company Information
 - 13.4.2 Ozone Billiards Pool Cues Product Portfolios and Specifications
- 13.4.3 Ozone Billiards Pool Cues Sales, Revenue, Price and Gross Margin

(2019-2024)

- 13.4.4 Ozone Billiards Main Business Overview
- 13.4.5 Ozone Billiards Latest Developments

13.5 Cuetec

- 13.5.1 Cuetec Company Information
- 13.5.2 Cuetec Pool Cues Product Portfolios and Specifications
- 13.5.3 Cuetec Pool Cues Sales, Revenue, Price and Gross Margin (2019-2024)
- 13.5.4 Cuetec Main Business Overview
- 13.5.5 Cuetec Latest Developments

13.6 Lucasi

- 13.6.1 Lucasi Company Information
- 13.6.2 Lucasi Pool Cues Product Portfolios and Specifications
- 13.6.3 Lucasi Pool Cues Sales, Revenue, Price and Gross Margin (2019-2024)
- 13.6.4 Lucasi Main Business Overview
- 13.6.5 Lucasi Latest Developments



13.7 Viking Cues

- 13.7.1 Viking Cues Company Information
- 13.7.2 Viking Cues Pool Cues Product Portfolios and Specifications
- 13.7.3 Viking Cues Pool Cues Sales, Revenue, Price and Gross Margin (2019-2024)
- 13.7.4 Viking Cues Main Business Overview
- 13.7.5 Viking Cues Latest Developments

13.8 Peradon

- 13.8.1 Peradon Company Information
- 13.8.2 Peradon Pool Cues Product Portfolios and Specifications
- 13.8.3 Peradon Pool Cues Sales, Revenue, Price and Gross Margin (2019-2024)
- 13.8.4 Peradon Main Business Overview
- 13.8.5 Peradon Latest Developments
- 13.9 GLD Products
 - 13.9.1 GLD Products Company Information
 - 13.9.2 GLD Products Pool Cues Product Portfolios and Specifications
 - 13.9.3 GLD Products Pool Cues Sales, Revenue, Price and Gross Margin (2019-2024)
 - 13.9.4 GLD Products Main Business Overview
 - 13.9.5 GLD Products Latest Developments
- 13.10 Billiard Factory
 - 13.10.1 Billiard Factory Company Information
 - 13.10.2 Billiard Factory Pool Cues Product Portfolios and Specifications
- 13.10.3 Billiard Factory Pool Cues Sales, Revenue, Price and Gross Margin (2019-2024)
- 13.10.4 Billiard Factory Main Business Overview
- 13.10.5 Billiard Factory Latest Developments
- 13.11 Joss Cues
 - 13.11.1 Joss Cues Company Information
 - 13.11.2 Joss Cues Pool Cues Product Portfolios and Specifications
 - 13.11.3 Joss Cues Pool Cues Sales, Revenue, Price and Gross Margin (2019-2024)
 - 13.11.4 Joss Cues Main Business Overview
 - 13.11.5 Joss Cues Latest Developments
- 13.12 Falcon Cues Ltd
 - 13.12.1 Falcon Cues Ltd Company Information
 - 13.12.2 Falcon Cues Ltd Pool Cues Product Portfolios and Specifications
- 13.12.3 Falcon Cues Ltd Pool Cues Sales, Revenue, Price and Gross Margin (2019-2024)
 - 13.12.4 Falcon Cues Ltd Main Business Overview
 - 13.12.5 Falcon Cues Ltd Latest Developments
- 13.13 J Pechauer



- 13.13.1 J Pechauer Company Information
- 13.13.2 J Pechauer Pool Cues Product Portfolios and Specifications
- 13.13.3 J Pechauer Pool Cues Sales, Revenue, Price and Gross Margin (2019-2024)
- 13.13.4 J Pechauer Main Business Overview
- 13.13.5 J Pechauer Latest Developments
- 13.14 Schmelke
 - 13.14.1 Schmelke Company Information
 - 13.14.2 Schmelke Pool Cues Product Portfolios and Specifications
 - 13.14.3 Schmelke Pool Cues Sales, Revenue, Price and Gross Margin (2019-2024)
 - 13.14.4 Schmelke Main Business Overview
 - 13.14.5 Schmelke Latest Developments
- 13.15 Longoni srl
 - 13.15.1 Longoni srl Company Information
- 13.15.2 Longoni srl Pool Cues Product Portfolios and Specifications
- 13.15.3 Longoni srl Pool Cues Sales, Revenue, Price and Gross Margin (2019-2024)
- 13.15.4 Longoni srl Main Business Overview
- 13.15.5 Longoni srl Latest Developments
- 13.16 Schoncues
 - 13.16.1 Schoncues Company Information
 - 13.16.2 Schoncues Pool Cues Product Portfolios and Specifications
 - 13.16.3 Schoncues Pool Cues Sales, Revenue, Price and Gross Margin (2019-2024)
 - 13.16.4 Schoncues Main Business Overview
 - 13.16.5 Schoncues Latest Developments
- 13.17 Mezz
 - 13.17.1 Mezz Company Information
 - 13.17.2 Mezz Pool Cues Product Portfolios and Specifications
 - 13.17.3 Mezz Pool Cues Sales, Revenue, Price and Gross Margin (2019-2024)
 - 13.17.4 Mezz Main Business Overview
 - 13.17.5 Mezz Latest Developments

14 RESEARCH FINDINGS AND CONCLUSION



List Of Tables

LIST OF TABLES

- Table 1. Pool Cues Annual Sales CAGR by Geographic Region (2019, 2023 & 2030) & (\$ millions)
- Table 2. Pool Cues Annual Sales CAGR by Country/Region (2019, 2023 & 2030) & (\$ millions)
- Table 3. Major Players of One-piece Cue
- Table 4. Major Players of Two-piece Cue (Middle Two-piece)
- Table 5. Major Players of Two-piece Cue (Three-Quarter Two-piece)
- Table 6. Global Pool Cues Sales by Type (2019-2024) & (K Units)
- Table 7. Global Pool Cues Sales Market Share by Type (2019-2024)
- Table 8. Global Pool Cues Revenue by Type (2019-2024) & (\$ million)
- Table 9. Global Pool Cues Revenue Market Share by Type (2019-2024)
- Table 10. Global Pool Cues Sale Price by Type (2019-2024) & (US\$/Unit)
- Table 11. Global Pool Cues Sales by Application (2019-2024) & (K Units)
- Table 12. Global Pool Cues Sales Market Share by Application (2019-2024)
- Table 13. Global Pool Cues Revenue by Application (2019-2024)
- Table 14. Global Pool Cues Revenue Market Share by Application (2019-2024)
- Table 15. Global Pool Cues Sale Price by Application (2019-2024) & (US\$/Unit)
- Table 16. Global Pool Cues Sales by Company (2019-2024) & (K Units)
- Table 17. Global Pool Cues Sales Market Share by Company (2019-2024)
- Table 18. Global Pool Cues Revenue by Company (2019-2024) (\$ Millions)
- Table 19. Global Pool Cues Revenue Market Share by Company (2019-2024)
- Table 20. Global Pool Cues Sale Price by Company (2019-2024) & (US\$/Unit)
- Table 21. Key Manufacturers Pool Cues Producing Area Distribution and Sales Area
- Table 22. Players Pool Cues Products Offered
- Table 23. Pool Cues Concentration Ratio (CR3, CR5 and CR10) & (2019-2024)
- Table 24. New Products and Potential Entrants
- Table 25. Mergers & Acquisitions, Expansion
- Table 26. Global Pool Cues Sales by Geographic Region (2019-2024) & (K Units)
- Table 27. Global Pool Cues Sales Market Share Geographic Region (2019-2024)
- Table 28. Global Pool Cues Revenue by Geographic Region (2019-2024) & (\$ millions)
- Table 29. Global Pool Cues Revenue Market Share by Geographic Region (2019-2024)
- Table 30. Global Pool Cues Sales by Country/Region (2019-2024) & (K Units)
- Table 31. Global Pool Cues Sales Market Share by Country/Region (2019-2024)
- Table 32. Global Pool Cues Revenue by Country/Region (2019-2024) & (\$ millions)
- Table 33. Global Pool Cues Revenue Market Share by Country/Region (2019-2024)



- Table 34. Americas Pool Cues Sales by Country (2019-2024) & (K Units)
- Table 35. Americas Pool Cues Sales Market Share by Country (2019-2024)
- Table 36. Americas Pool Cues Revenue by Country (2019-2024) & (\$ Millions)
- Table 37. Americas Pool Cues Revenue Market Share by Country (2019-2024)
- Table 38. Americas Pool Cues Sales by Type (2019-2024) & (K Units)
- Table 39. Americas Pool Cues Sales by Application (2019-2024) & (K Units)
- Table 40. APAC Pool Cues Sales by Region (2019-2024) & (K Units)
- Table 41. APAC Pool Cues Sales Market Share by Region (2019-2024)
- Table 42. APAC Pool Cues Revenue by Region (2019-2024) & (\$ Millions)
- Table 43. APAC Pool Cues Revenue Market Share by Region (2019-2024)
- Table 44. APAC Pool Cues Sales by Type (2019-2024) & (K Units)
- Table 45. APAC Pool Cues Sales by Application (2019-2024) & (K Units)
- Table 46. Europe Pool Cues Sales by Country (2019-2024) & (K Units)
- Table 47. Europe Pool Cues Sales Market Share by Country (2019-2024)
- Table 48. Europe Pool Cues Revenue by Country (2019-2024) & (\$ Millions)
- Table 49. Europe Pool Cues Revenue Market Share by Country (2019-2024)
- Table 50. Europe Pool Cues Sales by Type (2019-2024) & (K Units)
- Table 51. Europe Pool Cues Sales by Application (2019-2024) & (K Units)
- Table 52. Middle East & Africa Pool Cues Sales by Country (2019-2024) & (K Units)
- Table 53. Middle East & Africa Pool Cues Sales Market Share by Country (2019-2024)
- Table 54. Middle East & Africa Pool Cues Revenue by Country (2019-2024) & (\$ Millions)
- Table 55. Middle East & Africa Pool Cues Revenue Market Share by Country (2019-2024)
- Table 56. Middle East & Africa Pool Cues Sales by Type (2019-2024) & (K Units)
- Table 57. Middle East & Africa Pool Cues Sales by Application (2019-2024) & (K Units)
- Table 58. Key Market Drivers & Growth Opportunities of Pool Cues
- Table 59. Key Market Challenges & Risks of Pool Cues
- Table 60. Key Industry Trends of Pool Cues
- Table 61. Pool Cues Raw Material
- Table 62. Key Suppliers of Raw Materials
- Table 63. Pool Cues Distributors List
- Table 64. Pool Cues Customer List
- Table 65. Global Pool Cues Sales Forecast by Region (2025-2030) & (K Units)
- Table 66. Global Pool Cues Revenue Forecast by Region (2025-2030) & (\$ millions)
- Table 67. Americas Pool Cues Sales Forecast by Country (2025-2030) & (K Units)
- Table 68. Americas Pool Cues Revenue Forecast by Country (2025-2030) & (\$ millions)
- Table 69. APAC Pool Cues Sales Forecast by Region (2025-2030) & (K Units)
- Table 70. APAC Pool Cues Revenue Forecast by Region (2025-2030) & (\$ millions)



- Table 71. Europe Pool Cues Sales Forecast by Country (2025-2030) & (K Units)
- Table 72. Europe Pool Cues Revenue Forecast by Country (2025-2030) & (\$ millions)
- Table 73. Middle East & Africa Pool Cues Sales Forecast by Country (2025-2030) & (K Units)
- Table 74. Middle East & Africa Pool Cues Revenue Forecast by Country (2025-2030) & (\$ millions)
- Table 75. Global Pool Cues Sales Forecast by Type (2025-2030) & (K Units)
- Table 76. Global Pool Cues Revenue Forecast by Type (2025-2030) & (\$ Millions)
- Table 77. Global Pool Cues Sales Forecast by Application (2025-2030) & (K Units)
- Table 78. Global Pool Cues Revenue Forecast by Application (2025-2030) & (\$ Millions)
- Table 79. McDermott Basic Information, Pool Cues Manufacturing Base, Sales Area and Its Competitors
- Table 80. McDermott Pool Cues Product Portfolios and Specifications
- Table 81. McDermott Pool Cues Sales (K Units), Revenue (\$ Million), Price (US\$/Unit) and Gross Margin (2019-2024)
- Table 82. McDermott Main Business
- Table 83. McDermott Latest Developments
- Table 84. Predator Basic Information, Pool Cues Manufacturing Base, Sales Area and Its Competitors
- Table 85. Predator Pool Cues Product Portfolios and Specifications
- Table 86. Predator Pool Cues Sales (K Units), Revenue (\$ Million), Price (US\$/Unit) and Gross Margin (2019-2024)
- Table 87. Predator Main Business
- Table 88. Predator Latest Developments
- Table 89. Meucci Cues Basic Information, Pool Cues Manufacturing Base, Sales Area and Its Competitors
- Table 90. Meucci Cues Pool Cues Product Portfolios and Specifications
- Table 91. Meucci Cues Pool Cues Sales (K Units), Revenue (\$ Million), Price
- (US\$/Unit) and Gross Margin (2019-2024)
- Table 92. Meucci Cues Main Business
- Table 93. Meucci Cues Latest Developments
- Table 94. Ozone Billiards Basic Information, Pool Cues Manufacturing Base, Sales Area and Its Competitors
- Table 95. Ozone Billiards Pool Cues Product Portfolios and Specifications
- Table 96. Ozone Billiards Pool Cues Sales (K Units), Revenue (\$ Million), Price (US\$/Unit) and Gross Margin (2019-2024)
- Table 97. Ozone Billiards Main Business
- Table 98. Ozone Billiards Latest Developments
- Table 99. Cuetec Basic Information, Pool Cues Manufacturing Base, Sales Area and Its



Competitors

Table 100. Cuetec Pool Cues Product Portfolios and Specifications

Table 101. Cuetec Pool Cues Sales (K Units), Revenue (\$ Million), Price (US\$/Unit) and Gross Margin (2019-2024)

Table 102. Cuetec Main Business

Table 103. Cuetec Latest Developments

Table 104. Lucasi Basic Information, Pool Cues Manufacturing Base, Sales Area and Its Competitors

Table 105. Lucasi Pool Cues Product Portfolios and Specifications

Table 106. Lucasi Pool Cues Sales (K Units), Revenue (\$ Million), Price (US\$/Unit) and Gross Margin (2019-2024)

Table 107. Lucasi Main Business

Table 108. Lucasi Latest Developments

Table 109. Viking Cues Basic Information, Pool Cues Manufacturing Base, Sales Area and Its Competitors

Table 110. Viking Cues Pool Cues Product Portfolios and Specifications

Table 111. Viking Cues Pool Cues Sales (K Units), Revenue (\$ Million), Price

(US\$/Unit) and Gross Margin (2019-2024)

Table 112. Viking Cues Main Business

Table 113. Viking Cues Latest Developments

Table 114. Peradon Basic Information, Pool Cues Manufacturing Base, Sales Area and Its Competitors

Table 115. Peradon Pool Cues Product Portfolios and Specifications

Table 116. Peradon Pool Cues Sales (K Units), Revenue (\$ Million), Price (US\$/Unit) and Gross Margin (2019-2024)

Table 117. Peradon Main Business

Table 118. Peradon Latest Developments

Table 119. GLD Products Basic Information, Pool Cues Manufacturing Base, Sales Area and Its Competitors

Table 120. GLD Products Pool Cues Product Portfolios and Specifications

Table 121. GLD Products Pool Cues Sales (K Units), Revenue (\$ Million), Price

(US\$/Unit) and Gross Margin (2019-2024)

Table 122. GLD Products Main Business

Table 123. GLD Products Latest Developments

Table 124. Billiard Factory Basic Information, Pool Cues Manufacturing Base, Sales Area and Its Competitors

Table 125. Billiard Factory Pool Cues Product Portfolios and Specifications

Table 126. Billiard Factory Pool Cues Sales (K Units), Revenue (\$ Million), Price

(US\$/Unit) and Gross Margin (2019-2024)



- Table 127. Billiard Factory Main Business
- Table 128. Billiard Factory Latest Developments
- Table 129. Joss Cues Basic Information, Pool Cues Manufacturing Base, Sales Area and Its Competitors
- Table 130. Joss Cues Pool Cues Product Portfolios and Specifications
- Table 131. Joss Cues Pool Cues Sales (K Units), Revenue (\$ Million), Price (US\$/Unit) and Gross Margin (2019-2024)
- Table 132. Joss Cues Main Business
- Table 133. Joss Cues Latest Developments
- Table 134. Falcon Cues Ltd Basic Information, Pool Cues Manufacturing Base, Sales Area and Its Competitors
- Table 135. Falcon Cues Ltd Pool Cues Product Portfolios and Specifications
- Table 136. Falcon Cues Ltd Pool Cues Sales (K Units), Revenue (\$ Million), Price (US\$/Unit) and Gross Margin (2019-2024)
- Table 137. Falcon Cues Ltd Main Business
- Table 138. Falcon Cues Ltd Latest Developments
- Table 139. J Pechauer Basic Information, Pool Cues Manufacturing Base, Sales Area and Its Competitors
- Table 140. J Pechauer Pool Cues Product Portfolios and Specifications
- Table 141. J Pechauer Pool Cues Sales (K Units), Revenue (\$ Million), Price (US\$/Unit) and Gross Margin (2019-2024)
- Table 142. J Pechauer Main Business
- Table 143. J Pechauer Latest Developments
- Table 144. Schmelke Basic Information, Pool Cues Manufacturing Base, Sales Area and Its Competitors
- Table 145. Schmelke Pool Cues Product Portfolios and Specifications
- Table 146. Schmelke Pool Cues Sales (K Units), Revenue (\$ Million), Price (US\$/Unit) and Gross Margin (2019-2024)
- Table 147. Schmelke Main Business
- Table 148. Schmelke Latest Developments
- Table 149. Longoni srl Basic Information, Pool Cues Manufacturing Base, Sales Area and Its Competitors
- Table 150. Longoni srl Pool Cues Product Portfolios and Specifications
- Table 151. Longoni srl Pool Cues Sales (K Units), Revenue (\$ Million), Price (US\$/Unit) and Gross Margin (2019-2024)
- Table 152. Longoni srl Main Business
- Table 153. Longoni srl Latest Developments
- Table 154. Schoncues Basic Information, Pool Cues Manufacturing Base, Sales Area and Its Competitors



Table 155. Schoncues Pool Cues Product Portfolios and Specifications

Table 156. Schoncues Pool Cues Sales (K Units), Revenue (\$ Million), Price (US\$/Unit) and Gross Margin (2019-2024)

Table 157. Schoncues Main Business

Table 158. Schoncues Latest Developments

Table 159. Mezz Basic Information, Pool Cues Manufacturing Base, Sales Area and Its Competitors

Table 160. Mezz Pool Cues Product Portfolios and Specifications

Table 161. Mezz Pool Cues Sales (K Units), Revenue (\$ Million), Price (US\$/Unit) and Gross Margin (2019-2024)

Table 162. Mezz Main Business

Table 163. Mezz Latest Developments



List Of Figures

LIST OF FIGURES

- Figure 1. Picture of Pool Cues
- Figure 2. Pool Cues Report Years Considered
- Figure 3. Research Objectives
- Figure 4. Research Methodology
- Figure 5. Research Process and Data Source
- Figure 6. Global Pool Cues Sales Growth Rate 2019-2030 (K Units)
- Figure 7. Global Pool Cues Revenue Growth Rate 2019-2030 (\$ Millions)
- Figure 8. Pool Cues Sales by Region (2019, 2023 & 2030) & (\$ Millions)
- Figure 9. Product Picture of One-piece Cue
- Figure 10. Product Picture of Two-piece Cue (Middle Two-piece)
- Figure 11. Product Picture of Two-piece Cue (Three-Quarter Two-piece)
- Figure 12. Global Pool Cues Sales Market Share by Type in 2023
- Figure 13. Global Pool Cues Revenue Market Share by Type (2019-2024)
- Figure 14. Pool Cues Consumed in Entertainment and Fitness
- Figure 15. Global Pool Cues Market: Entertainment and Fitness (2019-2024) & (K Units)
- Figure 16. Pool Cues Consumed in Professional Training or Competition
- Figure 17. Global Pool Cues Market: Professional Training or Competition (2019-2024) & (K Units)
- Figure 18. Pool Cues Consumed in Others
- Figure 19. Global Pool Cues Market: Others (2019-2024) & (K Units)
- Figure 20. Global Pool Cues Sales Market Share by Application (2023)
- Figure 21. Global Pool Cues Revenue Market Share by Application in 2023
- Figure 22. Pool Cues Sales Market by Company in 2023 (K Units)
- Figure 23. Global Pool Cues Sales Market Share by Company in 2023
- Figure 24. Pool Cues Revenue Market by Company in 2023 (\$ Million)
- Figure 25. Global Pool Cues Revenue Market Share by Company in 2023
- Figure 26. Global Pool Cues Sales Market Share by Geographic Region (2019-2024)
- Figure 27. Global Pool Cues Revenue Market Share by Geographic Region in 2023
- Figure 28. Americas Pool Cues Sales 2019-2024 (K Units)
- Figure 29. Americas Pool Cues Revenue 2019-2024 (\$ Millions)
- Figure 30. APAC Pool Cues Sales 2019-2024 (K Units)
- Figure 31. APAC Pool Cues Revenue 2019-2024 (\$ Millions)
- Figure 32. Europe Pool Cues Sales 2019-2024 (K Units)
- Figure 33. Europe Pool Cues Revenue 2019-2024 (\$ Millions)
- Figure 34. Middle East & Africa Pool Cues Sales 2019-2024 (K Units)



- Figure 35. Middle East & Africa Pool Cues Revenue 2019-2024 (\$ Millions)
- Figure 36. Americas Pool Cues Sales Market Share by Country in 2023
- Figure 37. Americas Pool Cues Revenue Market Share by Country in 2023
- Figure 38. Americas Pool Cues Sales Market Share by Type (2019-2024)
- Figure 39. Americas Pool Cues Sales Market Share by Application (2019-2024)
- Figure 40. United States Pool Cues Revenue Growth 2019-2024 (\$ Millions)
- Figure 41. Canada Pool Cues Revenue Growth 2019-2024 (\$ Millions)
- Figure 42. Mexico Pool Cues Revenue Growth 2019-2024 (\$ Millions)
- Figure 43. Brazil Pool Cues Revenue Growth 2019-2024 (\$ Millions)
- Figure 44. APAC Pool Cues Sales Market Share by Region in 2023
- Figure 45. APAC Pool Cues Revenue Market Share by Regions in 2023
- Figure 46. APAC Pool Cues Sales Market Share by Type (2019-2024)
- Figure 47. APAC Pool Cues Sales Market Share by Application (2019-2024)
- Figure 48. China Pool Cues Revenue Growth 2019-2024 (\$ Millions)
- Figure 49. Japan Pool Cues Revenue Growth 2019-2024 (\$ Millions)
- Figure 50. South Korea Pool Cues Revenue Growth 2019-2024 (\$ Millions)
- Figure 51. Southeast Asia Pool Cues Revenue Growth 2019-2024 (\$ Millions)
- Figure 52. India Pool Cues Revenue Growth 2019-2024 (\$ Millions)
- Figure 53. Australia Pool Cues Revenue Growth 2019-2024 (\$ Millions)
- Figure 54. China Taiwan Pool Cues Revenue Growth 2019-2024 (\$ Millions)
- Figure 55. Europe Pool Cues Sales Market Share by Country in 2023
- Figure 56. Europe Pool Cues Revenue Market Share by Country in 2023
- Figure 57. Europe Pool Cues Sales Market Share by Type (2019-2024)
- Figure 58. Europe Pool Cues Sales Market Share by Application (2019-2024)
- Figure 59. Germany Pool Cues Revenue Growth 2019-2024 (\$ Millions)
- Figure 60. France Pool Cues Revenue Growth 2019-2024 (\$ Millions)
- Figure 61. UK Pool Cues Revenue Growth 2019-2024 (\$ Millions)
- Figure 62. Italy Pool Cues Revenue Growth 2019-2024 (\$ Millions)
- Figure 63. Russia Pool Cues Revenue Growth 2019-2024 (\$ Millions)
- Figure 64. Middle East & Africa Pool Cues Sales Market Share by Country in 2023
- Figure 65. Middle East & Africa Pool Cues Revenue Market Share by Country in 2023
- Figure 66. Middle East & Africa Pool Cues Sales Market Share by Type (2019-2024)
- Figure 67. Middle East & Africa Pool Cues Sales Market Share by Application (2019-2024)
- Figure 68. Egypt Pool Cues Revenue Growth 2019-2024 (\$ Millions)
- Figure 69. South Africa Pool Cues Revenue Growth 2019-2024 (\$ Millions)
- Figure 70. Israel Pool Cues Revenue Growth 2019-2024 (\$ Millions)
- Figure 71. Turkey Pool Cues Revenue Growth 2019-2024 (\$ Millions)
- Figure 72. GCC Country Pool Cues Revenue Growth 2019-2024 (\$ Millions)



- Figure 73. Manufacturing Cost Structure Analysis of Pool Cues in 2023
- Figure 74. Manufacturing Process Analysis of Pool Cues
- Figure 75. Industry Chain Structure of Pool Cues
- Figure 76. Channels of Distribution
- Figure 77. Global Pool Cues Sales Market Forecast by Region (2025-2030)
- Figure 78. Global Pool Cues Revenue Market Share Forecast by Region (2025-2030)
- Figure 79. Global Pool Cues Sales Market Share Forecast by Type (2025-2030)
- Figure 80. Global Pool Cues Revenue Market Share Forecast by Type (2025-2030)
- Figure 81. Global Pool Cues Sales Market Share Forecast by Application (2025-2030)
- Figure 82. Global Pool Cues Revenue Market Share Forecast by Application (2025-2030)



I would like to order

Product name: Global Pool Cues Market Growth 2024-2030

Product link: https://marketpublishers.com/r/G4F4480580BCEN.html

Price: US\$ 3,660.00 (Single User License / Electronic Delivery)

If you want to order Corporate License or Hard Copy, please, contact our Customer

Service:

info@marketpublishers.com

Payment

To pay by Credit Card (Visa, MasterCard, American Express, PayPal), please, click button on product page https://marketpublishers.com/r/G4F4480580BCEN.html

To pay by Wire Transfer, please, fill in your contact details in the form below:

First name:	
Last name:	
Email:	
Company:	
Address:	
City:	
Zip code:	
Country:	
Tel:	
Fax:	
Your message:	
	**All fields are required
	Custumer signature

Please, note that by ordering from marketpublishers.com you are agreeing to our Terms & Conditions at https://marketpublishers.com/docs/terms.html

To place an order via fax simply print this form, fill in the information below and fax the completed form to +44 20 7900 3970