

# Global Polyvinyl Butyral Resin Market Growth 2024-2030

https://marketpublishers.com/r/G76306BACD02EN.html

Date: June 2024

Pages: 89

Price: US\$ 3,660.00 (Single User License)

ID: G76306BACD02EN

#### **Abstracts**

The report requires updating with new data and is sent in 48 hours after order is placed.

According to our LPI (LP Information) latest study, the global Polyvinyl Butyral Resin market size was valued at US\$ million in 2023. With growing demand in downstream market, the Polyvinyl Butyral Resin is forecast to a readjusted size of US\$ million by 2030 with a CAGR of % during review period.

The research report highlights the growth potential of the global Polyvinyl Butyral Resin market. Polyvinyl Butyral Resin are expected to show stable growth in the future market. However, product differentiation, reducing costs, and supply chain optimization remain crucial for the widespread adoption of Polyvinyl Butyral Resin. Market players need to invest in research and development, forge strategic partnerships, and align their offerings with evolving consumer preferences to capitalize on the immense opportunities presented by the Polyvinyl Butyral Resin market.

#### Key Features:

The report on Polyvinyl Butyral Resin market reflects various aspects and provide valuable insights into the industry.

Market Size and Growth: The research report provide an overview of the current size and growth of the Polyvinyl Butyral Resin market. It may include historical data, market segmentation by Type (e.g., Powder, Granule), and regional breakdowns.

Market Drivers and Challenges: The report can identify and analyse the factors driving the growth of the Polyvinyl Butyral Resin market, such as government regulations,



environmental concerns, technological advancements, and changing consumer preferences. It can also highlight the challenges faced by the industry, including infrastructure limitations, range anxiety, and high upfront costs.

Competitive Landscape: The research report provides analysis of the competitive landscape within the Polyvinyl Butyral Resin market. It includes profiles of key players, their market share, strategies, and product offerings. The report can also highlight emerging players and their potential impact on the market.

Technological Developments: The research report can delve into the latest technological developments in the Polyvinyl Butyral Resin industry. This include advancements in Polyvinyl Butyral Resin technology, Polyvinyl Butyral Resin new entrants, Polyvinyl Butyral Resin new investment, and other innovations that are shaping the future of Polyvinyl Butyral Resin.

Downstream Procumbent Preference: The report can shed light on customer procumbent behaviour and adoption trends in the Polyvinyl Butyral Resin market. It includes factors influencing customer 'purchasing decisions, preferences for Polyvinyl Butyral Resin product.

Government Policies and Incentives: The research report analyse the impact of government policies and incentives on the Polyvinyl Butyral Resin market. This may include an assessment of regulatory frameworks, subsidies, tax incentives, and other measures aimed at promoting Polyvinyl Butyral Resin market. The report also evaluates the effectiveness of these policies in driving market growth.

Environmental Impact and Sustainability: The research report assess the environmental impact and sustainability aspects of the Polyvinyl Butyral Resin market.

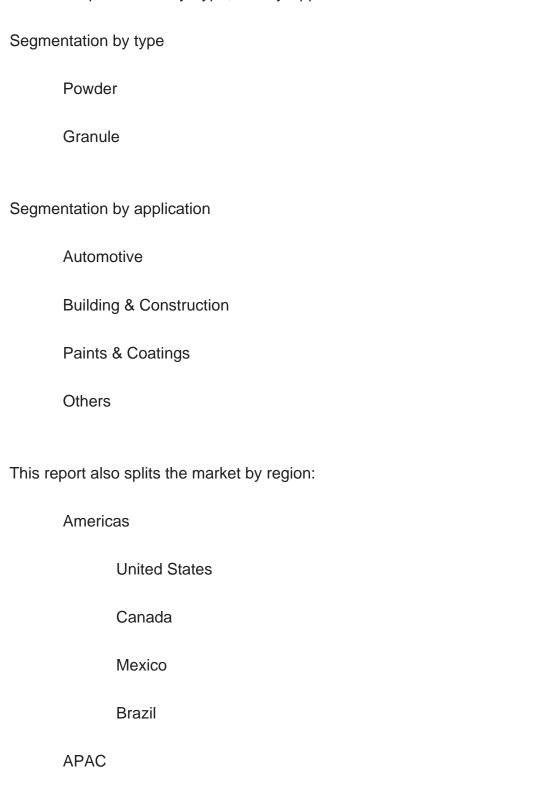
Market Forecasts and Future Outlook: Based on the analysis conducted, the research report provide market forecasts and outlook for the Polyvinyl Butyral Resin industry. This includes projections of market size, growth rates, regional trends, and predictions on technological advancements and policy developments.

Recommendations and Opportunities: The report conclude with recommendations for industry stakeholders, policymakers, and investors. It highlights potential opportunities for market players to capitalize on emerging trends, overcome challenges, and contribute to the growth and development of the Polyvinyl Butyral Resin market.



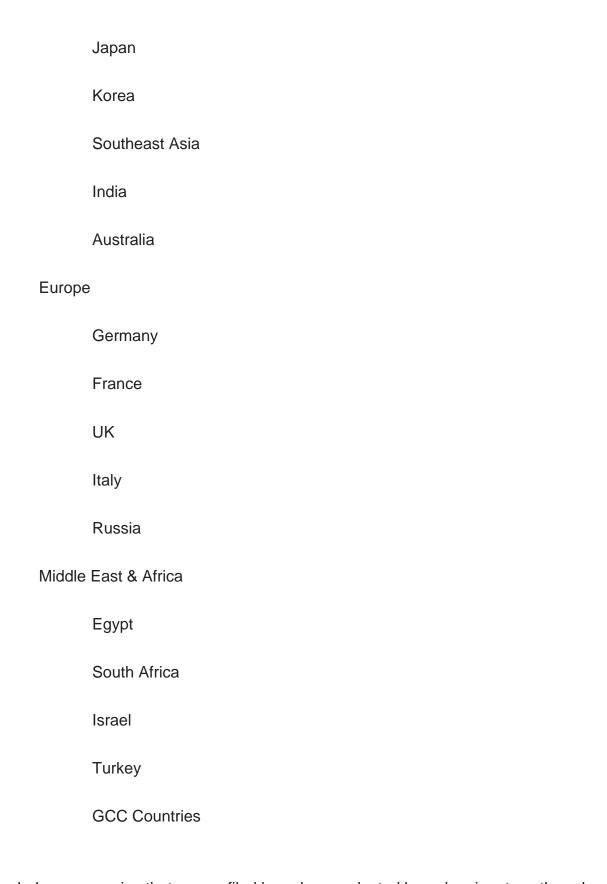
#### Market Segmentation:

Polyvinyl Butyral Resin market is split by Type and by Application. For the period 2019-2030, the growth among segments provides accurate calculations and forecasts for consumption value by Type, and by Application in terms of volume and value.



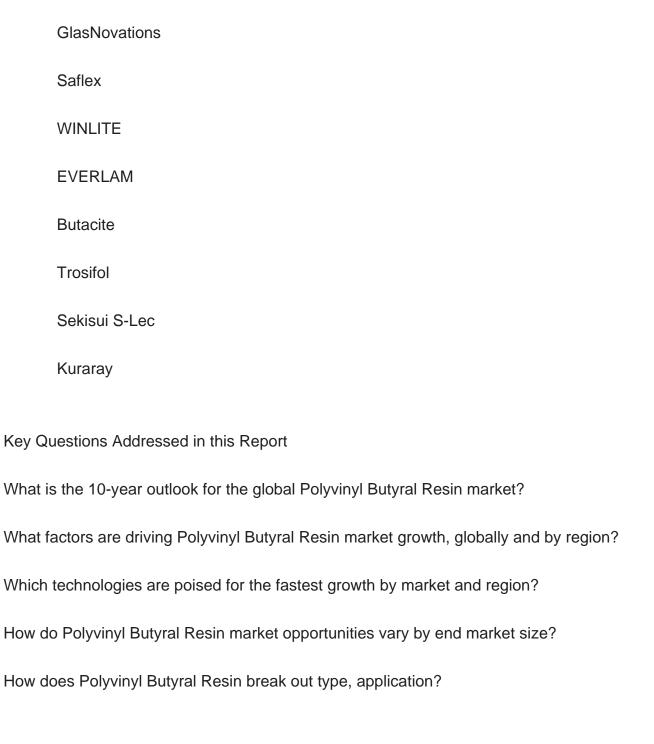
China





The below companies that are profiled have been selected based on inputs gathered from primary experts and analyzing the company's coverage, product portfolio, its market penetration.







#### **Contents**

#### 1 SCOPE OF THE REPORT

- 1.1 Market Introduction
- 1.2 Years Considered
- 1.3 Research Objectives
- 1.4 Market Research Methodology
- 1.5 Research Process and Data Source
- 1.6 Economic Indicators
- 1.7 Currency Considered
- 1.8 Market Estimation Caveats

#### **2 EXECUTIVE SUMMARY**

- 2.1 World Market Overview
  - 2.1.1 Global Polyvinyl Butyral Resin Annual Sales 2019-2030
- 2.1.2 World Current & Future Analysis for Polyvinyl Butyral Resin by Geographic Region, 2019, 2023 & 2030
- 2.1.3 World Current & Future Analysis for Polyvinyl Butyral Resin by Country/Region, 2019, 2023 & 2030
- 2.2 Polyvinyl Butyral Resin Segment by Type
  - 2.2.1 Powder
  - 2.2.2 Granule
- 2.3 Polyvinyl Butyral Resin Sales by Type
  - 2.3.1 Global Polyvinyl Butyral Resin Sales Market Share by Type (2019-2024)
  - 2.3.2 Global Polyvinyl Butyral Resin Revenue and Market Share by Type (2019-2024)
  - 2.3.3 Global Polyvinyl Butyral Resin Sale Price by Type (2019-2024)
- 2.4 Polyvinyl Butyral Resin Segment by Application
  - 2.4.1 Automotive
  - 2.4.2 Building & Construction
  - 2.4.3 Paints & Coatings
  - 2.4.4 Others
- 2.5 Polyvinyl Butyral Resin Sales by Application
- 2.5.1 Global Polyvinyl Butyral Resin Sale Market Share by Application (2019-2024)
- 2.5.2 Global Polyvinyl Butyral Resin Revenue and Market Share by Application (2019-2024)
  - 2.5.3 Global Polyvinyl Butyral Resin Sale Price by Application (2019-2024)



#### 3 GLOBAL POLYVINYL BUTYRAL RESIN BY COMPANY

- 3.1 Global Polyvinyl Butyral Resin Breakdown Data by Company
  - 3.1.1 Global Polyvinyl Butyral Resin Annual Sales by Company (2019-2024)
- 3.1.2 Global Polyvinyl Butyral Resin Sales Market Share by Company (2019-2024)
- 3.2 Global Polyvinyl Butyral Resin Annual Revenue by Company (2019-2024)
  - 3.2.1 Global Polyvinyl Butyral Resin Revenue by Company (2019-2024)
- 3.2.2 Global Polyvinyl Butyral Resin Revenue Market Share by Company (2019-2024)
- 3.3 Global Polyvinyl Butyral Resin Sale Price by Company
- 3.4 Key Manufacturers Polyvinyl Butyral Resin Producing Area Distribution, Sales Area, Product Type
  - 3.4.1 Key Manufacturers Polyvinyl Butyral Resin Product Location Distribution
- 3.4.2 Players Polyvinyl Butyral Resin Products Offered
- 3.5 Market Concentration Rate Analysis
  - 3.5.1 Competition Landscape Analysis
  - 3.5.2 Concentration Ratio (CR3, CR5 and CR10) & (2019-2024)
- 3.6 New Products and Potential Entrants
- 3.7 Mergers & Acquisitions, Expansion

## 4 WORLD HISTORIC REVIEW FOR POLYVINYL BUTYRAL RESIN BY GEOGRAPHIC REGION

- 4.1 World Historic Polyvinyl Butyral Resin Market Size by Geographic Region (2019-2024)
  - 4.1.1 Global Polyvinyl Butyral Resin Annual Sales by Geographic Region (2019-2024)
- 4.1.2 Global Polyvinyl Butyral Resin Annual Revenue by Geographic Region (2019-2024)
- 4.2 World Historic Polyvinyl Butyral Resin Market Size by Country/Region (2019-2024)
  - 4.2.1 Global Polyvinyl Butyral Resin Annual Sales by Country/Region (2019-2024)
- 4.2.2 Global Polyvinyl Butyral Resin Annual Revenue by Country/Region (2019-2024)
- 4.3 Americas Polyvinyl Butyral Resin Sales Growth
- 4.4 APAC Polyvinyl Butyral Resin Sales Growth
- 4.5 Europe Polyvinyl Butyral Resin Sales Growth
- 4.6 Middle East & Africa Polyvinyl Butyral Resin Sales Growth

#### **5 AMERICAS**

- 5.1 Americas Polyvinyl Butyral Resin Sales by Country
  - 5.1.1 Americas Polyvinyl Butyral Resin Sales by Country (2019-2024)



- 5.1.2 Americas Polyvinyl Butyral Resin Revenue by Country (2019-2024)
- 5.2 Americas Polyvinyl Butyral Resin Sales by Type
- 5.3 Americas Polyvinyl Butyral Resin Sales by Application
- 5.4 United States
- 5.5 Canada
- 5.6 Mexico
- 5.7 Brazil

#### 6 APAC

- 6.1 APAC Polyvinyl Butyral Resin Sales by Region
- 6.1.1 APAC Polyvinyl Butyral Resin Sales by Region (2019-2024)
- 6.1.2 APAC Polyvinyl Butyral Resin Revenue by Region (2019-2024)
- 6.2 APAC Polyvinyl Butyral Resin Sales by Type
- 6.3 APAC Polyvinyl Butyral Resin Sales by Application
- 6.4 China
- 6.5 Japan
- 6.6 South Korea
- 6.7 Southeast Asia
- 6.8 India
- 6.9 Australia
- 6.10 China Taiwan

#### **7 EUROPE**

- 7.1 Europe Polyvinyl Butyral Resin by Country
  - 7.1.1 Europe Polyvinyl Butyral Resin Sales by Country (2019-2024)
  - 7.1.2 Europe Polyvinyl Butyral Resin Revenue by Country (2019-2024)
- 7.2 Europe Polyvinyl Butyral Resin Sales by Type
- 7.3 Europe Polyvinyl Butyral Resin Sales by Application
- 7.4 Germany
- 7.5 France
- 7.6 UK
- 7.7 Italy
- 7.8 Russia

#### **8 MIDDLE EAST & AFRICA**

8.1 Middle East & Africa Polyvinyl Butyral Resin by Country



- 8.1.1 Middle East & Africa Polyvinyl Butyral Resin Sales by Country (2019-2024)
- 8.1.2 Middle East & Africa Polyvinyl Butyral Resin Revenue by Country (2019-2024)
- 8.2 Middle East & Africa Polyvinyl Butyral Resin Sales by Type
- 8.3 Middle East & Africa Polyvinyl Butyral Resin Sales by Application
- 8.4 Egypt
- 8.5 South Africa
- 8.6 Israel
- 8.7 Turkey
- 8.8 GCC Countries

#### 9 MARKET DRIVERS, CHALLENGES AND TRENDS

- 9.1 Market Drivers & Growth Opportunities
- 9.2 Market Challenges & Risks
- 9.3 Industry Trends

#### 10 MANUFACTURING COST STRUCTURE ANALYSIS

- 10.1 Raw Material and Suppliers
- 10.2 Manufacturing Cost Structure Analysis of Polyvinyl Butyral Resin
- 10.3 Manufacturing Process Analysis of Polyvinyl Butyral Resin
- 10.4 Industry Chain Structure of Polyvinyl Butyral Resin

#### 11 MARKETING, DISTRIBUTORS AND CUSTOMER

- 11.1 Sales Channel
  - 11.1.1 Direct Channels
  - 11.1.2 Indirect Channels
- 11.2 Polyvinyl Butyral Resin Distributors
- 11.3 Polyvinyl Butyral Resin Customer

# 12 WORLD FORECAST REVIEW FOR POLYVINYL BUTYRAL RESIN BY GEOGRAPHIC REGION

- 12.1 Global Polyvinyl Butyral Resin Market Size Forecast by Region
  - 12.1.1 Global Polyvinyl Butyral Resin Forecast by Region (2025-2030)
- 12.1.2 Global Polyvinyl Butyral Resin Annual Revenue Forecast by Region (2025-2030)
- 12.2 Americas Forecast by Country



- 12.3 APAC Forecast by Region
- 12.4 Europe Forecast by Country
- 12.5 Middle East & Africa Forecast by Country
- 12.6 Global Polyvinyl Butyral Resin Forecast by Type
- 12.7 Global Polyvinyl Butyral Resin Forecast by Application

#### 13 KEY PLAYERS ANALYSIS

- 13.1 GlasNovations
  - 13.1.1 GlasNovations Company Information
  - 13.1.2 GlasNovations Polyvinyl Butyral Resin Product Portfolios and Specifications
- 13.1.3 GlasNovations Polyvinyl Butyral Resin Sales, Revenue, Price and Gross Margin (2019-2024)
  - 13.1.4 GlasNovations Main Business Overview
  - 13.1.5 GlasNovations Latest Developments
- 13.2 Saflex
  - 13.2.1 Saflex Company Information
  - 13.2.2 Saflex Polyvinyl Butyral Resin Product Portfolios and Specifications
- 13.2.3 Saflex Polyvinyl Butyral Resin Sales, Revenue, Price and Gross Margin (2019-2024)
  - 13.2.4 Saflex Main Business Overview
  - 13.2.5 Saflex Latest Developments
- 13.3 WINLITE
  - 13.3.1 WINLITE Company Information
  - 13.3.2 WINLITE Polyvinyl Butyral Resin Product Portfolios and Specifications
- 13.3.3 WINLITE Polyvinyl Butyral Resin Sales, Revenue, Price and Gross Margin (2019-2024)
  - 13.3.4 WINLITE Main Business Overview
  - 13.3.5 WINLITE Latest Developments
- 13.4 EVERLAM
  - 13.4.1 EVERLAM Company Information
  - 13.4.2 EVERLAM Polyvinyl Butyral Resin Product Portfolios and Specifications
- 13.4.3 EVERLAM Polyvinyl Butyral Resin Sales, Revenue, Price and Gross Margin (2019-2024)
  - 13.4.4 EVERLAM Main Business Overview
  - 13.4.5 EVERLAM Latest Developments
- 13.5 Butacite
- 13.5.1 Butacite Company Information
- 13.5.2 Butacite Polyvinyl Butyral Resin Product Portfolios and Specifications



- 13.5.3 Butacite Polyvinyl Butyral Resin Sales, Revenue, Price and Gross Margin (2019-2024)
  - 13.5.4 Butacite Main Business Overview
  - 13.5.5 Butacite Latest Developments
- 13.6 Trosifol
  - 13.6.1 Trosifol Company Information
- 13.6.2 Trosifol Polyvinyl Butyral Resin Product Portfolios and Specifications
- 13.6.3 Trosifol Polyvinyl Butyral Resin Sales, Revenue, Price and Gross Margin (2019-2024)
  - 13.6.4 Trosifol Main Business Overview
  - 13.6.5 Trosifol Latest Developments
- 13.7 Sekisui S-Lec
  - 13.7.1 Sekisui S-Lec Company Information
- 13.7.2 Sekisui S-Lec Polyvinyl Butyral Resin Product Portfolios and Specifications
- 13.7.3 Sekisui S-Lec Polyvinyl Butyral Resin Sales, Revenue, Price and Gross Margin (2019-2024)
  - 13.7.4 Sekisui S-Lec Main Business Overview
  - 13.7.5 Sekisui S-Lec Latest Developments
- 13.8 Kuraray
  - 13.8.1 Kuraray Company Information
  - 13.8.2 Kuraray Polyvinyl Butyral Resin Product Portfolios and Specifications
- 13.8.3 Kuraray Polyvinyl Butyral Resin Sales, Revenue, Price and Gross Margin (2019-2024)
  - 13.8.4 Kuraray Main Business Overview
  - 13.8.5 Kuraray Latest Developments

#### 14 RESEARCH FINDINGS AND CONCLUSION



#### **List Of Tables**

#### LIST OF TABLES

- Table 1. Polyvinyl Butyral Resin Annual Sales CAGR by Geographic Region (2019,
- 2023 & 2030) & (\$ millions)
- Table 2. Polyvinyl Butyral Resin Annual Sales CAGR by Country/Region (2019, 2023 &
- 2030) & (\$ millions)
- Table 3. Major Players of Powder
- Table 4. Major Players of Granule
- Table 5. Global Polyvinyl Butyral Resin Sales by Type (2019-2024) & (K MT)
- Table 6. Global Polyvinyl Butyral Resin Sales Market Share by Type (2019-2024)
- Table 7. Global Polyvinyl Butyral Resin Revenue by Type (2019-2024) & (\$ million)
- Table 8. Global Polyvinyl Butyral Resin Revenue Market Share by Type (2019-2024)
- Table 9. Global Polyvinyl Butyral Resin Sale Price by Type (2019-2024) & (USD/MT)
- Table 10. Global Polyvinyl Butyral Resin Sales by Application (2019-2024) & (K MT)
- Table 11. Global Polyvinyl Butyral Resin Sales Market Share by Application (2019-2024)
- Table 12. Global Polyvinyl Butyral Resin Revenue by Application (2019-2024)
- Table 13. Global Polyvinyl Butyral Resin Revenue Market Share by Application (2019-2024)
- Table 14. Global Polyvinyl Butyral Resin Sale Price by Application (2019-2024) & (USD/MT)
- Table 15. Global Polyvinyl Butyral Resin Sales by Company (2019-2024) & (K MT)
- Table 16. Global Polyvinyl Butyral Resin Sales Market Share by Company (2019-2024)
- Table 17. Global Polyvinyl Butyral Resin Revenue by Company (2019-2024) (\$ Millions)
- Table 18. Global Polyvinyl Butyral Resin Revenue Market Share by Company (2019-2024)
- Table 19. Global Polyvinyl Butyral Resin Sale Price by Company (2019-2024) & (USD/MT)
- Table 20. Key Manufacturers Polyvinyl Butyral Resin Producing Area Distribution and Sales Area
- Table 21. Players Polyvinyl Butyral Resin Products Offered
- Table 22. Polyvinyl Butyral Resin Concentration Ratio (CR3, CR5 and CR10) & (2019-2024)
- Table 23. New Products and Potential Entrants
- Table 24. Mergers & Acquisitions, Expansion
- Table 25. Global Polyvinyl Butyral Resin Sales by Geographic Region (2019-2024) & (K MT)



- Table 26. Global Polyvinyl Butyral Resin Sales Market Share Geographic Region (2019-2024)
- Table 27. Global Polyvinyl Butyral Resin Revenue by Geographic Region (2019-2024) & (\$ millions)
- Table 28. Global Polyvinyl Butyral Resin Revenue Market Share by Geographic Region (2019-2024)
- Table 29. Global Polyvinyl Butyral Resin Sales by Country/Region (2019-2024) & (K MT)
- Table 30. Global Polyvinyl Butyral Resin Sales Market Share by Country/Region (2019-2024)
- Table 31. Global Polyvinyl Butyral Resin Revenue by Country/Region (2019-2024) & (\$ millions)
- Table 32. Global Polyvinyl Butyral Resin Revenue Market Share by Country/Region (2019-2024)
- Table 33. Americas Polyvinyl Butyral Resin Sales by Country (2019-2024) & (K MT)
- Table 34. Americas Polyvinyl Butyral Resin Sales Market Share by Country (2019-2024)
- Table 35. Americas Polyvinyl Butyral Resin Revenue by Country (2019-2024) & (\$ Millions)
- Table 36. Americas Polyvinyl Butyral Resin Revenue Market Share by Country (2019-2024)
- Table 37. Americas Polyvinyl Butyral Resin Sales by Type (2019-2024) & (K MT)
- Table 38. Americas Polyvinyl Butyral Resin Sales by Application (2019-2024) & (K MT)
- Table 39. APAC Polyvinyl Butyral Resin Sales by Region (2019-2024) & (K MT)
- Table 40. APAC Polyvinyl Butyral Resin Sales Market Share by Region (2019-2024)
- Table 41. APAC Polyvinyl Butyral Resin Revenue by Region (2019-2024) & (\$ Millions)
- Table 42. APAC Polyvinyl Butyral Resin Revenue Market Share by Region (2019-2024)
- Table 43. APAC Polyvinyl Butyral Resin Sales by Type (2019-2024) & (K MT)
- Table 44. APAC Polyvinyl Butyral Resin Sales by Application (2019-2024) & (K MT)
- Table 45. Europe Polyvinyl Butyral Resin Sales by Country (2019-2024) & (K MT)
- Table 46. Europe Polyvinyl Butyral Resin Sales Market Share by Country (2019-2024)
- Table 47. Europe Polyvinyl Butyral Resin Revenue by Country (2019-2024) & (\$ Millions)
- Table 48. Europe Polyvinyl Butyral Resin Revenue Market Share by Country (2019-2024)
- Table 49. Europe Polyvinyl Butyral Resin Sales by Type (2019-2024) & (K MT)
- Table 50. Europe Polyvinyl Butyral Resin Sales by Application (2019-2024) & (K MT)
- Table 51. Middle East & Africa Polyvinyl Butyral Resin Sales by Country (2019-2024) & (K MT)
- Table 52. Middle East & Africa Polyvinyl Butyral Resin Sales Market Share by Country



(2019-2024)

Table 53. Middle East & Africa Polyvinyl Butyral Resin Revenue by Country (2019-2024) & (\$ Millions)

Table 54. Middle East & Africa Polyvinyl Butyral Resin Revenue Market Share by Country (2019-2024)

Table 55. Middle East & Africa Polyvinyl Butyral Resin Sales by Type (2019-2024) & (K MT)

Table 56. Middle East & Africa Polyvinyl Butyral Resin Sales by Application (2019-2024) & (K MT)

Table 57. Key Market Drivers & Growth Opportunities of Polyvinyl Butyral Resin

Table 58. Key Market Challenges & Risks of Polyvinyl Butyral Resin

Table 59. Key Industry Trends of Polyvinyl Butyral Resin

Table 60. Polyvinyl Butyral Resin Raw Material

Table 61. Key Suppliers of Raw Materials

Table 62. Polyvinyl Butyral Resin Distributors List

Table 63. Polyvinyl Butyral Resin Customer List

Table 64. Global Polyvinyl Butyral Resin Sales Forecast by Region (2025-2030) & (K MT)

Table 65. Global Polyvinyl Butyral Resin Revenue Forecast by Region (2025-2030) & (\$ millions)

Table 66. Americas Polyvinyl Butyral Resin Sales Forecast by Country (2025-2030) & (K MT)

Table 67. Americas Polyvinyl Butyral Resin Revenue Forecast by Country (2025-2030) & (\$ millions)

Table 68. APAC Polyvinyl Butyral Resin Sales Forecast by Region (2025-2030) & (K MT)

Table 69. APAC Polyvinyl Butyral Resin Revenue Forecast by Region (2025-2030) & (\$ millions)

Table 70. Europe Polyvinyl Butyral Resin Sales Forecast by Country (2025-2030) & (K MT)

Table 71. Europe Polyvinyl Butyral Resin Revenue Forecast by Country (2025-2030) & (\$ millions)

Table 72. Middle East & Africa Polyvinyl Butyral Resin Sales Forecast by Country (2025-2030) & (K MT)

Table 73. Middle East & Africa Polyvinyl Butyral Resin Revenue Forecast by Country (2025-2030) & (\$ millions)

Table 74. Global Polyvinyl Butyral Resin Sales Forecast by Type (2025-2030) & (K MT)

Table 75. Global Polyvinyl Butyral Resin Revenue Forecast by Type (2025-2030) & (\$ Millions)



Table 76. Global Polyvinyl Butyral Resin Sales Forecast by Application (2025-2030) & (K MT)

Table 77. Global Polyvinyl Butyral Resin Revenue Forecast by Application (2025-2030) & (\$ Millions)

Table 78. GlasNovations Basic Information, Polyvinyl Butyral Resin Manufacturing Base, Sales Area and Its Competitors

Table 79. GlasNovations Polyvinyl Butyral Resin Product Portfolios and Specifications

Table 80. GlasNovations Polyvinyl Butyral Resin Sales (K MT), Revenue (\$ Million),

Price (USD/MT) and Gross Margin (2019-2024)

Table 81. GlasNovations Main Business

Table 82. GlasNovations Latest Developments

Table 83. Saflex Basic Information, Polyvinyl Butyral Resin Manufacturing Base, Sales Area and Its Competitors

Table 84. Saflex Polyvinyl Butyral Resin Product Portfolios and Specifications

Table 85. Saflex Polyvinyl Butyral Resin Sales (K MT), Revenue (\$ Million), Price (USD/MT) and Gross Margin (2019-2024)

Table 86. Saflex Main Business

Table 87. Saflex Latest Developments

Table 88. WINLITE Basic Information, Polyvinyl Butyral Resin Manufacturing Base,

Sales Area and Its Competitors

Table 89. WINLITE Polyvinyl Butyral Resin Product Portfolios and Specifications

Table 90. WINLITE Polyvinyl Butyral Resin Sales (K MT), Revenue (\$ Million), Price (USD/MT) and Gross Margin (2019-2024)

Table 91. WINLITE Main Business

Table 92. WINLITE Latest Developments

Table 93. EVERLAM Basic Information, Polyvinyl Butyral Resin Manufacturing Base, Sales Area and Its Competitors

Table 94. EVERLAM Polyvinyl Butyral Resin Product Portfolios and Specifications

Table 95. EVERLAM Polyvinyl Butyral Resin Sales (K MT), Revenue (\$ Million), Price (USD/MT) and Gross Margin (2019-2024)

Table 96. EVERLAM Main Business

Table 97. EVERLAM Latest Developments

Table 98. Butacite Basic Information, Polyvinyl Butyral Resin Manufacturing Base, Sales Area and Its Competitors

Table 99. Butacite Polyvinyl Butyral Resin Product Portfolios and Specifications

Table 100. Butacite Polyvinyl Butyral Resin Sales (K MT), Revenue (\$ Million), Price (USD/MT) and Gross Margin (2019-2024)

Table 101. Butacite Main Business

Table 102. Butacite Latest Developments



Table 103. Trosifol Basic Information, Polyvinyl Butyral Resin Manufacturing Base, Sales Area and Its Competitors

Table 104. Trosifol Polyvinyl Butyral Resin Product Portfolios and Specifications

Table 105. Trosifol Polyvinyl Butyral Resin Sales (K MT), Revenue (\$ Million), Price (USD/MT) and Gross Margin (2019-2024)

Table 106. Trosifol Main Business

Table 107. Trosifol Latest Developments

Table 108. Sekisui S-Lec Basic Information, Polyvinyl Butyral Resin Manufacturing

Base, Sales Area and Its Competitors

Table 109. Sekisui S-Lec Polyvinyl Butyral Resin Product Portfolios and Specifications

Table 110. Sekisui S-Lec Polyvinyl Butyral Resin Sales (K MT), Revenue (\$ Million),

Price (USD/MT) and Gross Margin (2019-2024)

Table 111. Sekisui S-Lec Main Business

Table 112. Sekisui S-Lec Latest Developments

Table 113. Kuraray Basic Information, Polyvinyl Butyral Resin Manufacturing Base,

Sales Area and Its Competitors

Table 114. Kuraray Polyvinyl Butyral Resin Product Portfolios and Specifications

Table 115. Kuraray Polyvinyl Butyral Resin Sales (K MT), Revenue (\$ Million), Price

(USD/MT) and Gross Margin (2019-2024)

Table 116. Kuraray Main Business

Table 117. Kuraray Latest Developments



### **List Of Figures**

#### **LIST OF FIGURES**

- Figure 1. Picture of Polyvinyl Butyral Resin
- Figure 2. Polyvinyl Butyral Resin Report Years Considered
- Figure 3. Research Objectives
- Figure 4. Research Methodology
- Figure 5. Research Process and Data Source
- Figure 6. Global Polyvinyl Butyral Resin Sales Growth Rate 2019-2030 (K MT)
- Figure 7. Global Polyvinyl Butyral Resin Revenue Growth Rate 2019-2030 (\$ Millions)
- Figure 8. Polyvinyl Butyral Resin Sales by Region (2019, 2023 & 2030) & (\$ Millions)
- Figure 9. Product Picture of Powder
- Figure 10. Product Picture of Granule
- Figure 11. Global Polyvinyl Butyral Resin Sales Market Share by Type in 2023
- Figure 12. Global Polyvinyl Butyral Resin Revenue Market Share by Type (2019-2024)
- Figure 13. Polyvinyl Butyral Resin Consumed in Automotive
- Figure 14. Global Polyvinyl Butyral Resin Market: Automotive (2019-2024) & (K MT)
- Figure 15. Polyvinyl Butyral Resin Consumed in Building & Construction
- Figure 16. Global Polyvinyl Butyral Resin Market: Building & Construction (2019-2024) & (K MT)
- Figure 17. Polyvinyl Butyral Resin Consumed in Paints & Coatings
- Figure 18. Global Polyvinyl Butyral Resin Market: Paints & Coatings (2019-2024) & (K MT)
- Figure 19. Polyvinyl Butyral Resin Consumed in Others
- Figure 20. Global Polyvinyl Butyral Resin Market: Others (2019-2024) & (K MT)
- Figure 21. Global Polyvinyl Butyral Resin Sales Market Share by Application (2023)
- Figure 22. Global Polyvinyl Butyral Resin Revenue Market Share by Application in 2023
- Figure 23. Polyvinyl Butyral Resin Sales Market by Company in 2023 (K MT)
- Figure 24. Global Polyvinyl Butyral Resin Sales Market Share by Company in 2023
- Figure 25. Polyvinyl Butyral Resin Revenue Market by Company in 2023 (\$ Million)
- Figure 26. Global Polyvinyl Butyral Resin Revenue Market Share by Company in 2023
- Figure 27. Global Polyvinyl Butyral Resin Sales Market Share by Geographic Region (2019-2024)
- Figure 28. Global Polyvinyl Butyral Resin Revenue Market Share by Geographic Region in 2023
- Figure 29. Americas Polyvinyl Butyral Resin Sales 2019-2024 (K MT)
- Figure 30. Americas Polyvinyl Butyral Resin Revenue 2019-2024 (\$ Millions)
- Figure 31. APAC Polyvinyl Butyral Resin Sales 2019-2024 (K MT)



- Figure 32. APAC Polyvinyl Butyral Resin Revenue 2019-2024 (\$ Millions)
- Figure 33. Europe Polyvinyl Butyral Resin Sales 2019-2024 (K MT)
- Figure 34. Europe Polyvinyl Butyral Resin Revenue 2019-2024 (\$ Millions)
- Figure 35. Middle East & Africa Polyvinyl Butyral Resin Sales 2019-2024 (K MT)
- Figure 36. Middle East & Africa Polyvinyl Butyral Resin Revenue 2019-2024 (\$ Millions)
- Figure 37. Americas Polyvinyl Butyral Resin Sales Market Share by Country in 2023
- Figure 38. Americas Polyvinyl Butyral Resin Revenue Market Share by Country in 2023
- Figure 39. Americas Polyvinyl Butyral Resin Sales Market Share by Type (2019-2024)
- Figure 40. Americas Polyvinyl Butyral Resin Sales Market Share by Application (2019-2024)
- Figure 41. United States Polyvinyl Butyral Resin Revenue Growth 2019-2024 (\$ Millions)
- Figure 42. Canada Polyvinyl Butyral Resin Revenue Growth 2019-2024 (\$ Millions)
- Figure 43. Mexico Polyvinyl Butyral Resin Revenue Growth 2019-2024 (\$ Millions)
- Figure 44. Brazil Polyvinyl Butyral Resin Revenue Growth 2019-2024 (\$ Millions)
- Figure 45. APAC Polyvinyl Butyral Resin Sales Market Share by Region in 2023
- Figure 46. APAC Polyvinyl Butyral Resin Revenue Market Share by Regions in 2023
- Figure 47. APAC Polyvinyl Butyral Resin Sales Market Share by Type (2019-2024)
- Figure 48. APAC Polyvinyl Butyral Resin Sales Market Share by Application (2019-2024)
- Figure 49. China Polyvinyl Butyral Resin Revenue Growth 2019-2024 (\$ Millions)
- Figure 50. Japan Polyvinyl Butyral Resin Revenue Growth 2019-2024 (\$ Millions)
- Figure 51. South Korea Polyvinyl Butyral Resin Revenue Growth 2019-2024 (\$ Millions)
- Figure 52. Southeast Asia Polyvinyl Butyral Resin Revenue Growth 2019-2024 (\$ Millions)
- Figure 53. India Polyvinyl Butyral Resin Revenue Growth 2019-2024 (\$ Millions)
- Figure 54. Australia Polyvinyl Butyral Resin Revenue Growth 2019-2024 (\$ Millions)
- Figure 55. China Taiwan Polyvinyl Butyral Resin Revenue Growth 2019-2024 (\$ Millions)
- Figure 56. Europe Polyvinyl Butyral Resin Sales Market Share by Country in 2023
- Figure 57. Europe Polyvinyl Butyral Resin Revenue Market Share by Country in 2023
- Figure 58. Europe Polyvinyl Butyral Resin Sales Market Share by Type (2019-2024)
- Figure 59. Europe Polyvinyl Butyral Resin Sales Market Share by Application (2019-2024)
- Figure 60. Germany Polyvinyl Butyral Resin Revenue Growth 2019-2024 (\$ Millions)
- Figure 61. France Polyvinyl Butyral Resin Revenue Growth 2019-2024 (\$ Millions)
- Figure 62. UK Polyvinyl Butyral Resin Revenue Growth 2019-2024 (\$ Millions)
- Figure 63. Italy Polyvinyl Butyral Resin Revenue Growth 2019-2024 (\$ Millions)
- Figure 64. Russia Polyvinyl Butyral Resin Revenue Growth 2019-2024 (\$ Millions)



Figure 65. Middle East & Africa Polyvinyl Butyral Resin Sales Market Share by Country in 2023

Figure 66. Middle East & Africa Polyvinyl Butyral Resin Revenue Market Share by Country in 2023

Figure 67. Middle East & Africa Polyvinyl Butyral Resin Sales Market Share by Type (2019-2024)

Figure 68. Middle East & Africa Polyvinyl Butyral Resin Sales Market Share by Application (2019-2024)

Figure 69. Egypt Polyvinyl Butyral Resin Revenue Growth 2019-2024 (\$ Millions)

Figure 70. South Africa Polyvinyl Butyral Resin Revenue Growth 2019-2024 (\$ Millions)

Figure 71. Israel Polyvinyl Butyral Resin Revenue Growth 2019-2024 (\$ Millions)

Figure 72. Turkey Polyvinyl Butyral Resin Revenue Growth 2019-2024 (\$ Millions)

Figure 73. GCC Country Polyvinyl Butyral Resin Revenue Growth 2019-2024 (\$ Millions)

Figure 74. Manufacturing Cost Structure Analysis of Polyvinyl Butyral Resin in 2023

Figure 75. Manufacturing Process Analysis of Polyvinyl Butyral Resin

Figure 76. Industry Chain Structure of Polyvinyl Butyral Resin

Figure 77. Channels of Distribution

Figure 78. Global Polyvinyl Butyral Resin Sales Market Forecast by Region (2025-2030)

Figure 79. Global Polyvinyl Butyral Resin Revenue Market Share Forecast by Region (2025-2030)

Figure 80. Global Polyvinyl Butyral Resin Sales Market Share Forecast by Type (2025-2030)

Figure 81. Global Polyvinyl Butyral Resin Revenue Market Share Forecast by Type (2025-2030)

Figure 82. Global Polyvinyl Butyral Resin Sales Market Share Forecast by Application (2025-2030)

Figure 83. Global Polyvinyl Butyral Resin Revenue Market Share Forecast by Application (2025-2030)



#### I would like to order

Product name: Global Polyvinyl Butyral Resin Market Growth 2024-2030 Product link: <a href="https://marketpublishers.com/r/G76306BACD02EN.html">https://marketpublishers.com/r/G76306BACD02EN.html</a>

Price: US\$ 3,660.00 (Single User License / Electronic Delivery)

If you want to order Corporate License or Hard Copy, please, contact our Customer

Service:

info@marketpublishers.com

### **Payment**

To pay by Credit Card (Visa, MasterCard, American Express, PayPal), please, click button on product page <a href="https://marketpublishers.com/r/G76306BACD02EN.html">https://marketpublishers.com/r/G76306BACD02EN.html</a>

To pay by Wire Transfer, please, fill in your contact details in the form below:

First name:		
Last name:		
Email:		
Company:		
Address:		
City:		
Zip code:		
Country:		
Tel:		
Fax:		
Your message:		
	**All fields are required	
	Custumer signature	

To place an order via fax simply print this form, fill in the information below and fax the completed form to +44 20 7900 3970

& Conditions at https://marketpublishers.com/docs/terms.html

Please, note that by ordering from marketpublishers.com you are agreeing to our Terms