

# Global Polydioxanone Threads (PDO Threads) Market Growth 2024-2030

https://marketpublishers.com/r/GA9297F97193EN.html

Date: October 2024

Pages: 89

Price: US\$ 3,660.00 (Single User License)

ID: GA9297F97193EN

# **Abstracts**

The report requires updating with new data and is sent in 48 hours after order is placed.

According to our LPI (LP Information) latest study, the global Polydioxanone Threads (PDO Threads) market size was valued at US\$ million in 2023. With growing demand in downstream market, the Polydioxanone Threads (PDO Threads) is forecast to a readjusted size of US\$ million by 2030 with a CAGR of % during review period.

The research report highlights the growth potential of the global Polydioxanone Threads (PDO Threads) market. Polydioxanone Threads (PDO Threads) are expected to show stable growth in the future market. However, product differentiation, reducing costs, and supply chain optimization remain crucial for the widespread adoption of Polydioxanone Threads (PDO Threads). Market players need to invest in research and development, forge strategic partnerships, and align their offerings with evolving consumer preferences to capitalize on the immense opportunities presented by the Polydioxanone Threads (PDO Threads) market.

#### Key Features:

The report on Polydioxanone Threads (PDO Threads) market reflects various aspects and provide valuable insights into the industry.

Market Size and Growth: The research report provide an overview of the current size and growth of the Polydioxanone Threads (PDO Threads) market. It may include historical data, market segmentation by Type (e.g., for Face, for Body), and regional breakdowns.



Market Drivers and Challenges: The report can identify and analyse the factors driving the growth of the Polydioxanone Threads (PDO Threads) market, such as government regulations, environmental concerns, technological advancements, and changing consumer preferences. It can also highlight the challenges faced by the industry, including infrastructure limitations, range anxiety, and high upfront costs.

Competitive Landscape: The research report provides analysis of the competitive landscape within the Polydioxanone Threads (PDO Threads) market. It includes profiles of key players, their market share, strategies, and product offerings. The report can also highlight emerging players and their potential impact on the market.

Technological Developments: The research report can delve into the latest technological developments in the Polydioxanone Threads (PDO Threads) industry. This include advancements in Polydioxanone Threads (PDO Threads) technology, Polydioxanone Threads (PDO Threads) new entrants, Polydioxanone Threads (PDO Threads) new investment, and other innovations that are shaping the future of Polydioxanone Threads (PDO Threads).

Downstream Procumbent Preference: The report can shed light on customer procumbent behaviour and adoption trends in the Polydioxanone Threads (PDO Threads) market. It includes factors influencing customer 'purchasing decisions, preferences for Polydioxanone Threads (PDO Threads) product.

Government Policies and Incentives: The research report analyse the impact of government policies and incentives on the Polydioxanone Threads (PDO Threads) market. This may include an assessment of regulatory frameworks, subsidies, tax incentives, and other measures aimed at promoting Polydioxanone Threads (PDO Threads) market. The report also evaluates the effectiveness of these policies in driving market growth.

Environmental Impact and Sustainability: The research report assess the environmental impact and sustainability aspects of the Polydioxanone Threads (PDO Threads) market.

Market Forecasts and Future Outlook: Based on the analysis conducted, the research report provide market forecasts and outlook for the Polydioxanone Threads (PDO Threads) industry. This includes projections of market size, growth rates, regional trends, and predictions on technological advancements and policy developments.

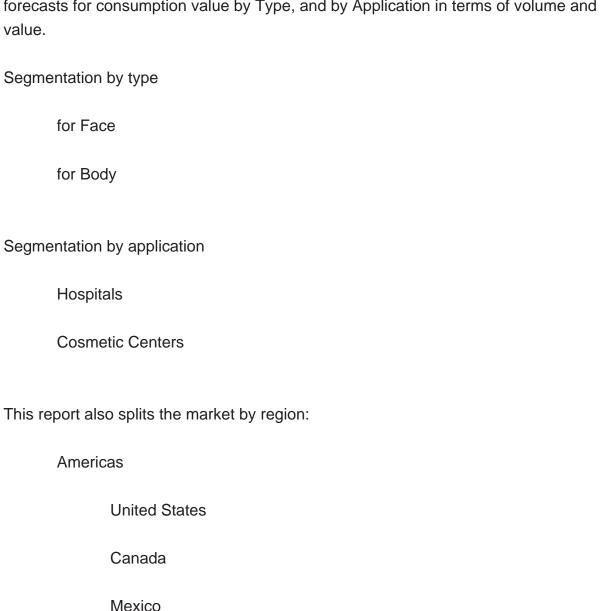
Recommendations and Opportunities: The report conclude with recommendations for



industry stakeholders, policymakers, and investors. It highlights potential opportunities for market players to capitalize on emerging trends, overcome challenges, and contribute to the growth and development of the Polydioxanone Threads (PDO Threads) market.

Market Segmentation:

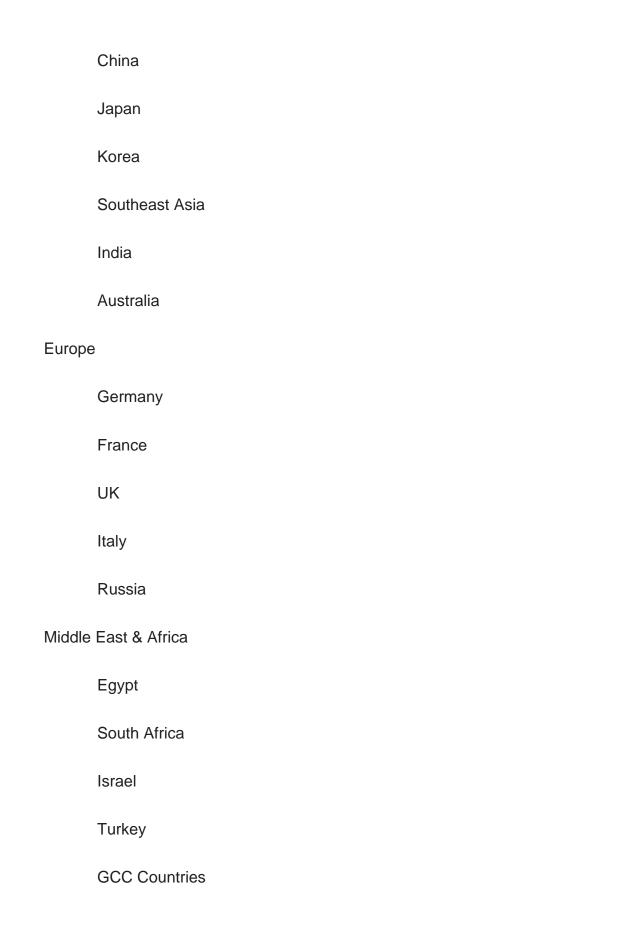
Polydioxanone Threads (PDO Threads) market is split by Type and by Application. For the period 2019-2030, the growth among segments provides accurate calculations and forecasts for consumption value by Type, and by Application in terms of volume and value.



**APAC** 

Brazil

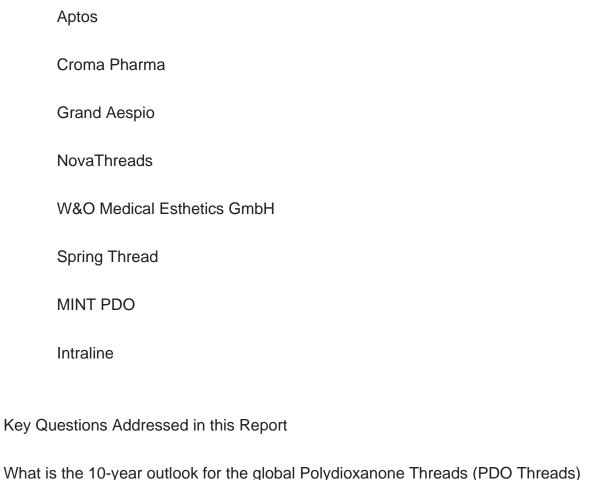




The below companies that are profiled have been selected based on inputs gathered



from primary experts and analyzing the company's coverage, product portfolio, its market penetration.



What is the 10-year outlook for the global Polydioxanone Threads (PDO Threads) market?

What factors are driving Polydioxanone Threads (PDO Threads) market growth, globally and by region?

Which technologies are poised for the fastest growth by market and region?

How do Polydioxanone Threads (PDO Threads) market opportunities vary by end market size?

How does Polydioxanone Threads (PDO Threads) break out type, application?



# **Contents**

#### 1 SCOPE OF THE REPORT

- 1.1 Market Introduction
- 1.2 Years Considered
- 1.3 Research Objectives
- 1.4 Market Research Methodology
- 1.5 Research Process and Data Source
- 1.6 Economic Indicators
- 1.7 Currency Considered
- 1.8 Market Estimation Caveats

#### 2 EXECUTIVE SUMMARY

- 2.1 World Market Overview
  - 2.1.1 Global Polydioxanone Threads (PDO Threads) Annual Sales 2019-2030
- 2.1.2 World Current & Future Analysis for Polydioxanone Threads (PDO Threads) by Geographic Region, 2019, 2023 & 2030
- 2.1.3 World Current & Future Analysis for Polydioxanone Threads (PDO Threads) by Country/Region, 2019, 2023 & 2030
- 2.2 Polydioxanone Threads (PDO Threads) Segment by Type
  - 2.2.1 for Face
  - 2.2.2 for Body
- 2.3 Polydioxanone Threads (PDO Threads) Sales by Type
- 2.3.1 Global Polydioxanone Threads (PDO Threads) Sales Market Share by Type (2019-2024)
- 2.3.2 Global Polydioxanone Threads (PDO Threads) Revenue and Market Share by Type (2019-2024)
  - 2.3.3 Global Polydioxanone Threads (PDO Threads) Sale Price by Type (2019-2024)
- 2.4 Polydioxanone Threads (PDO Threads) Segment by Application
  - 2.4.1 Hospitals
  - 2.4.2 Cosmetic Centers
- 2.5 Polydioxanone Threads (PDO Threads) Sales by Application
- 2.5.1 Global Polydioxanone Threads (PDO Threads) Sale Market Share by Application (2019-2024)
- 2.5.2 Global Polydioxanone Threads (PDO Threads) Revenue and Market Share by Application (2019-2024)
  - 2.5.3 Global Polydioxanone Threads (PDO Threads) Sale Price by Application



(2019-2024)

### 3 GLOBAL POLYDIOXANONE THREADS (PDO THREADS) BY COMPANY

- 3.1 Global Polydioxanone Threads (PDO Threads) Breakdown Data by Company
- 3.1.1 Global Polydioxanone Threads (PDO Threads) Annual Sales by Company (2019-2024)
- 3.1.2 Global Polydioxanone Threads (PDO Threads) Sales Market Share by Company (2019-2024)
- 3.2 Global Polydioxanone Threads (PDO Threads) Annual Revenue by Company (2019-2024)
- 3.2.1 Global Polydioxanone Threads (PDO Threads) Revenue by Company (2019-2024)
- 3.2.2 Global Polydioxanone Threads (PDO Threads) Revenue Market Share by Company (2019-2024)
- 3.3 Global Polydioxanone Threads (PDO Threads) Sale Price by Company
- 3.4 Key Manufacturers Polydioxanone Threads (PDO Threads) Producing Area Distribution, Sales Area, Product Type
- 3.4.1 Key Manufacturers Polydioxanone Threads (PDO Threads) Product Location Distribution
- 3.4.2 Players Polydioxanone Threads (PDO Threads) Products Offered
- 3.5 Market Concentration Rate Analysis
  - 3.5.1 Competition Landscape Analysis
- 3.5.2 Concentration Ratio (CR3, CR5 and CR10) & (2019-2024)
- 3.6 New Products and Potential Entrants
- 3.7 Mergers & Acquisitions, Expansion

# 4 WORLD HISTORIC REVIEW FOR POLYDIOXANONE THREADS (PDO THREADS) BY GEOGRAPHIC REGION

- 4.1 World Historic Polydioxanone Threads (PDO Threads) Market Size by Geographic Region (2019-2024)
- 4.1.1 Global Polydioxanone Threads (PDO Threads) Annual Sales by Geographic Region (2019-2024)
- 4.1.2 Global Polydioxanone Threads (PDO Threads) Annual Revenue by Geographic Region (2019-2024)
- 4.2 World Historic Polydioxanone Threads (PDO Threads) Market Size by Country/Region (2019-2024)
- 4.2.1 Global Polydioxanone Threads (PDO Threads) Annual Sales by Country/Region



(2019-2024)

- 4.2.2 Global Polydioxanone Threads (PDO Threads) Annual Revenue by Country/Region (2019-2024)
- 4.3 Americas Polydioxanone Threads (PDO Threads) Sales Growth
- 4.4 APAC Polydioxanone Threads (PDO Threads) Sales Growth
- 4.5 Europe Polydioxanone Threads (PDO Threads) Sales Growth
- 4.6 Middle East & Africa Polydioxanone Threads (PDO Threads) Sales Growth

#### **5 AMERICAS**

- 5.1 Americas Polydioxanone Threads (PDO Threads) Sales by Country
  - 5.1.1 Americas Polydioxanone Threads (PDO Threads) Sales by Country (2019-2024)
- 5.1.2 Americas Polydioxanone Threads (PDO Threads) Revenue by Country (2019-2024)
- 5.2 Americas Polydioxanone Threads (PDO Threads) Sales by Type
- 5.3 Americas Polydioxanone Threads (PDO Threads) Sales by Application
- 5.4 United States
- 5.5 Canada
- 5.6 Mexico
- 5.7 Brazil

#### 6 APAC

- 6.1 APAC Polydioxanone Threads (PDO Threads) Sales by Region
  - 6.1.1 APAC Polydioxanone Threads (PDO Threads) Sales by Region (2019-2024)
- 6.1.2 APAC Polydioxanone Threads (PDO Threads) Revenue by Region (2019-2024)
- 6.2 APAC Polydioxanone Threads (PDO Threads) Sales by Type
- 6.3 APAC Polydioxanone Threads (PDO Threads) Sales by Application
- 6.4 China
- 6.5 Japan
- 6.6 South Korea
- 6.7 Southeast Asia
- 6.8 India
- 6.9 Australia
- 6.10 China Taiwan

#### **7 EUROPE**

7.1 Europe Polydioxanone Threads (PDO Threads) by Country



- 7.1.1 Europe Polydioxanone Threads (PDO Threads) Sales by Country (2019-2024)
- 7.1.2 Europe Polydioxanone Threads (PDO Threads) Revenue by Country (2019-2024)
- 7.2 Europe Polydioxanone Threads (PDO Threads) Sales by Type
- 7.3 Europe Polydioxanone Threads (PDO Threads) Sales by Application
- 7.4 Germany
- 7.5 France
- 7.6 UK
- 7.7 Italy
- 7.8 Russia

#### **8 MIDDLE EAST & AFRICA**

- 8.1 Middle East & Africa Polydioxanone Threads (PDO Threads) by Country
- 8.1.1 Middle East & Africa Polydioxanone Threads (PDO Threads) Sales by Country (2019-2024)
- 8.1.2 Middle East & Africa Polydioxanone Threads (PDO Threads) Revenue by Country (2019-2024)
- 8.2 Middle East & Africa Polydioxanone Threads (PDO Threads) Sales by Type
- 8.3 Middle East & Africa Polydioxanone Threads (PDO Threads) Sales by Application
- 8.4 Egypt
- 8.5 South Africa
- 8.6 Israel
- 8.7 Turkey
- 8.8 GCC Countries

#### 9 MARKET DRIVERS, CHALLENGES AND TRENDS

- 9.1 Market Drivers & Growth Opportunities
- 9.2 Market Challenges & Risks
- 9.3 Industry Trends

#### 10 MANUFACTURING COST STRUCTURE ANALYSIS

- 10.1 Raw Material and Suppliers
- 10.2 Manufacturing Cost Structure Analysis of Polydioxanone Threads (PDO Threads)
- 10.3 Manufacturing Process Analysis of Polydioxanone Threads (PDO Threads)
- 10.4 Industry Chain Structure of Polydioxanone Threads (PDO Threads)



### 11 MARKETING, DISTRIBUTORS AND CUSTOMER

- 11.1 Sales Channel
  - 11.1.1 Direct Channels
  - 11.1.2 Indirect Channels
- 11.2 Polydioxanone Threads (PDO Threads) Distributors
- 11.3 Polydioxanone Threads (PDO Threads) Customer

# 12 WORLD FORECAST REVIEW FOR POLYDIOXANONE THREADS (PDO THREADS) BY GEOGRAPHIC REGION

- 12.1 Global Polydioxanone Threads (PDO Threads) Market Size Forecast by Region
- 12.1.1 Global Polydioxanone Threads (PDO Threads) Forecast by Region (2025-2030)
- 12.1.2 Global Polydioxanone Threads (PDO Threads) Annual Revenue Forecast by Region (2025-2030)
- 12.2 Americas Forecast by Country
- 12.3 APAC Forecast by Region
- 12.4 Europe Forecast by Country
- 12.5 Middle East & Africa Forecast by Country
- 12.6 Global Polydioxanone Threads (PDO Threads) Forecast by Type
- 12.7 Global Polydioxanone Threads (PDO Threads) Forecast by Application

#### 13 KEY PLAYERS ANALYSIS

- 13.1 Aptos
  - 13.1.1 Aptos Company Information
- 13.1.2 Aptos Polydioxanone Threads (PDO Threads) Product Portfolios and Specifications
- 13.1.3 Aptos Polydioxanone Threads (PDO Threads) Sales, Revenue, Price and Gross Margin (2019-2024)
  - 13.1.4 Aptos Main Business Overview
  - 13.1.5 Aptos Latest Developments
- 13.2 Croma Pharma
  - 13.2.1 Croma Pharma Company Information
- 13.2.2 Croma Pharma Polydioxanone Threads (PDO Threads) Product Portfolios and Specifications
- 13.2.3 Croma Pharma Polydioxanone Threads (PDO Threads) Sales, Revenue, Price and Gross Margin (2019-2024)



- 13.2.4 Croma Pharma Main Business Overview
- 13.2.5 Croma Pharma Latest Developments
- 13.3 Grand Aespio
  - 13.3.1 Grand Aespio Company Information
- 13.3.2 Grand Aespio Polydioxanone Threads (PDO Threads) Product Portfolios and Specifications
- 13.3.3 Grand Aespio Polydioxanone Threads (PDO Threads) Sales, Revenue, Price and Gross Margin (2019-2024)
  - 13.3.4 Grand Aespio Main Business Overview
  - 13.3.5 Grand Aespio Latest Developments
- 13.4 NovaThreads
  - 13.4.1 NovaThreads Company Information
- 13.4.2 NovaThreads Polydioxanone Threads (PDO Threads) Product Portfolios and Specifications
- 13.4.3 NovaThreads Polydioxanone Threads (PDO Threads) Sales, Revenue, Price and Gross Margin (2019-2024)
  - 13.4.4 NovaThreads Main Business Overview
  - 13.4.5 NovaThreads Latest Developments
- 13.5 W&O Medical Esthetics GmbH
  - 13.5.1 W&O Medical Esthetics GmbH Company Information
- 13.5.2 W&O Medical Esthetics GmbH Polydioxanone Threads (PDO Threads) Product Portfolios and Specifications
- 13.5.3 W&O Medical Esthetics GmbH Polydioxanone Threads (PDO Threads) Sales, Revenue, Price and Gross Margin (2019-2024)
  - 13.5.4 W&O Medical Esthetics GmbH Main Business Overview
  - 13.5.5 W&O Medical Esthetics GmbH Latest Developments
- 13.6 Spring Thread
  - 13.6.1 Spring Thread Company Information
- 13.6.2 Spring Thread Polydioxanone Threads (PDO Threads) Product Portfolios and Specifications
- 13.6.3 Spring Thread Polydioxanone Threads (PDO Threads) Sales, Revenue, Price and Gross Margin (2019-2024)
  - 13.6.4 Spring Thread Main Business Overview
  - 13.6.5 Spring Thread Latest Developments
- **13.7 MINT PDO** 
  - 13.7.1 MINT PDO Company Information
- 13.7.2 MINT PDO Polydioxanone Threads (PDO Threads) Product Portfolios and Specifications
  - 13.7.3 MINT PDO Polydioxanone Threads (PDO Threads) Sales, Revenue, Price and



Gross Margin (2019-2024)

13.7.4 MINT PDO Main Business Overview

13.7.5 MINT PDO Latest Developments

13.8 Intraline

13.8.1 Intraline Company Information

13.8.2 Intraline Polydioxanone Threads (PDO Threads) Product Portfolios and Specifications

13.8.3 Intraline Polydioxanone Threads (PDO Threads) Sales, Revenue, Price and Gross Margin (2019-2024)

13.8.4 Intraline Main Business Overview

13.8.5 Intraline Latest Developments

#### 14 RESEARCH FINDINGS AND CONCLUSION



# **List Of Tables**

#### LIST OF TABLES

Table 1. Polydioxanone Threads (PDO Threads) Annual Sales CAGR by Geographic Region (2019, 2023 & 2030) & (\$ millions)

Table 2. Polydioxanone Threads (PDO Threads) Annual Sales CAGR by Country/Region (2019, 2023 & 2030) & (\$ millions)

Table 3. Major Players of for Face

Table 4. Major Players of for Body

Table 5. Global Polydioxanone Threads (PDO Threads) Sales by Type (2019-2024) & (K Units)

Table 6. Global Polydioxanone Threads (PDO Threads) Sales Market Share by Type (2019-2024)

Table 7. Global Polydioxanone Threads (PDO Threads) Revenue by Type (2019-2024) & (\$ million)

Table 8. Global Polydioxanone Threads (PDO Threads) Revenue Market Share by Type (2019-2024)

Table 9. Global Polydioxanone Threads (PDO Threads) Sale Price by Type (2019-2024) & (US\$/Unit)

Table 10. Global Polydioxanone Threads (PDO Threads) Sales by Application (2019-2024) & (K Units)

Table 11. Global Polydioxanone Threads (PDO Threads) Sales Market Share by Application (2019-2024)

Table 12. Global Polydioxanone Threads (PDO Threads) Revenue by Application (2019-2024)

Table 13. Global Polydioxanone Threads (PDO Threads) Revenue Market Share by Application (2019-2024)

Table 14. Global Polydioxanone Threads (PDO Threads) Sale Price by Application (2019-2024) & (US\$/Unit)

Table 15. Global Polydioxanone Threads (PDO Threads) Sales by Company (2019-2024) & (K Units)

Table 16. Global Polydioxanone Threads (PDO Threads) Sales Market Share by Company (2019-2024)

Table 17. Global Polydioxanone Threads (PDO Threads) Revenue by Company (2019-2024) (\$ Millions)

Table 18. Global Polydioxanone Threads (PDO Threads) Revenue Market Share by Company (2019-2024)

Table 19. Global Polydioxanone Threads (PDO Threads) Sale Price by Company



(2019-2024) & (US\$/Unit)

Table 20. Key Manufacturers Polydioxanone Threads (PDO Threads) Producing Area Distribution and Sales Area

Table 21. Players Polydioxanone Threads (PDO Threads) Products Offered

Table 22. Polydioxanone Threads (PDO Threads) Concentration Ratio (CR3, CR5 and CR10) & (2019-2024)

Table 23. New Products and Potential Entrants

Table 24. Mergers & Acquisitions, Expansion

Table 25. Global Polydioxanone Threads (PDO Threads) Sales by Geographic Region (2019-2024) & (K Units)

Table 26. Global Polydioxanone Threads (PDO Threads) Sales Market Share Geographic Region (2019-2024)

Table 27. Global Polydioxanone Threads (PDO Threads) Revenue by Geographic Region (2019-2024) & (\$ millions)

Table 28. Global Polydioxanone Threads (PDO Threads) Revenue Market Share by Geographic Region (2019-2024)

Table 29. Global Polydioxanone Threads (PDO Threads) Sales by Country/Region (2019-2024) & (K Units)

Table 30. Global Polydioxanone Threads (PDO Threads) Sales Market Share by Country/Region (2019-2024)

Table 31. Global Polydioxanone Threads (PDO Threads) Revenue by Country/Region (2019-2024) & (\$ millions)

Table 32. Global Polydioxanone Threads (PDO Threads) Revenue Market Share by Country/Region (2019-2024)

Table 33. Americas Polydioxanone Threads (PDO Threads) Sales by Country (2019-2024) & (K Units)

Table 34. Americas Polydioxanone Threads (PDO Threads) Sales Market Share by Country (2019-2024)

Table 35. Americas Polydioxanone Threads (PDO Threads) Revenue by Country (2019-2024) & (\$ Millions)

Table 36. Americas Polydioxanone Threads (PDO Threads) Revenue Market Share by Country (2019-2024)

Table 37. Americas Polydioxanone Threads (PDO Threads) Sales by Type (2019-2024) & (K Units)

Table 38. Americas Polydioxanone Threads (PDO Threads) Sales by Application (2019-2024) & (K Units)

Table 39. APAC Polydioxanone Threads (PDO Threads) Sales by Region (2019-2024) & (K Units)

Table 40. APAC Polydioxanone Threads (PDO Threads) Sales Market Share by Region



(2019-2024)

Table 41. APAC Polydioxanone Threads (PDO Threads) Revenue by Region (2019-2024) & (\$ Millions)

Table 42. APAC Polydioxanone Threads (PDO Threads) Revenue Market Share by Region (2019-2024)

Table 43. APAC Polydioxanone Threads (PDO Threads) Sales by Type (2019-2024) & (K Units)

Table 44. APAC Polydioxanone Threads (PDO Threads) Sales by Application (2019-2024) & (K Units)

Table 45. Europe Polydioxanone Threads (PDO Threads) Sales by Country (2019-2024) & (K Units)

Table 46. Europe Polydioxanone Threads (PDO Threads) Sales Market Share by Country (2019-2024)

Table 47. Europe Polydioxanone Threads (PDO Threads) Revenue by Country (2019-2024) & (\$ Millions)

Table 48. Europe Polydioxanone Threads (PDO Threads) Revenue Market Share by Country (2019-2024)

Table 49. Europe Polydioxanone Threads (PDO Threads) Sales by Type (2019-2024) & (K Units)

Table 50. Europe Polydioxanone Threads (PDO Threads) Sales by Application (2019-2024) & (K Units)

Table 51. Middle East & Africa Polydioxanone Threads (PDO Threads) Sales by Country (2019-2024) & (K Units)

Table 52. Middle East & Africa Polydioxanone Threads (PDO Threads) Sales Market Share by Country (2019-2024)

Table 53. Middle East & Africa Polydioxanone Threads (PDO Threads) Revenue by Country (2019-2024) & (\$ Millions)

Table 54. Middle East & Africa Polydioxanone Threads (PDO Threads) Revenue Market Share by Country (2019-2024)

Table 55. Middle East & Africa Polydioxanone Threads (PDO Threads) Sales by Type (2019-2024) & (K Units)

Table 56. Middle East & Africa Polydioxanone Threads (PDO Threads) Sales by Application (2019-2024) & (K Units)

Table 57. Key Market Drivers & Growth Opportunities of Polydioxanone Threads (PDO Threads)

Table 58. Key Market Challenges & Risks of Polydioxanone Threads (PDO Threads)

Table 59. Key Industry Trends of Polydioxanone Threads (PDO Threads)

Table 60. Polydioxanone Threads (PDO Threads) Raw Material

Table 61. Key Suppliers of Raw Materials



- Table 62. Polydioxanone Threads (PDO Threads) Distributors List
- Table 63. Polydioxanone Threads (PDO Threads) Customer List
- Table 64. Global Polydioxanone Threads (PDO Threads) Sales Forecast by Region (2025-2030) & (K Units)
- Table 65. Global Polydioxanone Threads (PDO Threads) Revenue Forecast by Region (2025-2030) & (\$ millions)
- Table 66. Americas Polydioxanone Threads (PDO Threads) Sales Forecast by Country (2025-2030) & (K Units)
- Table 67. Americas Polydioxanone Threads (PDO Threads) Revenue Forecast by Country (2025-2030) & (\$ millions)
- Table 68. APAC Polydioxanone Threads (PDO Threads) Sales Forecast by Region (2025-2030) & (K Units)
- Table 69. APAC Polydioxanone Threads (PDO Threads) Revenue Forecast by Region (2025-2030) & (\$ millions)
- Table 70. Europe Polydioxanone Threads (PDO Threads) Sales Forecast by Country (2025-2030) & (K Units)
- Table 71. Europe Polydioxanone Threads (PDO Threads) Revenue Forecast by Country (2025-2030) & (\$ millions)
- Table 72. Middle East & Africa Polydioxanone Threads (PDO Threads) Sales Forecast by Country (2025-2030) & (K Units)
- Table 73. Middle East & Africa Polydioxanone Threads (PDO Threads) Revenue Forecast by Country (2025-2030) & (\$ millions)
- Table 74. Global Polydioxanone Threads (PDO Threads) Sales Forecast by Type (2025-2030) & (K Units)
- Table 75. Global Polydioxanone Threads (PDO Threads) Revenue Forecast by Type (2025-2030) & (\$ Millions)
- Table 76. Global Polydioxanone Threads (PDO Threads) Sales Forecast by Application (2025-2030) & (K Units)
- Table 77. Global Polydioxanone Threads (PDO Threads) Revenue Forecast by Application (2025-2030) & (\$ Millions)
- Table 78. Aptos Basic Information, Polydioxanone Threads (PDO Threads)
- Manufacturing Base, Sales Area and Its Competitors
- Table 79. Aptos Polydioxanone Threads (PDO Threads) Product Portfolios and Specifications
- Table 80. Aptos Polydioxanone Threads (PDO Threads) Sales (K Units), Revenue (\$ Million), Price (US\$/Unit) and Gross Margin (2019-2024)
- Table 81. Aptos Main Business
- Table 82. Aptos Latest Developments
- Table 83. Croma Pharma Basic Information, Polydioxanone Threads (PDO Threads)



Manufacturing Base, Sales Area and Its Competitors

Table 84. Croma Pharma Polydioxanone Threads (PDO Threads) Product Portfolios and Specifications

Table 85. Croma Pharma Polydioxanone Threads (PDO Threads) Sales (K Units),

Revenue (\$ Million), Price (US\$/Unit) and Gross Margin (2019-2024)

Table 86. Croma Pharma Main Business

Table 87. Croma Pharma Latest Developments

Table 88. Grand Aespio Basic Information, Polydioxanone Threads (PDO Threads)

Manufacturing Base, Sales Area and Its Competitors

Table 89. Grand Aespio Polydioxanone Threads (PDO Threads) Product Portfolios and Specifications

Table 90. Grand Aespio Polydioxanone Threads (PDO Threads) Sales (K Units),

Revenue (\$ Million), Price (US\$/Unit) and Gross Margin (2019-2024)

Table 91. Grand Aespio Main Business

Table 92. Grand Aespio Latest Developments

Table 93. NovaThreads Basic Information, Polydioxanone Threads (PDO Threads)

Manufacturing Base, Sales Area and Its Competitors

Table 94. NovaThreads Polydioxanone Threads (PDO Threads) Product Portfolios and Specifications

Table 95. NovaThreads Polydioxanone Threads (PDO Threads) Sales (K Units),

Revenue (\$ Million), Price (US\$/Unit) and Gross Margin (2019-2024)

Table 96. NovaThreads Main Business

Table 97. NovaThreads Latest Developments

Table 98. W&O Medical Esthetics GmbH Basic Information, Polydioxanone Threads

(PDO Threads) Manufacturing Base, Sales Area and Its Competitors

Table 99. W&O Medical Esthetics GmbH Polydioxanone Threads (PDO Threads)

**Product Portfolios and Specifications** 

Table 100. W&O Medical Esthetics GmbH Polydioxanone Threads (PDO Threads)

Sales (K Units), Revenue (\$ Million), Price (US\$/Unit) and Gross Margin (2019-2024)

Table 101. W&O Medical Esthetics GmbH Main Business

Table 102. W&O Medical Esthetics GmbH Latest Developments

Table 103. Spring Thread Basic Information, Polydioxanone Threads (PDO Threads)

Manufacturing Base, Sales Area and Its Competitors

Table 104. Spring Thread Polydioxanone Threads (PDO Threads) Product Portfolios and Specifications

Table 105. Spring Thread Polydioxanone Threads (PDO Threads) Sales (K Units),

Revenue (\$ Million), Price (US\$/Unit) and Gross Margin (2019-2024)

Table 106. Spring Thread Main Business

Table 107. Spring Thread Latest Developments



Table 108. MINT PDO Basic Information, Polydioxanone Threads (PDO Threads) Manufacturing Base, Sales Area and Its Competitors

Table 109. MINT PDO Polydioxanone Threads (PDO Threads) Product Portfolios and Specifications

Table 110. MINT PDO Polydioxanone Threads (PDO Threads) Sales (K Units),

Revenue (\$ Million), Price (US\$/Unit) and Gross Margin (2019-2024)

Table 111. MINT PDO Main Business

Table 112. MINT PDO Latest Developments

Table 113. Intraline Basic Information, Polydioxanone Threads (PDO Threads)

Manufacturing Base, Sales Area and Its Competitors

Table 114. Intraline Polydioxanone Threads (PDO Threads) Product Portfolios and Specifications

Table 115. Intraline Polydioxanone Threads (PDO Threads) Sales (K Units), Revenue (\$ Million), Price (US\$/Unit) and Gross Margin (2019-2024)

Table 116. Intraline Main Business

Table 117. Intraline Latest Developments



# **List Of Figures**

#### LIST OF FIGURES

- Figure 1. Picture of Polydioxanone Threads (PDO Threads)
- Figure 2. Polydioxanone Threads (PDO Threads) Report Years Considered
- Figure 3. Research Objectives
- Figure 4. Research Methodology
- Figure 5. Research Process and Data Source
- Figure 6. Global Polydioxanone Threads (PDO Threads) Sales Growth Rate 2019-2030 (K Units)
- Figure 7. Global Polydioxanone Threads (PDO Threads) Revenue Growth Rate 2019-2030 (\$ Millions)
- Figure 8. Polydioxanone Threads (PDO Threads) Sales by Region (2019, 2023 & 2030) & (\$ Millions)
- Figure 9. Product Picture of for Face
- Figure 10. Product Picture of for Body
- Figure 11. Global Polydioxanone Threads (PDO Threads) Sales Market Share by Type in 2023
- Figure 12. Global Polydioxanone Threads (PDO Threads) Revenue Market Share by Type (2019-2024)
- Figure 13. Polydioxanone Threads (PDO Threads) Consumed in Hospitals
- Figure 14. Global Polydioxanone Threads (PDO Threads) Market: Hospitals (2019-2024) & (K Units)
- Figure 15. Polydioxanone Threads (PDO Threads) Consumed in Cosmetic Centers
- Figure 16. Global Polydioxanone Threads (PDO Threads) Market: Cosmetic Centers (2019-2024) & (K Units)
- Figure 17. Global Polydioxanone Threads (PDO Threads) Sales Market Share by Application (2023)
- Figure 18. Global Polydioxanone Threads (PDO Threads) Revenue Market Share by Application in 2023
- Figure 19. Polydioxanone Threads (PDO Threads) Sales Market by Company in 2023 (K Units)
- Figure 20. Global Polydioxanone Threads (PDO Threads) Sales Market Share by Company in 2023
- Figure 21. Polydioxanone Threads (PDO Threads) Revenue Market by Company in 2023 (\$ Million)
- Figure 22. Global Polydioxanone Threads (PDO Threads) Revenue Market Share by Company in 2023



- Figure 23. Global Polydioxanone Threads (PDO Threads) Sales Market Share by Geographic Region (2019-2024)
- Figure 24. Global Polydioxanone Threads (PDO Threads) Revenue Market Share by Geographic Region in 2023
- Figure 25. Americas Polydioxanone Threads (PDO Threads) Sales 2019-2024 (K Units)
- Figure 26. Americas Polydioxanone Threads (PDO Threads) Revenue 2019-2024 (\$ Millions)
- Figure 27. APAC Polydioxanone Threads (PDO Threads) Sales 2019-2024 (K Units)
- Figure 28. APAC Polydioxanone Threads (PDO Threads) Revenue 2019-2024 (\$ Millions)
- Figure 29. Europe Polydioxanone Threads (PDO Threads) Sales 2019-2024 (K Units)
- Figure 30. Europe Polydioxanone Threads (PDO Threads) Revenue 2019-2024 (\$ Millions)
- Figure 31. Middle East & Africa Polydioxanone Threads (PDO Threads) Sales 2019-2024 (K Units)
- Figure 32. Middle East & Africa Polydioxanone Threads (PDO Threads) Revenue 2019-2024 (\$ Millions)
- Figure 33. Americas Polydioxanone Threads (PDO Threads) Sales Market Share by Country in 2023
- Figure 34. Americas Polydioxanone Threads (PDO Threads) Revenue Market Share by Country in 2023
- Figure 35. Americas Polydioxanone Threads (PDO Threads) Sales Market Share by Type (2019-2024)
- Figure 36. Americas Polydioxanone Threads (PDO Threads) Sales Market Share by Application (2019-2024)
- Figure 37. United States Polydioxanone Threads (PDO Threads) Revenue Growth 2019-2024 (\$ Millions)
- Figure 38. Canada Polydioxanone Threads (PDO Threads) Revenue Growth 2019-2024 (\$ Millions)
- Figure 39. Mexico Polydioxanone Threads (PDO Threads) Revenue Growth 2019-2024 (\$ Millions)
- Figure 40. Brazil Polydioxanone Threads (PDO Threads) Revenue Growth 2019-2024 (\$ Millions)
- Figure 41. APAC Polydioxanone Threads (PDO Threads) Sales Market Share by Region in 2023
- Figure 42. APAC Polydioxanone Threads (PDO Threads) Revenue Market Share by Regions in 2023
- Figure 43. APAC Polydioxanone Threads (PDO Threads) Sales Market Share by Type (2019-2024)



- Figure 44. APAC Polydioxanone Threads (PDO Threads) Sales Market Share by Application (2019-2024)
- Figure 45. China Polydioxanone Threads (PDO Threads) Revenue Growth 2019-2024 (\$ Millions)
- Figure 46. Japan Polydioxanone Threads (PDO Threads) Revenue Growth 2019-2024 (\$ Millions)
- Figure 47. South Korea Polydioxanone Threads (PDO Threads) Revenue Growth 2019-2024 (\$ Millions)
- Figure 48. Southeast Asia Polydioxanone Threads (PDO Threads) Revenue Growth 2019-2024 (\$ Millions)
- Figure 49. India Polydioxanone Threads (PDO Threads) Revenue Growth 2019-2024 (\$ Millions)
- Figure 50. Australia Polydioxanone Threads (PDO Threads) Revenue Growth 2019-2024 (\$ Millions)
- Figure 51. China Taiwan Polydioxanone Threads (PDO Threads) Revenue Growth 2019-2024 (\$ Millions)
- Figure 52. Europe Polydioxanone Threads (PDO Threads) Sales Market Share by Country in 2023
- Figure 53. Europe Polydioxanone Threads (PDO Threads) Revenue Market Share by Country in 2023
- Figure 54. Europe Polydioxanone Threads (PDO Threads) Sales Market Share by Type (2019-2024)
- Figure 55. Europe Polydioxanone Threads (PDO Threads) Sales Market Share by Application (2019-2024)
- Figure 56. Germany Polydioxanone Threads (PDO Threads) Revenue Growth 2019-2024 (\$ Millions)
- Figure 57. France Polydioxanone Threads (PDO Threads) Revenue Growth 2019-2024 (\$ Millions)
- Figure 58. UK Polydioxanone Threads (PDO Threads) Revenue Growth 2019-2024 (\$ Millions)
- Figure 59. Italy Polydioxanone Threads (PDO Threads) Revenue Growth 2019-2024 (\$ Millions)
- Figure 60. Russia Polydioxanone Threads (PDO Threads) Revenue Growth 2019-2024 (\$ Millions)
- Figure 61. Middle East & Africa Polydioxanone Threads (PDO Threads) Sales Market Share by Country in 2023
- Figure 62. Middle East & Africa Polydioxanone Threads (PDO Threads) Revenue Market Share by Country in 2023
- Figure 63. Middle East & Africa Polydioxanone Threads (PDO Threads) Sales Market



Share by Type (2019-2024)

Figure 64. Middle East & Africa Polydioxanone Threads (PDO Threads) Sales Market Share by Application (2019-2024)

Figure 65. Egypt Polydioxanone Threads (PDO Threads) Revenue Growth 2019-2024 (\$ Millions)

Figure 66. South Africa Polydioxanone Threads (PDO Threads) Revenue Growth 2019-2024 (\$ Millions)

Figure 67. Israel Polydioxanone Threads (PDO Threads) Revenue Growth 2019-2024 (\$ Millions)

Figure 68. Turkey Polydioxanone Threads (PDO Threads) Revenue Growth 2019-2024 (\$ Millions)

Figure 69. GCC Country Polydioxanone Threads (PDO Threads) Revenue Growth 2019-2024 (\$ Millions)

Figure 70. Manufacturing Cost Structure Analysis of Polydioxanone Threads (PDO Threads) in 2023

Figure 71. Manufacturing Process Analysis of Polydioxanone Threads (PDO Threads)

Figure 72. Industry Chain Structure of Polydioxanone Threads (PDO Threads)

Figure 73. Channels of Distribution

Figure 74. Global Polydioxanone Threads (PDO Threads) Sales Market Forecast by Region (2025-2030)

Figure 75. Global Polydioxanone Threads (PDO Threads) Revenue Market Share Forecast by Region (2025-2030)

Figure 76. Global Polydioxanone Threads (PDO Threads) Sales Market Share Forecast by Type (2025-2030)

Figure 77. Global Polydioxanone Threads (PDO Threads) Revenue Market Share Forecast by Type (2025-2030)

Figure 78. Global Polydioxanone Threads (PDO Threads) Sales Market Share Forecast by Application (2025-2030)

Figure 79. Global Polydioxanone Threads (PDO Threads) Revenue Market Share Forecast by Application (2025-2030)



#### I would like to order

Product name: Global Polydioxanone Threads (PDO Threads) Market Growth 2024-2030

Product link: https://marketpublishers.com/r/GA9297F97193EN.html

Price: US\$ 3,660.00 (Single User License / Electronic Delivery)

If you want to order Corporate License or Hard Copy, please, contact our Customer

Service:

info@marketpublishers.com

# **Payment**

To pay by Credit Card (Visa, MasterCard, American Express, PayPal), please, click button on product page <a href="https://marketpublishers.com/r/GA9297F97193EN.html">https://marketpublishers.com/r/GA9297F97193EN.html</a>

To pay by Wire Transfer, please, fill in your contact details in the form below:

First name:	
Last name:	
Email:	
Company:	
Address:	
City:	
Zip code:	
Country:	
Tel:	
Fax:	
Your message:	
	**All fields are required
	Custumer signature

Please, note that by ordering from marketpublishers.com you are agreeing to our Terms & Conditions at <a href="https://marketpublishers.com/docs/terms.html">https://marketpublishers.com/docs/terms.html</a>

To place an order via fax simply print this form, fill in the information below and fax the completed form to +44 20 7900 3970