

Global Poly-Olefin Fiber Market Growth 2023-2029

https://marketpublishers.com/r/G213921FF175EN.html

Date: August 2023

Pages: 92

Price: US\$ 3,660.00 (Single User License)

ID: G213921FF175EN

Abstracts

The report requires updating with new data and is sent in 48 hours after order is placed.

According to our (LP Info Research) latest study, the global Poly-Olefin Fiber market size was valued at US\$ million in 2022. With growing demand in downstream market and recovery from influence of COVID-19 and the Russia-Ukraine War, the Poly-Olefin Fiber is forecast to a readjusted size of US\$ million by 2029 with a CAGR of % during review period.

The research report highlights the growth potential of the global Poly-Olefin Fiber market. With recovery from influence of COVID-19 and the Russia-Ukraine War, Poly-Olefin Fiber are expected to show stable growth in the future market. However, product differentiation, reducing costs, and supply chain optimization remain crucial for the widespread adoption of Poly-Olefin Fiber. Market players need to invest in research and development, forge strategic partnerships, and align their offerings with evolving consumer preferences to capitalize on the immense opportunities presented by the Poly-Olefin Fiber market.

Poly-Olefin Fiber refers to a type of synthetic fiber that is derived from polyolefin polymers. Polyolefins, such as polypropylene (PP) and polyethylene (PE), are thermoplastic polymers that are widely used in various industries. When these polymers are processed into fibers, they exhibit excellent properties such as high strength, durability, chemical resistance, and low moisture absorption.

Key Features:

The report on Poly-Olefin Fiber market reflects various aspects and provide valuable insights into the industry.



Market Size and Growth: The research report provide an overview of the current size and growth of the Poly-Olefin Fiber market. It may include historical data, market segmentation by Type (e.g., Solid, Hollow), and regional breakdowns.

Market Drivers and Challenges: The report can identify and analyse the factors driving the growth of the Poly-Olefin Fiber market, such as government regulations, environmental concerns, technological advancements, and changing consumer preferences. It can also highlight the challenges faced by the industry, including infrastructure limitations, range anxiety, and high upfront costs.

Competitive Landscape: The research report provides analysis of the competitive landscape within the Poly-Olefin Fiber market. It includes profiles of key players, their market share, strategies, and product offerings. The report can also highlight emerging players and their potential impact on the market.

Technological Developments: The research report can delve into the latest technological developments in the Poly-Olefin Fiber industry. This include advancements in Poly-Olefin Fiber technology, Poly-Olefin Fiber new entrants, Poly-Olefin Fiber new investment, and other innovations that are shaping the future of Poly-Olefin Fiber.

Downstream Procumbent Preference: The report can shed light on customer procumbent behaviour and adoption trends in the Poly-Olefin Fiber market. It includes factors influencing customer 'purchasing decisions, preferences for Poly-Olefin Fiber product.

Government Policies and Incentives: The research report analyse the impact of government policies and incentives on the Poly-Olefin Fiber market. This may include an assessment of regulatory frameworks, subsidies, tax incentives, and other measures aimed at promoting Poly-Olefin Fiber market. The report also evaluates the effectiveness of these policies in driving market growth.

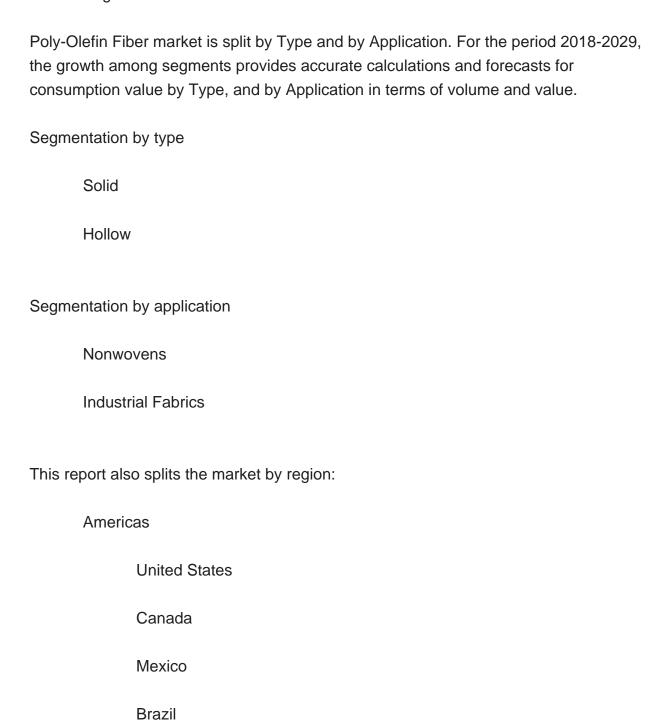
Environmental Impact and Sustainability: The research report assess the environmental impact and sustainability aspects of the Poly-Olefin Fiber market.

Market Forecasts and Future Outlook: Based on the analysis conducted, the research report provide market forecasts and outlook for the Poly-Olefin Fiber industry. This includes projections of market size, growth rates, regional trends, and predictions on technological advancements and policy developments.

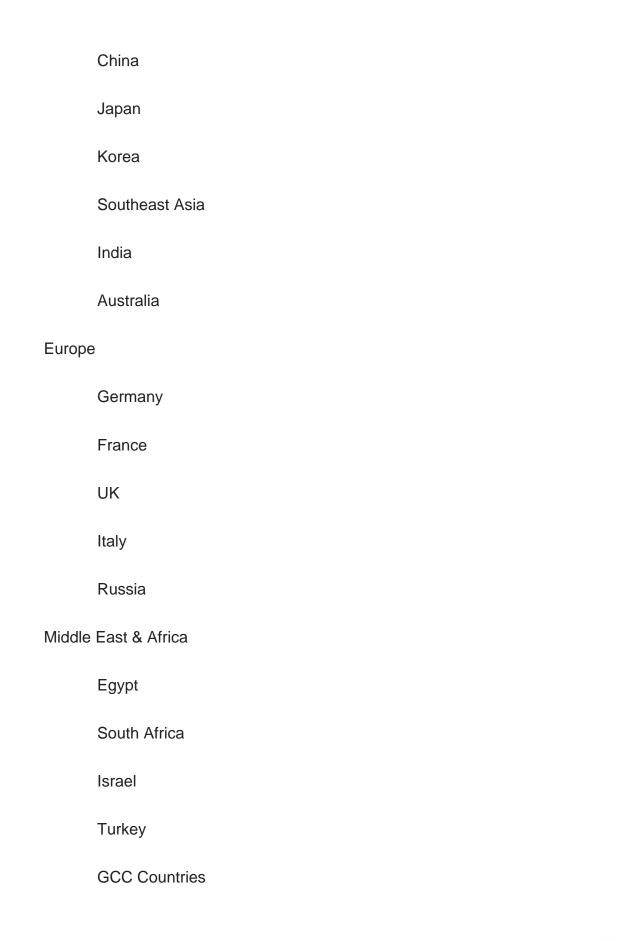


Recommendations and Opportunities: The report conclude with recommendations for industry stakeholders, policymakers, and investors. It highlights potential opportunities for market players to capitalize on emerging trends, overcome challenges, and contribute to the growth and development of the Poly-Olefin Fiber market.

Market Segmentation:



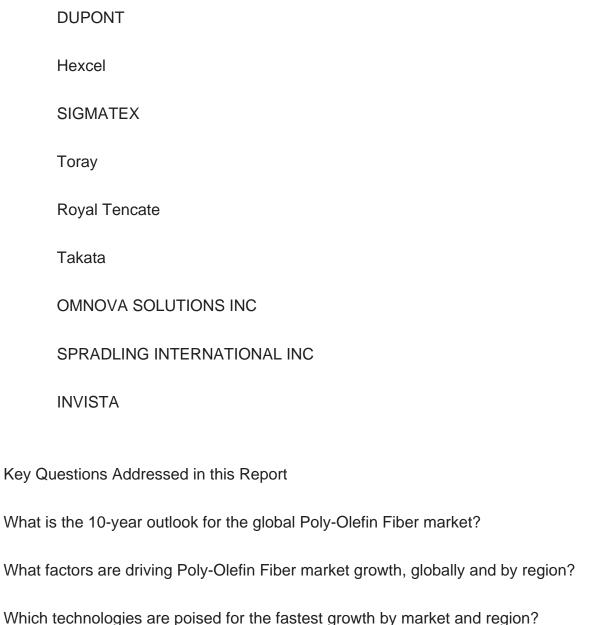




The below companies that are profiled have been selected based on inputs gathered



from primary experts and analyzing the company's coverage, product portfolio, its market penetration.



What are the influences of COVID-19 and Russia-Ukraine war?

How does Poly-Olefin Fiber break out type, application?

How do Poly-Olefin Fiber market opportunities vary by end market size?



Contents

1 SCOPE OF THE REPORT

- 1.1 Market Introduction
- 1.2 Years Considered
- 1.3 Research Objectives
- 1.4 Market Research Methodology
- 1.5 Research Process and Data Source
- 1.6 Economic Indicators
- 1.7 Currency Considered
- 1.8 Market Estimation Caveats

2 EXECUTIVE SUMMARY

- 2.1 World Market Overview
 - 2.1.1 Global Poly-Olefin Fiber Annual Sales 2018-2029
- 2.1.2 World Current & Future Analysis for Poly-Olefin Fiber by Geographic Region, 2018, 2022 & 2029
- 2.1.3 World Current & Future Analysis for Poly-Olefin Fiber by Country/Region, 2018, 2022 & 2029
- 2.2 Poly-Olefin Fiber Segment by Type
 - 2.2.1 Solid
 - 2.2.2 Hollow
- 2.3 Poly-Olefin Fiber Sales by Type
 - 2.3.1 Global Poly-Olefin Fiber Sales Market Share by Type (2018-2023)
 - 2.3.2 Global Poly-Olefin Fiber Revenue and Market Share by Type (2018-2023)
 - 2.3.3 Global Poly-Olefin Fiber Sale Price by Type (2018-2023)
- 2.4 Poly-Olefin Fiber Segment by Application
 - 2.4.1 Nonwovens
 - 2.4.2 Industrial Fabrics
- 2.5 Poly-Olefin Fiber Sales by Application
 - 2.5.1 Global Poly-Olefin Fiber Sale Market Share by Application (2018-2023)
 - 2.5.2 Global Poly-Olefin Fiber Revenue and Market Share by Application (2018-2023)
 - 2.5.3 Global Poly-Olefin Fiber Sale Price by Application (2018-2023)

3 GLOBAL POLY-OLEFIN FIBER BY COMPANY

3.1 Global Poly-Olefin Fiber Breakdown Data by Company



- 3.1.1 Global Poly-Olefin Fiber Annual Sales by Company (2018-2023)
- 3.1.2 Global Poly-Olefin Fiber Sales Market Share by Company (2018-2023)
- 3.2 Global Poly-Olefin Fiber Annual Revenue by Company (2018-2023)
 - 3.2.1 Global Poly-Olefin Fiber Revenue by Company (2018-2023)
 - 3.2.2 Global Poly-Olefin Fiber Revenue Market Share by Company (2018-2023)
- 3.3 Global Poly-Olefin Fiber Sale Price by Company
- 3.4 Key Manufacturers Poly-Olefin Fiber Producing Area Distribution, Sales Area, Product Type
- 3.4.1 Key Manufacturers Poly-Olefin Fiber Product Location Distribution
- 3.4.2 Players Poly-Olefin Fiber Products Offered
- 3.5 Market Concentration Rate Analysis
 - 3.5.1 Competition Landscape Analysis
 - 3.5.2 Concentration Ratio (CR3, CR5 and CR10) & (2018-2023)
- 3.6 New Products and Potential Entrants
- 3.7 Mergers & Acquisitions, Expansion

4 WORLD HISTORIC REVIEW FOR POLY-OLEFIN FIBER BY GEOGRAPHIC REGION

- 4.1 World Historic Poly-Olefin Fiber Market Size by Geographic Region (2018-2023)
- 4.1.1 Global Poly-Olefin Fiber Annual Sales by Geographic Region (2018-2023)
- 4.1.2 Global Poly-Olefin Fiber Annual Revenue by Geographic Region (2018-2023)
- 4.2 World Historic Poly-Olefin Fiber Market Size by Country/Region (2018-2023)
- 4.2.1 Global Poly-Olefin Fiber Annual Sales by Country/Region (2018-2023)
- 4.2.2 Global Poly-Olefin Fiber Annual Revenue by Country/Region (2018-2023)
- 4.3 Americas Poly-Olefin Fiber Sales Growth
- 4.4 APAC Poly-Olefin Fiber Sales Growth
- 4.5 Europe Poly-Olefin Fiber Sales Growth
- 4.6 Middle East & Africa Poly-Olefin Fiber Sales Growth

5 AMERICAS

- 5.1 Americas Poly-Olefin Fiber Sales by Country
 - 5.1.1 Americas Poly-Olefin Fiber Sales by Country (2018-2023)
 - 5.1.2 Americas Poly-Olefin Fiber Revenue by Country (2018-2023)
- 5.2 Americas Poly-Olefin Fiber Sales by Type
- 5.3 Americas Poly-Olefin Fiber Sales by Application
- 5.4 United States
- 5.5 Canada



- 5.6 Mexico
- 5.7 Brazil

6 APAC

- 6.1 APAC Poly-Olefin Fiber Sales by Region
 - 6.1.1 APAC Poly-Olefin Fiber Sales by Region (2018-2023)
- 6.1.2 APAC Poly-Olefin Fiber Revenue by Region (2018-2023)
- 6.2 APAC Poly-Olefin Fiber Sales by Type
- 6.3 APAC Poly-Olefin Fiber Sales by Application
- 6.4 China
- 6.5 Japan
- 6.6 South Korea
- 6.7 Southeast Asia
- 6.8 India
- 6.9 Australia
- 6.10 China Taiwan

7 EUROPE

- 7.1 Europe Poly-Olefin Fiber by Country
 - 7.1.1 Europe Poly-Olefin Fiber Sales by Country (2018-2023)
 - 7.1.2 Europe Poly-Olefin Fiber Revenue by Country (2018-2023)
- 7.2 Europe Poly-Olefin Fiber Sales by Type
- 7.3 Europe Poly-Olefin Fiber Sales by Application
- 7.4 Germany
- 7.5 France
- 7.6 UK
- 7.7 Italy
- 7.8 Russia

8 MIDDLE EAST & AFRICA

- 8.1 Middle East & Africa Poly-Olefin Fiber by Country
 - 8.1.1 Middle East & Africa Poly-Olefin Fiber Sales by Country (2018-2023)
 - 8.1.2 Middle East & Africa Poly-Olefin Fiber Revenue by Country (2018-2023)
- 8.2 Middle East & Africa Poly-Olefin Fiber Sales by Type
- 8.3 Middle East & Africa Poly-Olefin Fiber Sales by Application
- 8.4 Egypt



- 8.5 South Africa
- 8.6 Israel
- 8.7 Turkey
- 8.8 GCC Countries

9 MARKET DRIVERS, CHALLENGES AND TRENDS

- 9.1 Market Drivers & Growth Opportunities
- 9.2 Market Challenges & Risks
- 9.3 Industry Trends

10 MANUFACTURING COST STRUCTURE ANALYSIS

- 10.1 Raw Material and Suppliers
- 10.2 Manufacturing Cost Structure Analysis of Poly-Olefin Fiber
- 10.3 Manufacturing Process Analysis of Poly-Olefin Fiber
- 10.4 Industry Chain Structure of Poly-Olefin Fiber

11 MARKETING, DISTRIBUTORS AND CUSTOMER

- 11.1 Sales Channel
 - 11.1.1 Direct Channels
 - 11.1.2 Indirect Channels
- 11.2 Poly-Olefin Fiber Distributors
- 11.3 Poly-Olefin Fiber Customer

12 WORLD FORECAST REVIEW FOR POLY-OLEFIN FIBER BY GEOGRAPHIC REGION

- 12.1 Global Poly-Olefin Fiber Market Size Forecast by Region
 - 12.1.1 Global Poly-Olefin Fiber Forecast by Region (2024-2029)
- 12.1.2 Global Poly-Olefin Fiber Annual Revenue Forecast by Region (2024-2029)
- 12.2 Americas Forecast by Country
- 12.3 APAC Forecast by Region
- 12.4 Europe Forecast by Country
- 12.5 Middle East & Africa Forecast by Country
- 12.6 Global Poly-Olefin Fiber Forecast by Type
- 12.7 Global Poly-Olefin Fiber Forecast by Application



13 KEY PLAYERS ANALYSIS

1	3	1	D	Ш	P	\cap	N	Т	•
- 1	ι.).		$\boldsymbol{\mathcal{L}}$	U)	Г,	\mathbf{C}	ıv	- 1	

- 13.1.1 DUPONT Company Information
- 13.1.2 DUPONT Poly-Olefin Fiber Product Portfolios and Specifications
- 13.1.3 DUPONT Poly-Olefin Fiber Sales, Revenue, Price and Gross Margin

(2018-2023)

- 13.1.4 DUPONT Main Business Overview
- 13.1.5 DUPONT Latest Developments

13.2 Hexcel

- 13.2.1 Hexcel Company Information
- 13.2.2 Hexcel Poly-Olefin Fiber Product Portfolios and Specifications
- 13.2.3 Hexcel Poly-Olefin Fiber Sales, Revenue, Price and Gross Margin (2018-2023)
- 13.2.4 Hexcel Main Business Overview
- 13.2.5 Hexcel Latest Developments

13.3 SIGMATEX

- 13.3.1 SIGMATEX Company Information
- 13.3.2 SIGMATEX Poly-Olefin Fiber Product Portfolios and Specifications
- 13.3.3 SIGMATEX Poly-Olefin Fiber Sales, Revenue, Price and Gross Margin (2018-2023)
 - 13.3.4 SIGMATEX Main Business Overview
 - 13.3.5 SIGMATEX Latest Developments

13.4 Toray

- 13.4.1 Toray Company Information
- 13.4.2 Toray Poly-Olefin Fiber Product Portfolios and Specifications
- 13.4.3 Toray Poly-Olefin Fiber Sales, Revenue, Price and Gross Margin (2018-2023)
- 13.4.4 Toray Main Business Overview
- 13.4.5 Toray Latest Developments

13.5 Royal Tencate

- 13.5.1 Royal Tencate Company Information
- 13.5.2 Royal Tencate Poly-Olefin Fiber Product Portfolios and Specifications
- 13.5.3 Royal Tencate Poly-Olefin Fiber Sales, Revenue, Price and Gross Margin (2018-2023)
 - 13.5.4 Royal Tencate Main Business Overview
 - 13.5.5 Royal Tencate Latest Developments

13.6 Takata

- 13.6.1 Takata Company Information
- 13.6.2 Takata Poly-Olefin Fiber Product Portfolios and Specifications
- 13.6.3 Takata Poly-Olefin Fiber Sales, Revenue, Price and Gross Margin (2018-2023)



- 13.6.4 Takata Main Business Overview
- 13.6.5 Takata Latest Developments
- 13.7 OMNOVA SOLUTIONS INC
 - 13.7.1 OMNOVA SOLUTIONS INC Company Information
- 13.7.2 OMNOVA SOLUTIONS INC Poly-Olefin Fiber Product Portfolios and Specifications
- 13.7.3 OMNOVA SOLUTIONS INC Poly-Olefin Fiber Sales, Revenue, Price and Gross Margin (2018-2023)
 - 13.7.4 OMNOVA SOLUTIONS INC Main Business Overview
 - 13.7.5 OMNOVA SOLUTIONS INC Latest Developments
- 13.8 SPRADLING INTERNATIONAL INC
- 13.8.1 SPRADLING INTERNATIONAL INC Company Information
- 13.8.2 SPRADLING INTERNATIONAL INC Poly-Olefin Fiber Product Portfolios and Specifications
- 13.8.3 SPRADLING INTERNATIONAL INC Poly-Olefin Fiber Sales, Revenue, Price and Gross Margin (2018-2023)
 - 13.8.4 SPRADLING INTERNATIONAL INC Main Business Overview
 - 13.8.5 SPRADLING INTERNATIONAL INC Latest Developments
- 13.9 INVISTA
 - 13.9.1 INVISTA Company Information
 - 13.9.2 INVISTA Poly-Olefin Fiber Product Portfolios and Specifications
- 13.9.3 INVISTA Poly-Olefin Fiber Sales, Revenue, Price and Gross Margin (2018-2023)
 - 13.9.4 INVISTA Main Business Overview
 - 13.9.5 INVISTA Latest Developments

14 RESEARCH FINDINGS AND CONCLUSION



List Of Tables

LIST OF TABLES

- Table 1. Poly-Olefin Fiber Annual Sales CAGR by Geographic Region (2018, 2022 & 2029) & (\$ millions)
- Table 2. Poly-Olefin Fiber Annual Sales CAGR by Country/Region (2018, 2022 & 2029) & (\$ millions)
- Table 3. Major Players of Solid
- Table 4. Major Players of Hollow
- Table 5. Global Poly-Olefin Fiber Sales by Type (2018-2023) & (Tons)
- Table 6. Global Poly-Olefin Fiber Sales Market Share by Type (2018-2023)
- Table 7. Global Poly-Olefin Fiber Revenue by Type (2018-2023) & (\$ million)
- Table 8. Global Poly-Olefin Fiber Revenue Market Share by Type (2018-2023)
- Table 9. Global Poly-Olefin Fiber Sale Price by Type (2018-2023) & (US\$/Ton)
- Table 10. Global Poly-Olefin Fiber Sales by Application (2018-2023) & (Tons)
- Table 11. Global Poly-Olefin Fiber Sales Market Share by Application (2018-2023)
- Table 12. Global Poly-Olefin Fiber Revenue by Application (2018-2023)
- Table 13. Global Poly-Olefin Fiber Revenue Market Share by Application (2018-2023)
- Table 14. Global Poly-Olefin Fiber Sale Price by Application (2018-2023) & (US\$/Ton)
- Table 15. Global Poly-Olefin Fiber Sales by Company (2018-2023) & (Tons)
- Table 16. Global Poly-Olefin Fiber Sales Market Share by Company (2018-2023)
- Table 17. Global Poly-Olefin Fiber Revenue by Company (2018-2023) (\$ Millions)
- Table 18. Global Poly-Olefin Fiber Revenue Market Share by Company (2018-2023)
- Table 19. Global Poly-Olefin Fiber Sale Price by Company (2018-2023) & (US\$/Ton)
- Table 20. Key Manufacturers Poly-Olefin Fiber Producing Area Distribution and Sales Area
- Table 21. Players Poly-Olefin Fiber Products Offered
- Table 22. Poly-Olefin Fiber Concentration Ratio (CR3, CR5 and CR10) & (2018-2023)
- Table 23. New Products and Potential Entrants
- Table 24. Mergers & Acquisitions, Expansion
- Table 25. Global Poly-Olefin Fiber Sales by Geographic Region (2018-2023) & (Tons)
- Table 26. Global Poly-Olefin Fiber Sales Market Share Geographic Region (2018-2023)
- Table 27. Global Poly-Olefin Fiber Revenue by Geographic Region (2018-2023) & (\$ millions)
- Table 28. Global Poly-Olefin Fiber Revenue Market Share by Geographic Region (2018-2023)
- Table 29. Global Poly-Olefin Fiber Sales by Country/Region (2018-2023) & (Tons)
- Table 30. Global Poly-Olefin Fiber Sales Market Share by Country/Region (2018-2023)



- Table 31. Global Poly-Olefin Fiber Revenue by Country/Region (2018-2023) & (\$ millions)
- Table 32. Global Poly-Olefin Fiber Revenue Market Share by Country/Region (2018-2023)
- Table 33. Americas Poly-Olefin Fiber Sales by Country (2018-2023) & (Tons)
- Table 34. Americas Poly-Olefin Fiber Sales Market Share by Country (2018-2023)
- Table 35. Americas Poly-Olefin Fiber Revenue by Country (2018-2023) & (\$ Millions)
- Table 36. Americas Poly-Olefin Fiber Revenue Market Share by Country (2018-2023)
- Table 37. Americas Poly-Olefin Fiber Sales by Type (2018-2023) & (Tons)
- Table 38. Americas Poly-Olefin Fiber Sales by Application (2018-2023) & (Tons)
- Table 39. APAC Poly-Olefin Fiber Sales by Region (2018-2023) & (Tons)
- Table 40. APAC Poly-Olefin Fiber Sales Market Share by Region (2018-2023)
- Table 41. APAC Poly-Olefin Fiber Revenue by Region (2018-2023) & (\$ Millions)
- Table 42. APAC Poly-Olefin Fiber Revenue Market Share by Region (2018-2023)
- Table 43. APAC Poly-Olefin Fiber Sales by Type (2018-2023) & (Tons)
- Table 44. APAC Poly-Olefin Fiber Sales by Application (2018-2023) & (Tons)
- Table 45. Europe Poly-Olefin Fiber Sales by Country (2018-2023) & (Tons)
- Table 46. Europe Poly-Olefin Fiber Sales Market Share by Country (2018-2023)
- Table 47. Europe Poly-Olefin Fiber Revenue by Country (2018-2023) & (\$ Millions)
- Table 48. Europe Poly-Olefin Fiber Revenue Market Share by Country (2018-2023)
- Table 49. Europe Poly-Olefin Fiber Sales by Type (2018-2023) & (Tons)
- Table 50. Europe Poly-Olefin Fiber Sales by Application (2018-2023) & (Tons)
- Table 51. Middle East & Africa Poly-Olefin Fiber Sales by Country (2018-2023) & (Tons)
- Table 52. Middle East & Africa Poly-Olefin Fiber Sales Market Share by Country (2018-2023)
- Table 53. Middle East & Africa Poly-Olefin Fiber Revenue by Country (2018-2023) & (\$ Millions)
- Table 54. Middle East & Africa Poly-Olefin Fiber Revenue Market Share by Country (2018-2023)
- Table 55. Middle East & Africa Poly-Olefin Fiber Sales by Type (2018-2023) & (Tons)
- Table 56. Middle East & Africa Poly-Olefin Fiber Sales by Application (2018-2023) & (Tons)
- Table 57. Key Market Drivers & Growth Opportunities of Poly-Olefin Fiber
- Table 58. Key Market Challenges & Risks of Poly-Olefin Fiber
- Table 59. Key Industry Trends of Poly-Olefin Fiber
- Table 60. Poly-Olefin Fiber Raw Material
- Table 61. Key Suppliers of Raw Materials
- Table 62. Poly-Olefin Fiber Distributors List
- Table 63. Poly-Olefin Fiber Customer List



- Table 64. Global Poly-Olefin Fiber Sales Forecast by Region (2024-2029) & (Tons)
- Table 65. Global Poly-Olefin Fiber Revenue Forecast by Region (2024-2029) & (\$ millions)
- Table 66. Americas Poly-Olefin Fiber Sales Forecast by Country (2024-2029) & (Tons)
- Table 67. Americas Poly-Olefin Fiber Revenue Forecast by Country (2024-2029) & (\$ millions)
- Table 68. APAC Poly-Olefin Fiber Sales Forecast by Region (2024-2029) & (Tons)
- Table 69. APAC Poly-Olefin Fiber Revenue Forecast by Region (2024-2029) & (\$ millions)
- Table 70. Europe Poly-Olefin Fiber Sales Forecast by Country (2024-2029) & (Tons)
- Table 71. Europe Poly-Olefin Fiber Revenue Forecast by Country (2024-2029) & (\$ millions)
- Table 72. Middle East & Africa Poly-Olefin Fiber Sales Forecast by Country (2024-2029) & (Tons)
- Table 73. Middle East & Africa Poly-Olefin Fiber Revenue Forecast by Country (2024-2029) & (\$ millions)
- Table 74. Global Poly-Olefin Fiber Sales Forecast by Type (2024-2029) & (Tons)
- Table 75. Global Poly-Olefin Fiber Revenue Forecast by Type (2024-2029) & (\$ Millions)
- Table 76. Global Poly-Olefin Fiber Sales Forecast by Application (2024-2029) & (Tons)
- Table 77. Global Poly-Olefin Fiber Revenue Forecast by Application (2024-2029) & (\$ Millions)
- Table 78. DUPONT Basic Information, Poly-Olefin Fiber Manufacturing Base, Sales Area and Its Competitors
- Table 79. DUPONT Poly-Olefin Fiber Product Portfolios and Specifications
- Table 80. DUPONT Poly-Olefin Fiber Sales (Tons), Revenue (\$ Million), Price (US\$/Ton) and Gross Margin (2018-2023)
- Table 81. DUPONT Main Business
- Table 82. DUPONT Latest Developments
- Table 83. Hexcel Basic Information, Poly-Olefin Fiber Manufacturing Base, Sales Area and Its Competitors
- Table 84. Hexcel Poly-Olefin Fiber Product Portfolios and Specifications
- Table 85. Hexcel Poly-Olefin Fiber Sales (Tons), Revenue (\$ Million), Price (US\$/Ton) and Gross Margin (2018-2023)
- Table 86. Hexcel Main Business
- Table 87. Hexcel Latest Developments
- Table 88. SIGMATEX Basic Information, Poly-Olefin Fiber Manufacturing Base, Sales Area and Its Competitors
- Table 89. SIGMATEX Poly-Olefin Fiber Product Portfolios and Specifications



Table 90. SIGMATEX Poly-Olefin Fiber Sales (Tons), Revenue (\$ Million), Price (US\$/Ton) and Gross Margin (2018-2023)

Table 91. SIGMATEX Main Business

Table 92. SIGMATEX Latest Developments

Table 93. Toray Basic Information, Poly-Olefin Fiber Manufacturing Base, Sales Area and Its Competitors

Table 94. Toray Poly-Olefin Fiber Product Portfolios and Specifications

Table 95. Toray Poly-Olefin Fiber Sales (Tons), Revenue (\$ Million), Price (US\$/Ton) and Gross Margin (2018-2023)

Table 96. Toray Main Business

Table 97. Toray Latest Developments

Table 98. Royal Tencate Basic Information, Poly-Olefin Fiber Manufacturing Base,

Sales Area and Its Competitors

Table 99. Royal Tencate Poly-Olefin Fiber Product Portfolios and Specifications

Table 100. Royal Tencate Poly-Olefin Fiber Sales (Tons), Revenue (\$ Million), Price (US\$/Ton) and Gross Margin (2018-2023)

Table 101. Royal Tencate Main Business

Table 102. Royal Tencate Latest Developments

Table 103. Takata Basic Information, Poly-Olefin Fiber Manufacturing Base, Sales Area and Its Competitors

Table 104. Takata Poly-Olefin Fiber Product Portfolios and Specifications

Table 105. Takata Poly-Olefin Fiber Sales (Tons), Revenue (\$ Million), Price (US\$/Ton) and Gross Margin (2018-2023)

Table 106. Takata Main Business

Table 107. Takata Latest Developments

Table 108. OMNOVA SOLUTIONS INC Basic Information, Poly-Olefin Fiber

Manufacturing Base, Sales Area and Its Competitors

Table 109. OMNOVA SOLUTIONS INC Poly-Olefin Fiber Product Portfolios and Specifications

Table 110. OMNOVA SOLUTIONS INC Poly-Olefin Fiber Sales (Tons), Revenue (\$ Million), Price (US\$/Ton) and Gross Margin (2018-2023)

Table 111. OMNOVA SOLUTIONS INC Main Business

Table 112. OMNOVA SOLUTIONS INC Latest Developments

Table 113. SPRADLING INTERNATIONAL INC Basic Information, Poly-Olefin Fiber Manufacturing Base, Sales Area and Its Competitors

Table 114. SPRADLING INTERNATIONAL INC Poly-Olefin Fiber Product Portfolios and Specifications

Table 115. SPRADLING INTERNATIONAL INC Poly-Olefin Fiber Sales (Tons),

Revenue (\$ Million), Price (US\$/Ton) and Gross Margin (2018-2023)



Table 116. SPRADLING INTERNATIONAL INC Main Business

Table 117. SPRADLING INTERNATIONAL INC Latest Developments

Table 118. INVISTA Basic Information, Poly-Olefin Fiber Manufacturing Base, Sales

Area and Its Competitors

Table 119. INVISTA Poly-Olefin Fiber Product Portfolios and Specifications

Table 120. INVISTA Poly-Olefin Fiber Sales (Tons), Revenue (\$ Million), Price

(US\$/Ton) and Gross Margin (2018-2023)

Table 121. INVISTA Main Business

Table 122. INVISTA Latest Developments



List Of Figures

LIST OF FIGURES

- Figure 1. Picture of Poly-Olefin Fiber
- Figure 2. Poly-Olefin Fiber Report Years Considered
- Figure 3. Research Objectives
- Figure 4. Research Methodology
- Figure 5. Research Process and Data Source
- Figure 6. Global Poly-Olefin Fiber Sales Growth Rate 2018-2029 (Tons)
- Figure 7. Global Poly-Olefin Fiber Revenue Growth Rate 2018-2029 (\$ Millions)
- Figure 8. Poly-Olefin Fiber Sales by Region (2018, 2022 & 2029) & (\$ Millions)
- Figure 9. Product Picture of Solid
- Figure 10. Product Picture of Hollow
- Figure 11. Global Poly-Olefin Fiber Sales Market Share by Type in 2022
- Figure 12. Global Poly-Olefin Fiber Revenue Market Share by Type (2018-2023)
- Figure 13. Poly-Olefin Fiber Consumed in Nonwovens
- Figure 14. Global Poly-Olefin Fiber Market: Nonwovens (2018-2023) & (Tons)
- Figure 15. Poly-Olefin Fiber Consumed in Industrial Fabrics
- Figure 16. Global Poly-Olefin Fiber Market: Industrial Fabrics (2018-2023) & (Tons)
- Figure 17. Global Poly-Olefin Fiber Sales Market Share by Application (2022)
- Figure 18. Global Poly-Olefin Fiber Revenue Market Share by Application in 2022
- Figure 19. Poly-Olefin Fiber Sales Market by Company in 2022 (Tons)
- Figure 20. Global Poly-Olefin Fiber Sales Market Share by Company in 2022
- Figure 21. Poly-Olefin Fiber Revenue Market by Company in 2022 (\$ Million)
- Figure 22. Global Poly-Olefin Fiber Revenue Market Share by Company in 2022
- Figure 23. Global Poly-Olefin Fiber Sales Market Share by Geographic Region (2018-2023)
- Figure 24. Global Poly-Olefin Fiber Revenue Market Share by Geographic Region in 2022
- Figure 25. Americas Poly-Olefin Fiber Sales 2018-2023 (Tons)
- Figure 26. Americas Poly-Olefin Fiber Revenue 2018-2023 (\$ Millions)
- Figure 27. APAC Poly-Olefin Fiber Sales 2018-2023 (Tons)
- Figure 28. APAC Poly-Olefin Fiber Revenue 2018-2023 (\$ Millions)
- Figure 29. Europe Poly-Olefin Fiber Sales 2018-2023 (Tons)
- Figure 30. Europe Poly-Olefin Fiber Revenue 2018-2023 (\$ Millions)
- Figure 31. Middle East & Africa Poly-Olefin Fiber Sales 2018-2023 (Tons)
- Figure 32. Middle East & Africa Poly-Olefin Fiber Revenue 2018-2023 (\$ Millions)
- Figure 33. Americas Poly-Olefin Fiber Sales Market Share by Country in 2022



- Figure 34. Americas Poly-Olefin Fiber Revenue Market Share by Country in 2022
- Figure 35. Americas Poly-Olefin Fiber Sales Market Share by Type (2018-2023)
- Figure 36. Americas Poly-Olefin Fiber Sales Market Share by Application (2018-2023)
- Figure 37. United States Poly-Olefin Fiber Revenue Growth 2018-2023 (\$ Millions)
- Figure 38. Canada Poly-Olefin Fiber Revenue Growth 2018-2023 (\$ Millions)
- Figure 39. Mexico Poly-Olefin Fiber Revenue Growth 2018-2023 (\$ Millions)
- Figure 40. Brazil Poly-Olefin Fiber Revenue Growth 2018-2023 (\$ Millions)
- Figure 41. APAC Poly-Olefin Fiber Sales Market Share by Region in 2022
- Figure 42. APAC Poly-Olefin Fiber Revenue Market Share by Regions in 2022
- Figure 43. APAC Poly-Olefin Fiber Sales Market Share by Type (2018-2023)
- Figure 44. APAC Poly-Olefin Fiber Sales Market Share by Application (2018-2023)
- Figure 45. China Poly-Olefin Fiber Revenue Growth 2018-2023 (\$ Millions)
- Figure 46. Japan Poly-Olefin Fiber Revenue Growth 2018-2023 (\$ Millions)
- Figure 47. South Korea Poly-Olefin Fiber Revenue Growth 2018-2023 (\$ Millions)
- Figure 48. Southeast Asia Poly-Olefin Fiber Revenue Growth 2018-2023 (\$ Millions)
- Figure 49. India Poly-Olefin Fiber Revenue Growth 2018-2023 (\$ Millions)
- Figure 50. Australia Poly-Olefin Fiber Revenue Growth 2018-2023 (\$ Millions)
- Figure 51. China Taiwan Poly-Olefin Fiber Revenue Growth 2018-2023 (\$ Millions)
- Figure 52. Europe Poly-Olefin Fiber Sales Market Share by Country in 2022
- Figure 53. Europe Poly-Olefin Fiber Revenue Market Share by Country in 2022
- Figure 54. Europe Poly-Olefin Fiber Sales Market Share by Type (2018-2023)
- Figure 55. Europe Poly-Olefin Fiber Sales Market Share by Application (2018-2023)
- Figure 56. Germany Poly-Olefin Fiber Revenue Growth 2018-2023 (\$ Millions)
- Figure 57. France Poly-Olefin Fiber Revenue Growth 2018-2023 (\$ Millions)
- Figure 58. UK Poly-Olefin Fiber Revenue Growth 2018-2023 (\$ Millions)
- Figure 59. Italy Poly-Olefin Fiber Revenue Growth 2018-2023 (\$ Millions)
- Figure 60. Russia Poly-Olefin Fiber Revenue Growth 2018-2023 (\$ Millions)
- Figure 61. Middle East & Africa Poly-Olefin Fiber Sales Market Share by Country in 2022
- Figure 62. Middle East & Africa Poly-Olefin Fiber Revenue Market Share by Country in 2022
- Figure 63. Middle East & Africa Poly-Olefin Fiber Sales Market Share by Type (2018-2023)
- Figure 64. Middle East & Africa Poly-Olefin Fiber Sales Market Share by Application (2018-2023)
- Figure 65. Egypt Poly-Olefin Fiber Revenue Growth 2018-2023 (\$ Millions)
- Figure 66. South Africa Poly-Olefin Fiber Revenue Growth 2018-2023 (\$ Millions)
- Figure 67. Israel Poly-Olefin Fiber Revenue Growth 2018-2023 (\$ Millions)
- Figure 68. Turkey Poly-Olefin Fiber Revenue Growth 2018-2023 (\$ Millions)



- Figure 69. GCC Country Poly-Olefin Fiber Revenue Growth 2018-2023 (\$ Millions)
- Figure 70. Manufacturing Cost Structure Analysis of Poly-Olefin Fiber in 2022
- Figure 71. Manufacturing Process Analysis of Poly-Olefin Fiber
- Figure 72. Industry Chain Structure of Poly-Olefin Fiber
- Figure 73. Channels of Distribution
- Figure 74. Global Poly-Olefin Fiber Sales Market Forecast by Region (2024-2029)
- Figure 75. Global Poly-Olefin Fiber Revenue Market Share Forecast by Region (2024-2029)
- Figure 76. Global Poly-Olefin Fiber Sales Market Share Forecast by Type (2024-2029)
- Figure 77. Global Poly-Olefin Fiber Revenue Market Share Forecast by Type (2024-2029)
- Figure 78. Global Poly-Olefin Fiber Sales Market Share Forecast by Application (2024-2029)
- Figure 79. Global Poly-Olefin Fiber Revenue Market Share Forecast by Application (2024-2029)



I would like to order

Product name: Global Poly-Olefin Fiber Market Growth 2023-2029

Product link: https://marketpublishers.com/r/G213921FF175EN.html

Price: US\$ 3,660.00 (Single User License / Electronic Delivery)

If you want to order Corporate License or Hard Copy, please, contact our Customer

Service:

info@marketpublishers.com

Payment

To pay by Credit Card (Visa, MasterCard, American Express, PayPal), please, click button on product page https://marketpublishers.com/r/G213921FF175EN.html

To pay by Wire Transfer, please, fill in your contact details in the form below:

First name:	
Last name:	
Email:	
Company:	
Address:	
City:	
Zip code:	
Country:	
Tel:	
Fax:	
Your message:	
	**All fields are required
	Custumer signature

Please, note that by ordering from marketpublishers.com you are agreeing to our Terms & Conditions at https://marketpublishers.com/docs/terms.html

To place an order via fax simply print this form, fill in the information below and fax the completed form to +44 20 7900 3970