

Global Pocket Hole Jigs Market Growth 2024-2030

https://marketpublishers.com/r/GA3B40B6BA08EN.html

Date: August 2024

Pages: 109

Price: US\$ 3,660.00 (Single User License)

ID: GA3B40B6BA08EN

Abstracts

The report requires updating with new data and is sent in 48 hours after order is placed.

According to our LPI (LP Information) latest study, the global Pocket Hole Jigs market size was valued at US\$ million in 2023. With growing demand in downstream market, the Pocket Hole Jigs is forecast to a readjusted size of US\$ million by 2030 with a CAGR of % during review period.

The research report highlights the growth potential of the global Pocket Hole Jigs market. Pocket Hole Jigs are expected to show stable growth in the future market. However, product differentiation, reducing costs, and supply chain optimization remain crucial for the widespread adoption of Pocket Hole Jigs. Market players need to invest in research and development, forge strategic partnerships, and align their offerings with evolving consumer preferences to capitalize on the immense opportunities presented by the Pocket Hole Jigs market.

Pocket hole jigs allow the user to drill a hole at an accurate angle to get a good joint. Using a pocket hole jig also makes for a cleaner and neater appearance as opposed to creating a pocket hole without the help of a jig.

Key Features:

The report on Pocket Hole Jigs market reflects various aspects and provide valuable insights into the industry.

Market Size and Growth: The research report provide an overview of the current size and growth of the Pocket Hole Jigs market. It may include historical data, market segmentation by Type (e.g., 3/8', 1/2'), and regional breakdowns.



Market Drivers and Challenges: The report can identify and analyse the factors driving the growth of the Pocket Hole Jigs market, such as government regulations, environmental concerns, technological advancements, and changing consumer preferences. It can also highlight the challenges faced by the industry, including infrastructure limitations, range anxiety, and high upfront costs.

Competitive Landscape: The research report provides analysis of the competitive landscape within the Pocket Hole Jigs market. It includes profiles of key players, their market share, strategies, and product offerings. The report can also highlight emerging players and their potential impact on the market.

Technological Developments: The research report can delve into the latest technological developments in the Pocket Hole Jigs industry. This include advancements in Pocket Hole Jigs technology, Pocket Hole Jigs new entrants, Pocket Hole Jigs new investment, and other innovations that are shaping the future of Pocket Hole Jigs.

Downstream Procumbent Preference: The report can shed light on customer procumbent behaviour and adoption trends in the Pocket Hole Jigs market. It includes factors influencing customer 'purchasing decisions, preferences for Pocket Hole Jigs product.

Government Policies and Incentives: The research report analyse the impact of government policies and incentives on the Pocket Hole Jigs market. This may include an assessment of regulatory frameworks, subsidies, tax incentives, and other measures aimed at promoting Pocket Hole Jigs market. The report also evaluates the effectiveness of these policies in driving market growth.

Environmental Impact and Sustainability: The research report assess the environmental impact and sustainability aspects of the Pocket Hole Jigs market.

Market Forecasts and Future Outlook: Based on the analysis conducted, the research report provide market forecasts and outlook for the Pocket Hole Jigs industry. This includes projections of market size, growth rates, regional trends, and predictions on technological advancements and policy developments.

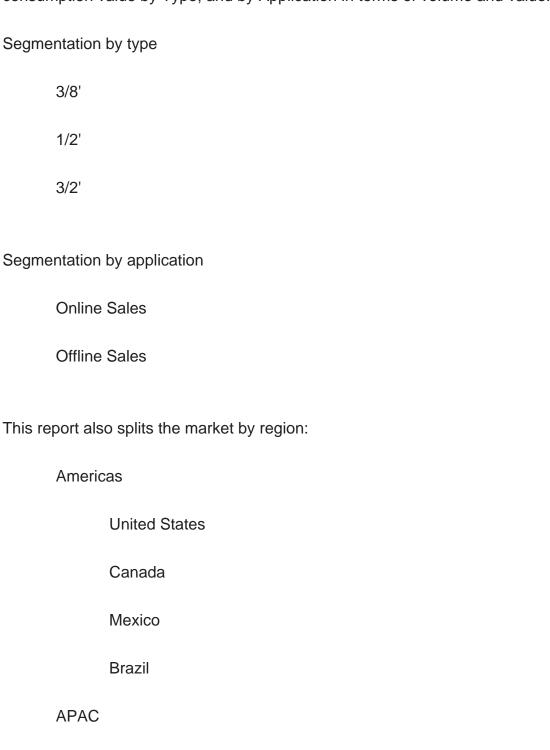
Recommendations and Opportunities: The report conclude with recommendations for industry stakeholders, policymakers, and investors. It highlights potential opportunities for market players to capitalize on emerging trends, overcome challenges, and



contribute to the growth and development of the Pocket Hole Jigs market.

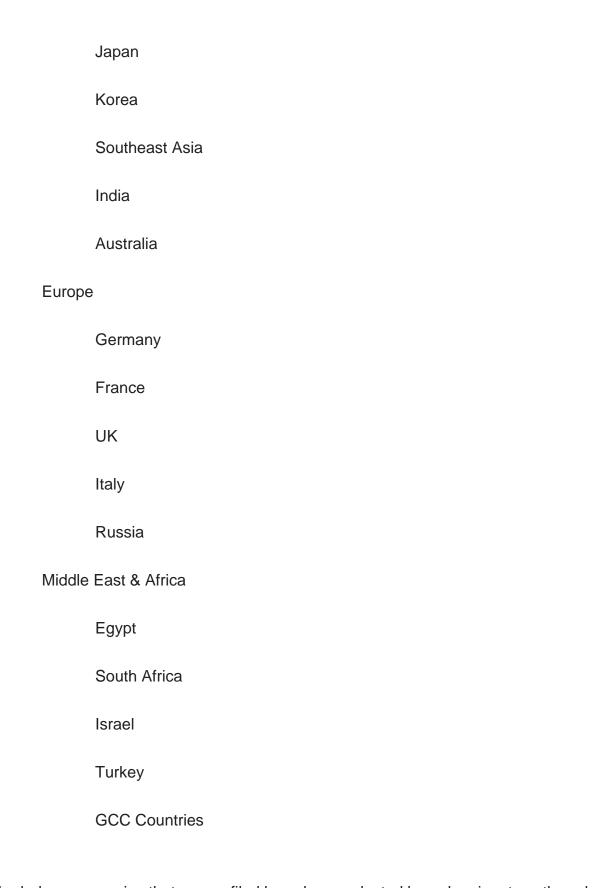
Market Segmentation:

Pocket Hole Jigs market is split by Type and by Application. For the period 2019-2030, the growth among segments provides accurate calculations and forecasts for consumption value by Type, and by Application in terms of volume and value.



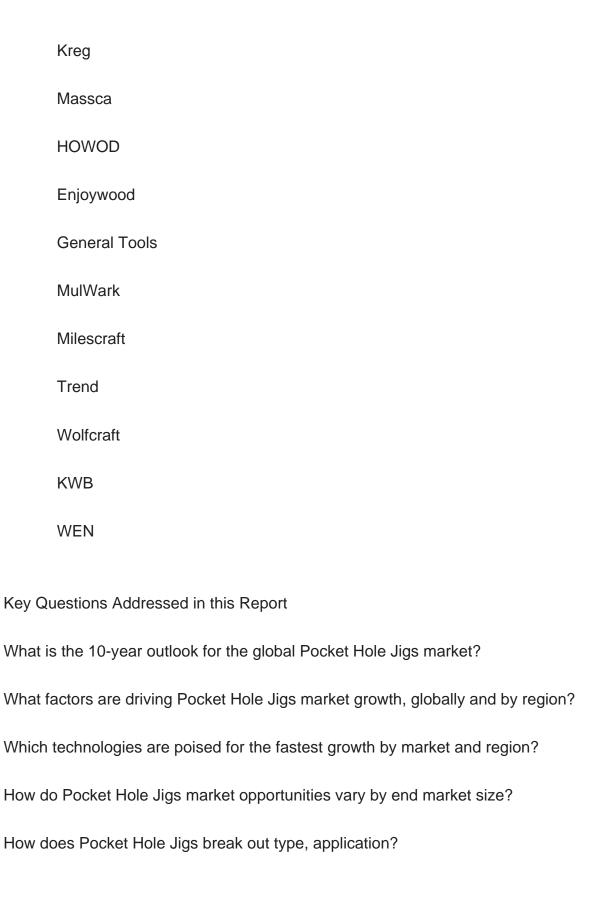
China





The below companies that are profiled have been selected based on inputs gathered from primary experts and analyzing the company's coverage, product portfolio, its market penetration.







Contents

1 SCOPE OF THE REPORT

- 1.1 Market Introduction
- 1.2 Years Considered
- 1.3 Research Objectives
- 1.4 Market Research Methodology
- 1.5 Research Process and Data Source
- 1.6 Economic Indicators
- 1.7 Currency Considered
- 1.8 Market Estimation Caveats

2 EXECUTIVE SUMMARY

- 2.1 World Market Overview
 - 2.1.1 Global Pocket Hole Jigs Annual Sales 2019-2030
- 2.1.2 World Current & Future Analysis for Pocket Hole Jigs by Geographic Region, 2019, 2023 & 2030
- 2.1.3 World Current & Future Analysis for Pocket Hole Jigs by Country/Region, 2019, 2023 & 2030
- 2.2 Pocket Hole Jigs Segment by Type
 - 2.2.1 3/8'
 - 2.2.2 1/2'
 - 2.2.3 3/2'
- 2.3 Pocket Hole Jigs Sales by Type
 - 2.3.1 Global Pocket Hole Jigs Sales Market Share by Type (2019-2024)
 - 2.3.2 Global Pocket Hole Jigs Revenue and Market Share by Type (2019-2024)
 - 2.3.3 Global Pocket Hole Jigs Sale Price by Type (2019-2024)
- 2.4 Pocket Hole Jigs Segment by Application
 - 2.4.1 Online Sales
 - 2.4.2 Offline Sales
- 2.5 Pocket Hole Jigs Sales by Application
 - 2.5.1 Global Pocket Hole Jigs Sale Market Share by Application (2019-2024)
 - 2.5.2 Global Pocket Hole Jigs Revenue and Market Share by Application (2019-2024)
 - 2.5.3 Global Pocket Hole Jigs Sale Price by Application (2019-2024)

3 GLOBAL POCKET HOLE JIGS BY COMPANY



- 3.1 Global Pocket Hole Jigs Breakdown Data by Company
 - 3.1.1 Global Pocket Hole Jigs Annual Sales by Company (2019-2024)
 - 3.1.2 Global Pocket Hole Jigs Sales Market Share by Company (2019-2024)
- 3.2 Global Pocket Hole Jigs Annual Revenue by Company (2019-2024)
- 3.2.1 Global Pocket Hole Jigs Revenue by Company (2019-2024)
- 3.2.2 Global Pocket Hole Jigs Revenue Market Share by Company (2019-2024)
- 3.3 Global Pocket Hole Jigs Sale Price by Company
- 3.4 Key Manufacturers Pocket Hole Jigs Producing Area Distribution, Sales Area, Product Type
 - 3.4.1 Key Manufacturers Pocket Hole Jigs Product Location Distribution
- 3.4.2 Players Pocket Hole Jigs Products Offered
- 3.5 Market Concentration Rate Analysis
 - 3.5.1 Competition Landscape Analysis
 - 3.5.2 Concentration Ratio (CR3, CR5 and CR10) & (2019-2024)
- 3.6 New Products and Potential Entrants
- 3.7 Mergers & Acquisitions, Expansion

4 WORLD HISTORIC REVIEW FOR POCKET HOLE JIGS BY GEOGRAPHIC REGION

- 4.1 World Historic Pocket Hole Jigs Market Size by Geographic Region (2019-2024)
- 4.1.1 Global Pocket Hole Jigs Annual Sales by Geographic Region (2019-2024)
- 4.1.2 Global Pocket Hole Jigs Annual Revenue by Geographic Region (2019-2024)
- 4.2 World Historic Pocket Hole Jigs Market Size by Country/Region (2019-2024)
 - 4.2.1 Global Pocket Hole Jigs Annual Sales by Country/Region (2019-2024)
 - 4.2.2 Global Pocket Hole Jigs Annual Revenue by Country/Region (2019-2024)
- 4.3 Americas Pocket Hole Jigs Sales Growth
- 4.4 APAC Pocket Hole Jigs Sales Growth
- 4.5 Europe Pocket Hole Jigs Sales Growth
- 4.6 Middle East & Africa Pocket Hole Jigs Sales Growth

5 AMERICAS

- 5.1 Americas Pocket Hole Jigs Sales by Country
 - 5.1.1 Americas Pocket Hole Jigs Sales by Country (2019-2024)
 - 5.1.2 Americas Pocket Hole Jigs Revenue by Country (2019-2024)
- 5.2 Americas Pocket Hole Jigs Sales by Type
- 5.3 Americas Pocket Hole Jigs Sales by Application
- 5.4 United States



- 5.5 Canada
- 5.6 Mexico
- 5.7 Brazil

6 APAC

- 6.1 APAC Pocket Hole Jigs Sales by Region
 - 6.1.1 APAC Pocket Hole Jigs Sales by Region (2019-2024)
 - 6.1.2 APAC Pocket Hole Jigs Revenue by Region (2019-2024)
- 6.2 APAC Pocket Hole Jigs Sales by Type
- 6.3 APAC Pocket Hole Jigs Sales by Application
- 6.4 China
- 6.5 Japan
- 6.6 South Korea
- 6.7 Southeast Asia
- 6.8 India
- 6.9 Australia
- 6.10 China Taiwan

7 EUROPE

- 7.1 Europe Pocket Hole Jigs by Country
 - 7.1.1 Europe Pocket Hole Jigs Sales by Country (2019-2024)
 - 7.1.2 Europe Pocket Hole Jigs Revenue by Country (2019-2024)
- 7.2 Europe Pocket Hole Jigs Sales by Type
- 7.3 Europe Pocket Hole Jigs Sales by Application
- 7.4 Germany
- 7.5 France
- 7.6 UK
- 7.7 Italy
- 7.8 Russia

8 MIDDLE EAST & AFRICA

- 8.1 Middle East & Africa Pocket Hole Jigs by Country
 - 8.1.1 Middle East & Africa Pocket Hole Jigs Sales by Country (2019-2024)
 - 8.1.2 Middle East & Africa Pocket Hole Jigs Revenue by Country (2019-2024)
- 8.2 Middle East & Africa Pocket Hole Jigs Sales by Type
- 8.3 Middle East & Africa Pocket Hole Jigs Sales by Application



- 8.4 Egypt
- 8.5 South Africa
- 8.6 Israel
- 8.7 Turkey
- 8.8 GCC Countries

9 MARKET DRIVERS, CHALLENGES AND TRENDS

- 9.1 Market Drivers & Growth Opportunities
- 9.2 Market Challenges & Risks
- 9.3 Industry Trends

10 MANUFACTURING COST STRUCTURE ANALYSIS

- 10.1 Raw Material and Suppliers
- 10.2 Manufacturing Cost Structure Analysis of Pocket Hole Jigs
- 10.3 Manufacturing Process Analysis of Pocket Hole Jigs
- 10.4 Industry Chain Structure of Pocket Hole Jigs

11 MARKETING, DISTRIBUTORS AND CUSTOMER

- 11.1 Sales Channel
 - 11.1.1 Direct Channels
- 11.1.2 Indirect Channels
- 11.2 Pocket Hole Jigs Distributors
- 11.3 Pocket Hole Jigs Customer

12 WORLD FORECAST REVIEW FOR POCKET HOLE JIGS BY GEOGRAPHIC REGION

- 12.1 Global Pocket Hole Jigs Market Size Forecast by Region
 - 12.1.1 Global Pocket Hole Jigs Forecast by Region (2025-2030)
 - 12.1.2 Global Pocket Hole Jigs Annual Revenue Forecast by Region (2025-2030)
- 12.2 Americas Forecast by Country
- 12.3 APAC Forecast by Region
- 12.4 Europe Forecast by Country
- 12.5 Middle East & Africa Forecast by Country
- 12.6 Global Pocket Hole Jigs Forecast by Type
- 12.7 Global Pocket Hole Jigs Forecast by Application



13 KEY PLAYERS ANALYSIS

- 13.1.1 Kreg Company Information
- 13.1.2 Kreg Pocket Hole Jigs Product Portfolios and Specifications
- 13.1.3 Kreg Pocket Hole Jigs Sales, Revenue, Price and Gross Margin (2019-2024)
- 13.1.4 Kreg Main Business Overview
- 13.1.5 Kreg Latest Developments
- 13.2 Massca
 - 13.2.1 Massca Company Information
 - 13.2.2 Massca Pocket Hole Jigs Product Portfolios and Specifications
 - 13.2.3 Massca Pocket Hole Jigs Sales, Revenue, Price and Gross Margin (2019-2024)
- 13.2.4 Massca Main Business Overview
- 13.2.5 Massca Latest Developments

13.3 HOWOD

- 13.3.1 HOWOD Company Information
- 13.3.2 HOWOD Pocket Hole Jigs Product Portfolios and Specifications
- 13.3.3 HOWOD Pocket Hole Jigs Sales, Revenue, Price and Gross Margin

(2019-2024)

- 13.3.4 HOWOD Main Business Overview
- 13.3.5 HOWOD Latest Developments
- 13.4 Enjoywood
 - 13.4.1 Enjoywood Company Information
 - 13.4.2 Enjoywood Pocket Hole Jigs Product Portfolios and Specifications
 - 13.4.3 Enjoywood Pocket Hole Jigs Sales, Revenue, Price and Gross Margin

(2019-2024)

- 13.4.4 Enjoywood Main Business Overview
- 13.4.5 Enjoywood Latest Developments
- 13.5 General Tools
 - 13.5.1 General Tools Company Information
 - 13.5.2 General Tools Pocket Hole Jigs Product Portfolios and Specifications
- 13.5.3 General Tools Pocket Hole Jigs Sales, Revenue, Price and Gross Margin (2019-2024)
 - 13.5.4 General Tools Main Business Overview
 - 13.5.5 General Tools Latest Developments
- 13.6 MulWark
 - 13.6.1 MulWark Company Information
 - 13.6.2 MulWark Pocket Hole Jigs Product Portfolios and Specifications



- 13.6.3 MulWark Pocket Hole Jigs Sales, Revenue, Price and Gross Margin (2019-2024)
- 13.6.4 MulWark Main Business Overview
- 13.6.5 MulWark Latest Developments
- 13.7 Milescraft
 - 13.7.1 Milescraft Company Information
 - 13.7.2 Milescraft Pocket Hole Jigs Product Portfolios and Specifications
- 13.7.3 Milescraft Pocket Hole Jigs Sales, Revenue, Price and Gross Margin (2019-2024)
 - 13.7.4 Milescraft Main Business Overview
 - 13.7.5 Milescraft Latest Developments
- 13.8 Trend
 - 13.8.1 Trend Company Information
- 13.8.2 Trend Pocket Hole Jigs Product Portfolios and Specifications
- 13.8.3 Trend Pocket Hole Jigs Sales, Revenue, Price and Gross Margin (2019-2024)
- 13.8.4 Trend Main Business Overview
- 13.8.5 Trend Latest Developments
- 13.9 Wolfcraft
 - 13.9.1 Wolfcraft Company Information
 - 13.9.2 Wolfcraft Pocket Hole Jigs Product Portfolios and Specifications
- 13.9.3 Wolfcraft Pocket Hole Jigs Sales, Revenue, Price and Gross Margin (2019-2024)
 - 13.9.4 Wolfcraft Main Business Overview
 - 13.9.5 Wolfcraft Latest Developments
- 13.10 KWB
 - 13.10.1 KWB Company Information
 - 13.10.2 KWB Pocket Hole Jigs Product Portfolios and Specifications
 - 13.10.3 KWB Pocket Hole Jigs Sales, Revenue, Price and Gross Margin (2019-2024)
 - 13.10.4 KWB Main Business Overview
 - 13.10.5 KWB Latest Developments
- 13.11 WEN
 - 13.11.1 WEN Company Information
 - 13.11.2 WEN Pocket Hole Jigs Product Portfolios and Specifications
 - 13.11.3 WEN Pocket Hole Jigs Sales, Revenue, Price and Gross Margin (2019-2024)
 - 13.11.4 WEN Main Business Overview
 - 13.11.5 WEN Latest Developments

14 RESEARCH FINDINGS AND CONCLUSION



LIST OFTABLES

- Table 1. Pocket Hole Jigs Annual Sales CAGR by Geographic Region (2019, 2023 &
- 2030) & (\$ millions)
- Table 2. Pocket Hole Jigs Annual Sales CAGR by Country/Region (2019, 2023 & 2030) & (\$ millions)
- Table 3. Major Players of 3/8"
- Table 4. Major Players of 1/2"
- Table 5. Major Players of 3/2"
- Table 6. Global Pocket Hole Jigs Sales by Type (2019-2024) & (K Units)
- Table 7. Global Pocket Hole Jigs Sales Market Share by Type (2019-2024)
- Table 8. Global Pocket Hole Jigs Revenue byType (2019-2024) & (\$ million)
- Table 9. Global Pocket Hole Jigs Revenue Market Share byType (2019-2024)
- Table 10. Global Pocket Hole Jigs Sale Price byType (2019-2024) & (US\$/Unit)
- Table 11. Global Pocket Hole Jigs Sales by Application (2019-2024) & (K Units)
- Table 12. Global Pocket Hole Jigs Sales Market Share by Application (2019-2024)
- Table 13. Global Pocket Hole Jigs Revenue by Application (2019-2024)
- Table 14. Global Pocket Hole Jigs Revenue Market Share by Application (2019-2024)
- Table 15. Global Pocket Hole Jigs Sale Price by Application (2019-2024) & (US\$/Unit)
- Table 16. Global Pocket Hole Jigs Sales by Company (2019-2024) & (K Units)
- Table 17. Global Pocket Hole Jigs Sales Market Share by Company (2019-2024)
- Table 18. Global Pocket Hole Jigs Revenue by Company (2019-2024) (\$ Millions)
- Table 19. Global Pocket Hole Jigs Revenue Market Share by Company (2019-2024)
- Table 20. Global Pocket Hole Jigs Sale Price by Company (2019-2024) & (US\$/Unit)
- Table 21. Key Manufacturers Pocket Hole Jigs Producing Area Distribution and Sales Area
- Table 22. Players Pocket Hole Jigs Products Offered
- Table 23. Pocket Hole Jigs Concentration Ratio (CR3, CR5 and CR10) & (2019-2024)
- Table 24. New Products and Potential Entrants
- Table 25. Mergers & Acquisitions, Expansion
- Table 26. Global Pocket Hole Jigs Sales by Geographic Region (2019-2024) & (K Units)
- Table 27. Global Pocket Hole Jigs Sales Market Share Geographic Region (2019-2024)
- Table 28. Global Pocket Hole Jigs Revenue by Geographic Region (2019-2024) & (\$ millions)
- Table 29. Global Pocket Hole Jigs Revenue Market Share by Geographic Region (2019-2024)
- Table 30. Global Pocket Hole Jigs Sales by Country/Region (2019-2024) & (K Units)
- Table 31. Global Pocket Hole Jigs Sales Market Share by Country/Region (2019-2024)



- Table 32. Global Pocket Hole Jigs Revenue by Country/Region (2019-2024) & (\$ millions)
- Table 33. Global Pocket Hole Jigs Revenue Market Share by Country/Region (2019-2024)
- Table 34. Americas Pocket Hole Jigs Sales by Country (2019-2024) & (K Units)
- Table 35. Americas Pocket Hole Jigs Sales Market Share by Country (2019-2024)
- Table 36. Americas Pocket Hole Jigs Revenue by Country (2019-2024) & (\$ Millions)
- Table 37. Americas Pocket Hole Jigs Revenue Market Share by Country (2019-2024)
- Table 38. Americas Pocket Hole Jigs Sales byType (2019-2024) & (K Units)
- Table 39. Americas Pocket Hole Jigs Sales by Application (2019-2024) & (K Units)
- Table 40. APAC Pocket Hole Jigs Sales by Region (2019-2024) & (K Units)
- Table 41. APAC Pocket Hole Jigs Sales Market Share by Region (2019-2024)
- Table 42. APAC Pocket Hole Jigs Revenue by Region (2019-2024) & (\$ Millions)
- Table 43. APAC Pocket Hole Jigs Revenue Market Share by Region (2019-2024)
- Table 44. APAC Pocket Hole Jigs Sales byType (2019-2024) & (K Units)
- Table 45. APAC Pocket Hole Jigs Sales by Application (2019-2024) & (K Units)
- Table 46. Europe Pocket Hole Jigs Sales by Country (2019-2024) & (K Units)
- Table 47. Europe Pocket Hole Jigs Sales Market Share by Country (2019-2024)
- Table 48. Europe Pocket Hole Jigs Revenue by Country (2019-2024) & (\$ Millions)
- Table 49. Europe Pocket Hole Jigs Revenue Market Share by Country (2019-2024)
- Table 50. Europe Pocket Hole Jigs Sales by Type (2019-2024) & (K Units)
- Table 51. Europe Pocket Hole Jigs Sales by Application (2019-2024) & (K Units)
- Table 52. Middle East & Africa Pocket Hole Jigs Sales by Country (2019-2024) & (K Units)
- Table 53. Middle East & Africa Pocket Hole Jigs Sales Market Share by Country (2019-2024)
- Table 54. Middle East & Africa Pocket Hole Jigs Revenue by Country (2019-2024) & (\$ Millions)
- Table 55. Middle East & Africa Pocket Hole Jigs Revenue Market Share by Country (2019-2024)
- Table 56. Middle East & Africa Pocket Hole Jigs Sales by Type (2019-2024) & (K Units)
- Table 57. Middle East & Africa Pocket Hole Jigs Sales by Application (2019-2024) & (K Units)
- Table 58. Key Market Drivers & Growth Opportunities of Pocket Hole Jigs
- Table 59. Key Market Challenges & Risks of Pocket Hole Jigs
- Table 60. Key IndustryTrends of Pocket Hole Jigs
- Table 61. Pocket Hole Jigs Raw Material
- Table 62. Key Suppliers of Raw Materials
- Table 63. Pocket Hole Jigs Distributors List



- Table 64. Pocket Hole Jigs Customer List
- Table 65. Global Pocket Hole Jigs SalesForecast by Region (2025-2030) & (K Units)
- Table 66. Global Pocket Hole Jigs RevenueForecast by Region (2025-2030) & (\$ millions)
- Table 67. Americas Pocket Hole Jigs SalesForecast by Country (2025-2030) & (K Units)
- Table 68. Americas Pocket Hole Jigs RevenueForecast by Country (2025-2030) & (\$ millions)
- Table 69. APAC Pocket Hole Jigs SalesForecast by Region (2025-2030) & (K Units)
- Table 70. APAC Pocket Hole Jigs RevenueForecast by Region (2025-2030) & (\$ millions)
- Table 71. Europe Pocket Hole Jigs SalesForecast by Country (2025-2030) & (K Units)
- Table 72. Europe Pocket Hole Jigs RevenueForecast by Country (2025-2030) & (\$ millions)
- Table 73. Middle East & Africa Pocket Hole Jigs SalesForecast by Country (2025-2030) & (K Units)
- Table 74. Middle East & Africa Pocket Hole Jigs RevenueForecast by Country (2025-2030) & (\$ millions)
- Table 75. Global Pocket Hole Jigs SalesForecast byType (2025-2030) & (K Units)
- Table 76. Global Pocket Hole Jigs RevenueForecast byType (2025-2030) & (\$ Millions)
- Table 77. Global Pocket Hole Jigs SalesForecast by Application (2025-2030) & (K Units)
- Table 78. Global Pocket Hole Jigs RevenueForecast by Application (2025-2030) & (\$ Millions)
- Table 79. Kreg Basic Information, Pocket Hole Jigs Manufacturing Base, Sales Area and Its Competitors
- Table 80. Kreg Pocket Hole Jigs Product Portfolios and Specifications
- Table 81. Kreg Pocket Hole Jigs Sales (K Units), Revenue (\$ Million), Price (US\$/Unit) and Gross Margin (2019-2024)
- Table 82. Kreg Main Business
- Table 83. Kreg Latest Developments
- Table 84. Massca Basic Information, Pocket Hole Jigs Manufacturing Base, Sales Area and Its Competitors
- Table 85. Massca Pocket Hole Jigs Product Portfolios and Specifications
- Table 86. Massca Pocket Hole Jigs Sales (K Units), Revenue (\$ Million), Price (US\$/Unit) and Gross Margin (2019-2024)
- Table 87. Massca Main Business
- Table 88. Massca Latest Developments
- Table 89. HOWOD Basic Information, Pocket Hole Jigs Manufacturing Base, Sales Area and Its Competitors



Table 90. HOWOD Pocket Hole Jigs Product Portfolios and Specifications

Table 91. HOWOD Pocket Hole Jigs Sales (K Units), Revenue (\$ Million), Price

(US\$/Unit) and Gross Margin (2019-2024)

Table 92. HOWOD Main Business

Table 93. HOWOD Latest Developments

Table 94. Enjoywood Basic Information, Pocket Hole Jigs Manufacturing Base, Sales

Area and Its Competitors

Table 95. Enjoywood Pocket Hole Jigs Product Portfolios and Specifications

Table 96. Enjoywood Pocket Hole Jigs Sales (K Units), Revenue (\$ Million), Price

(US\$/Unit) and Gross Margin (2019-2024)

Table 97. Enjoywood Main Business

Table 98. Enjoywood Latest Developments

Table 99. GeneralTools Basic Information, Pocket Hole Jigs Manufacturing Base, Sales

Area and Its Competitors

Table 100. GeneralTools Pocket Hole Jigs Product Portfolios and Specifications

Table 101. GeneralTools Pocket Hole Jigs Sales (K Units), Revenue (\$ Million), Price

(US\$/Unit) and Gross Margin (2019-2024)

Table 102. GeneralTools Main Business

Table 103. GeneralTools Latest Developments

Table 104. MulWark Basic Information, Pocket Hole Jigs Manufacturing Base, Sales

Area and Its Competitors

Table 105. MulWark Pocket Hole Jigs Product Portfolios and Specifications

Table 106. MulWark Pocket Hole Jigs Sales (K Units), Revenue (\$ Million), Price

(US\$/Unit) and Gross Margin (2019-2024)

Table 107. MulWark Main Business

Table 108. MulWark Latest Developments

Table 109. Milescraft Basic Information, Pocket Hole Jigs Manufacturing Base, Sales

Area and Its Competitors

Table 110. Milescraft Pocket Hole Jigs Product Portfolios and Specifications

Table 111. Milescraft Pocket Hole Jigs Sales (K Units), Revenue (\$ Million), Price

(US\$/Unit) and Gross Margin (2019-2024)

Table 112. Milescraft Main Business

Table 113. Milescraft Latest Developments

Table 114. Trend Basic Information, Pocket Hole Jigs Manufacturing Base, Sales Area

and Its Competitors

Table 115. Trend Pocket Hole Jigs Product Portfolios and Specifications

Table 116. Trend Pocket Hole Jigs Sales (K Units), Revenue (\$ Million), Price (US\$/Unit)

and Gross Margin (2019-2024)

Table 117. Trend Main Business



Table 118. Trend Latest Developments

Table 119. Wolfcraft Basic Information, Pocket Hole Jigs Manufacturing Base, Sales Area and Its Competitors

Table 120. Wolfcraft Pocket Hole Jigs Product Portfolios and Specifications

Table 121. Wolfcraft Pocket Hole Jigs Sales (K Units), Revenue (\$ Million), Price

(US\$/Unit) and Gross Margin (2019-2024)

Table 122. Wolfcraft Main Business

Table 123. Wolfcraft Latest Developments

Table 124. KWB Basic Information, Pocket Hole Jigs Manufacturing Base, Sales Area and Its Competitors

Table 125. KWB Pocket Hole Jigs Product Portfolios and Specifications

Table 126. KWB Pocket Hole Jigs Sales (K Units), Revenue (\$ Million), Price (US\$/Unit) and Gross Margin (2019-2024)

Table 127. KWB Main Business

Table 128. KWB Latest Developments

Table 129. WEN Basic Information, Pocket Hole Jigs Manufacturing Base, Sales Area and Its Competitors

Table 130. WEN Pocket Hole Jigs Product Portfolios and Specifications

Table 131. WEN Pocket Hole Jigs Sales (K Units), Revenue (\$ Million), Price (US\$/Unit) and Gross Margin (2019-2024)

Table 132. WEN Main Business

Table 133. WEN Latest Developments

LIST OFFIGURES

Figure 1. Picture of Pocket Hole Jigs

Figure 2. Pocket Hole Jigs Report Years Considered

Figure 3. Research Objectives

Figure 4. Research Methodology

Figure 5. Research Process and Data Source

Figure 6. Global Pocket Hole Jigs Sales Growth Rate 2019-2030 (K Units)

Figure 7. Global Pocket Hole Jigs Revenue Growth Rate 2019-2030 (\$ Millions)

Figure 8. Pocket Hole Jigs Sales by Region (2019, 2023 & 2030) & (\$ Millions)

Figure 9. Product Picture of 3/8"

Figure 10. Product Picture of 1/2"

Figure 11. Product Picture of 3/2"

Figure 12. Global Pocket Hole Jigs Sales Market Share by Type in 2023

Figure 13. Global Pocket Hole Jigs Revenue Market Share by Type (2019-2024)

Figure 14. Pocket Hole Jigs Consumed in Online Sales



- Figure 15. Global Pocket Hole Jigs Market: Online Sales (2019-2024) & (K Units)
- Figure 16. Pocket Hole Jigs Consumed in Offline Sales
- Figure 17. Global Pocket Hole Jigs Market: Offline Sales (2019-2024) & (K Units)
- Figure 18. Global Pocket Hole Jigs Sales Market Share by Application (2023)
- Figure 19. Global Pocket Hole Jigs Revenue Market Share by Application in 2023
- Figure 20. Pocket Hole Jigs Sales Market by Company in 2023 (K Units)
- Figure 21. Global Pocket Hole Jigs Sales Market Share by Company in 2023
- Figure 22. Pocket Hole Jigs Revenue Market by Company in 2023 (\$ Million)
- Figure 23. Global Pocket Hole Jigs Revenue Market Share by Company in 2023
- Figure 24. Global Pocket Hole Jigs Sales Market Share by Geographic Region (2019-2024)
- Figure 25. Global Pocket Hole Jigs Revenue Market Share by Geographic Region in 2023
- Figure 26. Americas Pocket Hole Jigs Sales 2019-2024 (K Units)
- Figure 27. Americas Pocket Hole Jigs Revenue 2019-2024 (\$ Millions)
- Figure 28. APAC Pocket Hole Jigs Sales 2019-2024 (K Units)
- Figure 29. APAC Pocket Hole Jigs Revenue 2019-2024 (\$ Millions)
- Figure 30. Europe Pocket Hole Jigs Sales 2019-2024 (K Units)
- Figure 31. Europe Pocket Hole Jigs Revenue 2019-2024 (\$ Millions)
- Figure 32. Middle East & Africa Pocket Hole Jigs Sales 2019-2024 (K Units)
- Figure 33. Middle East & Africa Pocket Hole Jigs Revenue 2019-2024 (\$ Millions)
- Figure 34. Americas Pocket Hole Jigs Sales Market Share by Country in 2023
- Figure 35. Americas Pocket Hole Jigs Revenue Market Share by Country in 2023
- Figure 36. Americas Pocket Hole Jigs Sales Market Share by Type (2019-2024)
- Figure 37. Americas Pocket Hole Jigs Sales Market Share by Application (2019-2024)
- Figure 38. United States Pocket Hole Jigs Revenue Growth 2019-2024 (\$ Millions)
- Figure 39. Canada Pocket Hole Jigs Revenue Growth 2019-2024 (\$ Millions)
- Figure 40. Mexico Pocket Hole Jigs Revenue Growth 2019-2024 (\$ Millions)
- Figure 41. Brazil Pocket Hole Jigs Revenue Growth 2019-2024 (\$ Millions)
- Figure 42. APAC Pocket Hole Jigs Sales Market Share by Region in 2023
- Figure 43. APAC Pocket Hole Jigs Revenue Market Share by Regions in 2023
- Figure 44. APAC Pocket Hole Jigs Sales Market Share byType (2019-2024)
- Figure 45. APAC Pocket Hole Jigs Sales Market Share by Application (2019-2024)
- Figure 46. China Pocket Hole Jigs Revenue Growth 2019-2024 (\$ Millions)
- Figure 47. Japan Pocket Hole Jigs Revenue Growth 2019-2024 (\$ Millions)
- Figure 48. South Korea Pocket Hole Jigs Revenue Growth 2019-2024 (\$ Millions)
- Figure 49. Southeast Asia Pocket Hole Jigs Revenue Growth 2019-2024 (\$ Millions)
- Figure 50. India Pocket Hole Jigs Revenue Growth 2019-2024 (\$ Millions)
- Figure 51. Australia Pocket Hole Jigs Revenue Growth 2019-2024 (\$ Millions)



- Figure 52. ChinaTaiwan Pocket Hole Jigs Revenue Growth 2019-2024 (\$ Millions)
- Figure 53. Europe Pocket Hole Jigs Sales Market Share by Country in 2023
- Figure 54. Europe Pocket Hole Jigs Revenue Market Share by Country in 2023
- Figure 55. Europe Pocket Hole Jigs Sales Market Share byType (2019-2024)
- Figure 56. Europe Pocket Hole Jigs Sales Market Share by Application (2019-2024)
- Figure 57. Germany Pocket Hole Jigs Revenue Growth 2019-2024 (\$ Millions)
- Figure 58.France Pocket Hole Jigs Revenue Growth 2019-2024 (\$ Millions)
- Figure 59. UK Pocket Hole Jigs Revenue Growth 2019-2024 (\$ Millions)
- Figure 60. Italy Pocket Hole Jigs Revenue Growth 2019-2024 (\$ Millions)
- Figure 61. Russia Pocket Hole Jigs Revenue Growth 2019-2024 (\$ Millions)
- Figure 62. Middle East & Africa Pocket Hole Jigs Sales Market Share by Country in 2023
- Figure 63. Middle East & Africa Pocket Hole Jigs Revenue Market Share by Country in 2023
- Figure 64. Middle East & Africa Pocket Hole Jigs Sales Market Share byType (2019-2024)
- Figure 65. Middle East & Africa Pocket Hole Jigs Sales Market Share by Application (2019-2024)
- Figure 66. Egypt Pocket Hole Jigs Revenue Growth 2019-2024 (\$ Millions)
- Figure 67. South Africa Pocket Hole Jigs Revenue Growth 2019-2024 (\$ Millions)
- Figure 68. Israel Pocket Hole Jigs Revenue Growth 2019-2024 (\$ Millions)
- Figure 69. Turkey Pocket Hole Jigs Revenue Growth 2019-2024 (\$ Millions)
- Figure 70. GCC Country Pocket Hole Jigs Revenue Growth 2019-2024 (\$ Millions)
- Figure 71. Manufacturing Cost Structure Analysis of Pocket Hole Jigs in 2023
- Figure 72. Manufacturing Process Analysis of Pocket Hole Jigs
- Figure 73. Industry Chain Structure of Pocket Hole Jigs
- Figure 74. Channels of Distribution
- Figure 75. Global Pocket Hole Jigs Sales MarketForecast by Region (2025-2030)
- Figure 76. Global Pocket Hole Jigs Revenue Market ShareForecast by Region (2025-2030)
- Figure 77. Global Pocket Hole Jigs Sales Market ShareForecast byType (2025-2030)
- Figure 78. Global Pocket Hole Jigs Revenue Market ShareForecast byType (2025-2030)
- Figure 79. Global Pocket Hole Jigs Sales Market ShareForecast by Application (2025-2030)
- Figure 80. Global Pocket Hole Jigs Revenue Market ShareForecast by Application (2025-2030)



I would like to order

Product name: Global Pocket Hole Jigs Market Growth 2024-2030

Product link: https://marketpublishers.com/r/GA3B40B6BA08EN.html

Price: US\$ 3,660.00 (Single User License / Electronic Delivery)

If you want to order Corporate License or Hard Copy, please, contact our Customer

Service:

info@marketpublishers.com

Payment

First name: Last name:

To pay by Credit Card (Visa, MasterCard, American Express, PayPal), please, click button on product page https://marketpublishers.com/r/GA3B40B6BA08EN.html

To pay by Wire Transfer, please, fill in your contact details in the form below:

Email:	
Company:	
Address:	
City:	
Zip code:	
Country:	
Tel:	
Fax:	
Your message:	
	**All fields are required
	Custumer signature

Please, note that by ordering from marketpublishers.com you are agreeing to our Terms & Conditions at https://marketpublishers.com/docs/terms.html

To place an order via fax simply print this form, fill in the information below and fax the completed form to +44 20 7900 3970