

Global Pneumatic Staplers Market Growth 2024-2030

https://marketpublishers.com/r/G66CA77ADD52EN.html

Date: June 2024

Pages: 121

Price: US\$ 3,660.00 (Single User License)

ID: G66CA77ADD52EN

Abstracts

The report requires updating with new data and is sent in 48 hours after order is placed.

According to our LPI (LP Information) latest study, the global Pneumatic Staplers market size was valued at US\$ million in 2023. With growing demand in downstream market, the Pneumatic Staplers is forecast to a readjusted size of US\$ million by 2030 with a CAGR of % during review period.

The research report highlights the growth potential of the global Pneumatic Staplers market. Pneumatic Staplers are expected to show stable growth in the future market. However, product differentiation, reducing costs, and supply chain optimization remain crucial for the widespread adoption of Pneumatic Staplers. Market players need to invest in research and development, forge strategic partnerships, and align their offerings with evolving consumer preferences to capitalize on the immense opportunities presented by the Pneumatic Staplers market.

A pneumatic stapler is a tool that is often used in the construction industry and to install hardwood and engineered flooring underlayment. It looks like a gun and has a trigger and a cartridge for staples.

Key Features:

The report on Pneumatic Staplers market reflects various aspects and provide valuable insights into the industry.

Market Size and Growth: The research report provide an overview of the current size and growth of the Pneumatic Staplers market. It may include historical data, market segmentation by Type (e.g., Handheld Pneumatic Staplers, Desktop Pneumatic Staplers), and regional breakdowns.



Market Drivers and Challenges: The report can identify and analyse the factors driving the growth of the Pneumatic Staplers market, such as government regulations, environmental concerns, technological advancements, and changing consumer preferences. It can also highlight the challenges faced by the industry, including infrastructure limitations, range anxiety, and high upfront costs.

Competitive Landscape: The research report provides analysis of the competitive landscape within the Pneumatic Staplers market. It includes profiles of key players, their market share, strategies, and product offerings. The report can also highlight emerging players and their potential impact on the market.

Technological Developments: The research report can delve into the latest technological developments in the Pneumatic Staplers industry. This include advancements in Pneumatic Staplers technology, Pneumatic Staplers new entrants, Pneumatic Staplers new investment, and other innovations that are shaping the future of Pneumatic Staplers.

Downstream Procumbent Preference: The report can shed light on customer procumbent behaviour and adoption trends in the Pneumatic Staplers market. It includes factors influencing customer ' purchasing decisions, preferences for Pneumatic Staplers product.

Government Policies and Incentives: The research report analyse the impact of government policies and incentives on the Pneumatic Staplers market. This may include an assessment of regulatory frameworks, subsidies, tax incentives, and other measures aimed at promoting Pneumatic Staplers market. The report also evaluates the effectiveness of these policies in driving market growth.

Environmental Impact and Sustainability: The research report assess the environmental impact and sustainability aspects of the Pneumatic Staplers market.

Market Forecasts and Future Outlook: Based on the analysis conducted, the research report provide market forecasts and outlook for the Pneumatic Staplers industry. This includes projections of market size, growth rates, regional trends, and predictions on technological advancements and policy developments.

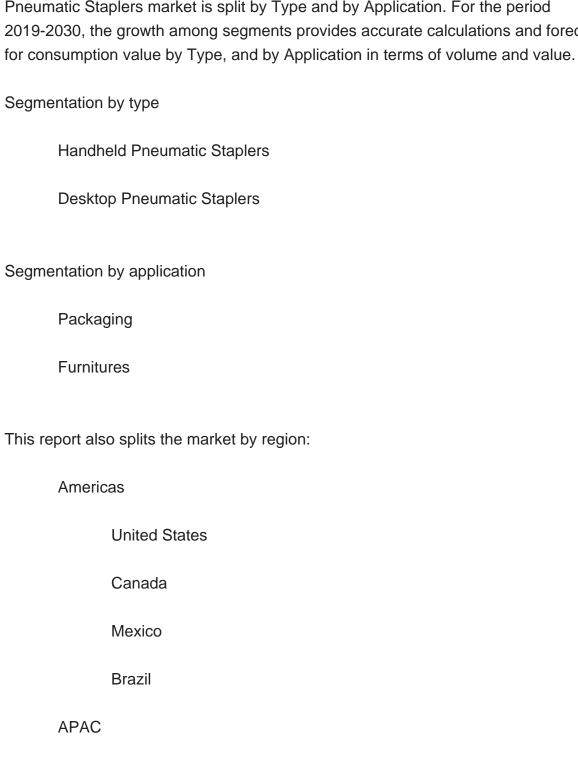
Recommendations and Opportunities: The report conclude with recommendations for industry stakeholders, policymakers, and investors. It highlights potential opportunities



for market players to capitalize on emerging trends, overcome challenges, and contribute to the growth and development of the Pneumatic Staplers market.

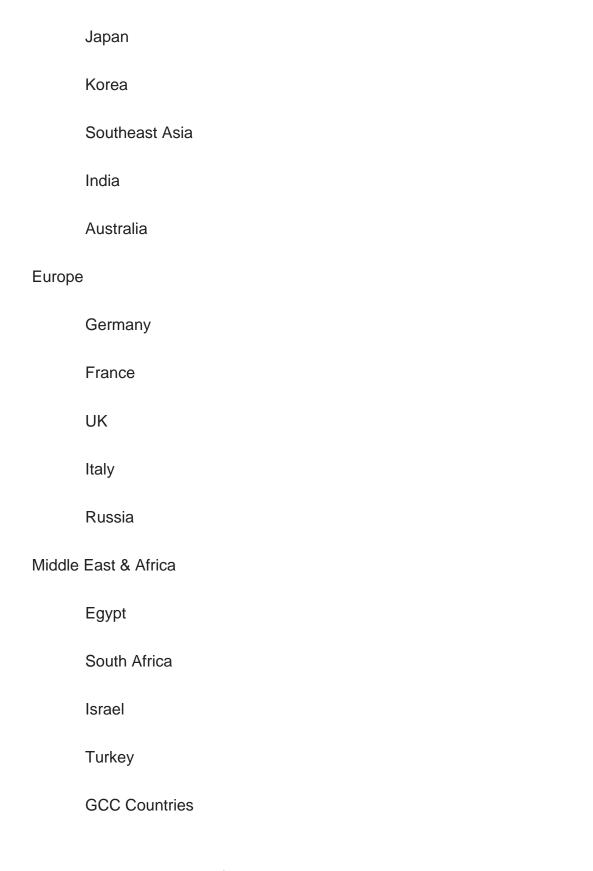
Market Segmentation:

Pneumatic Staplers market is split by Type and by Application. For the period 2019-2030, the growth among segments provides accurate calculations and forecasts



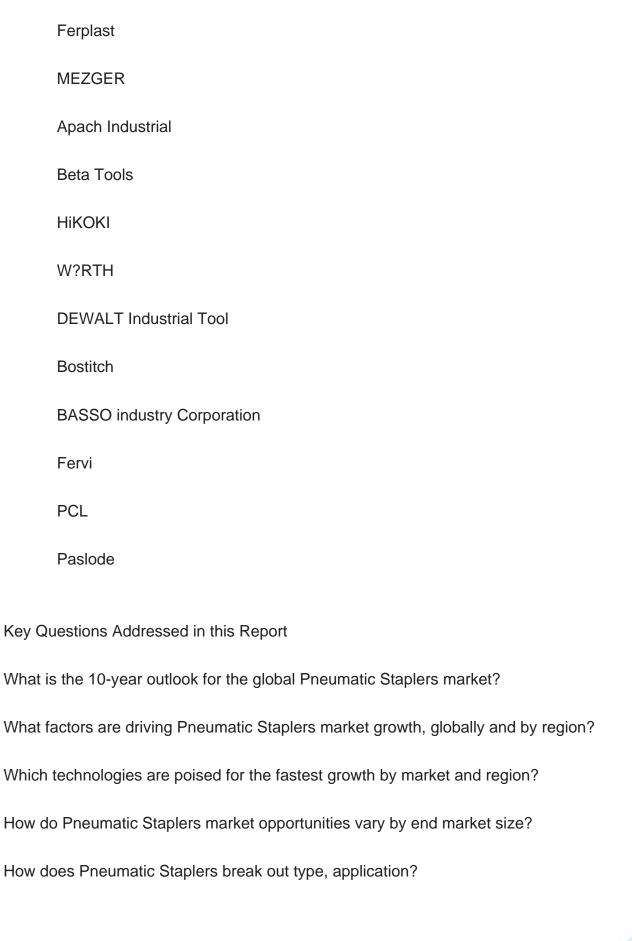
China





The below companies that are profiled have been selected based on inputs gathered from primary experts and analyzing the company's coverage, product portfolio, its market penetration.







Contents

1 SCOPE OF THE REPORT

- 1.1 Market Introduction
- 1.2 Years Considered
- 1.3 Research Objectives
- 1.4 Market Research Methodology
- 1.5 Research Process and Data Source
- 1.6 Economic Indicators
- 1.7 Currency Considered
- 1.8 Market Estimation Caveats

2 EXECUTIVE SUMMARY

- 2.1 World Market Overview
 - 2.1.1 Global Pneumatic Staplers Annual Sales 2019-2030
- 2.1.2 World Current & Future Analysis for Pneumatic Staplers by Geographic Region, 2019, 2023 & 2030
- 2.1.3 World Current & Future Analysis for Pneumatic Staplers by Country/Region, 2019, 2023 & 2030
- 2.2 Pneumatic Staplers Segment by Type
 - 2.2.1 Handheld Pneumatic Staplers
 - 2.2.2 Desktop Pneumatic Staplers
- 2.3 Pneumatic Staplers Sales by Type
 - 2.3.1 Global Pneumatic Staplers Sales Market Share by Type (2019-2024)
 - 2.3.2 Global Pneumatic Staplers Revenue and Market Share by Type (2019-2024)
 - 2.3.3 Global Pneumatic Staplers Sale Price by Type (2019-2024)
- 2.4 Pneumatic Staplers Segment by Application
 - 2.4.1 Packaging
 - 2.4.2 Furnitures
- 2.5 Pneumatic Staplers Sales by Application
 - 2.5.1 Global Pneumatic Staplers Sale Market Share by Application (2019-2024)
- 2.5.2 Global Pneumatic Staplers Revenue and Market Share by Application (2019-2024)
 - 2.5.3 Global Pneumatic Staplers Sale Price by Application (2019-2024)

3 GLOBAL PNEUMATIC STAPLERS BY COMPANY



- 3.1 Global Pneumatic Staplers Breakdown Data by Company
 - 3.1.1 Global Pneumatic Staplers Annual Sales by Company (2019-2024)
 - 3.1.2 Global Pneumatic Staplers Sales Market Share by Company (2019-2024)
- 3.2 Global Pneumatic Staplers Annual Revenue by Company (2019-2024)
- 3.2.1 Global Pneumatic Staplers Revenue by Company (2019-2024)
- 3.2.2 Global Pneumatic Staplers Revenue Market Share by Company (2019-2024)
- 3.3 Global Pneumatic Staplers Sale Price by Company
- 3.4 Key Manufacturers Pneumatic Staplers Producing Area Distribution, Sales Area, Product Type
 - 3.4.1 Key Manufacturers Pneumatic Staplers Product Location Distribution
 - 3.4.2 Players Pneumatic Staplers Products Offered
- 3.5 Market Concentration Rate Analysis
 - 3.5.1 Competition Landscape Analysis
 - 3.5.2 Concentration Ratio (CR3, CR5 and CR10) & (2019-2024)
- 3.6 New Products and Potential Entrants
- 3.7 Mergers & Acquisitions, Expansion

4 WORLD HISTORIC REVIEW FOR PNEUMATIC STAPLERS BY GEOGRAPHIC REGION

- 4.1 World Historic Pneumatic Staplers Market Size by Geographic Region (2019-2024)
- 4.1.1 Global Pneumatic Staplers Annual Sales by Geographic Region (2019-2024)
- 4.1.2 Global Pneumatic Staplers Annual Revenue by Geographic Region (2019-2024)
- 4.2 World Historic Pneumatic Staplers Market Size by Country/Region (2019-2024)
 - 4.2.1 Global Pneumatic Staplers Annual Sales by Country/Region (2019-2024)
 - 4.2.2 Global Pneumatic Staplers Annual Revenue by Country/Region (2019-2024)
- 4.3 Americas Pneumatic Staplers Sales Growth
- 4.4 APAC Pneumatic Staplers Sales Growth
- 4.5 Europe Pneumatic Staplers Sales Growth
- 4.6 Middle East & Africa Pneumatic Staplers Sales Growth

5 AMERICAS

- 5.1 Americas Pneumatic Staplers Sales by Country
 - 5.1.1 Americas Pneumatic Staplers Sales by Country (2019-2024)
 - 5.1.2 Americas Pneumatic Staplers Revenue by Country (2019-2024)
- 5.2 Americas Pneumatic Staplers Sales by Type
- 5.3 Americas Pneumatic Staplers Sales by Application
- 5.4 United States



- 5.5 Canada
- 5.6 Mexico
- 5.7 Brazil

6 APAC

- 6.1 APAC Pneumatic Staplers Sales by Region
 - 6.1.1 APAC Pneumatic Staplers Sales by Region (2019-2024)
 - 6.1.2 APAC Pneumatic Staplers Revenue by Region (2019-2024)
- 6.2 APAC Pneumatic Staplers Sales by Type
- 6.3 APAC Pneumatic Staplers Sales by Application
- 6.4 China
- 6.5 Japan
- 6.6 South Korea
- 6.7 Southeast Asia
- 6.8 India
- 6.9 Australia
- 6.10 China Taiwan

7 EUROPE

- 7.1 Europe Pneumatic Staplers by Country
 - 7.1.1 Europe Pneumatic Staplers Sales by Country (2019-2024)
- 7.1.2 Europe Pneumatic Staplers Revenue by Country (2019-2024)
- 7.2 Europe Pneumatic Staplers Sales by Type
- 7.3 Europe Pneumatic Staplers Sales by Application
- 7.4 Germany
- 7.5 France
- 7.6 UK
- 7.7 Italy
- 7.8 Russia

8 MIDDLE EAST & AFRICA

- 8.1 Middle East & Africa Pneumatic Staplers by Country
 - 8.1.1 Middle East & Africa Pneumatic Staplers Sales by Country (2019-2024)
 - 8.1.2 Middle East & Africa Pneumatic Staplers Revenue by Country (2019-2024)
- 8.2 Middle East & Africa Pneumatic Staplers Sales by Type
- 8.3 Middle East & Africa Pneumatic Staplers Sales by Application



- 8.4 Egypt
- 8.5 South Africa
- 8.6 Israel
- 8.7 Turkey
- 8.8 GCC Countries

9 MARKET DRIVERS, CHALLENGES AND TRENDS

- 9.1 Market Drivers & Growth Opportunities
- 9.2 Market Challenges & Risks
- 9.3 Industry Trends

10 MANUFACTURING COST STRUCTURE ANALYSIS

- 10.1 Raw Material and Suppliers
- 10.2 Manufacturing Cost Structure Analysis of Pneumatic Staplers
- 10.3 Manufacturing Process Analysis of Pneumatic Staplers
- 10.4 Industry Chain Structure of Pneumatic Staplers

11 MARKETING, DISTRIBUTORS AND CUSTOMER

- 11.1 Sales Channel
 - 11.1.1 Direct Channels
 - 11.1.2 Indirect Channels
- 11.2 Pneumatic Staplers Distributors
- 11.3 Pneumatic Staplers Customer

12 WORLD FORECAST REVIEW FOR PNEUMATIC STAPLERS BY GEOGRAPHIC REGION

- 12.1 Global Pneumatic Staplers Market Size Forecast by Region
 - 12.1.1 Global Pneumatic Staplers Forecast by Region (2025-2030)
- 12.1.2 Global Pneumatic Staplers Annual Revenue Forecast by Region (2025-2030)
- 12.2 Americas Forecast by Country
- 12.3 APAC Forecast by Region
- 12.4 Europe Forecast by Country
- 12.5 Middle East & Africa Forecast by Country
- 12.6 Global Pneumatic Staplers Forecast by Type
- 12.7 Global Pneumatic Staplers Forecast by Application



13 KEY PLAYERS ANALYSIS

1	3.	1	F	er	pΙ	a	st
---	----	---	---	----	----	---	----

- 13.1.1 Ferplast Company Information
- 13.1.2 Ferplast Pneumatic Staplers Product Portfolios and Specifications
- 13.1.3 Ferplast Pneumatic Staplers Sales, Revenue, Price and Gross Margin (2019-2024)
 - 13.1.4 Ferplast Main Business Overview
 - 13.1.5 Ferplast Latest Developments

13.2 MEZGER

- 13.2.1 MEZGER Company Information
- 13.2.2 MEZGER Pneumatic Staplers Product Portfolios and Specifications
- 13.2.3 MEZGER Pneumatic Staplers Sales, Revenue, Price and Gross Margin (2019-2024)
 - 13.2.4 MEZGER Main Business Overview
 - 13.2.5 MEZGER Latest Developments

13.3 Apach Industrial

- 13.3.1 Apach Industrial Company Information
- 13.3.2 Apach Industrial Pneumatic Staplers Product Portfolios and Specifications
- 13.3.3 Apach Industrial Pneumatic Staplers Sales, Revenue, Price and Gross Margin (2019-2024)
 - 13.3.4 Apach Industrial Main Business Overview
 - 13.3.5 Apach Industrial Latest Developments

13.4 Beta Tools

- 13.4.1 Beta Tools Company Information
- 13.4.2 Beta Tools Pneumatic Staplers Product Portfolios and Specifications
- 13.4.3 Beta Tools Pneumatic Staplers Sales, Revenue, Price and Gross Margin (2019-2024)
 - 13.4.4 Beta Tools Main Business Overview
 - 13.4.5 Beta Tools Latest Developments

13.5 HiKOKI

- 13.5.1 HiKOKI Company Information
- 13.5.2 HiKOKI Pneumatic Staplers Product Portfolios and Specifications
- 13.5.3 HiKOKI Pneumatic Staplers Sales, Revenue, Price and Gross Margin (2019-2024)
 - 13.5.4 HiKOKI Main Business Overview
 - 13.5.5 HiKOKI Latest Developments
- 13.6 W?RTH



- 13.6.1 W?RTH Company Information
- 13.6.2 W?RTH Pneumatic Staplers Product Portfolios and Specifications
- 13.6.3 W?RTH Pneumatic Staplers Sales, Revenue, Price and Gross Margin (2019-2024)
 - 13.6.4 W?RTH Main Business Overview
 - 13.6.5 W?RTH Latest Developments
- 13.7 DEWALT Industrial Tool
 - 13.7.1 DEWALT Industrial Tool Company Information
- 13.7.2 DEWALT Industrial Tool Pneumatic Staplers Product Portfolios and Specifications
- 13.7.3 DEWALT Industrial Tool Pneumatic Staplers Sales, Revenue, Price and Gross Margin (2019-2024)
 - 13.7.4 DEWALT Industrial Tool Main Business Overview
 - 13.7.5 DEWALT Industrial Tool Latest Developments
- 13.8 Bostitch
 - 13.8.1 Bostitch Company Information
 - 13.8.2 Bostitch Pneumatic Staplers Product Portfolios and Specifications
- 13.8.3 Bostitch Pneumatic Staplers Sales, Revenue, Price and Gross Margin (2019-2024)
 - 13.8.4 Bostitch Main Business Overview
 - 13.8.5 Bostitch Latest Developments
- 13.9 BASSO industry Corporation
 - 13.9.1 BASSO industry Corporation Company Information
- 13.9.2 BASSO industry Corporation Pneumatic Staplers Product Portfolios and Specifications
- 13.9.3 BASSO industry Corporation Pneumatic Staplers Sales, Revenue, Price and Gross Margin (2019-2024)
 - 13.9.4 BASSO industry Corporation Main Business Overview
 - 13.9.5 BASSO industry Corporation Latest Developments
- 13.10 Fervi
 - 13.10.1 Fervi Company Information
 - 13.10.2 Fervi Pneumatic Staplers Product Portfolios and Specifications
- 13.10.3 Fervi Pneumatic Staplers Sales, Revenue, Price and Gross Margin (2019-2024)
 - 13.10.4 Fervi Main Business Overview
 - 13.10.5 Fervi Latest Developments
- 13.11 PCL
 - 13.11.1 PCL Company Information
- 13.11.2 PCL Pneumatic Staplers Product Portfolios and Specifications



- 13.11.3 PCL Pneumatic Staplers Sales, Revenue, Price and Gross Margin (2019-2024)
 - 13.11.4 PCL Main Business Overview
 - 13.11.5 PCL Latest Developments
- 13.12 Paslode
 - 13.12.1 Paslode Company Information
 - 13.12.2 Paslode Pneumatic Staplers Product Portfolios and Specifications
- 13.12.3 Paslode Pneumatic Staplers Sales, Revenue, Price and Gross Margin (2019-2024)
 - 13.12.4 Paslode Main Business Overview
 - 13.12.5 Paslode Latest Developments

14 RESEARCH FINDINGS AND CONCLUSION



List Of Tables

LIST OF TABLES

- Table 1. Pneumatic Staplers Annual Sales CAGR by Geographic Region (2019, 2023 &
- 2030) & (\$ millions)
- Table 2. Pneumatic Staplers Annual Sales CAGR by Country/Region (2019, 2023 &
- 2030) & (\$ millions)
- Table 3. Major Players of Handheld Pneumatic Staplers
- Table 4. Major Players of Desktop Pneumatic Staplers
- Table 5. Global Pneumatic Staplers Sales by Type (2019-2024) & (K Units)
- Table 6. Global Pneumatic Staplers Sales Market Share by Type (2019-2024)
- Table 7. Global Pneumatic Staplers Revenue by Type (2019-2024) & (\$ million)
- Table 8. Global Pneumatic Staplers Revenue Market Share by Type (2019-2024)
- Table 9. Global Pneumatic Staplers Sale Price by Type (2019-2024) & (USD/Unit)
- Table 10. Global Pneumatic Staplers Sales by Application (2019-2024) & (K Units)
- Table 11. Global Pneumatic Staplers Sales Market Share by Application (2019-2024)
- Table 12. Global Pneumatic Staplers Revenue by Application (2019-2024)
- Table 13. Global Pneumatic Staplers Revenue Market Share by Application (2019-2024)
- Table 14. Global Pneumatic Staplers Sale Price by Application (2019-2024) & (USD/Unit)
- Table 15. Global Pneumatic Staplers Sales by Company (2019-2024) & (K Units)
- Table 16. Global Pneumatic Staplers Sales Market Share by Company (2019-2024)
- Table 17. Global Pneumatic Staplers Revenue by Company (2019-2024) (\$ Millions)
- Table 18. Global Pneumatic Staplers Revenue Market Share by Company (2019-2024)
- Table 19. Global Pneumatic Staplers Sale Price by Company (2019-2024) & (USD/Unit)
- Table 20. Key Manufacturers Pneumatic Staplers Producing Area Distribution and Sales Area
- Table 21. Players Pneumatic Staplers Products Offered
- Table 22. Pneumatic Staplers Concentration Ratio (CR3, CR5 and CR10) & (2019-2024)
- Table 23. New Products and Potential Entrants
- Table 24. Mergers & Acquisitions, Expansion
- Table 25. Global Pneumatic Staplers Sales by Geographic Region (2019-2024) & (K Units)
- Table 26. Global Pneumatic Staplers Sales Market Share Geographic Region (2019-2024)
- Table 27. Global Pneumatic Staplers Revenue by Geographic Region (2019-2024) & (\$



millions)

- Table 28. Global Pneumatic Staplers Revenue Market Share by Geographic Region (2019-2024)
- Table 29. Global Pneumatic Staplers Sales by Country/Region (2019-2024) & (K Units)
- Table 30. Global Pneumatic Staplers Sales Market Share by Country/Region (2019-2024)
- Table 31. Global Pneumatic Staplers Revenue by Country/Region (2019-2024) & (\$ millions)
- Table 32. Global Pneumatic Staplers Revenue Market Share by Country/Region (2019-2024)
- Table 33. Americas Pneumatic Staplers Sales by Country (2019-2024) & (K Units)
- Table 34. Americas Pneumatic Staplers Sales Market Share by Country (2019-2024)
- Table 35. Americas Pneumatic Staplers Revenue by Country (2019-2024) & (\$ Millions)
- Table 36. Americas Pneumatic Staplers Revenue Market Share by Country (2019-2024)
- Table 37. Americas Pneumatic Staplers Sales by Type (2019-2024) & (K Units)
- Table 38. Americas Pneumatic Staplers Sales by Application (2019-2024) & (K Units)
- Table 39. APAC Pneumatic Staplers Sales by Region (2019-2024) & (K Units)
- Table 40. APAC Pneumatic Staplers Sales Market Share by Region (2019-2024)
- Table 41. APAC Pneumatic Staplers Revenue by Region (2019-2024) & (\$ Millions)
- Table 42. APAC Pneumatic Staplers Revenue Market Share by Region (2019-2024)
- Table 43. APAC Pneumatic Staplers Sales by Type (2019-2024) & (K Units)
- Table 44. APAC Pneumatic Staplers Sales by Application (2019-2024) & (K Units)
- Table 45. Europe Pneumatic Staplers Sales by Country (2019-2024) & (K Units)
- Table 46. Europe Pneumatic Staplers Sales Market Share by Country (2019-2024)
- Table 47. Europe Pneumatic Staplers Revenue by Country (2019-2024) & (\$ Millions)
- Table 48. Europe Pneumatic Staplers Revenue Market Share by Country (2019-2024)
- Table 49. Europe Pneumatic Staplers Sales by Type (2019-2024) & (K Units)
- Table 50. Europe Pneumatic Staplers Sales by Application (2019-2024) & (K Units)
- Table 51. Middle East & Africa Pneumatic Staplers Sales by Country (2019-2024) & (K Units)
- Table 52. Middle East & Africa Pneumatic Staplers Sales Market Share by Country (2019-2024)
- Table 53. Middle East & Africa Pneumatic Staplers Revenue by Country (2019-2024) & (\$ Millions)
- Table 54. Middle East & Africa Pneumatic Staplers Revenue Market Share by Country (2019-2024)
- Table 55. Middle East & Africa Pneumatic Staplers Sales by Type (2019-2024) & (K Units)
- Table 56. Middle East & Africa Pneumatic Staplers Sales by Application (2019-2024) &



(K Units)

- Table 57. Key Market Drivers & Growth Opportunities of Pneumatic Staplers
- Table 58. Key Market Challenges & Risks of Pneumatic Staplers
- Table 59. Key Industry Trends of Pneumatic Staplers
- Table 60. Pneumatic Staplers Raw Material
- Table 61. Key Suppliers of Raw Materials
- Table 62. Pneumatic Staplers Distributors List
- Table 63. Pneumatic Staplers Customer List
- Table 64. Global Pneumatic Staplers Sales Forecast by Region (2025-2030) & (K Units)
- Table 65. Global Pneumatic Staplers Revenue Forecast by Region (2025-2030) & (\$ millions)
- Table 66. Americas Pneumatic Staplers Sales Forecast by Country (2025-2030) & (K Units)
- Table 67. Americas Pneumatic Staplers Revenue Forecast by Country (2025-2030) & (\$ millions)
- Table 68. APAC Pneumatic Staplers Sales Forecast by Region (2025-2030) & (K Units)
- Table 69. APAC Pneumatic Staplers Revenue Forecast by Region (2025-2030) & (\$ millions)
- Table 70. Europe Pneumatic Staplers Sales Forecast by Country (2025-2030) & (K Units)
- Table 71. Europe Pneumatic Staplers Revenue Forecast by Country (2025-2030) & (\$ millions)
- Table 72. Middle East & Africa Pneumatic Staplers Sales Forecast by Country (2025-2030) & (K Units)
- Table 73. Middle East & Africa Pneumatic Staplers Revenue Forecast by Country (2025-2030) & (\$ millions)
- Table 74. Global Pneumatic Staplers Sales Forecast by Type (2025-2030) & (K Units)
- Table 75. Global Pneumatic Staplers Revenue Forecast by Type (2025-2030) & (\$ Millions)
- Table 76. Global Pneumatic Staplers Sales Forecast by Application (2025-2030) & (K Units)
- Table 77. Global Pneumatic Staplers Revenue Forecast by Application (2025-2030) & (\$ Millions)
- Table 78. Ferplast Basic Information, Pneumatic Staplers Manufacturing Base, Sales Area and Its Competitors
- Table 79. Ferplast Pneumatic Staplers Product Portfolios and Specifications
- Table 80. Ferplast Pneumatic Staplers Sales (K Units), Revenue (\$ Million), Price (USD/Unit) and Gross Margin (2019-2024)
- Table 81. Ferplast Main Business



Table 82. Ferplast Latest Developments

Table 83. MEZGER Basic Information, Pneumatic Staplers Manufacturing Base, Sales Area and Its Competitors

Table 84. MEZGER Pneumatic Staplers Product Portfolios and Specifications

Table 85. MEZGER Pneumatic Staplers Sales (K Units), Revenue (\$ Million), Price (USD/Unit) and Gross Margin (2019-2024)

Table 86. MEZGER Main Business

Table 87. MEZGER Latest Developments

Table 88. Apach Industrial Basic Information, Pneumatic Staplers Manufacturing Base, Sales Area and Its Competitors

Table 89. Apach Industrial Pneumatic Staplers Product Portfolios and Specifications

Table 90. Apach Industrial Pneumatic Staplers Sales (K Units), Revenue (\$ Million),

Price (USD/Unit) and Gross Margin (2019-2024)

Table 91. Apach Industrial Main Business

Table 92. Apach Industrial Latest Developments

Table 93. Beta Tools Basic Information, Pneumatic Staplers Manufacturing Base, Sales Area and Its Competitors

Table 94. Beta Tools Pneumatic Staplers Product Portfolios and Specifications

Table 95. Beta Tools Pneumatic Staplers Sales (K Units), Revenue (\$ Million), Price (USD/Unit) and Gross Margin (2019-2024)

Table 96. Beta Tools Main Business

Table 97. Beta Tools Latest Developments

Table 98. HiKOKI Basic Information, Pneumatic Staplers Manufacturing Base, Sales Area and Its Competitors

Table 99. HiKOKI Pneumatic Staplers Product Portfolios and Specifications

Table 100. HiKOKI Pneumatic Staplers Sales (K Units), Revenue (\$ Million), Price (USD/Unit) and Gross Margin (2019-2024)

Table 101. HiKOKI Main Business

Table 102. HiKOKI Latest Developments

Table 103. W?RTH Basic Information, Pneumatic Staplers Manufacturing Base, Sales Area and Its Competitors

Table 104. W?RTH Pneumatic Staplers Product Portfolios and Specifications

Table 105. W?RTH Pneumatic Staplers Sales (K Units), Revenue (\$ Million), Price (USD/Unit) and Gross Margin (2019-2024)

Table 106. W?RTH Main Business

Table 107. W?RTH Latest Developments

Table 108. DEWALT Industrial Tool Basic Information, Pneumatic Staplers

Manufacturing Base, Sales Area and Its Competitors

Table 109. DEWALT Industrial Tool Pneumatic Staplers Product Portfolios and



Specifications

Table 110. DEWALT Industrial Tool Pneumatic Staplers Sales (K Units), Revenue (\$

Million), Price (USD/Unit) and Gross Margin (2019-2024)

Table 111. DEWALT Industrial Tool Main Business

Table 112. DEWALT Industrial Tool Latest Developments

Table 113. Bostitch Basic Information, Pneumatic Staplers Manufacturing Base, Sales Area and Its Competitors

Table 114. Bostitch Pneumatic Staplers Product Portfolios and Specifications

Table 115. Bostitch Pneumatic Staplers Sales (K Units), Revenue (\$ Million), Price

(USD/Unit) and Gross Margin (2019-2024)

Table 116. Bostitch Main Business

Table 117. Bostitch Latest Developments

Table 118. BASSO industry Corporation Basic Information, Pneumatic Staplers

Manufacturing Base, Sales Area and Its Competitors

Table 119. BASSO industry Corporation Pneumatic Staplers Product Portfolios and Specifications

Table 120. BASSO industry Corporation Pneumatic Staplers Sales (K Units), Revenue

(\$ Million), Price (USD/Unit) and Gross Margin (2019-2024)

Table 121. BASSO industry Corporation Main Business

Table 122. BASSO industry Corporation Latest Developments

Table 123. Fervi Basic Information, Pneumatic Staplers Manufacturing Base, Sales Area and Its Competitors

Table 124. Fervi Pneumatic Staplers Product Portfolios and Specifications

Table 125. Fervi Pneumatic Staplers Sales (K Units), Revenue (\$ Million), Price

(USD/Unit) and Gross Margin (2019-2024)

Table 126. Fervi Main Business

Table 127. Fervi Latest Developments

Table 128. PCL Basic Information, Pneumatic Staplers Manufacturing Base, Sales Area and Its Competitors

Table 129. PCL Pneumatic Staplers Product Portfolios and Specifications

Table 130. PCL Pneumatic Staplers Sales (K Units), Revenue (\$ Million), Price

(USD/Unit) and Gross Margin (2019-2024)

Table 131. PCL Main Business

Table 132. PCL Latest Developments

Table 133. Paslode Basic Information, Pneumatic Staplers Manufacturing Base, Sales

Area and Its Competitors

Table 134. Paslode Pneumatic Staplers Product Portfolios and Specifications

Table 135. Paslode Pneumatic Staplers Sales (K Units), Revenue (\$ Million), Price

(USD/Unit) and Gross Margin (2019-2024)



Table 136. Paslode Main Business

Table 137. Paslode Latest Developments



List Of Figures

LIST OF FIGURES

- Figure 1. Picture of Pneumatic Staplers
- Figure 2. Pneumatic Staplers Report Years Considered
- Figure 3. Research Objectives
- Figure 4. Research Methodology
- Figure 5. Research Process and Data Source
- Figure 6. Global Pneumatic Staplers Sales Growth Rate 2019-2030 (K Units)
- Figure 7. Global Pneumatic Staplers Revenue Growth Rate 2019-2030 (\$ Millions)
- Figure 8. Pneumatic Staplers Sales by Region (2019, 2023 & 2030) & (\$ Millions)
- Figure 9. Product Picture of Handheld Pneumatic Staplers
- Figure 10. Product Picture of Desktop Pneumatic Staplers
- Figure 11. Global Pneumatic Staplers Sales Market Share by Type in 2023
- Figure 12. Global Pneumatic Staplers Revenue Market Share by Type (2019-2024)
- Figure 13. Pneumatic Staplers Consumed in Packaging
- Figure 14. Global Pneumatic Staplers Market: Packaging (2019-2024) & (K Units)
- Figure 15. Pneumatic Staplers Consumed in Furnitures
- Figure 16. Global Pneumatic Staplers Market: Furnitures (2019-2024) & (K Units)
- Figure 17. Global Pneumatic Staplers Sales Market Share by Application (2023)
- Figure 18. Global Pneumatic Staplers Revenue Market Share by Application in 2023
- Figure 19. Pneumatic Staplers Sales Market by Company in 2023 (K Units)
- Figure 20. Global Pneumatic Staplers Sales Market Share by Company in 2023
- Figure 21. Pneumatic Staplers Revenue Market by Company in 2023 (\$ Million)
- Figure 22. Global Pneumatic Staplers Revenue Market Share by Company in 2023
- Figure 23. Global Pneumatic Staplers Sales Market Share by Geographic Region (2019-2024)
- Figure 24. Global Pneumatic Staplers Revenue Market Share by Geographic Region in 2023
- Figure 25. Americas Pneumatic Staplers Sales 2019-2024 (K Units)
- Figure 26. Americas Pneumatic Staplers Revenue 2019-2024 (\$ Millions)
- Figure 27. APAC Pneumatic Staplers Sales 2019-2024 (K Units)
- Figure 28. APAC Pneumatic Staplers Revenue 2019-2024 (\$ Millions)
- Figure 29. Europe Pneumatic Staplers Sales 2019-2024 (K Units)
- Figure 30. Europe Pneumatic Staplers Revenue 2019-2024 (\$ Millions)
- Figure 31. Middle East & Africa Pneumatic Staplers Sales 2019-2024 (K Units)
- Figure 32. Middle East & Africa Pneumatic Staplers Revenue 2019-2024 (\$ Millions)
- Figure 33. Americas Pneumatic Staplers Sales Market Share by Country in 2023



- Figure 34. Americas Pneumatic Staplers Revenue Market Share by Country in 2023
- Figure 35. Americas Pneumatic Staplers Sales Market Share by Type (2019-2024)
- Figure 36. Americas Pneumatic Staplers Sales Market Share by Application (2019-2024)
- Figure 37. United States Pneumatic Staplers Revenue Growth 2019-2024 (\$ Millions)
- Figure 38. Canada Pneumatic Staplers Revenue Growth 2019-2024 (\$ Millions)
- Figure 39. Mexico Pneumatic Staplers Revenue Growth 2019-2024 (\$ Millions)
- Figure 40. Brazil Pneumatic Staplers Revenue Growth 2019-2024 (\$ Millions)
- Figure 41. APAC Pneumatic Staplers Sales Market Share by Region in 2023
- Figure 42. APAC Pneumatic Staplers Revenue Market Share by Regions in 2023
- Figure 43. APAC Pneumatic Staplers Sales Market Share by Type (2019-2024)
- Figure 44. APAC Pneumatic Staplers Sales Market Share by Application (2019-2024)
- Figure 45. China Pneumatic Staplers Revenue Growth 2019-2024 (\$ Millions)
- Figure 46. Japan Pneumatic Staplers Revenue Growth 2019-2024 (\$ Millions)
- Figure 47. South Korea Pneumatic Staplers Revenue Growth 2019-2024 (\$ Millions)
- Figure 48. Southeast Asia Pneumatic Staplers Revenue Growth 2019-2024 (\$ Millions)
- Figure 49. India Pneumatic Staplers Revenue Growth 2019-2024 (\$ Millions)
- Figure 50. Australia Pneumatic Staplers Revenue Growth 2019-2024 (\$ Millions)
- Figure 51. China Taiwan Pneumatic Staplers Revenue Growth 2019-2024 (\$ Millions)
- Figure 52. Europe Pneumatic Staplers Sales Market Share by Country in 2023
- Figure 53. Europe Pneumatic Staplers Revenue Market Share by Country in 2023
- Figure 54. Europe Pneumatic Staplers Sales Market Share by Type (2019-2024)
- Figure 55. Europe Pneumatic Staplers Sales Market Share by Application (2019-2024)
- Figure 56. Germany Pneumatic Staplers Revenue Growth 2019-2024 (\$ Millions)
- Figure 57. France Pneumatic Staplers Revenue Growth 2019-2024 (\$ Millions)
- Figure 58. UK Pneumatic Staplers Revenue Growth 2019-2024 (\$ Millions)
- Figure 59. Italy Pneumatic Staplers Revenue Growth 2019-2024 (\$ Millions)
- Figure 60. Russia Pneumatic Staplers Revenue Growth 2019-2024 (\$ Millions)
- Figure 61. Middle East & Africa Pneumatic Staplers Sales Market Share by Country in 2023
- Figure 62. Middle East & Africa Pneumatic Staplers Revenue Market Share by Country in 2023
- Figure 63. Middle East & Africa Pneumatic Staplers Sales Market Share by Type (2019-2024)
- Figure 64. Middle East & Africa Pneumatic Staplers Sales Market Share by Application (2019-2024)
- Figure 65. Egypt Pneumatic Staplers Revenue Growth 2019-2024 (\$ Millions)
- Figure 66. South Africa Pneumatic Staplers Revenue Growth 2019-2024 (\$ Millions)
- Figure 67. Israel Pneumatic Staplers Revenue Growth 2019-2024 (\$ Millions)



- Figure 68. Turkey Pneumatic Staplers Revenue Growth 2019-2024 (\$ Millions)
- Figure 69. GCC Country Pneumatic Staplers Revenue Growth 2019-2024 (\$ Millions)
- Figure 70. Manufacturing Cost Structure Analysis of Pneumatic Staplers in 2023
- Figure 71. Manufacturing Process Analysis of Pneumatic Staplers
- Figure 72. Industry Chain Structure of Pneumatic Staplers
- Figure 73. Channels of Distribution
- Figure 74. Global Pneumatic Staplers Sales Market Forecast by Region (2025-2030)
- Figure 75. Global Pneumatic Staplers Revenue Market Share Forecast by Region (2025-2030)
- Figure 76. Global Pneumatic Staplers Sales Market Share Forecast by Type (2025-2030)
- Figure 77. Global Pneumatic Staplers Revenue Market Share Forecast by Type (2025-2030)
- Figure 78. Global Pneumatic Staplers Sales Market Share Forecast by Application (2025-2030)
- Figure 79. Global Pneumatic Staplers Revenue Market Share Forecast by Application (2025-2030)



I would like to order

Product name: Global Pneumatic Staplers Market Growth 2024-2030
Product link: https://marketpublishers.com/r/G66CA77ADD52EN.html

Price: US\$ 3,660.00 (Single User License / Electronic Delivery)

If you want to order Corporate License or Hard Copy, please, contact our Customer

Service:

info@marketpublishers.com

Payment

To pay by Credit Card (Visa, MasterCard, American Express, PayPal), please, click button on product page https://marketpublishers.com/r/G66CA77ADD52EN.html

To pay by Wire Transfer, please, fill in your contact details in the form below:

First name:	
Last name:	
Email:	
Company:	
Address:	
City:	
Zip code:	
Country:	
Tel:	
Fax:	
Your message:	
	**All fields are required
	Custumer signature

Please, note that by ordering from marketpublishers.com you are agreeing to our Terms & Conditions at https://marketpublishers.com/docs/terms.html

To place an order via fax simply print this form, fill in the information below and fax the completed form to +44 20 7900 3970