

# Global Pneumatic Caliper Disc Brakes Market Growth 2023-2029

https://marketpublishers.com/r/G4448C4A4BBEEN.html

Date: August 2023

Pages: 102

Price: US\$ 3,660.00 (Single User License)

ID: G4448C4A4BBEEN

#### **Abstracts**

The report requires updating with new data and is sent in 48 hours after order is placed.

According to our (LP Info Research) latest study, the global Pneumatic Caliper Disc Brakes market size was valued at US\$ million in 2022. With growing demand in downstream market and recovery from influence of COVID-19 and the Russia-Ukraine War, the Pneumatic Caliper Disc Brakes is forecast to a readjusted size of US\$ million by 2029 with a CAGR of % during review period.

The research report highlights the growth potential of the global Pneumatic Caliper Disc Brakes market. With recovery from influence of COVID-19 and the Russia-Ukraine War, Pneumatic Caliper Disc Brakes are expected to show stable growth in the future market. However, product differentiation, reducing costs, and supply chain optimization remain crucial for the widespread adoption of Pneumatic Caliper Disc Brakes. Market players need to invest in research and development, forge strategic partnerships, and align their offerings with evolving consumer preferences to capitalize on the immense opportunities presented by the Pneumatic Caliper Disc Brakes market.

#### Key Features:

The report on Pneumatic Caliper Disc Brakes market reflects various aspects and provide valuable insights into the industry.

Market Size and Growth: The research report provide an overview of the current size and growth of the Pneumatic Caliper Disc Brakes market. It may include historical data, market segmentation by Type (e.g., Double Acting, Single Acting), and regional breakdowns.



Market Drivers and Challenges: The report can identify and analyse the factors driving the growth of the Pneumatic Caliper Disc Brakes market, such as government regulations, environmental concerns, technological advancements, and changing consumer preferences. It can also highlight the challenges faced by the industry, including infrastructure limitations, range anxiety, and high upfront costs.

Competitive Landscape: The research report provides analysis of the competitive landscape within the Pneumatic Caliper Disc Brakes market. It includes profiles of key players, their market share, strategies, and product offerings. The report can also highlight emerging players and their potential impact on the market.

Technological Developments: The research report can delve into the latest technological developments in the Pneumatic Caliper Disc Brakes industry. This include advancements in Pneumatic Caliper Disc Brakes technology, Pneumatic Caliper Disc Brakes new investment, and other innovations that are shaping the future of Pneumatic Caliper Disc Brakes.

Downstream Procumbent Preference: The report can shed light on customer procumbent behaviour and adoption trends in the Pneumatic Caliper Disc Brakes market. It includes factors influencing customer ' purchasing decisions, preferences for Pneumatic Caliper Disc Brakes product.

Government Policies and Incentives: The research report analyse the impact of government policies and incentives on the Pneumatic Caliper Disc Brakes market. This may include an assessment of regulatory frameworks, subsidies, tax incentives, and other measures aimed at promoting Pneumatic Caliper Disc Brakes market. The report also evaluates the effectiveness of these policies in driving market growth.

Environmental Impact and Sustainability: The research report assess the environmental impact and sustainability aspects of the Pneumatic Caliper Disc Brakes market.

Market Forecasts and Future Outlook: Based on the analysis conducted, the research report provide market forecasts and outlook for the Pneumatic Caliper Disc Brakes industry. This includes projections of market size, growth rates, regional trends, and predictions on technological advancements and policy developments.

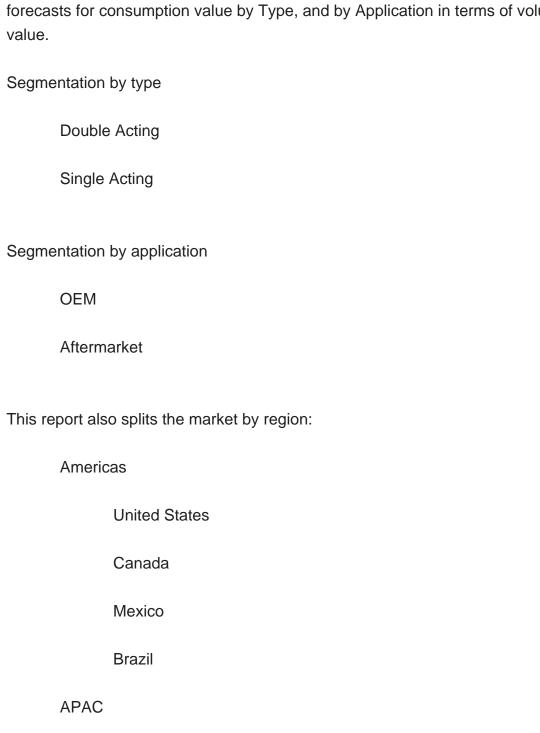
Recommendations and Opportunities: The report conclude with recommendations for industry stakeholders, policymakers, and investors. It highlights potential opportunities



for market players to capitalize on emerging trends, overcome challenges, and contribute to the growth and development of the Pneumatic Caliper Disc Brakes market.

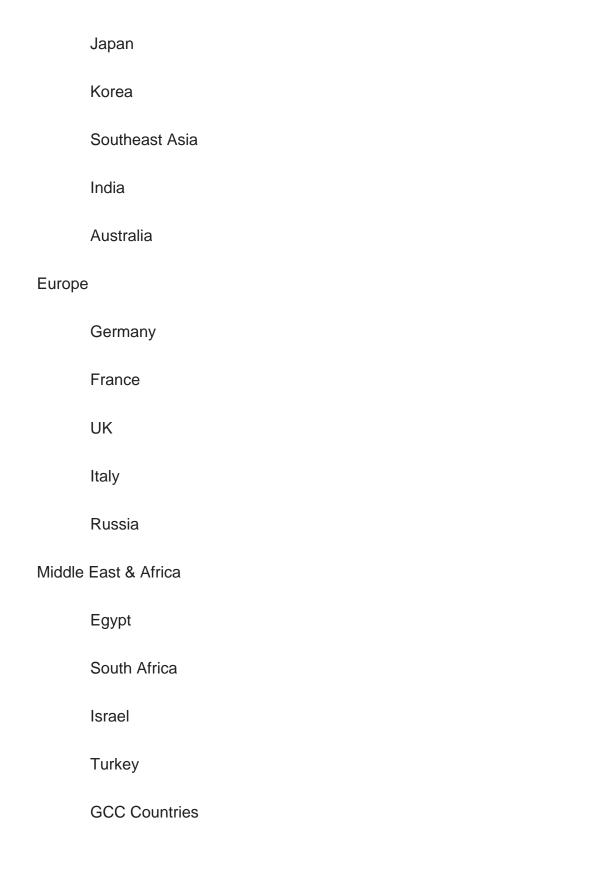
#### Market Segmentation:

Pneumatic Caliper Disc Brakes market is split by Type and by Application. For the period 2018-2029, the growth among segments provides accurate calculations and forecasts for consumption value by Type, and by Application in terms of volume and value



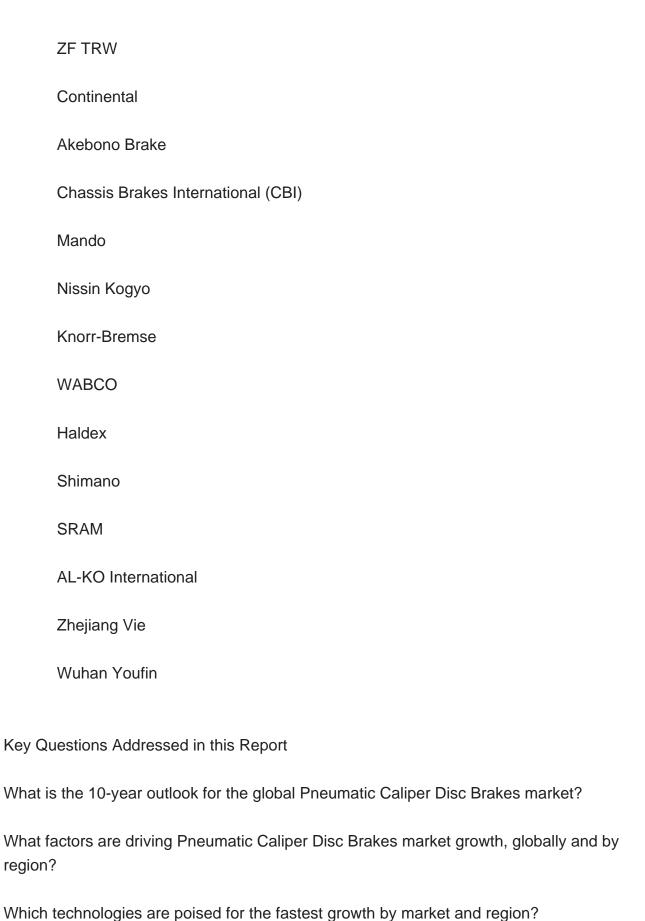
China





The below companies that are profiled have been selected based on inputs gathered from primary experts and analyzing the company's coverage, product portfolio, its market penetration.





How do Pneumatic Caliper Disc Brakes market opportunities vary by end market size?

Global Pneumatic Caliper Disc Brakes Market Growth 2023-2029



How does Pneumatic Caliper Disc Brakes break out type, application?

What are the influences of COVID-19 and Russia-Ukraine war?



#### **Contents**

#### 1 SCOPE OF THE REPORT

- 1.1 Market Introduction
- 1.2 Years Considered
- 1.3 Research Objectives
- 1.4 Market Research Methodology
- 1.5 Research Process and Data Source
- 1.6 Economic Indicators
- 1.7 Currency Considered
- 1.8 Market Estimation Caveats

#### 2 EXECUTIVE SUMMARY

- 2.1 World Market Overview
  - 2.1.1 Global Pneumatic Caliper Disc Brakes Annual Sales 2018-2029
- 2.1.2 World Current & Future Analysis for Pneumatic Caliper Disc Brakes by Geographic Region, 2018, 2022 & 2029
- 2.1.3 World Current & Future Analysis for Pneumatic Caliper Disc Brakes by Country/Region, 2018, 2022 & 2029
- 2.2 Pneumatic Caliper Disc Brakes Segment by Type
  - 2.2.1 Double Acting
  - 2.2.2 Single Acting
- 2.3 Pneumatic Caliper Disc Brakes Sales by Type
  - 2.3.1 Global Pneumatic Caliper Disc Brakes Sales Market Share by Type (2018-2023)
- 2.3.2 Global Pneumatic Caliper Disc Brakes Revenue and Market Share by Type (2018-2023)
- 2.3.3 Global Pneumatic Caliper Disc Brakes Sale Price by Type (2018-2023)
- 2.4 Pneumatic Caliper Disc Brakes Segment by Application
  - 2.4.1 OEM
  - 2.4.2 Aftermarket
- 2.5 Pneumatic Caliper Disc Brakes Sales by Application
- 2.5.1 Global Pneumatic Caliper Disc Brakes Sale Market Share by Application (2018-2023)
- 2.5.2 Global Pneumatic Caliper Disc Brakes Revenue and Market Share by Application (2018-2023)
  - 2.5.3 Global Pneumatic Caliper Disc Brakes Sale Price by Application (2018-2023)



#### 3 GLOBAL PNEUMATIC CALIPER DISC BRAKES BY COMPANY

- 3.1 Global Pneumatic Caliper Disc Brakes Breakdown Data by Company
  - 3.1.1 Global Pneumatic Caliper Disc Brakes Annual Sales by Company (2018-2023)
- 3.1.2 Global Pneumatic Caliper Disc Brakes Sales Market Share by Company (2018-2023)
- 3.2 Global Pneumatic Caliper Disc Brakes Annual Revenue by Company (2018-2023)
- 3.2.1 Global Pneumatic Caliper Disc Brakes Revenue by Company (2018-2023)
- 3.2.2 Global Pneumatic Caliper Disc Brakes Revenue Market Share by Company (2018-2023)
- 3.3 Global Pneumatic Caliper Disc Brakes Sale Price by Company
- 3.4 Key Manufacturers Pneumatic Caliper Disc Brakes Producing Area Distribution, Sales Area, Product Type
  - 3.4.1 Key Manufacturers Pneumatic Caliper Disc Brakes Product Location Distribution
  - 3.4.2 Players Pneumatic Caliper Disc Brakes Products Offered
- 3.5 Market Concentration Rate Analysis
  - 3.5.1 Competition Landscape Analysis
  - 3.5.2 Concentration Ratio (CR3, CR5 and CR10) & (2018-2023)
- 3.6 New Products and Potential Entrants
- 3.7 Mergers & Acquisitions, Expansion

# 4 WORLD HISTORIC REVIEW FOR PNEUMATIC CALIPER DISC BRAKES BY GEOGRAPHIC REGION

- 4.1 World Historic Pneumatic Caliper Disc Brakes Market Size by Geographic Region (2018-2023)
- 4.1.1 Global Pneumatic Caliper Disc Brakes Annual Sales by Geographic Region (2018-2023)
- 4.1.2 Global Pneumatic Caliper Disc Brakes Annual Revenue by Geographic Region (2018-2023)
- 4.2 World Historic Pneumatic Caliper Disc Brakes Market Size by Country/Region (2018-2023)
- 4.2.1 Global Pneumatic Caliper Disc Brakes Annual Sales by Country/Region (2018-2023)
- 4.2.2 Global Pneumatic Caliper Disc Brakes Annual Revenue by Country/Region (2018-2023)
- 4.3 Americas Pneumatic Caliper Disc Brakes Sales Growth
- 4.4 APAC Pneumatic Caliper Disc Brakes Sales Growth
- 4.5 Europe Pneumatic Caliper Disc Brakes Sales Growth



#### 4.6 Middle East & Africa Pneumatic Caliper Disc Brakes Sales Growth

#### **5 AMERICAS**

- 5.1 Americas Pneumatic Caliper Disc Brakes Sales by Country
  - 5.1.1 Americas Pneumatic Caliper Disc Brakes Sales by Country (2018-2023)
- 5.1.2 Americas Pneumatic Caliper Disc Brakes Revenue by Country (2018-2023)
- 5.2 Americas Pneumatic Caliper Disc Brakes Sales by Type
- 5.3 Americas Pneumatic Caliper Disc Brakes Sales by Application
- 5.4 United States
- 5.5 Canada
- 5.6 Mexico
- 5.7 Brazil

#### 6 APAC

- 6.1 APAC Pneumatic Caliper Disc Brakes Sales by Region
  - 6.1.1 APAC Pneumatic Caliper Disc Brakes Sales by Region (2018-2023)
  - 6.1.2 APAC Pneumatic Caliper Disc Brakes Revenue by Region (2018-2023)
- 6.2 APAC Pneumatic Caliper Disc Brakes Sales by Type
- 6.3 APAC Pneumatic Caliper Disc Brakes Sales by Application
- 6.4 China
- 6.5 Japan
- 6.6 South Korea
- 6.7 Southeast Asia
- 6.8 India
- 6.9 Australia
- 6.10 China Taiwan

#### **7 EUROPE**

- 7.1 Europe Pneumatic Caliper Disc Brakes by Country
  - 7.1.1 Europe Pneumatic Caliper Disc Brakes Sales by Country (2018-2023)
  - 7.1.2 Europe Pneumatic Caliper Disc Brakes Revenue by Country (2018-2023)
- 7.2 Europe Pneumatic Caliper Disc Brakes Sales by Type
- 7.3 Europe Pneumatic Caliper Disc Brakes Sales by Application
- 7.4 Germany
- 7.5 France
- 7.6 UK



- 7.7 Italy
- 7.8 Russia

#### **8 MIDDLE EAST & AFRICA**

- 8.1 Middle East & Africa Pneumatic Caliper Disc Brakes by Country
- 8.1.1 Middle East & Africa Pneumatic Caliper Disc Brakes Sales by Country (2018-2023)
- 8.1.2 Middle East & Africa Pneumatic Caliper Disc Brakes Revenue by Country (2018-2023)
- 8.2 Middle East & Africa Pneumatic Caliper Disc Brakes Sales by Type
- 8.3 Middle East & Africa Pneumatic Caliper Disc Brakes Sales by Application
- 8.4 Egypt
- 8.5 South Africa
- 8.6 Israel
- 8.7 Turkey
- 8.8 GCC Countries

#### 9 MARKET DRIVERS, CHALLENGES AND TRENDS

- 9.1 Market Drivers & Growth Opportunities
- 9.2 Market Challenges & Risks
- 9.3 Industry Trends

#### 10 MANUFACTURING COST STRUCTURE ANALYSIS

- 10.1 Raw Material and Suppliers
- 10.2 Manufacturing Cost Structure Analysis of Pneumatic Caliper Disc Brakes
- 10.3 Manufacturing Process Analysis of Pneumatic Caliper Disc Brakes
- 10.4 Industry Chain Structure of Pneumatic Caliper Disc Brakes

#### 11 MARKETING, DISTRIBUTORS AND CUSTOMER

- 11.1 Sales Channel
  - 11.1.1 Direct Channels
  - 11.1.2 Indirect Channels
- 11.2 Pneumatic Caliper Disc Brakes Distributors
- 11.3 Pneumatic Caliper Disc Brakes Customer



# 12 WORLD FORECAST REVIEW FOR PNEUMATIC CALIPER DISC BRAKES BY GEOGRAPHIC REGION

- 12.1 Global Pneumatic Caliper Disc Brakes Market Size Forecast by Region
  - 12.1.1 Global Pneumatic Caliper Disc Brakes Forecast by Region (2024-2029)
- 12.1.2 Global Pneumatic Caliper Disc Brakes Annual Revenue Forecast by Region (2024-2029)
- 12.2 Americas Forecast by Country
- 12.3 APAC Forecast by Region
- 12.4 Europe Forecast by Country
- 12.5 Middle East & Africa Forecast by Country
- 12.6 Global Pneumatic Caliper Disc Brakes Forecast by Type
- 12.7 Global Pneumatic Caliper Disc Brakes Forecast by Application

#### 13 KEY PLAYERS ANALYSIS

- 13.1 ZF TRW
  - 13.1.1 ZF TRW Company Information
  - 13.1.2 ZF TRW Pneumatic Caliper Disc Brakes Product Portfolios and Specifications
- 13.1.3 ZF TRW Pneumatic Caliper Disc Brakes Sales, Revenue, Price and Gross Margin (2018-2023)
  - 13.1.4 ZF TRW Main Business Overview
  - 13.1.5 ZF TRW Latest Developments
- 13.2 Continental
  - 13.2.1 Continental Company Information
- 13.2.2 Continental Pneumatic Caliper Disc Brakes Product Portfolios and Specifications
- 13.2.3 Continental Pneumatic Caliper Disc Brakes Sales, Revenue, Price and Gross Margin (2018-2023)
  - 13.2.4 Continental Main Business Overview
  - 13.2.5 Continental Latest Developments
- 13.3 Akebono Brake
  - 13.3.1 Akebono Brake Company Information
- 13.3.2 Akebono Brake Pneumatic Caliper Disc Brakes Product Portfolios and Specifications
- 13.3.3 Akebono Brake Pneumatic Caliper Disc Brakes Sales, Revenue, Price and Gross Margin (2018-2023)
  - 13.3.4 Akebono Brake Main Business Overview
  - 13.3.5 Akebono Brake Latest Developments



- 13.4 Chassis Brakes International (CBI)
  - 13.4.1 Chassis Brakes International (CBI) Company Information
- 13.4.2 Chassis Brakes International (CBI) Pneumatic Caliper Disc Brakes Product Portfolios and Specifications
- 13.4.3 Chassis Brakes International (CBI) Pneumatic Caliper Disc Brakes Sales, Revenue, Price and Gross Margin (2018-2023)
  - 13.4.4 Chassis Brakes International (CBI) Main Business Overview
- 13.4.5 Chassis Brakes International (CBI) Latest Developments
- 13.5 Mando
  - 13.5.1 Mando Company Information
  - 13.5.2 Mando Pneumatic Caliper Disc Brakes Product Portfolios and Specifications
- 13.5.3 Mando Pneumatic Caliper Disc Brakes Sales, Revenue, Price and Gross Margin (2018-2023)
  - 13.5.4 Mando Main Business Overview
  - 13.5.5 Mando Latest Developments
- 13.6 Nissin Kogyo
  - 13.6.1 Nissin Kogyo Company Information
- 13.6.2 Nissin Kogyo Pneumatic Caliper Disc Brakes Product Portfolios and Specifications
- 13.6.3 Nissin Kogyo Pneumatic Caliper Disc Brakes Sales, Revenue, Price and Gross Margin (2018-2023)
  - 13.6.4 Nissin Kogyo Main Business Overview
  - 13.6.5 Nissin Kogyo Latest Developments
- 13.7 Knorr-Bremse
  - 13.7.1 Knorr-Bremse Company Information
- 13.7.2 Knorr-Bremse Pneumatic Caliper Disc Brakes Product Portfolios and Specifications
- 13.7.3 Knorr-Bremse Pneumatic Caliper Disc Brakes Sales, Revenue, Price and Gross Margin (2018-2023)
  - 13.7.4 Knorr-Bremse Main Business Overview
  - 13.7.5 Knorr-Bremse Latest Developments
- **13.8 WABCO** 
  - 13.8.1 WABCO Company Information
  - 13.8.2 WABCO Pneumatic Caliper Disc Brakes Product Portfolios and Specifications
- 13.8.3 WABCO Pneumatic Caliper Disc Brakes Sales, Revenue, Price and Gross
- Margin (2018-2023)
  - 13.8.4 WABCO Main Business Overview
  - 13.8.5 WABCO Latest Developments
- 13.9 Haldex



- 13.9.1 Haldex Company Information
- 13.9.2 Haldex Pneumatic Caliper Disc Brakes Product Portfolios and Specifications
- 13.9.3 Haldex Pneumatic Caliper Disc Brakes Sales, Revenue, Price and Gross Margin (2018-2023)
  - 13.9.4 Haldex Main Business Overview
  - 13.9.5 Haldex Latest Developments
- 13.10 Shimano
  - 13.10.1 Shimano Company Information
  - 13.10.2 Shimano Pneumatic Caliper Disc Brakes Product Portfolios and Specifications
- 13.10.3 Shimano Pneumatic Caliper Disc Brakes Sales, Revenue, Price and Gross Margin (2018-2023)
  - 13.10.4 Shimano Main Business Overview
  - 13.10.5 Shimano Latest Developments
- 13.11 SRAM
  - 13.11.1 SRAM Company Information
  - 13.11.2 SRAM Pneumatic Caliper Disc Brakes Product Portfolios and Specifications
- 13.11.3 SRAM Pneumatic Caliper Disc Brakes Sales, Revenue, Price and Gross Margin (2018-2023)
  - 13.11.4 SRAM Main Business Overview
  - 13.11.5 SRAM Latest Developments
- 13.12 AL-KO International
  - 13.12.1 AL-KO International Company Information
- 13.12.2 AL-KO International Pneumatic Caliper Disc Brakes Product Portfolios and Specifications
- 13.12.3 AL-KO International Pneumatic Caliper Disc Brakes Sales, Revenue, Price and Gross Margin (2018-2023)
  - 13.12.4 AL-KO International Main Business Overview
  - 13.12.5 AL-KO International Latest Developments
- 13.13 Zhejiang Vie
  - 13.13.1 Zhejiang Vie Company Information
- 13.13.2 Zhejiang Vie Pneumatic Caliper Disc Brakes Product Portfolios and Specifications
- 13.13.3 Zhejiang Vie Pneumatic Caliper Disc Brakes Sales, Revenue, Price and Gross Margin (2018-2023)
  - 13.13.4 Zhejiang Vie Main Business Overview
  - 13.13.5 Zhejiang Vie Latest Developments
- 13.14 Wuhan Youfin
- 13.14.1 Wuhan Youfin Company Information
- 13.14.2 Wuhan Youfin Pneumatic Caliper Disc Brakes Product Portfolios and



### **Specifications**

13.14.3 Wuhan Youfin Pneumatic Caliper Disc Brakes Sales, Revenue, Price and Gross Margin (2018-2023)

13.14.4 Wuhan Youfin Main Business Overview

13.14.5 Wuhan Youfin Latest Developments

#### 14 RESEARCH FINDINGS AND CONCLUSION



#### **List Of Tables**

#### LIST OF TABLES

- Table 1. Pneumatic Caliper Disc Brakes Annual Sales CAGR by Geographic Region (2018, 2022 & 2029) & (\$ millions)
- Table 2. Pneumatic Caliper Disc Brakes Annual Sales CAGR by Country/Region (2018, 2022 & 2029) & (\$ millions)
- Table 3. Major Players of Double Acting
- Table 4. Major Players of Single Acting
- Table 5. Global Pneumatic Caliper Disc Brakes Sales by Type (2018-2023) & (K Units)
- Table 6. Global Pneumatic Caliper Disc Brakes Sales Market Share by Type (2018-2023)
- Table 7. Global Pneumatic Caliper Disc Brakes Revenue by Type (2018-2023) & (\$ million)
- Table 8. Global Pneumatic Caliper Disc Brakes Revenue Market Share by Type (2018-2023)
- Table 9. Global Pneumatic Caliper Disc Brakes Sale Price by Type (2018-2023) & (US\$/Unit)
- Table 10. Global Pneumatic Caliper Disc Brakes Sales by Application (2018-2023) & (K Units)
- Table 11. Global Pneumatic Caliper Disc Brakes Sales Market Share by Application (2018-2023)
- Table 12. Global Pneumatic Caliper Disc Brakes Revenue by Application (2018-2023)
- Table 13. Global Pneumatic Caliper Disc Brakes Revenue Market Share by Application (2018-2023)
- Table 14. Global Pneumatic Caliper Disc Brakes Sale Price by Application (2018-2023) & (US\$/Unit)
- Table 15. Global Pneumatic Caliper Disc Brakes Sales by Company (2018-2023) & (K Units)
- Table 16. Global Pneumatic Caliper Disc Brakes Sales Market Share by Company (2018-2023)
- Table 17. Global Pneumatic Caliper Disc Brakes Revenue by Company (2018-2023) (\$ Millions)
- Table 18. Global Pneumatic Caliper Disc Brakes Revenue Market Share by Company (2018-2023)
- Table 19. Global Pneumatic Caliper Disc Brakes Sale Price by Company (2018-2023) & (US\$/Unit)
- Table 20. Key Manufacturers Pneumatic Caliper Disc Brakes Producing Area



Distribution and Sales Area

Table 21. Players Pneumatic Caliper Disc Brakes Products Offered

Table 22. Pneumatic Caliper Disc Brakes Concentration Ratio (CR3, CR5 and CR10) & (2018-2023)

Table 23. New Products and Potential Entrants

Table 24. Mergers & Acquisitions, Expansion

Table 25. Global Pneumatic Caliper Disc Brakes Sales by Geographic Region (2018-2023) & (K Units)

Table 26. Global Pneumatic Caliper Disc Brakes Sales Market Share Geographic Region (2018-2023)

Table 27. Global Pneumatic Caliper Disc Brakes Revenue by Geographic Region (2018-2023) & (\$ millions)

Table 28. Global Pneumatic Caliper Disc Brakes Revenue Market Share by Geographic Region (2018-2023)

Table 29. Global Pneumatic Caliper Disc Brakes Sales by Country/Region (2018-2023) & (K Units)

Table 30. Global Pneumatic Caliper Disc Brakes Sales Market Share by Country/Region (2018-2023)

Table 31. Global Pneumatic Caliper Disc Brakes Revenue by Country/Region (2018-2023) & (\$ millions)

Table 32. Global Pneumatic Caliper Disc Brakes Revenue Market Share by Country/Region (2018-2023)

Table 33. Americas Pneumatic Caliper Disc Brakes Sales by Country (2018-2023) & (K Units)

Table 34. Americas Pneumatic Caliper Disc Brakes Sales Market Share by Country (2018-2023)

Table 35. Americas Pneumatic Caliper Disc Brakes Revenue by Country (2018-2023) & (\$ Millions)

Table 36. Americas Pneumatic Caliper Disc Brakes Revenue Market Share by Country (2018-2023)

Table 37. Americas Pneumatic Caliper Disc Brakes Sales by Type (2018-2023) & (K Units)

Table 38. Americas Pneumatic Caliper Disc Brakes Sales by Application (2018-2023) & (K Units)

Table 39. APAC Pneumatic Caliper Disc Brakes Sales by Region (2018-2023) & (K Units)

Table 40. APAC Pneumatic Caliper Disc Brakes Sales Market Share by Region (2018-2023)

Table 41. APAC Pneumatic Caliper Disc Brakes Revenue by Region (2018-2023) & (\$



#### Millions)

- Table 42. APAC Pneumatic Caliper Disc Brakes Revenue Market Share by Region (2018-2023)
- Table 43. APAC Pneumatic Caliper Disc Brakes Sales by Type (2018-2023) & (K Units)
- Table 44. APAC Pneumatic Caliper Disc Brakes Sales by Application (2018-2023) & (K Units)
- Table 45. Europe Pneumatic Caliper Disc Brakes Sales by Country (2018-2023) & (K Units)
- Table 46. Europe Pneumatic Caliper Disc Brakes Sales Market Share by Country (2018-2023)
- Table 47. Europe Pneumatic Caliper Disc Brakes Revenue by Country (2018-2023) & (\$ Millions)
- Table 48. Europe Pneumatic Caliper Disc Brakes Revenue Market Share by Country (2018-2023)
- Table 49. Europe Pneumatic Caliper Disc Brakes Sales by Type (2018-2023) & (K Units)
- Table 50. Europe Pneumatic Caliper Disc Brakes Sales by Application (2018-2023) & (K Units)
- Table 51. Middle East & Africa Pneumatic Caliper Disc Brakes Sales by Country (2018-2023) & (K Units)
- Table 52. Middle East & Africa Pneumatic Caliper Disc Brakes Sales Market Share by Country (2018-2023)
- Table 53. Middle East & Africa Pneumatic Caliper Disc Brakes Revenue by Country (2018-2023) & (\$ Millions)
- Table 54. Middle East & Africa Pneumatic Caliper Disc Brakes Revenue Market Share by Country (2018-2023)
- Table 55. Middle East & Africa Pneumatic Caliper Disc Brakes Sales by Type (2018-2023) & (K Units)
- Table 56. Middle East & Africa Pneumatic Caliper Disc Brakes Sales by Application (2018-2023) & (K Units)
- Table 57. Key Market Drivers & Growth Opportunities of Pneumatic Caliper Disc Brakes
- Table 58. Key Market Challenges & Risks of Pneumatic Caliper Disc Brakes
- Table 59. Key Industry Trends of Pneumatic Caliper Disc Brakes
- Table 60. Pneumatic Caliper Disc Brakes Raw Material
- Table 61. Key Suppliers of Raw Materials
- Table 62. Pneumatic Caliper Disc Brakes Distributors List
- Table 63. Pneumatic Caliper Disc Brakes Customer List
- Table 64. Global Pneumatic Caliper Disc Brakes Sales Forecast by Region (2024-2029) & (K Units)



Table 65. Global Pneumatic Caliper Disc Brakes Revenue Forecast by Region (2024-2029) & (\$ millions)

Table 66. Americas Pneumatic Caliper Disc Brakes Sales Forecast by Country (2024-2029) & (K Units)

Table 67. Americas Pneumatic Caliper Disc Brakes Revenue Forecast by Country (2024-2029) & (\$ millions)

Table 68. APAC Pneumatic Caliper Disc Brakes Sales Forecast by Region (2024-2029) & (K Units)

Table 69. APAC Pneumatic Caliper Disc Brakes Revenue Forecast by Region (2024-2029) & (\$ millions)

Table 70. Europe Pneumatic Caliper Disc Brakes Sales Forecast by Country (2024-2029) & (K Units)

Table 71. Europe Pneumatic Caliper Disc Brakes Revenue Forecast by Country (2024-2029) & (\$ millions)

Table 72. Middle East & Africa Pneumatic Caliper Disc Brakes Sales Forecast by Country (2024-2029) & (K Units)

Table 73. Middle East & Africa Pneumatic Caliper Disc Brakes Revenue Forecast by Country (2024-2029) & (\$ millions)

Table 74. Global Pneumatic Caliper Disc Brakes Sales Forecast by Type (2024-2029) & (K Units)

Table 75. Global Pneumatic Caliper Disc Brakes Revenue Forecast by Type (2024-2029) & (\$ Millions)

Table 76. Global Pneumatic Caliper Disc Brakes Sales Forecast by Application (2024-2029) & (K Units)

Table 77. Global Pneumatic Caliper Disc Brakes Revenue Forecast by Application (2024-2029) & (\$ Millions)

Table 78. ZF TRW Basic Information, Pneumatic Caliper Disc Brakes Manufacturing Base, Sales Area and Its Competitors

Table 79. ZF TRW Pneumatic Caliper Disc Brakes Product Portfolios and Specifications

Table 80. ZF TRW Pneumatic Caliper Disc Brakes Sales (K Units), Revenue (\$ Million),

Price (US\$/Unit) and Gross Margin (2018-2023)

Table 81. ZF TRW Main Business

Table 82. ZF TRW Latest Developments

Table 83. Continental Basic Information, Pneumatic Caliper Disc Brakes Manufacturing Base, Sales Area and Its Competitors

Table 84. Continental Pneumatic Caliper Disc Brakes Product Portfolios and Specifications

Table 85. Continental Pneumatic Caliper Disc Brakes Sales (K Units), Revenue (\$ Million), Price (US\$/Unit) and Gross Margin (2018-2023)



Table 86. Continental Main Business

Table 87. Continental Latest Developments

Table 88. Akebono Brake Basic Information, Pneumatic Caliper Disc Brakes

Manufacturing Base, Sales Area and Its Competitors

Table 89. Akebono Brake Pneumatic Caliper Disc Brakes Product Portfolios and Specifications

Table 90. Akebono Brake Pneumatic Caliper Disc Brakes Sales (K Units), Revenue (\$ Million), Price (US\$/Unit) and Gross Margin (2018-2023)

Table 91. Akebono Brake Main Business

Table 92. Akebono Brake Latest Developments

Table 93. Chassis Brakes International (CBI) Basic Information, Pneumatic Caliper Disc

Brakes Manufacturing Base, Sales Area and Its Competitors

Table 94. Chassis Brakes International (CBI) Pneumatic Caliper Disc Brakes Product Portfolios and Specifications

Table 95. Chassis Brakes International (CBI) Pneumatic Caliper Disc Brakes Sales (K

Units), Revenue (\$ Million), Price (US\$/Unit) and Gross Margin (2018-2023)

Table 96. Chassis Brakes International (CBI) Main Business

Table 97. Chassis Brakes International (CBI) Latest Developments

Table 98. Mando Basic Information, Pneumatic Caliper Disc Brakes Manufacturing

Base, Sales Area and Its Competitors

Table 99. Mando Pneumatic Caliper Disc Brakes Product Portfolios and Specifications

Table 100. Mando Pneumatic Caliper Disc Brakes Sales (K Units), Revenue (\$ Million),

Price (US\$/Unit) and Gross Margin (2018-2023)

Table 101. Mando Main Business

Table 102. Mando Latest Developments

Table 103. Nissin Kogyo Basic Information, Pneumatic Caliper Disc Brakes

Manufacturing Base, Sales Area and Its Competitors

Table 104. Nissin Kogyo Pneumatic Caliper Disc Brakes Product Portfolios and Specifications

Table 105. Nissin Kogyo Pneumatic Caliper Disc Brakes Sales (K Units), Revenue (\$

Million), Price (US\$/Unit) and Gross Margin (2018-2023)

Table 106. Nissin Kogyo Main Business

Table 107. Nissin Kogyo Latest Developments

Table 108. Knorr-Bremse Basic Information, Pneumatic Caliper Disc Brakes

Manufacturing Base, Sales Area and Its Competitors

Table 109. Knorr-Bremse Pneumatic Caliper Disc Brakes Product Portfolios and Specifications

Table 110. Knorr-Bremse Pneumatic Caliper Disc Brakes Sales (K Units), Revenue (\$ Million), Price (US\$/Unit) and Gross Margin (2018-2023)



Table 111. Knorr-Bremse Main Business

Table 112. Knorr-Bremse Latest Developments

Table 113. WABCO Basic Information, Pneumatic Caliper Disc Brakes Manufacturing

Base, Sales Area and Its Competitors

Table 114. WABCO Pneumatic Caliper Disc Brakes Product Portfolios and Specifications

Table 115. WABCO Pneumatic Caliper Disc Brakes Sales (K Units), Revenue (\$

Million), Price (US\$/Unit) and Gross Margin (2018-2023)

Table 116. WABCO Main Business

Table 117. WABCO Latest Developments

Table 118. Haldex Basic Information, Pneumatic Caliper Disc Brakes Manufacturing

Base, Sales Area and Its Competitors

Table 119. Haldex Pneumatic Caliper Disc Brakes Product Portfolios and Specifications

Table 120. Haldex Pneumatic Caliper Disc Brakes Sales (K Units), Revenue (\$ Million),

Price (US\$/Unit) and Gross Margin (2018-2023)

Table 121. Haldex Main Business

Table 122. Haldex Latest Developments

Table 123. Shimano Basic Information, Pneumatic Caliper Disc Brakes Manufacturing

Base, Sales Area and Its Competitors

Table 124. Shimano Pneumatic Caliper Disc Brakes Product Portfolios and

Specifications

Table 125. Shimano Pneumatic Caliper Disc Brakes Sales (K Units), Revenue (\$

Million), Price (US\$/Unit) and Gross Margin (2018-2023)

Table 126. Shimano Main Business

Table 127. Shimano Latest Developments

Table 128. SRAM Basic Information, Pneumatic Caliper Disc Brakes Manufacturing

Base, Sales Area and Its Competitors

Table 129. SRAM Pneumatic Caliper Disc Brakes Product Portfolios and Specifications

Table 130. SRAM Pneumatic Caliper Disc Brakes Sales (K Units), Revenue (\$ Million),

Price (US\$/Unit) and Gross Margin (2018-2023)

Table 131. SRAM Main Business

Table 132. SRAM Latest Developments

Table 133. AL-KO International Basic Information, Pneumatic Caliper Disc Brakes

Manufacturing Base, Sales Area and Its Competitors

Table 134. AL-KO International Pneumatic Caliper Disc Brakes Product Portfolios and Specifications

Table 135. AL-KO International Pneumatic Caliper Disc Brakes Sales (K Units),

Revenue (\$ Million), Price (US\$/Unit) and Gross Margin (2018-2023)

Table 136. AL-KO International Main Business



Table 137. AL-KO International Latest Developments

Table 138. Zhejiang Vie Basic Information, Pneumatic Caliper Disc Brakes

Manufacturing Base, Sales Area and Its Competitors

Table 139. Zhejiang Vie Pneumatic Caliper Disc Brakes Product Portfolios and Specifications

Table 140. Zhejiang Vie Pneumatic Caliper Disc Brakes Sales (K Units), Revenue (\$ Million), Price (US\$/Unit) and Gross Margin (2018-2023)

Table 141. Zhejiang Vie Main Business

Table 142. Zhejiang Vie Latest Developments

Table 143. Wuhan Youfin Basic Information, Pneumatic Caliper Disc Brakes

Manufacturing Base, Sales Area and Its Competitors

Table 144. Wuhan Youfin Pneumatic Caliper Disc Brakes Product Portfolios and Specifications

Table 145. Wuhan Youfin Pneumatic Caliper Disc Brakes Sales (K Units), Revenue (\$ Million), Price (US\$/Unit) and Gross Margin (2018-2023)

Table 146. Wuhan Youfin Main Business

Table 147. Wuhan Youfin Latest Developments



### **List Of Figures**

#### LIST OF FIGURES

- Figure 1. Picture of Pneumatic Caliper Disc Brakes
- Figure 2. Pneumatic Caliper Disc Brakes Report Years Considered
- Figure 3. Research Objectives
- Figure 4. Research Methodology
- Figure 5. Research Process and Data Source
- Figure 6. Global Pneumatic Caliper Disc Brakes Sales Growth Rate 2018-2029 (K Units)
- Figure 7. Global Pneumatic Caliper Disc Brakes Revenue Growth Rate 2018-2029 (\$ Millions)
- Figure 8. Pneumatic Caliper Disc Brakes Sales by Region (2018, 2022 & 2029) & (\$ Millions)
- Figure 9. Product Picture of Double Acting
- Figure 10. Product Picture of Single Acting
- Figure 11. Global Pneumatic Caliper Disc Brakes Sales Market Share by Type in 2022
- Figure 12. Global Pneumatic Caliper Disc Brakes Revenue Market Share by Type (2018-2023)
- Figure 13. Pneumatic Caliper Disc Brakes Consumed in OEM
- Figure 14. Global Pneumatic Caliper Disc Brakes Market: OEM (2018-2023) & (K Units)
- Figure 15. Pneumatic Caliper Disc Brakes Consumed in Aftermarket
- Figure 16. Global Pneumatic Caliper Disc Brakes Market: Aftermarket (2018-2023) & (K Units)
- Figure 17. Global Pneumatic Caliper Disc Brakes Sales Market Share by Application (2022)
- Figure 18. Global Pneumatic Caliper Disc Brakes Revenue Market Share by Application in 2022
- Figure 19. Pneumatic Caliper Disc Brakes Sales Market by Company in 2022 (K Units)
- Figure 20. Global Pneumatic Caliper Disc Brakes Sales Market Share by Company in 2022
- Figure 21. Pneumatic Caliper Disc Brakes Revenue Market by Company in 2022 (\$ Million)
- Figure 22. Global Pneumatic Caliper Disc Brakes Revenue Market Share by Company in 2022
- Figure 23. Global Pneumatic Caliper Disc Brakes Sales Market Share by Geographic Region (2018-2023)
- Figure 24. Global Pneumatic Caliper Disc Brakes Revenue Market Share by



#### Geographic Region in 2022

- Figure 25. Americas Pneumatic Caliper Disc Brakes Sales 2018-2023 (K Units)
- Figure 26. Americas Pneumatic Caliper Disc Brakes Revenue 2018-2023 (\$ Millions)
- Figure 27. APAC Pneumatic Caliper Disc Brakes Sales 2018-2023 (K Units)
- Figure 28. APAC Pneumatic Caliper Disc Brakes Revenue 2018-2023 (\$ Millions)
- Figure 29. Europe Pneumatic Caliper Disc Brakes Sales 2018-2023 (K Units)
- Figure 30. Europe Pneumatic Caliper Disc Brakes Revenue 2018-2023 (\$ Millions)
- Figure 31. Middle East & Africa Pneumatic Caliper Disc Brakes Sales 2018-2023 (K Units)
- Figure 32. Middle East & Africa Pneumatic Caliper Disc Brakes Revenue 2018-2023 (\$ Millions)
- Figure 33. Americas Pneumatic Caliper Disc Brakes Sales Market Share by Country in 2022
- Figure 34. Americas Pneumatic Caliper Disc Brakes Revenue Market Share by Country in 2022
- Figure 35. Americas Pneumatic Caliper Disc Brakes Sales Market Share by Type (2018-2023)
- Figure 36. Americas Pneumatic Caliper Disc Brakes Sales Market Share by Application (2018-2023)
- Figure 37. United States Pneumatic Caliper Disc Brakes Revenue Growth 2018-2023 (\$ Millions)
- Figure 38. Canada Pneumatic Caliper Disc Brakes Revenue Growth 2018-2023 (\$ Millions)
- Figure 39. Mexico Pneumatic Caliper Disc Brakes Revenue Growth 2018-2023 (\$ Millions)
- Figure 40. Brazil Pneumatic Caliper Disc Brakes Revenue Growth 2018-2023 (\$ Millions)
- Figure 41. APAC Pneumatic Caliper Disc Brakes Sales Market Share by Region in 2022
- Figure 42. APAC Pneumatic Caliper Disc Brakes Revenue Market Share by Regions in 2022
- Figure 43. APAC Pneumatic Caliper Disc Brakes Sales Market Share by Type (2018-2023)
- Figure 44. APAC Pneumatic Caliper Disc Brakes Sales Market Share by Application (2018-2023)
- Figure 45. China Pneumatic Caliper Disc Brakes Revenue Growth 2018-2023 (\$ Millions)
- Figure 46. Japan Pneumatic Caliper Disc Brakes Revenue Growth 2018-2023 (\$ Millions)
- Figure 47. South Korea Pneumatic Caliper Disc Brakes Revenue Growth 2018-2023 (\$



#### Millions)

- Figure 48. Southeast Asia Pneumatic Caliper Disc Brakes Revenue Growth 2018-2023 (\$ Millions)
- Figure 49. India Pneumatic Caliper Disc Brakes Revenue Growth 2018-2023 (\$ Millions)
- Figure 50. Australia Pneumatic Caliper Disc Brakes Revenue Growth 2018-2023 (\$ Millions)
- Figure 51. China Taiwan Pneumatic Caliper Disc Brakes Revenue Growth 2018-2023 (\$ Millions)
- Figure 52. Europe Pneumatic Caliper Disc Brakes Sales Market Share by Country in 2022
- Figure 53. Europe Pneumatic Caliper Disc Brakes Revenue Market Share by Country in 2022
- Figure 54. Europe Pneumatic Caliper Disc Brakes Sales Market Share by Type (2018-2023)
- Figure 55. Europe Pneumatic Caliper Disc Brakes Sales Market Share by Application (2018-2023)
- Figure 56. Germany Pneumatic Caliper Disc Brakes Revenue Growth 2018-2023 (\$ Millions)
- Figure 57. France Pneumatic Caliper Disc Brakes Revenue Growth 2018-2023 (\$ Millions)
- Figure 58. UK Pneumatic Caliper Disc Brakes Revenue Growth 2018-2023 (\$ Millions)
- Figure 59. Italy Pneumatic Caliper Disc Brakes Revenue Growth 2018-2023 (\$ Millions)
- Figure 60. Russia Pneumatic Caliper Disc Brakes Revenue Growth 2018-2023 (\$ Millions)
- Figure 61. Middle East & Africa Pneumatic Caliper Disc Brakes Sales Market Share by Country in 2022
- Figure 62. Middle East & Africa Pneumatic Caliper Disc Brakes Revenue Market Share by Country in 2022
- Figure 63. Middle East & Africa Pneumatic Caliper Disc Brakes Sales Market Share by Type (2018-2023)
- Figure 64. Middle East & Africa Pneumatic Caliper Disc Brakes Sales Market Share by Application (2018-2023)
- Figure 65. Egypt Pneumatic Caliper Disc Brakes Revenue Growth 2018-2023 (\$ Millions)
- Figure 66. South Africa Pneumatic Caliper Disc Brakes Revenue Growth 2018-2023 (\$ Millions)
- Figure 67. Israel Pneumatic Caliper Disc Brakes Revenue Growth 2018-2023 (\$ Millions)
- Figure 68. Turkey Pneumatic Caliper Disc Brakes Revenue Growth 2018-2023 (\$



Millions)

Figure 69. GCC Country Pneumatic Caliper Disc Brakes Revenue Growth 2018-2023 (\$ Millions)

Figure 70. Manufacturing Cost Structure Analysis of Pneumatic Caliper Disc Brakes in 2022

Figure 71. Manufacturing Process Analysis of Pneumatic Caliper Disc Brakes

Figure 72. Industry Chain Structure of Pneumatic Caliper Disc Brakes

Figure 73. Channels of Distribution

Figure 74. Global Pneumatic Caliper Disc Brakes Sales Market Forecast by Region (2024-2029)

Figure 75. Global Pneumatic Caliper Disc Brakes Revenue Market Share Forecast by Region (2024-2029)

Figure 76. Global Pneumatic Caliper Disc Brakes Sales Market Share Forecast by Type (2024-2029)

Figure 77. Global Pneumatic Caliper Disc Brakes Revenue Market Share Forecast by Type (2024-2029)

Figure 78. Global Pneumatic Caliper Disc Brakes Sales Market Share Forecast by Application (2024-2029)

Figure 79. Global Pneumatic Caliper Disc Brakes Revenue Market Share Forecast by Application (2024-2029)



#### I would like to order

Product name: Global Pneumatic Caliper Disc Brakes Market Growth 2023-2029

Product link: https://marketpublishers.com/r/G4448C4A4BBEEN.html

Price: US\$ 3,660.00 (Single User License / Electronic Delivery)

If you want to order Corporate License or Hard Copy, please, contact our Customer

Service:

info@marketpublishers.com

## **Payment**

To pay by Credit Card (Visa, MasterCard, American Express, PayPal), please, click button on product page <a href="https://marketpublishers.com/r/G4448C4A4BBEEN.html">https://marketpublishers.com/r/G4448C4A4BBEEN.html</a>

To pay by Wire Transfer, please, fill in your contact details in the form below:

First name:	
Last name:	
Email:	
Company:	
Address:	
City:	
Zip code:	
Country:	
Tel:	
Fax:	
Your message:	
	**All fields are required
	Custumer signature

Please, note that by ordering from marketpublishers.com you are agreeing to our Terms & Conditions at <a href="https://marketpublishers.com/docs/terms.html">https://marketpublishers.com/docs/terms.html</a>

To place an order via fax simply print this form, fill in the information below and fax the completed form to +44 20 7900 3970