

Global PMMA Intraocular Lens Market Growth 2023-2029

https://marketpublishers.com/r/GD0529F318BEN.html

Date: March 2023

Pages: 118

Price: US\$ 3,660.00 (Single User License)

ID: GD0529F318BEN

Abstracts

The report requires updating with new data and is sent in 48 hours after order is placed.

This report studies the PMMA Intraocular Lens (IOL) market. Intraocular lens (IOL) is a lens implanted in the eye used to treat cataracts or myopia. The most common type of IOL is the pseudophakic IOL. These are implanted during cataract surgery, after the cloudy crystalline lens (otherwise known as a cataract) has been removed. The pseudophakic IOL replaces the original crystalline lens, and provides the light focusing function originally undertaken by the crystalline lens. The second type of IOL, more commonly known as a phakic intraocular lens (PIOL), is a lens which is placed over the existing natural lens, and is used in refractive surgery to change the eye's optical power as a treatment for myopia, or nearsightedness. IOL usually consist of a small plastic lens with plastic side struts, called haptics, to hold the lens in place within the capsular bag inside the eye. IOL were conventionally made of an inflexible material (PMMA), although this has largely been superseded by the use of flexible materials. Most IOL fitted today are fixed monofocal lenses matched to distance vision. However, other types are available, such as multifocal IOL which provide the patient with multiplefocused vision at far and reading distance, and adaptive IOL which provide the patient with limited visual accommodation.

LPI (LP Information)' newest research report, the "PMMA Intraocular Lens Industry Forecast" looks at past sales and reviews total world PMMA Intraocular Lens sales in 2022, providing a comprehensive analysis by region and market sector of projected PMMA Intraocular Lens sales for 2023 through 2029. With PMMA Intraocular Lens sales broken down by region, market sector and sub-sector, this report provides a detailed analysis in US\$ millions of the world PMMA Intraocular Lens industry.



This Insight Report provides a comprehensive analysis of the global PMMA Intraocular Lens landscape and highlights key trends related to product segmentation, company formation, revenue, and market share, latest development, and M&A activity. This report also analyzes the strategies of leading global companies with a focus on PMMA Intraocular Lens portfolios and capabilities, market entry strategies, market positions, and geographic footprints, to better understand these firms' unique position in an accelerating global PMMA Intraocular Lens market.

This Insight Report evaluates the key market trends, drivers, and affecting factors shaping the global outlook for PMMA Intraocular Lens and breaks down the forecast by type, by application, geography, and market size to highlight emerging pockets of opportunity. With a transparent methodology based on hundreds of bottom-up qualitative and quantitative market inputs, this study forecast offers a highly nuanced view of the current state and future trajectory in the global PMMA Intraocular Lens.

The global PMMA Intraocular Lens market size is projected to grow from US\$ million in 2022 to US\$ million in 2029; it is expected to grow at a CAGR of % from 2023 to 2029.

United States market for PMMA Intraocular Lens is estimated to increase from US\$ million in 2022 to US\$ million by 2029, at a CAGR of % from 2023 through 2029.

China market for PMMA Intraocular Lens is estimated to increase from US\$ million in 2022 to US\$ million by 2029, at a CAGR of % from 2023 through 2029.

Europe market for PMMA Intraocular Lens is estimated to increase from US\$ million in 2022 to US\$ million by 2029, at a CAGR of % from 2023 through 2029.

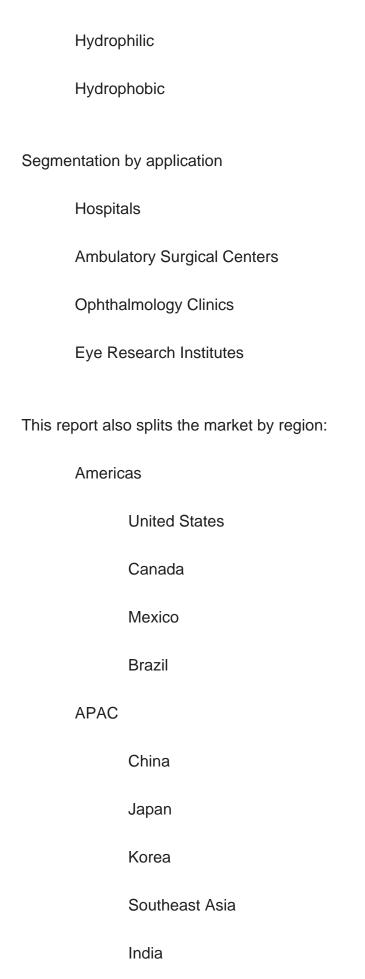
Global key PMMA Intraocular Lens players cover ALCON, AMO(Abbott), Bausch + Lomb, HOYA, CARL Zeiss, Ophtec, Rayner, STAAR and Lenstec, etc. In terms of revenue, the global two largest companies occupied for a share nearly % in 2022.

This report presents a comprehensive overview, market shares, and growth opportunities of PMMA Intraocular Lens market by product type, application, key manufacturers and key regions and countries.

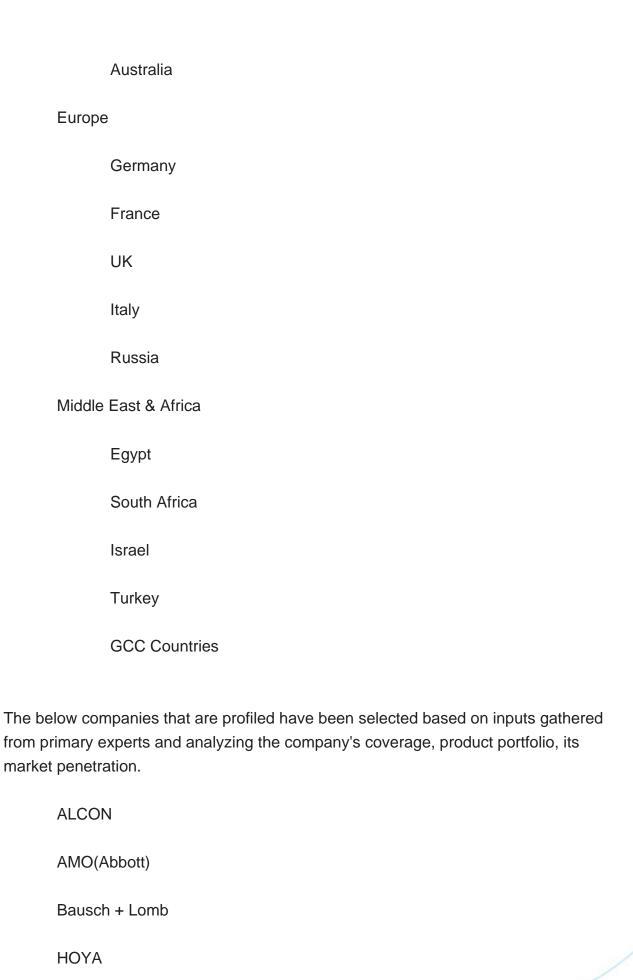
Market Segmentation:

Segmentation by type

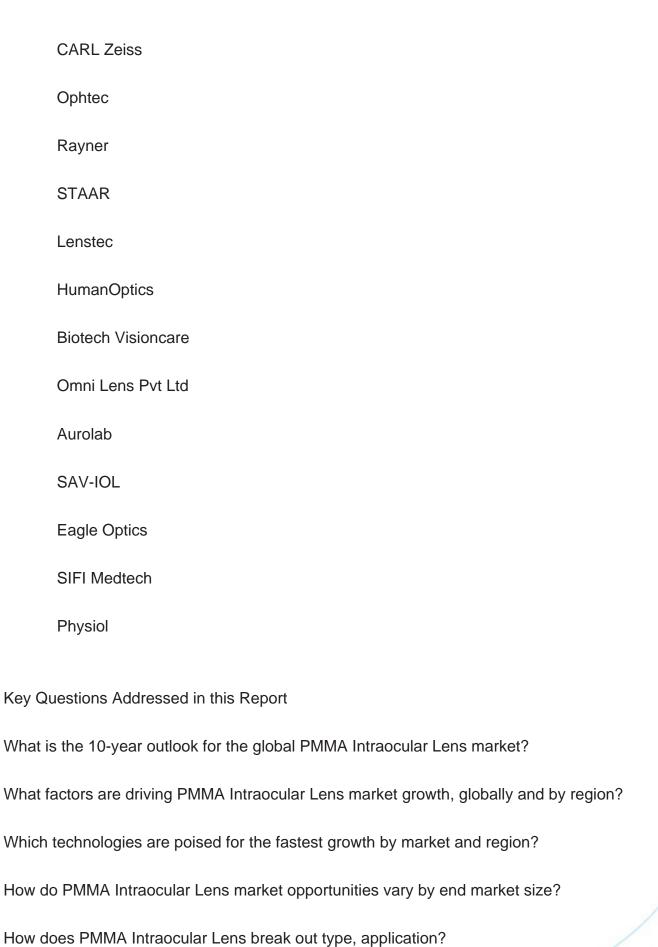












Global PMMA Intraocular Lens Market Growth 2023-2029



What are the influences of COVID-19 and Russia-Ukraine war?



Contents

1 SCOPE OF THE REPORT

- 1.1 Market Introduction
- 1.2 Years Considered
- 1.3 Research Objectives
- 1.4 Market Research Methodology
- 1.5 Research Process and Data Source
- 1.6 Economic Indicators
- 1.7 Currency Considered
- 1.8 Market Estimation Caveats

2 EXECUTIVE SUMMARY

- 2.1 World Market Overview
- 2.1.1 Global PMMA Intraocular Lens Annual Sales 2018-2029
- 2.1.2 World Current & Future Analysis for PMMA Intraocular Lens by Geographic Region, 2018, 2022 & 2029
- 2.1.3 World Current & Future Analysis for PMMA Intraocular Lens by Country/Region, 2018, 2022 & 2029
- 2.2 PMMA Intraocular Lens Segment by Type
 - 2.2.1 Hydrophilic
 - 2.2.2 Hydrophobic
- 2.3 PMMA Intraocular Lens Sales by Type
 - 2.3.1 Global PMMA Intraocular Lens Sales Market Share by Type (2018-2023)
 - 2.3.2 Global PMMA Intraocular Lens Revenue and Market Share by Type (2018-2023)
 - 2.3.3 Global PMMA Intraocular Lens Sale Price by Type (2018-2023)
- 2.4 PMMA Intraocular Lens Segment by Application
 - 2.4.1 Hospitals
 - 2.4.2 Ambulatory Surgical Centers
 - 2.4.3 Ophthalmology Clinics
 - 2.4.4 Eye Research Institutes
- 2.5 PMMA Intraocular Lens Sales by Application
 - 2.5.1 Global PMMA Intraocular Lens Sale Market Share by Application (2018-2023)
- 2.5.2 Global PMMA Intraocular Lens Revenue and Market Share by Application (2018-2023)
 - 2.5.3 Global PMMA Intraocular Lens Sale Price by Application (2018-2023)



3 GLOBAL PMMA INTRAOCULAR LENS BY COMPANY

- 3.1 Global PMMA Intraocular Lens Breakdown Data by Company
- 3.1.1 Global PMMA Intraocular Lens Annual Sales by Company (2018-2023)
- 3.1.2 Global PMMA Intraocular Lens Sales Market Share by Company (2018-2023)
- 3.2 Global PMMA Intraocular Lens Annual Revenue by Company (2018-2023)
- 3.2.1 Global PMMA Intraocular Lens Revenue by Company (2018-2023)
- 3.2.2 Global PMMA Intraocular Lens Revenue Market Share by Company (2018-2023)
- 3.3 Global PMMA Intraocular Lens Sale Price by Company
- 3.4 Key Manufacturers PMMA Intraocular Lens Producing Area Distribution, Sales Area, Product Type
 - 3.4.1 Key Manufacturers PMMA Intraocular Lens Product Location Distribution
 - 3.4.2 Players PMMA Intraocular Lens Products Offered
- 3.5 Market Concentration Rate Analysis
 - 3.5.1 Competition Landscape Analysis
 - 3.5.2 Concentration Ratio (CR3, CR5 and CR10) & (2018-2023)
- 3.6 New Products and Potential Entrants
- 3.7 Mergers & Acquisitions, Expansion

4 WORLD HISTORIC REVIEW FOR PMMA INTRAOCULAR LENS BY GEOGRAPHIC REGION

- 4.1 World Historic PMMA Intraocular Lens Market Size by Geographic Region (2018-2023)
- 4.1.1 Global PMMA Intraocular Lens Annual Sales by Geographic Region (2018-2023)
- 4.1.2 Global PMMA Intraocular Lens Annual Revenue by Geographic Region (2018-2023)
- 4.2 World Historic PMMA Intraocular Lens Market Size by Country/Region (2018-2023)
- 4.2.1 Global PMMA Intraocular Lens Annual Sales by Country/Region (2018-2023)
- 4.2.2 Global PMMA Intraocular Lens Annual Revenue by Country/Region (2018-2023)
- 4.3 Americas PMMA Intraocular Lens Sales Growth
- 4.4 APAC PMMA Intraocular Lens Sales Growth
- 4.5 Europe PMMA Intraocular Lens Sales Growth
- 4.6 Middle East & Africa PMMA Intraocular Lens Sales Growth

5 AMERICAS

- 5.1 Americas PMMA Intraocular Lens Sales by Country
 - 5.1.1 Americas PMMA Intraocular Lens Sales by Country (2018-2023)



- 5.1.2 Americas PMMA Intraocular Lens Revenue by Country (2018-2023)
- 5.2 Americas PMMA Intraocular Lens Sales by Type
- 5.3 Americas PMMA Intraocular Lens Sales by Application
- 5.4 United States
- 5.5 Canada
- 5.6 Mexico
- 5.7 Brazil

6 APAC

- 6.1 APAC PMMA Intraocular Lens Sales by Region
 - 6.1.1 APAC PMMA Intraocular Lens Sales by Region (2018-2023)
 - 6.1.2 APAC PMMA Intraocular Lens Revenue by Region (2018-2023)
- 6.2 APAC PMMA Intraocular Lens Sales by Type
- 6.3 APAC PMMA Intraocular Lens Sales by Application
- 6.4 China
- 6.5 Japan
- 6.6 South Korea
- 6.7 Southeast Asia
- 6.8 India
- 6.9 Australia
- 6.10 China Taiwan

7 EUROPE

- 7.1 Europe PMMA Intraocular Lens by Country
 - 7.1.1 Europe PMMA Intraocular Lens Sales by Country (2018-2023)
 - 7.1.2 Europe PMMA Intraocular Lens Revenue by Country (2018-2023)
- 7.2 Europe PMMA Intraocular Lens Sales by Type
- 7.3 Europe PMMA Intraocular Lens Sales by Application
- 7.4 Germany
- 7.5 France
- 7.6 UK
- 7.7 Italy
- 7.8 Russia

8 MIDDLE EAST & AFRICA

8.1 Middle East & Africa PMMA Intraocular Lens by Country



- 8.1.1 Middle East & Africa PMMA Intraocular Lens Sales by Country (2018-2023)
- 8.1.2 Middle East & Africa PMMA Intraocular Lens Revenue by Country (2018-2023)
- 8.2 Middle East & Africa PMMA Intraocular Lens Sales by Type
- 8.3 Middle East & Africa PMMA Intraocular Lens Sales by Application
- 8.4 Egypt
- 8.5 South Africa
- 8.6 Israel
- 8.7 Turkey
- 8.8 GCC Countries

9 MARKET DRIVERS, CHALLENGES AND TRENDS

- 9.1 Market Drivers & Growth Opportunities
- 9.2 Market Challenges & Risks
- 9.3 Industry Trends

10 MANUFACTURING COST STRUCTURE ANALYSIS

- 10.1 Raw Material and Suppliers
- 10.2 Manufacturing Cost Structure Analysis of PMMA Intraocular Lens
- 10.3 Manufacturing Process Analysis of PMMA Intraocular Lens
- 10.4 Industry Chain Structure of PMMA Intraocular Lens

11 MARKETING, DISTRIBUTORS AND CUSTOMER

- 11.1 Sales Channel
 - 11.1.1 Direct Channels
 - 11.1.2 Indirect Channels
- 11.2 PMMA Intraocular Lens Distributors
- 11.3 PMMA Intraocular Lens Customer

12 WORLD FORECAST REVIEW FOR PMMA INTRAOCULAR LENS BY GEOGRAPHIC REGION

- 12.1 Global PMMA Intraocular Lens Market Size Forecast by Region
 - 12.1.1 Global PMMA Intraocular Lens Forecast by Region (2024-2029)
- 12.1.2 Global PMMA Intraocular Lens Annual Revenue Forecast by Region (2024-2029)
- 12.2 Americas Forecast by Country



- 12.3 APAC Forecast by Region
- 12.4 Europe Forecast by Country
- 12.5 Middle East & Africa Forecast by Country
- 12.6 Global PMMA Intraocular Lens Forecast by Type
- 12.7 Global PMMA Intraocular Lens Forecast by Application

13 KEY PLAYERS ANALYSIS

- **13.1 ALCON**
 - 13.1.1 ALCON Company Information
 - 13.1.2 ALCON PMMA Intraocular Lens Product Portfolios and Specifications
- 13.1.3 ALCON PMMA Intraocular Lens Sales, Revenue, Price and Gross Margin (2018-2023)
 - 13.1.4 ALCON Main Business Overview
 - 13.1.5 ALCON Latest Developments
- 13.2 AMO(Abbott)
 - 13.2.1 AMO(Abbott) Company Information
 - 13.2.2 AMO(Abbott) PMMA Intraocular Lens Product Portfolios and Specifications
- 13.2.3 AMO(Abbott) PMMA Intraocular Lens Sales, Revenue, Price and Gross Margin (2018-2023)
 - 13.2.4 AMO(Abbott) Main Business Overview
 - 13.2.5 AMO(Abbott) Latest Developments
- 13.3 Bausch + Lomb
 - 13.3.1 Bausch + Lomb Company Information
 - 13.3.2 Bausch + Lomb PMMA Intraocular Lens Product Portfolios and Specifications
- 13.3.3 Bausch + Lomb PMMA Intraocular Lens Sales, Revenue, Price and Gross Margin (2018-2023)
 - 13.3.4 Bausch + Lomb Main Business Overview
 - 13.3.5 Bausch + Lomb Latest Developments
- **13.4 HOYA**
 - 13.4.1 HOYA Company Information
 - 13.4.2 HOYA PMMA Intraocular Lens Product Portfolios and Specifications
- 13.4.3 HOYA PMMA Intraocular Lens Sales, Revenue, Price and Gross Margin (2018-2023)
 - 13.4.4 HOYA Main Business Overview
 - 13.4.5 HOYA Latest Developments
- 13.5 CARL Zeiss
 - 13.5.1 CARL Zeiss Company Information
 - 13.5.2 CARL Zeiss PMMA Intraocular Lens Product Portfolios and Specifications



- 13.5.3 CARL Zeiss PMMA Intraocular Lens Sales, Revenue, Price and Gross Margin (2018-2023)
 - 13.5.4 CARL Zeiss Main Business Overview
 - 13.5.5 CARL Zeiss Latest Developments
- 13.6 Ophtec
 - 13.6.1 Ophtec Company Information
 - 13.6.2 Ophtec PMMA Intraocular Lens Product Portfolios and Specifications
- 13.6.3 Ophtec PMMA Intraocular Lens Sales, Revenue, Price and Gross Margin (2018-2023)
 - 13.6.4 Ophtec Main Business Overview
 - 13.6.5 Ophtec Latest Developments
- 13.7 Rayner
 - 13.7.1 Rayner Company Information
- 13.7.2 Rayner PMMA Intraocular Lens Product Portfolios and Specifications
- 13.7.3 Rayner PMMA Intraocular Lens Sales, Revenue, Price and Gross Margin (2018-2023)
 - 13.7.4 Rayner Main Business Overview
 - 13.7.5 Rayner Latest Developments
- **13.8 STAAR**
 - 13.8.1 STAAR Company Information
 - 13.8.2 STAAR PMMA Intraocular Lens Product Portfolios and Specifications
- 13.8.3 STAAR PMMA Intraocular Lens Sales, Revenue, Price and Gross Margin (2018-2023)
 - 13.8.4 STAAR Main Business Overview
 - 13.8.5 STAAR Latest Developments
- 13.9 Lenstec
 - 13.9.1 Lenstec Company Information
 - 13.9.2 Lenstec PMMA Intraocular Lens Product Portfolios and Specifications
- 13.9.3 Lenstec PMMA Intraocular Lens Sales, Revenue, Price and Gross Margin (2018-2023)
 - 13.9.4 Lenstec Main Business Overview
 - 13.9.5 Lenstec Latest Developments
- 13.10 HumanOptics
 - 13.10.1 HumanOptics Company Information
 - 13.10.2 HumanOptics PMMA Intraocular Lens Product Portfolios and Specifications
- 13.10.3 HumanOptics PMMA Intraocular Lens Sales, Revenue, Price and Gross Margin (2018-2023)
 - 13.10.4 HumanOptics Main Business Overview
- 13.10.5 HumanOptics Latest Developments



- 13.11 Biotech Visioncare
 - 13.11.1 Biotech Visioncare Company Information
 - 13.11.2 Biotech Visioncare PMMA Intraocular Lens Product Portfolios and

Specifications

- 13.11.3 Biotech Visioncare PMMA Intraocular Lens Sales, Revenue, Price and Gross Margin (2018-2023)
 - 13.11.4 Biotech Visioncare Main Business Overview
 - 13.11.5 Biotech Visioncare Latest Developments
- 13.12 Omni Lens Pvt Ltd
 - 13.12.1 Omni Lens Pvt Ltd Company Information
- 13.12.2 Omni Lens Pvt Ltd PMMA Intraocular Lens Product Portfolios and

Specifications

- 13.12.3 Omni Lens Pvt Ltd PMMA Intraocular Lens Sales, Revenue, Price and Gross Margin (2018-2023)
 - 13.12.4 Omni Lens Pvt Ltd Main Business Overview
 - 13.12.5 Omni Lens Pvt Ltd Latest Developments
- 13.13 Aurolab
 - 13.13.1 Aurolab Company Information
 - 13.13.2 Aurolab PMMA Intraocular Lens Product Portfolios and Specifications
- 13.13.3 Aurolab PMMA Intraocular Lens Sales, Revenue, Price and Gross Margin (2018-2023)
 - 13.13.4 Aurolab Main Business Overview
 - 13.13.5 Aurolab Latest Developments
- 13.14 SAV-IOL
 - 13.14.1 SAV-IOL Company Information
 - 13.14.2 SAV-IOL PMMA Intraocular Lens Product Portfolios and Specifications
- 13.14.3 SAV-IOL PMMA Intraocular Lens Sales, Revenue, Price and Gross Margin (2018-2023)
 - 13.14.4 SAV-IOL Main Business Overview
 - 13.14.5 SAV-IOL Latest Developments
- 13.15 Eagle Optics
 - 13.15.1 Eagle Optics Company Information
 - 13.15.2 Eagle Optics PMMA Intraocular Lens Product Portfolios and Specifications
- 13.15.3 Eagle Optics PMMA Intraocular Lens Sales, Revenue, Price and Gross Margin (2018-2023)
 - 13.15.4 Eagle Optics Main Business Overview
 - 13.15.5 Eagle Optics Latest Developments
- 13.16 SIFI Medtech
- 13.16.1 SIFI Medtech Company Information



- 13.16.2 SIFI Medtech PMMA Intraocular Lens Product Portfolios and Specifications
- 13.16.3 SIFI Medtech PMMA Intraocular Lens Sales, Revenue, Price and Gross Margin (2018-2023)
 - 13.16.4 SIFI Medtech Main Business Overview
 - 13.16.5 SIFI Medtech Latest Developments
- 13.17 Physiol
 - 13.17.1 Physiol Company Information
 - 13.17.2 Physiol PMMA Intraocular Lens Product Portfolios and Specifications
- 13.17.3 Physiol PMMA Intraocular Lens Sales, Revenue, Price and Gross Margin (2018-2023)
 - 13.17.4 Physiol Main Business Overview
 - 13.17.5 Physiol Latest Developments

14 RESEARCH FINDINGS AND CONCLUSION



List Of Tables

LIST OF TABLES

- Table 1. PMMA Intraocular Lens Annual Sales CAGR by Geographic Region (2018, 2022 & 2029) & (\$ millions)
- Table 2. PMMA Intraocular Lens Annual Sales CAGR by Country/Region (2018, 2022 & 2029) & (\$ millions)
- Table 3. Major Players of Hydrophilic
- Table 4. Major Players of Hydrophobic
- Table 5. Global PMMA Intraocular Lens Sales by Type (2018-2023) & (K Units)
- Table 6. Global PMMA Intraocular Lens Sales Market Share by Type (2018-2023)
- Table 7. Global PMMA Intraocular Lens Revenue by Type (2018-2023) & (\$ million)
- Table 8. Global PMMA Intraocular Lens Revenue Market Share by Type (2018-2023)
- Table 9. Global PMMA Intraocular Lens Sale Price by Type (2018-2023) & (USD/Unit)
- Table 10. Global PMMA Intraocular Lens Sales by Application (2018-2023) & (K Units)
- Table 11. Global PMMA Intraocular Lens Sales Market Share by Application (2018-2023)
- Table 12. Global PMMA Intraocular Lens Revenue by Application (2018-2023)
- Table 13. Global PMMA Intraocular Lens Revenue Market Share by Application (2018-2023)
- Table 14. Global PMMA Intraocular Lens Sale Price by Application (2018-2023) & (USD/Unit)
- Table 15. Global PMMA Intraocular Lens Sales by Company (2018-2023) & (K Units)
- Table 16. Global PMMA Intraocular Lens Sales Market Share by Company (2018-2023)
- Table 17. Global PMMA Intraocular Lens Revenue by Company (2018-2023) (\$ Millions)
- Table 18. Global PMMA Intraocular Lens Revenue Market Share by Company (2018-2023)
- Table 19. Global PMMA Intraocular Lens Sale Price by Company (2018-2023) & (USD/Unit)
- Table 20. Key Manufacturers PMMA Intraocular Lens Producing Area Distribution and Sales Area
- Table 21. Players PMMA Intraocular Lens Products Offered
- Table 22. PMMA Intraocular Lens Concentration Ratio (CR3, CR5 and CR10) & (2018-2023)
- Table 23. New Products and Potential Entrants
- Table 24. Mergers & Acquisitions, Expansion
- Table 25. Global PMMA Intraocular Lens Sales by Geographic Region (2018-2023) &



(K Units)

- Table 26. Global PMMA Intraocular Lens Sales Market Share Geographic Region (2018-2023)
- Table 27. Global PMMA Intraocular Lens Revenue by Geographic Region (2018-2023) & (\$ millions)
- Table 28. Global PMMA Intraocular Lens Revenue Market Share by Geographic Region (2018-2023)
- Table 29. Global PMMA Intraocular Lens Sales by Country/Region (2018-2023) & (K Units)
- Table 30. Global PMMA Intraocular Lens Sales Market Share by Country/Region (2018-2023)
- Table 31. Global PMMA Intraocular Lens Revenue by Country/Region (2018-2023) & (\$ millions)
- Table 32. Global PMMA Intraocular Lens Revenue Market Share by Country/Region (2018-2023)
- Table 33. Americas PMMA Intraocular Lens Sales by Country (2018-2023) & (K Units)
- Table 34. Americas PMMA Intraocular Lens Sales Market Share by Country (2018-2023)
- Table 35. Americas PMMA Intraocular Lens Revenue by Country (2018-2023) & (\$ Millions)
- Table 36. Americas PMMA Intraocular Lens Revenue Market Share by Country (2018-2023)
- Table 37. Americas PMMA Intraocular Lens Sales by Type (2018-2023) & (K Units)
- Table 38. Americas PMMA Intraocular Lens Sales by Application (2018-2023) & (K Units)
- Table 39. APAC PMMA Intraocular Lens Sales by Region (2018-2023) & (K Units)
- Table 40. APAC PMMA Intraocular Lens Sales Market Share by Region (2018-2023)
- Table 41. APAC PMMA Intraocular Lens Revenue by Region (2018-2023) & (\$ Millions)
- Table 42. APAC PMMA Intraocular Lens Revenue Market Share by Region (2018-2023)
- Table 43. APAC PMMA Intraocular Lens Sales by Type (2018-2023) & (K Units)
- Table 44. APAC PMMA Intraocular Lens Sales by Application (2018-2023) & (K Units)
- Table 45. Europe PMMA Intraocular Lens Sales by Country (2018-2023) & (K Units)
- Table 46. Europe PMMA Intraocular Lens Sales Market Share by Country (2018-2023)
- Table 47. Europe PMMA Intraocular Lens Revenue by Country (2018-2023) & (\$ Millions)
- Table 48. Europe PMMA Intraocular Lens Revenue Market Share by Country (2018-2023)
- Table 49. Europe PMMA Intraocular Lens Sales by Type (2018-2023) & (K Units)
- Table 50. Europe PMMA Intraocular Lens Sales by Application (2018-2023) & (K Units)



- Table 51. Middle East & Africa PMMA Intraocular Lens Sales by Country (2018-2023) & (K Units)
- Table 52. Middle East & Africa PMMA Intraocular Lens Sales Market Share by Country (2018-2023)
- Table 53. Middle East & Africa PMMA Intraocular Lens Revenue by Country (2018-2023) & (\$ Millions)
- Table 54. Middle East & Africa PMMA Intraocular Lens Revenue Market Share by Country (2018-2023)
- Table 55. Middle East & Africa PMMA Intraocular Lens Sales by Type (2018-2023) & (K Units)
- Table 56. Middle East & Africa PMMA Intraocular Lens Sales by Application (2018-2023) & (K Units)
- Table 57. Key Market Drivers & Growth Opportunities of PMMA Intraocular Lens
- Table 58. Key Market Challenges & Risks of PMMA Intraocular Lens
- Table 59. Key Industry Trends of PMMA Intraocular Lens
- Table 60. PMMA Intraocular Lens Raw Material
- Table 61. Key Suppliers of Raw Materials
- Table 62. PMMA Intraocular Lens Distributors List
- Table 63. PMMA Intraocular Lens Customer List
- Table 64. Global PMMA Intraocular Lens Sales Forecast by Region (2024-2029) & (K Units)
- Table 65. Global PMMA Intraocular Lens Revenue Forecast by Region (2024-2029) & (\$ millions)
- Table 66. Americas PMMA Intraocular Lens Sales Forecast by Country (2024-2029) & (K Units)
- Table 67. Americas PMMA Intraocular Lens Revenue Forecast by Country (2024-2029) & (\$ millions)
- Table 68. APAC PMMA Intraocular Lens Sales Forecast by Region (2024-2029) & (K Units)
- Table 69. APAC PMMA Intraocular Lens Revenue Forecast by Region (2024-2029) & (\$ millions)
- Table 70. Europe PMMA Intraocular Lens Sales Forecast by Country (2024-2029) & (K Units)
- Table 71. Europe PMMA Intraocular Lens Revenue Forecast by Country (2024-2029) & (\$ millions)
- Table 72. Middle East & Africa PMMA Intraocular Lens Sales Forecast by Country (2024-2029) & (K Units)
- Table 73. Middle East & Africa PMMA Intraocular Lens Revenue Forecast by Country (2024-2029) & (\$ millions)



Table 74. Global PMMA Intraocular Lens Sales Forecast by Type (2024-2029) & (K Units)

Table 75. Global PMMA Intraocular Lens Revenue Forecast by Type (2024-2029) & (\$ Millions)

Table 76. Global PMMA Intraocular Lens Sales Forecast by Application (2024-2029) & (K Units)

Table 77. Global PMMA Intraocular Lens Revenue Forecast by Application (2024-2029) & (\$ Millions)

Table 78. ALCON Basic Information, PMMA Intraocular Lens Manufacturing Base, Sales Area and Its Competitors

Table 79. ALCON PMMA Intraocular Lens Product Portfolios and Specifications

Table 80. ALCON PMMA Intraocular Lens Sales (K Units), Revenue (\$ Million), Price (USD/Unit) and Gross Margin (2018-2023)

Table 81. ALCON Main Business

Table 82. ALCON Latest Developments

Table 83. AMO(Abbott) Basic Information, PMMA Intraocular Lens Manufacturing Base, Sales Area and Its Competitors

Table 84. AMO(Abbott) PMMA Intraocular Lens Product Portfolios and Specifications

Table 85. AMO(Abbott) PMMA Intraocular Lens Sales (K Units), Revenue (\$ Million),

Price (USD/Unit) and Gross Margin (2018-2023)

Table 86. AMO(Abbott) Main Business

Table 87. AMO(Abbott) Latest Developments

Table 88. Bausch + Lomb Basic Information, PMMA Intraocular Lens Manufacturing

Base, Sales Area and Its Competitors

Table 89. Bausch + Lomb PMMA Intraocular Lens Product Portfolios and Specifications

Table 90. Bausch + Lomb PMMA Intraocular Lens Sales (K Units), Revenue (\$ Million),

Price (USD/Unit) and Gross Margin (2018-2023)

Table 91. Bausch + Lomb Main Business

Table 92. Bausch + Lomb Latest Developments

Table 93. HOYA Basic Information, PMMA Intraocular Lens Manufacturing Base, Sales Area and Its Competitors

Table 94. HOYA PMMA Intraocular Lens Product Portfolios and Specifications

Table 95. HOYA PMMA Intraocular Lens Sales (K Units), Revenue (\$ Million), Price (USD/Unit) and Gross Margin (2018-2023)

Table 96. HOYA Main Business

Table 97. HOYA Latest Developments

Table 98. CARL Zeiss Basic Information, PMMA Intraocular Lens Manufacturing Base,

Sales Area and Its Competitors

Table 99. CARL Zeiss PMMA Intraocular Lens Product Portfolios and Specifications



Table 100. CARL Zeiss PMMA Intraocular Lens Sales (K Units), Revenue (\$ Million),

Price (USD/Unit) and Gross Margin (2018-2023)

Table 101. CARL Zeiss Main Business

Table 102. CARL Zeiss Latest Developments

Table 103. Ophtec Basic Information, PMMA Intraocular Lens Manufacturing Base,

Sales Area and Its Competitors

Table 104. Ophtec PMMA Intraocular Lens Product Portfolios and Specifications

Table 105. Ophtec PMMA Intraocular Lens Sales (K Units), Revenue (\$ Million), Price

(USD/Unit) and Gross Margin (2018-2023)

Table 106. Ophtec Main Business

Table 107. Ophtec Latest Developments

Table 108. Rayner Basic Information, PMMA Intraocular Lens Manufacturing Base,

Sales Area and Its Competitors

Table 109. Rayner PMMA Intraocular Lens Product Portfolios and Specifications

Table 110. Rayner PMMA Intraocular Lens Sales (K Units), Revenue (\$ Million), Price

(USD/Unit) and Gross Margin (2018-2023)

Table 111. Rayner Main Business

Table 112. Rayner Latest Developments

Table 113. STAAR Basic Information, PMMA Intraocular Lens Manufacturing Base,

Sales Area and Its Competitors

Table 114. STAAR PMMA Intraocular Lens Product Portfolios and Specifications

Table 115. STAAR PMMA Intraocular Lens Sales (K Units), Revenue (\$ Million), Price

(USD/Unit) and Gross Margin (2018-2023)

Table 116. STAAR Main Business

Table 117. STAAR Latest Developments

Table 118. Lenstec Basic Information, PMMA Intraocular Lens Manufacturing Base,

Sales Area and Its Competitors

Table 119. Lenstec PMMA Intraocular Lens Product Portfolios and Specifications

Table 120. Lenstec PMMA Intraocular Lens Sales (K Units), Revenue (\$ Million), Price

(USD/Unit) and Gross Margin (2018-2023)

Table 121. Lenstec Main Business

Table 122. Lenstec Latest Developments

Table 123. HumanOptics Basic Information, PMMA Intraocular Lens Manufacturing

Base, Sales Area and Its Competitors

Table 124. HumanOptics PMMA Intraocular Lens Product Portfolios and Specifications

Table 125. HumanOptics PMMA Intraocular Lens Sales (K Units), Revenue (\$ Million),

Price (USD/Unit) and Gross Margin (2018-2023)

Table 126. HumanOptics Main Business

Table 127. HumanOptics Latest Developments



Table 128. Biotech Visioncare Basic Information, PMMA Intraocular Lens Manufacturing Base, Sales Area and Its Competitors

Table 129. Biotech Visioncare PMMA Intraocular Lens Product Portfolios and Specifications

Table 130. Biotech Visioncare PMMA Intraocular Lens Sales (K Units), Revenue (\$ Million), Price (USD/Unit) and Gross Margin (2018-2023)

Table 131. Biotech Visioncare Main Business

Table 132. Biotech Visioncare Latest Developments

Table 133. Omni Lens Pvt Ltd Basic Information, PMMA Intraocular Lens Manufacturing

Base, Sales Area and Its Competitors

Table 134. Omni Lens Pvt Ltd PMMA Intraocular Lens Product Portfolios and Specifications

Table 135. Omni Lens Pvt Ltd PMMA Intraocular Lens Sales (K Units), Revenue (\$ Million), Price (USD/Unit) and Gross Margin (2018-2023)

Table 136. Omni Lens Pvt Ltd Main Business

Table 137. Omni Lens Pvt Ltd Latest Developments

Table 138. Aurolab Basic Information, PMMA Intraocular Lens Manufacturing Base,

Sales Area and Its Competitors

Table 139. Aurolab PMMA Intraocular Lens Product Portfolios and Specifications

Table 140. Aurolab PMMA Intraocular Lens Sales (K Units), Revenue (\$ Million), Price (USD/Unit) and Gross Margin (2018-2023)

Table 141. Aurolab Main Business

Table 142. Aurolab Latest Developments

Table 143. SAV-IOL Basic Information, PMMA Intraocular Lens Manufacturing Base,

Sales Area and Its Competitors

Table 144. SAV-IOL PMMA Intraocular Lens Product Portfolios and Specifications

Table 145. SAV-IOL PMMA Intraocular Lens Sales (K Units), Revenue (\$ Million), Price (USD/Unit) and Gross Margin (2018-2023)

Table 146. SAV-IOL Main Business

Table 147. SAV-IOL Latest Developments

Table 148. Eagle Optics Basic Information, PMMA Intraocular Lens Manufacturing

Base, Sales Area and Its Competitors

Table 149. Eagle Optics PMMA Intraocular Lens Product Portfolios and Specifications

Table 150. Eagle Optics PMMA Intraocular Lens Sales (K Units), Revenue (\$ Million),

Price (USD/Unit) and Gross Margin (2018-2023)

Table 151. Eagle Optics Main Business

Table 152. Eagle Optics Latest Developments

Table 153. SIFI Medtech Basic Information, PMMA Intraocular Lens Manufacturing

Base, Sales Area and Its Competitors



Table 154. SIFI Medtech PMMA Intraocular Lens Product Portfolios and Specifications

Table 155. SIFI Medtech PMMA Intraocular Lens Sales (K Units), Revenue (\$ Million),

Price (USD/Unit) and Gross Margin (2018-2023)

Table 156. SIFI Medtech Main Business

Table 157. SIFI Medtech Latest Developments

Table 158. Physiol Basic Information, PMMA Intraocular Lens Manufacturing Base,

Sales Area and Its Competitors

Table 159. Physiol PMMA Intraocular Lens Product Portfolios and Specifications

Table 160. Physiol PMMA Intraocular Lens Sales (K Units), Revenue (\$ Million), Price

(USD/Unit) and Gross Margin (2018-2023)

Table 161. Physiol Main Business

Table 162. Physiol Latest Developments



List Of Figures

LIST OF FIGURES

- Figure 1. Picture of PMMA Intraocular Lens
- Figure 2. PMMA Intraocular Lens Report Years Considered
- Figure 3. Research Objectives
- Figure 4. Research Methodology
- Figure 5. Research Process and Data Source
- Figure 6. Global PMMA Intraocular Lens Sales Growth Rate 2018-2029 (K Units)
- Figure 7. Global PMMA Intraocular Lens Revenue Growth Rate 2018-2029 (\$ Millions)
- Figure 8. PMMA Intraocular Lens Sales by Region (2018, 2022 & 2029) & (\$ Millions)
- Figure 9. Product Picture of Hydrophilic
- Figure 10. Product Picture of Hydrophobic
- Figure 11. Global PMMA Intraocular Lens Sales Market Share by Type in 2022
- Figure 12. Global PMMA Intraocular Lens Revenue Market Share by Type (2018-2023)
- Figure 13. PMMA Intraocular Lens Consumed in Hospitals
- Figure 14. Global PMMA Intraocular Lens Market: Hospitals (2018-2023) & (K Units)
- Figure 15. PMMA Intraocular Lens Consumed in Ambulatory Surgical Centers
- Figure 16. Global PMMA Intraocular Lens Market: Ambulatory Surgical Centers (2018-2023) & (K Units)
- Figure 17. PMMA Intraocular Lens Consumed in Ophthalmology Clinics
- Figure 18. Global PMMA Intraocular Lens Market: Ophthalmology Clinics (2018-2023) & (K Units)
- Figure 19. PMMA Intraocular Lens Consumed in Eye Research Institutes
- Figure 20. Global PMMA Intraocular Lens Market: Eye Research Institutes (2018-2023) & (K Units)
- Figure 21. Global PMMA Intraocular Lens Sales Market Share by Application (2022)
- Figure 22. Global PMMA Intraocular Lens Revenue Market Share by Application in 2022
- Figure 23. PMMA Intraocular Lens Sales Market by Company in 2022 (K Units)
- Figure 24. Global PMMA Intraocular Lens Sales Market Share by Company in 2022
- Figure 25. PMMA Intraocular Lens Revenue Market by Company in 2022 (\$ Million)
- Figure 26. Global PMMA Intraocular Lens Revenue Market Share by Company in 2022
- Figure 27. Global PMMA Intraocular Lens Sales Market Share by Geographic Region (2018-2023)
- Figure 28. Global PMMA Intraocular Lens Revenue Market Share by Geographic Region in 2022
- Figure 29. Americas PMMA Intraocular Lens Sales 2018-2023 (K Units)



- Figure 30. Americas PMMA Intraocular Lens Revenue 2018-2023 (\$ Millions)
- Figure 31. APAC PMMA Intraocular Lens Sales 2018-2023 (K Units)
- Figure 32. APAC PMMA Intraocular Lens Revenue 2018-2023 (\$ Millions)
- Figure 33. Europe PMMA Intraocular Lens Sales 2018-2023 (K Units)
- Figure 34. Europe PMMA Intraocular Lens Revenue 2018-2023 (\$ Millions)
- Figure 35. Middle East & Africa PMMA Intraocular Lens Sales 2018-2023 (K Units)
- Figure 36. Middle East & Africa PMMA Intraocular Lens Revenue 2018-2023 (\$ Millions)
- Figure 37. Americas PMMA Intraocular Lens Sales Market Share by Country in 2022
- Figure 38. Americas PMMA Intraocular Lens Revenue Market Share by Country in 2022
- Figure 39. Americas PMMA Intraocular Lens Sales Market Share by Type (2018-2023)
- Figure 40. Americas PMMA Intraocular Lens Sales Market Share by Application (2018-2023)
- Figure 41. United States PMMA Intraocular Lens Revenue Growth 2018-2023 (\$ Millions)
- Figure 42. Canada PMMA Intraocular Lens Revenue Growth 2018-2023 (\$ Millions)
- Figure 43. Mexico PMMA Intraocular Lens Revenue Growth 2018-2023 (\$ Millions)
- Figure 44. Brazil PMMA Intraocular Lens Revenue Growth 2018-2023 (\$ Millions)
- Figure 45. APAC PMMA Intraocular Lens Sales Market Share by Region in 2022
- Figure 46. APAC PMMA Intraocular Lens Revenue Market Share by Regions in 2022
- Figure 47. APAC PMMA Intraocular Lens Sales Market Share by Type (2018-2023)
- Figure 48. APAC PMMA Intraocular Lens Sales Market Share by Application (2018-2023)
- Figure 49. China PMMA Intraocular Lens Revenue Growth 2018-2023 (\$ Millions)
- Figure 50. Japan PMMA Intraocular Lens Revenue Growth 2018-2023 (\$ Millions)
- Figure 51. South Korea PMMA Intraocular Lens Revenue Growth 2018-2023 (\$ Millions)
- Figure 52. Southeast Asia PMMA Intraocular Lens Revenue Growth 2018-2023 (\$ Millions)
- Figure 53. India PMMA Intraocular Lens Revenue Growth 2018-2023 (\$ Millions)
- Figure 54. Australia PMMA Intraocular Lens Revenue Growth 2018-2023 (\$ Millions)
- Figure 55. China Taiwan PMMA Intraocular Lens Revenue Growth 2018-2023 (\$ Millions)
- Figure 56. Europe PMMA Intraocular Lens Sales Market Share by Country in 2022
- Figure 57. Europe PMMA Intraocular Lens Revenue Market Share by Country in 2022
- Figure 58. Europe PMMA Intraocular Lens Sales Market Share by Type (2018-2023)
- Figure 59. Europe PMMA Intraocular Lens Sales Market Share by Application (2018-2023)
- Figure 60. Germany PMMA Intraocular Lens Revenue Growth 2018-2023 (\$ Millions)
- Figure 61. France PMMA Intraocular Lens Revenue Growth 2018-2023 (\$ Millions)



- Figure 62. UK PMMA Intraocular Lens Revenue Growth 2018-2023 (\$ Millions)
- Figure 63. Italy PMMA Intraocular Lens Revenue Growth 2018-2023 (\$ Millions)
- Figure 64. Russia PMMA Intraocular Lens Revenue Growth 2018-2023 (\$ Millions)
- Figure 65. Middle East & Africa PMMA Intraocular Lens Sales Market Share by Country in 2022
- Figure 66. Middle East & Africa PMMA Intraocular Lens Revenue Market Share by Country in 2022
- Figure 67. Middle East & Africa PMMA Intraocular Lens Sales Market Share by Type (2018-2023)
- Figure 68. Middle East & Africa PMMA Intraocular Lens Sales Market Share by Application (2018-2023)
- Figure 69. Egypt PMMA Intraocular Lens Revenue Growth 2018-2023 (\$ Millions)
- Figure 70. South Africa PMMA Intraocular Lens Revenue Growth 2018-2023 (\$ Millions)
- Figure 71. Israel PMMA Intraocular Lens Revenue Growth 2018-2023 (\$ Millions)
- Figure 72. Turkey PMMA Intraocular Lens Revenue Growth 2018-2023 (\$ Millions)
- Figure 73. GCC Country PMMA Intraocular Lens Revenue Growth 2018-2023 (\$ Millions)
- Figure 74. Manufacturing Cost Structure Analysis of PMMA Intraocular Lens in 2022
- Figure 75. Manufacturing Process Analysis of PMMA Intraocular Lens
- Figure 76. Industry Chain Structure of PMMA Intraocular Lens
- Figure 77. Channels of Distribution
- Figure 78. Global PMMA Intraocular Lens Sales Market Forecast by Region (2024-2029)
- Figure 79. Global PMMA Intraocular Lens Revenue Market Share Forecast by Region (2024-2029)
- Figure 80. Global PMMA Intraocular Lens Sales Market Share Forecast by Type (2024-2029)
- Figure 81. Global PMMA Intraocular Lens Revenue Market Share Forecast by Type (2024-2029)
- Figure 82. Global PMMA Intraocular Lens Sales Market Share Forecast by Application (2024-2029)
- Figure 83. Global PMMA Intraocular Lens Revenue Market Share Forecast by Application (2024-2029)



I would like to order

Product name: Global PMMA Intraocular Lens Market Growth 2023-2029

Product link: https://marketpublishers.com/r/GD0529F318BEN.html

Price: US\$ 3,660.00 (Single User License / Electronic Delivery)

If you want to order Corporate License or Hard Copy, please, contact our Customer

Service:

info@marketpublishers.com

Payment

To pay by Credit Card (Visa, MasterCard, American Express, PayPal), please, click button on product page https://marketpublishers.com/r/GD0529F318BEN.html

To pay by Wire Transfer, please, fill in your contact details in the form below:

First name:	
Last name:	
Email:	
Company:	
Address:	
City:	
Zip code:	
Country:	
Tel:	
Fax:	
Your message:	
	**All fields are required
	Custumer signature

Please, note that by ordering from marketpublishers.com you are agreeing to our Terms & Conditions at https://marketpublishers.com/docs/terms.html

To place an order via fax simply print this form, fill in the information below and fax the completed form to +44 20 7900 3970