

Global Pleated Membrane Filter Market Growth 2024-2030

https://marketpublishers.com/r/G7605A7E715EN.html

Date: January 2024

Pages: 155

Price: US\$ 3,660.00 (Single User License)

ID: G7605A7E715EN

Abstracts

The report requires updating with new data and is sent in 48 hours after order is placed.

According to our LPI (LP Information) latest study, the global Pleated Membrane Filter market size was valued at US\$ 1924.2 million in 2023. With growing demand in downstream market, the Pleated Membrane Filter is forecast to a readjusted size of US\$ 2936.4 million by 2030 with a CAGR of 6.2% during review period.

The research report highlights the growth potential of the global Pleated Membrane Filter market. Pleated Membrane Filter are expected to show stable growth in the future market. However, product differentiation, reducing costs, and supply chain optimization remain crucial for the widespread adoption of Pleated Membrane Filter. Market players need to invest in research and development, forge strategic partnerships, and align their offerings with evolving consumer preferences to capitalize on the immense opportunities presented by the Pleated Membrane Filter market.

Pleated Membrane Filters or 'membranes' are polymer films with specific pore ratings. Membranes retain particles and microorganisms that exceed their pore ratings by acting as a physical barrier and capturing such particles on the surface of the membrane.

Global Pleated Membrane Filter key players include Cobetter, SUEZ (GE), EATON, Donaldson, 3M Company, etc. Global top five manufacturers hold a share about 45%. APAC is the largest market, with a share about 50%, followed by Europe, with a share about 30 percent. In terms of product, PES Filter is the largest segment, with a share about 40%. And in terms of application, the largest application is Water & Wastewater, followed by Chemical Industry, Food and Beverages, Pharmaceuticals, etc.



Key Features:

The report on Pleated Membrane Filter market reflects various aspects and provide valuable insights into the industry.

Market Size and Growth: The research report provide an overview of the current size and growth of the Pleated Membrane Filter market. It may include historical data, market segmentation by Type (e.g., PP Filter, PES Filter), and regional breakdowns.

Market Drivers and Challenges: The report can identify and analyse the factors driving the growth of the Pleated Membrane Filter market, such as government regulations, environmental concerns, technological advancements, and changing consumer preferences. It can also highlight the challenges faced by the industry, including infrastructure limitations, range anxiety, and high upfront costs.

Competitive Landscape: The research report provides analysis of the competitive landscape within the Pleated Membrane Filter market. It includes profiles of key players, their market share, strategies, and product offerings. The report can also highlight emerging players and their potential impact on the market.

Technological Developments: The research report can delve into the latest technological developments in the Pleated Membrane Filter industry. This include advancements in Pleated Membrane Filter technology, Pleated Membrane Filter new entrants, Pleated Membrane Filter new investment, and other innovations that are shaping the future of Pleated Membrane Filter.

Downstream Procumbent Preference: The report can shed light on customer procumbent behaviour and adoption trends in the Pleated Membrane Filter market. It includes factors influencing customer 'purchasing decisions, preferences for Pleated Membrane Filter product.

Government Policies and Incentives: The research report analyse the impact of government policies and incentives on the Pleated Membrane Filter market. This may include an assessment of regulatory frameworks, subsidies, tax incentives, and other measures aimed at promoting Pleated Membrane Filter market. The report also evaluates the effectiveness of these policies in driving market growth.

Environmental Impact and Sustainability: The research report assess the environmental impact and sustainability aspects of the Pleated Membrane Filter market.

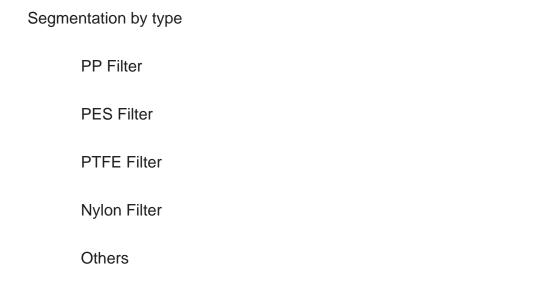


Market Forecasts and Future Outlook: Based on the analysis conducted, the research report provide market forecasts and outlook for the Pleated Membrane Filter industry. This includes projections of market size, growth rates, regional trends, and predictions on technological advancements and policy developments.

Recommendations and Opportunities: The report conclude with recommendations for industry stakeholders, policymakers, and investors. It highlights potential opportunities for market players to capitalize on emerging trends, overcome challenges, and contribute to the growth and development of the Pleated Membrane Filter market.

Market Segmentation:

Pleated Membrane Filter market is split by Type and by Application. For the period 2019-2030, the growth among segments provides accurate calculations and forecasts for consumption value by Type, and by Application in terms of volume and value.



Segmentation by application

Food and Beverages

Pharmaceuticals

Water and Wastewater

Chemical



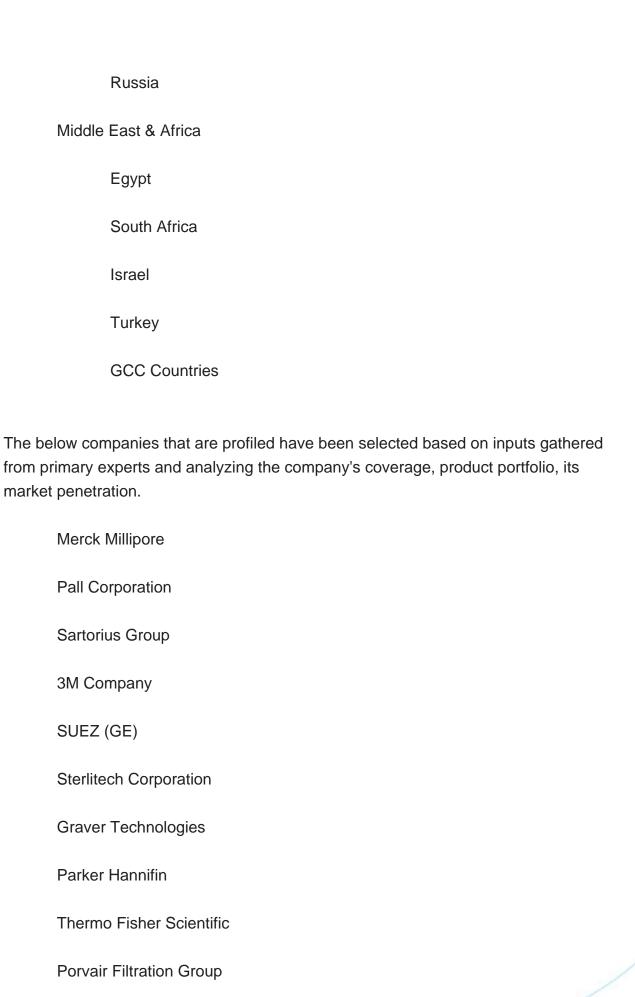
Others

| This report also splits the market by reg | ion: |
|---|------|
|---|------|

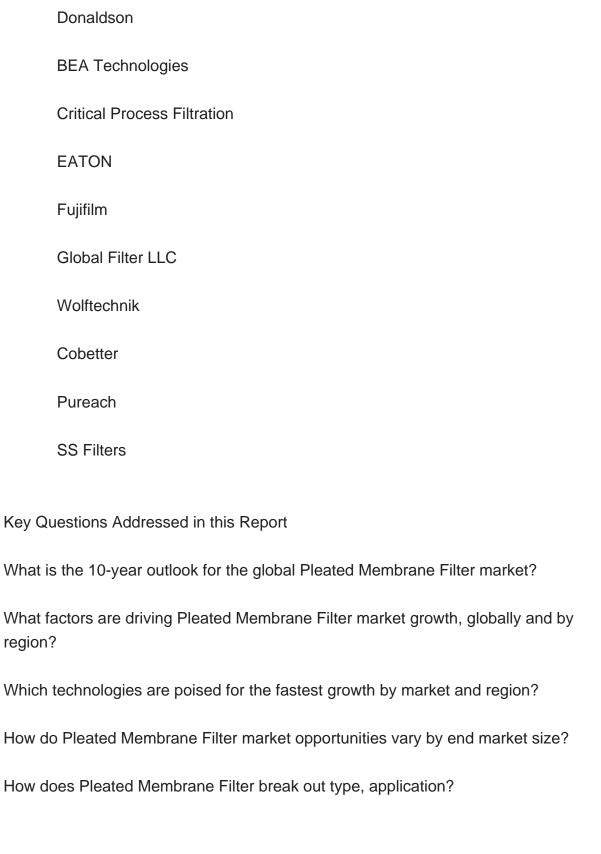
| nis report als | o splits the market by region: |
|----------------|--------------------------------|
| Americ | cas |
| | United States |
| | Canada |
| | Mexico |
| | Brazil |
| APAC | |
| | China |
| | Japan |
| | Korea |
| | Southeast Asia |
| | India |
| | Australia |
| Europe |) |
| | Germany |
| | France |
| | UK |
| | |

Italy











Contents

1 SCOPE OF THE REPORT

- 1.1 Market Introduction
- 1.2 Years Considered
- 1.3 Research Objectives
- 1.4 Market Research Methodology
- 1.5 Research Process and Data Source
- 1.6 Economic Indicators
- 1.7 Currency Considered
- 1.8 Market Estimation Caveats

2 EXECUTIVE SUMMARY

- 2.1 World Market Overview
 - 2.1.1 Global Pleated Membrane Filter Annual Sales 2019-2030
- 2.1.2 World Current & Future Analysis for Pleated Membrane Filter by Geographic Region, 2019, 2023 & 2030
- 2.1.3 World Current & Future Analysis for Pleated Membrane Filter by Country/Region, 2019, 2023 & 2030
- 2.2 Pleated Membrane Filter Segment by Type
 - 2.2.1 PP Filter
 - 2.2.2 PES Filter
 - 2.2.3 PTFE Filter
 - 2.2.4 Nylon Filter
 - 2.2.5 Others
- 2.3 Pleated Membrane Filter Sales by Type
 - 2.3.1 Global Pleated Membrane Filter Sales Market Share by Type (2019-2024)
- 2.3.2 Global Pleated Membrane Filter Revenue and Market Share by Type (2019-2024)
- 2.3.3 Global Pleated Membrane Filter Sale Price by Type (2019-2024)
- 2.4 Pleated Membrane Filter Segment by Application
 - 2.4.1 Food and Beverages
 - 2.4.2 Pharmaceuticals
 - 2.4.3 Water and Wastewater
 - 2.4.4 Chemical
 - 2.4.5 Others
- 2.5 Pleated Membrane Filter Sales by Application



- 2.5.1 Global Pleated Membrane Filter Sale Market Share by Application (2019-2024)
- 2.5.2 Global Pleated Membrane Filter Revenue and Market Share by Application (2019-2024)
- 2.5.3 Global Pleated Membrane Filter Sale Price by Application (2019-2024)

3 GLOBAL PLEATED MEMBRANE FILTER BY COMPANY

- 3.1 Global Pleated Membrane Filter Breakdown Data by Company
 - 3.1.1 Global Pleated Membrane Filter Annual Sales by Company (2019-2024)
 - 3.1.2 Global Pleated Membrane Filter Sales Market Share by Company (2019-2024)
- 3.2 Global Pleated Membrane Filter Annual Revenue by Company (2019-2024)
 - 3.2.1 Global Pleated Membrane Filter Revenue by Company (2019-2024)
- 3.2.2 Global Pleated Membrane Filter Revenue Market Share by Company (2019-2024)
- 3.3 Global Pleated Membrane Filter Sale Price by Company
- 3.4 Key Manufacturers Pleated Membrane Filter Producing Area Distribution, Sales Area, Product Type
 - 3.4.1 Key Manufacturers Pleated Membrane Filter Product Location Distribution
 - 3.4.2 Players Pleated Membrane Filter Products Offered
- 3.5 Market Concentration Rate Analysis
 - 3.5.1 Competition Landscape Analysis
 - 3.5.2 Concentration Ratio (CR3, CR5 and CR10) & (2019-2024)
- 3.6 New Products and Potential Entrants
- 3.7 Mergers & Acquisitions, Expansion

4 WORLD HISTORIC REVIEW FOR PLEATED MEMBRANE FILTER BY GEOGRAPHIC REGION

- 4.1 World Historic Pleated Membrane Filter Market Size by Geographic Region (2019-2024)
- 4.1.1 Global Pleated Membrane Filter Annual Sales by Geographic Region (2019-2024)
- 4.1.2 Global Pleated Membrane Filter Annual Revenue by Geographic Region (2019-2024)
- 4.2 World Historic Pleated Membrane Filter Market Size by Country/Region (2019-2024)
- 4.2.1 Global Pleated Membrane Filter Annual Sales by Country/Region (2019-2024)
- 4.2.2 Global Pleated Membrane Filter Annual Revenue by Country/Region (2019-2024)
- 4.3 Americas Pleated Membrane Filter Sales Growth



- 4.4 APAC Pleated Membrane Filter Sales Growth
- 4.5 Europe Pleated Membrane Filter Sales Growth
- 4.6 Middle East & Africa Pleated Membrane Filter Sales Growth

5 AMERICAS

- 5.1 Americas Pleated Membrane Filter Sales by Country
 - 5.1.1 Americas Pleated Membrane Filter Sales by Country (2019-2024)
 - 5.1.2 Americas Pleated Membrane Filter Revenue by Country (2019-2024)
- 5.2 Americas Pleated Membrane Filter Sales by Type
- 5.3 Americas Pleated Membrane Filter Sales by Application
- 5.4 United States
- 5.5 Canada
- 5.6 Mexico
- 5.7 Brazil

6 APAC

- 6.1 APAC Pleated Membrane Filter Sales by Region
 - 6.1.1 APAC Pleated Membrane Filter Sales by Region (2019-2024)
 - 6.1.2 APAC Pleated Membrane Filter Revenue by Region (2019-2024)
- 6.2 APAC Pleated Membrane Filter Sales by Type
- 6.3 APAC Pleated Membrane Filter Sales by Application
- 6.4 China
- 6.5 Japan
- 6.6 South Korea
- 6.7 Southeast Asia
- 6.8 India
- 6.9 Australia
- 6.10 China Taiwan

7 EUROPE

- 7.1 Europe Pleated Membrane Filter by Country
- 7.1.1 Europe Pleated Membrane Filter Sales by Country (2019-2024)
- 7.1.2 Europe Pleated Membrane Filter Revenue by Country (2019-2024)
- 7.2 Europe Pleated Membrane Filter Sales by Type
- 7.3 Europe Pleated Membrane Filter Sales by Application
- 7.4 Germany



- 7.5 France
- 7.6 UK
- 7.7 Italy
- 7.8 Russia

8 MIDDLE EAST & AFRICA

- 8.1 Middle East & Africa Pleated Membrane Filter by Country
 - 8.1.1 Middle East & Africa Pleated Membrane Filter Sales by Country (2019-2024)
 - 8.1.2 Middle East & Africa Pleated Membrane Filter Revenue by Country (2019-2024)
- 8.2 Middle East & Africa Pleated Membrane Filter Sales by Type
- 8.3 Middle East & Africa Pleated Membrane Filter Sales by Application
- 8.4 Egypt
- 8.5 South Africa
- 8.6 Israel
- 8.7 Turkey
- 8.8 GCC Countries

9 MARKET DRIVERS, CHALLENGES AND TRENDS

- 9.1 Market Drivers & Growth Opportunities
- 9.2 Market Challenges & Risks
- 9.3 Industry Trends

10 MANUFACTURING COST STRUCTURE ANALYSIS

- 10.1 Raw Material and Suppliers
- 10.2 Manufacturing Cost Structure Analysis of Pleated Membrane Filter
- 10.3 Manufacturing Process Analysis of Pleated Membrane Filter
- 10.4 Industry Chain Structure of Pleated Membrane Filter

11 MARKETING, DISTRIBUTORS AND CUSTOMER

- 11.1 Sales Channel
 - 11.1.1 Direct Channels
 - 11.1.2 Indirect Channels
- 11.2 Pleated Membrane Filter Distributors
- 11.3 Pleated Membrane Filter Customer



12 WORLD FORECAST REVIEW FOR PLEATED MEMBRANE FILTER BY GEOGRAPHIC REGION

- 12.1 Global Pleated Membrane Filter Market Size Forecast by Region
 - 12.1.1 Global Pleated Membrane Filter Forecast by Region (2025-2030)
- 12.1.2 Global Pleated Membrane Filter Annual Revenue Forecast by Region (2025-2030)
- 12.2 Americas Forecast by Country
- 12.3 APAC Forecast by Region
- 12.4 Europe Forecast by Country
- 12.5 Middle East & Africa Forecast by Country
- 12.6 Global Pleated Membrane Filter Forecast by Type
- 12.7 Global Pleated Membrane Filter Forecast by Application

13 KEY PLAYERS ANALYSIS

- 13.1 Merck Millipore
 - 13.1.1 Merck Millipore Company Information
 - 13.1.2 Merck Millipore Pleated Membrane Filter Product Portfolios and Specifications
- 13.1.3 Merck Millipore Pleated Membrane Filter Sales, Revenue, Price and Gross Margin (2019-2024)
 - 13.1.4 Merck Millipore Main Business Overview
 - 13.1.5 Merck Millipore Latest Developments
- 13.2 Pall Corporation
 - 13.2.1 Pall Corporation Company Information
 - 13.2.2 Pall Corporation Pleated Membrane Filter Product Portfolios and Specifications
- 13.2.3 Pall Corporation Pleated Membrane Filter Sales, Revenue, Price and Gross Margin (2019-2024)
 - 13.2.4 Pall Corporation Main Business Overview
 - 13.2.5 Pall Corporation Latest Developments
- 13.3 Sartorius Group
 - 13.3.1 Sartorius Group Company Information
 - 13.3.2 Sartorius Group Pleated Membrane Filter Product Portfolios and Specifications
- 13.3.3 Sartorius Group Pleated Membrane Filter Sales, Revenue, Price and Gross Margin (2019-2024)
 - 13.3.4 Sartorius Group Main Business Overview
 - 13.3.5 Sartorius Group Latest Developments
- 13.4 3M Company
 - 13.4.1 3M Company Company Information



- 13.4.2 3M Company Pleated Membrane Filter Product Portfolios and Specifications
- 13.4.3 3M Company Pleated Membrane Filter Sales, Revenue, Price and Gross Margin (2019-2024)
 - 13.4.4 3M Company Main Business Overview
 - 13.4.5 3M Company Latest Developments
- 13.5 SUEZ (GE)
 - 13.5.1 SUEZ (GE) Company Information
 - 13.5.2 SUEZ (GE) Pleated Membrane Filter Product Portfolios and Specifications
- 13.5.3 SUEZ (GE) Pleated Membrane Filter Sales, Revenue, Price and Gross Margin (2019-2024)
 - 13.5.4 SUEZ (GE) Main Business Overview
 - 13.5.5 SUEZ (GE) Latest Developments
- 13.6 Sterlitech Corporation
 - 13.6.1 Sterlitech Corporation Company Information
- 13.6.2 Sterlitech Corporation Pleated Membrane Filter Product Portfolios and Specifications
- 13.6.3 Sterlitech Corporation Pleated Membrane Filter Sales, Revenue, Price and Gross Margin (2019-2024)
 - 13.6.4 Sterlitech Corporation Main Business Overview
 - 13.6.5 Sterlitech Corporation Latest Developments
- 13.7 Graver Technologies
- 13.7.1 Graver Technologies Company Information
- 13.7.2 Graver Technologies Pleated Membrane Filter Product Portfolios and Specifications
- 13.7.3 Graver Technologies Pleated Membrane Filter Sales, Revenue, Price and Gross Margin (2019-2024)
 - 13.7.4 Graver Technologies Main Business Overview
 - 13.7.5 Graver Technologies Latest Developments
- 13.8 Parker Hannifin
 - 13.8.1 Parker Hannifin Company Information
 - 13.8.2 Parker Hannifin Pleated Membrane Filter Product Portfolios and Specifications
- 13.8.3 Parker Hannifin Pleated Membrane Filter Sales, Revenue, Price and Gross Margin (2019-2024)
 - 13.8.4 Parker Hannifin Main Business Overview
 - 13.8.5 Parker Hannifin Latest Developments
- 13.9 Thermo Fisher Scientific
 - 13.9.1 Thermo Fisher Scientific Company Information
- 13.9.2 Thermo Fisher Scientific Pleated Membrane Filter Product Portfolios and Specifications



- 13.9.3 Thermo Fisher Scientific Pleated Membrane Filter Sales, Revenue, Price and Gross Margin (2019-2024)
 - 13.9.4 Thermo Fisher Scientific Main Business Overview
 - 13.9.5 Thermo Fisher Scientific Latest Developments
- 13.10 Porvair Filtration Group
 - 13.10.1 Porvair Filtration Group Company Information
- 13.10.2 Porvair Filtration Group Pleated Membrane Filter Product Portfolios and Specifications
- 13.10.3 Porvair Filtration Group Pleated Membrane Filter Sales, Revenue, Price and Gross Margin (2019-2024)
 - 13.10.4 Porvair Filtration Group Main Business Overview
 - 13.10.5 Porvair Filtration Group Latest Developments
- 13.11 Donaldson
 - 13.11.1 Donaldson Company Information
 - 13.11.2 Donaldson Pleated Membrane Filter Product Portfolios and Specifications
- 13.11.3 Donaldson Pleated Membrane Filter Sales, Revenue, Price and Gross Margin (2019-2024)
 - 13.11.4 Donaldson Main Business Overview
 - 13.11.5 Donaldson Latest Developments
- 13.12 BEA Technologies
 - 13.12.1 BEA Technologies Company Information
- 13.12.2 BEA Technologies Pleated Membrane Filter Product Portfolios and Specifications
- 13.12.3 BEA Technologies Pleated Membrane Filter Sales, Revenue, Price and Gross Margin (2019-2024)
 - 13.12.4 BEA Technologies Main Business Overview
 - 13.12.5 BEA Technologies Latest Developments
- 13.13 Critical Process Filtration
 - 13.13.1 Critical Process Filtration Company Information
- 13.13.2 Critical Process Filtration Pleated Membrane Filter Product Portfolios and Specifications
- 13.13.3 Critical Process Filtration Pleated Membrane Filter Sales, Revenue, Price and Gross Margin (2019-2024)
 - 13.13.4 Critical Process Filtration Main Business Overview
 - 13.13.5 Critical Process Filtration Latest Developments
- 13.14 EATON
 - 13.14.1 EATON Company Information
- 13.14.2 EATON Pleated Membrane Filter Product Portfolios and Specifications
- 13.14.3 EATON Pleated Membrane Filter Sales, Revenue, Price and Gross Margin



(2019-2024)

- 13.14.4 EATON Main Business Overview
- 13.14.5 EATON Latest Developments
- 13.15 Fujifilm
 - 13.15.1 Fujifilm Company Information
 - 13.15.2 Fujifilm Pleated Membrane Filter Product Portfolios and Specifications
- 13.15.3 Fujifilm Pleated Membrane Filter Sales, Revenue, Price and Gross Margin (2019-2024)
 - 13.15.4 Fujifilm Main Business Overview
 - 13.15.5 Fujifilm Latest Developments
- 13.16 Global Filter LLC
 - 13.16.1 Global Filter LLC Company Information
- 13.16.2 Global Filter LLC Pleated Membrane Filter Product Portfolios and Specifications
- 13.16.3 Global Filter LLC Pleated Membrane Filter Sales, Revenue, Price and Gross Margin (2019-2024)
 - 13.16.4 Global Filter LLC Main Business Overview
 - 13.16.5 Global Filter LLC Latest Developments
- 13.17 Wolftechnik
 - 13.17.1 Wolftechnik Company Information
 - 13.17.2 Wolftechnik Pleated Membrane Filter Product Portfolios and Specifications
- 13.17.3 Wolftechnik Pleated Membrane Filter Sales, Revenue, Price and Gross Margin (2019-2024)
 - 13.17.4 Wolftechnik Main Business Overview
 - 13.17.5 Wolftechnik Latest Developments
- 13.18 Cobetter
- 13.18.1 Cobetter Company Information
- 13.18.2 Cobetter Pleated Membrane Filter Product Portfolios and Specifications
- 13.18.3 Cobetter Pleated Membrane Filter Sales, Revenue, Price and Gross Margin (2019-2024)
 - 13.18.4 Cobetter Main Business Overview
 - 13.18.5 Cobetter Latest Developments
- 13.19 Pureach
 - 13.19.1 Pureach Company Information
 - 13.19.2 Pureach Pleated Membrane Filter Product Portfolios and Specifications
- 13.19.3 Pureach Pleated Membrane Filter Sales, Revenue, Price and Gross Margin (2019-2024)
 - 13.19.4 Pureach Main Business Overview
 - 13.19.5 Pureach Latest Developments



13.20 SS Filters

13.20.1 SS Filters Company Information

13.20.2 SS Filters Pleated Membrane Filter Product Portfolios and Specifications

13.20.3 SS Filters Pleated Membrane Filter Sales, Revenue, Price and Gross Margin (2019-2024)

13.20.4 SS Filters Main Business Overview

13.20.5 SS Filters Latest Developments

14 RESEARCH FINDINGS AND CONCLUSION



List Of Tables

LIST OF TABLES

- Table 1. Pleated Membrane Filter Annual Sales CAGR by Geographic Region (2019, 2023 & 2030) & (\$ millions)
- Table 2. Pleated Membrane Filter Annual Sales CAGR by Country/Region (2019, 2023 & 2030) & (\$ millions)
- Table 3. Major Players of PP Filter
- Table 4. Major Players of PES Filter
- Table 5. Major Players of PTFE Filter
- Table 6. Major Players of Nylon Filter
- Table 7. Major Players of Others
- Table 8. Global Pleated Membrane Filter Sales by Type (2019-2024) & (K m?)
- Table 9. Global Pleated Membrane Filter Sales Market Share by Type (2019-2024)
- Table 10. Global Pleated Membrane Filter Revenue by Type (2019-2024) & (\$ million)
- Table 11. Global Pleated Membrane Filter Revenue Market Share by Type (2019-2024)
- Table 12. Global Pleated Membrane Filter Sale Price by Type (2019-2024) & (US\$/m?)
- Table 13. Global Pleated Membrane Filter Sales by Application (2019-2024) & (K m?)
- Table 14. Global Pleated Membrane Filter Sales Market Share by Application (2019-2024)
- Table 15. Global Pleated Membrane Filter Revenue by Application (2019-2024)
- Table 16. Global Pleated Membrane Filter Revenue Market Share by Application (2019-2024)
- Table 17. Global Pleated Membrane Filter Sale Price by Application (2019-2024) & (US\$/m?)
- Table 18. Global Pleated Membrane Filter Sales by Company (2019-2024) & (K m?)
- Table 19. Global Pleated Membrane Filter Sales Market Share by Company (2019-2024)
- Table 20. Global Pleated Membrane Filter Revenue by Company (2019-2024) (\$ Millions)
- Table 21. Global Pleated Membrane Filter Revenue Market Share by Company (2019-2024)
- Table 22. Global Pleated Membrane Filter Sale Price by Company (2019-2024) & (US\$/m?)
- Table 23. Key Manufacturers Pleated Membrane Filter Producing Area Distribution and Sales Area
- Table 24. Players Pleated Membrane Filter Products Offered
- Table 25. Pleated Membrane Filter Concentration Ratio (CR3, CR5 and CR10) &



- (2019-2024)
- Table 26. New Products and Potential Entrants
- Table 27. Mergers & Acquisitions, Expansion
- Table 28. Global Pleated Membrane Filter Sales by Geographic Region (2019-2024) & (K m?)
- Table 29. Global Pleated Membrane Filter Sales Market Share Geographic Region (2019-2024)
- Table 30. Global Pleated Membrane Filter Revenue by Geographic Region (2019-2024) & (\$ millions)
- Table 31. Global Pleated Membrane Filter Revenue Market Share by Geographic Region (2019-2024)
- Table 32. Global Pleated Membrane Filter Sales by Country/Region (2019-2024) & (K m?)
- Table 33. Global Pleated Membrane Filter Sales Market Share by Country/Region (2019-2024)
- Table 34. Global Pleated Membrane Filter Revenue by Country/Region (2019-2024) & (\$ millions)
- Table 35. Global Pleated Membrane Filter Revenue Market Share by Country/Region (2019-2024)
- Table 36. Americas Pleated Membrane Filter Sales by Country (2019-2024) & (K m?)
- Table 37. Americas Pleated Membrane Filter Sales Market Share by Country (2019-2024)
- Table 38. Americas Pleated Membrane Filter Revenue by Country (2019-2024) & (\$ Millions)
- Table 39. Americas Pleated Membrane Filter Revenue Market Share by Country (2019-2024)
- Table 40. Americas Pleated Membrane Filter Sales by Type (2019-2024) & (K m?)
- Table 41. Americas Pleated Membrane Filter Sales by Application (2019-2024) & (K m?)
- Table 42. APAC Pleated Membrane Filter Sales by Region (2019-2024) & (K m?)
- Table 43. APAC Pleated Membrane Filter Sales Market Share by Region (2019-2024)
- Table 44. APAC Pleated Membrane Filter Revenue by Region (2019-2024) & (\$ Millions)
- Table 45. APAC Pleated Membrane Filter Revenue Market Share by Region (2019-2024)
- Table 46. APAC Pleated Membrane Filter Sales by Type (2019-2024) & (K m?)
- Table 47. APAC Pleated Membrane Filter Sales by Application (2019-2024) & (K m?)
- Table 48. Europe Pleated Membrane Filter Sales by Country (2019-2024) & (K m?)
- Table 49. Europe Pleated Membrane Filter Sales Market Share by Country (2019-2024)



- Table 50. Europe Pleated Membrane Filter Revenue by Country (2019-2024) & (\$ Millions)
- Table 51. Europe Pleated Membrane Filter Revenue Market Share by Country (2019-2024)
- Table 52. Europe Pleated Membrane Filter Sales by Type (2019-2024) & (K m?)
- Table 53. Europe Pleated Membrane Filter Sales by Application (2019-2024) & (K m?)
- Table 54. Middle East & Africa Pleated Membrane Filter Sales by Country (2019-2024) & (K m?)
- Table 55. Middle East & Africa Pleated Membrane Filter Sales Market Share by Country (2019-2024)
- Table 56. Middle East & Africa Pleated Membrane Filter Revenue by Country (2019-2024) & (\$ Millions)
- Table 57. Middle East & Africa Pleated Membrane Filter Revenue Market Share by Country (2019-2024)
- Table 58. Middle East & Africa Pleated Membrane Filter Sales by Type (2019-2024) & (K m?)
- Table 59. Middle East & Africa Pleated Membrane Filter Sales by Application (2019-2024) & (K m?)
- Table 60. Key Market Drivers & Growth Opportunities of Pleated Membrane Filter
- Table 61. Key Market Challenges & Risks of Pleated Membrane Filter
- Table 62. Key Industry Trends of Pleated Membrane Filter
- Table 63. Pleated Membrane Filter Raw Material
- Table 64. Key Suppliers of Raw Materials
- Table 65. Pleated Membrane Filter Distributors List
- Table 66. Pleated Membrane Filter Customer List
- Table 67. Global Pleated Membrane Filter Sales Forecast by Region (2025-2030) & (K m?)
- Table 68. Global Pleated Membrane Filter Revenue Forecast by Region (2025-2030) & (\$ millions)
- Table 69. Americas Pleated Membrane Filter Sales Forecast by Country (2025-2030) & (K m?)
- Table 70. Americas Pleated Membrane Filter Revenue Forecast by Country (2025-2030) & (\$ millions)
- Table 71. APAC Pleated Membrane Filter Sales Forecast by Region (2025-2030) & (K m?)
- Table 72. APAC Pleated Membrane Filter Revenue Forecast by Region (2025-2030) & (\$ millions)
- Table 73. Europe Pleated Membrane Filter Sales Forecast by Country (2025-2030) & (K m?)



Table 74. Europe Pleated Membrane Filter Revenue Forecast by Country (2025-2030) & (\$ millions)

Table 75. Middle East & Africa Pleated Membrane Filter Sales Forecast by Country (2025-2030) & (K m?)

Table 76. Middle East & Africa Pleated Membrane Filter Revenue Forecast by Country (2025-2030) & (\$ millions)

Table 77. Global Pleated Membrane Filter Sales Forecast by Type (2025-2030) & (K m?)

Table 78. Global Pleated Membrane Filter Revenue Forecast by Type (2025-2030) & (\$ Millions)

Table 79. Global Pleated Membrane Filter Sales Forecast by Application (2025-2030) & (K m?)

Table 80. Global Pleated Membrane Filter Revenue Forecast by Application (2025-2030) & (\$ Millions)

Table 81. Merck Millipore Basic Information, Pleated Membrane Filter Manufacturing Base, Sales Area and Its Competitors

Table 82. Merck Millipore Pleated Membrane Filter Product Portfolios and Specifications

Table 83. Merck Millipore Pleated Membrane Filter Sales (K m?), Revenue (\$ Million),

Price (US\$/m?) and Gross Margin (2019-2024)

Table 84. Merck Millipore Main Business

Table 85. Merck Millipore Latest Developments

Table 86. Pall Corporation Basic Information, Pleated Membrane Filter Manufacturing

Base, Sales Area and Its Competitors

Table 87. Pall Corporation Pleated Membrane Filter Product Portfolios and Specifications

Table 88. Pall Corporation Pleated Membrane Filter Sales (K m?), Revenue (\$ Million),

Price (US\$/m?) and Gross Margin (2019-2024)

Table 89. Pall Corporation Main Business

Table 90. Pall Corporation Latest Developments

Table 91. Sartorius Group Basic Information, Pleated Membrane Filter Manufacturing

Base, Sales Area and Its Competitors

Table 92. Sartorius Group Pleated Membrane Filter Product Portfolios and Specifications

Table 93. Sartorius Group Pleated Membrane Filter Sales (K m?), Revenue (\$ Million),

Price (US\$/m?) and Gross Margin (2019-2024)

Table 94. Sartorius Group Main Business

Table 95. Sartorius Group Latest Developments

Table 96. 3M Company Basic Information, Pleated Membrane Filter Manufacturing

Base, Sales Area and Its Competitors



Table 97. 3M Company Pleated Membrane Filter Product Portfolios and Specifications

Table 98. 3M Company Pleated Membrane Filter Sales (K m?), Revenue (\$ Million),

Price (US\$/m?) and Gross Margin (2019-2024)

Table 99. 3M Company Main Business

Table 100. 3M Company Latest Developments

Table 101. SUEZ (GE) Basic Information, Pleated Membrane Filter Manufacturing

Base, Sales Area and Its Competitors

Table 102. SUEZ (GE) Pleated Membrane Filter Product Portfolios and Specifications

Table 103. SUEZ (GE) Pleated Membrane Filter Sales (K m?), Revenue (\$ Million),

Price (US\$/m?) and Gross Margin (2019-2024)

Table 104. SUEZ (GE) Main Business

Table 105. SUEZ (GE) Latest Developments

Table 106. Sterlitech Corporation Basic Information, Pleated Membrane Filter

Manufacturing Base, Sales Area and Its Competitors

Table 107. Sterlitech Corporation Pleated Membrane Filter Product Portfolios and Specifications

Table 108. Sterlitech Corporation Pleated Membrane Filter Sales (K m?), Revenue (\$

Million), Price (US\$/m?) and Gross Margin (2019-2024)

Table 109. Sterlitech Corporation Main Business

Table 110. Sterlitech Corporation Latest Developments

Table 111. Graver Technologies Basic Information, Pleated Membrane Filter

Manufacturing Base, Sales Area and Its Competitors

Table 112. Graver Technologies Pleated Membrane Filter Product Portfolios and Specifications

Table 113. Graver Technologies Pleated Membrane Filter Sales (K m?), Revenue (\$

Million), Price (US\$/m?) and Gross Margin (2019-2024)

Table 114. Graver Technologies Main Business

Table 115. Graver Technologies Latest Developments

Table 116. Parker Hannifin Basic Information, Pleated Membrane Filter Manufacturing

Base, Sales Area and Its Competitors

Table 117. Parker Hannifin Pleated Membrane Filter Product Portfolios and

Specifications

Table 118. Parker Hannifin Pleated Membrane Filter Sales (K m?), Revenue (\$ Million),

Price (US\$/m?) and Gross Margin (2019-2024)

Table 119. Parker Hannifin Main Business

Table 120. Parker Hannifin Latest Developments

Table 121. Thermo Fisher Scientific Basic Information, Pleated Membrane Filter

Manufacturing Base, Sales Area and Its Competitors

Table 122. Thermo Fisher Scientific Pleated Membrane Filter Product Portfolios and



Specifications

Table 123. Thermo Fisher Scientific Pleated Membrane Filter Sales (K m?), Revenue (\$ Million), Price (US\$/m?) and Gross Margin (2019-2024)

Table 124. Thermo Fisher Scientific Main Business

Table 125. Thermo Fisher Scientific Latest Developments

Table 126. Porvair Filtration Group Basic Information, Pleated Membrane Filter

Manufacturing Base, Sales Area and Its Competitors

Table 127. Porvair Filtration Group Pleated Membrane Filter Product Portfolios and Specifications

Table 128. Porvair Filtration Group Pleated Membrane Filter Sales (K m?), Revenue (\$ Million), Price (US\$/m?) and Gross Margin (2019-2024)

Table 129. Porvair Filtration Group Main Business

Table 130. Porvair Filtration Group Latest Developments

Table 131. Donaldson Basic Information, Pleated Membrane Filter Manufacturing Base, Sales Area and Its Competitors

Table 132. Donaldson Pleated Membrane Filter Product Portfolios and Specifications

Table 133. Donaldson Pleated Membrane Filter Sales (K m?), Revenue (\$ Million),

Price (US\$/m?) and Gross Margin (2019-2024)

Table 134. Donaldson Main Business

Table 135. Donaldson Latest Developments

Table 136. BEA Technologies Basic Information, Pleated Membrane Filter

Manufacturing Base, Sales Area and Its Competitors

Table 137. BEA Technologies Pleated Membrane Filter Product Portfolios and Specifications

Table 138. BEA Technologies Pleated Membrane Filter Sales (K m?), Revenue (\$

Million), Price (US\$/m?) and Gross Margin (2019-2024)

Table 139. BEA Technologies Main Business

Table 140. BEA Technologies Latest Developments

Table 141. Critical Process Filtration Basic Information, Pleated Membrane Filter

Manufacturing Base, Sales Area and Its Competitors

Table 142. Critical Process Filtration Pleated Membrane Filter Product Portfolios and Specifications

Table 143. Critical Process Filtration Pleated Membrane Filter Sales (K m?), Revenue (\$ Million), Price (US\$/m?) and Gross Margin (2019-2024)

Table 144. Critical Process Filtration Main Business

Table 145. Critical Process Filtration Latest Developments

Table 146. EATON Basic Information, Pleated Membrane Filter Manufacturing Base,

Sales Area and Its Competitors

Table 147. EATON Pleated Membrane Filter Product Portfolios and Specifications



Table 148. EATON Pleated Membrane Filter Sales (K m?), Revenue (\$ Million), Price (US\$/m?) and Gross Margin (2019-2024)

Table 149. EATON Main Business

Table 150. EATON Latest Developments

Table 151. Fujifilm Basic Information, Pleated Membrane Filter Manufacturing Base,

Sales Area and Its Competitors

Table 152. Fujifilm Pleated Membrane Filter Product Portfolios and Specifications

Table 153. Fujifilm Pleated Membrane Filter Sales (K m?), Revenue (\$ Million), Price

(US\$/m?) and Gross Margin (2019-2024)

Table 154. Fujifilm Main Business

Table 155. Fujifilm Latest Developments

Table 156. Global Filter LLC Basic Information, Pleated Membrane Filter Manufacturing

Base, Sales Area and Its Competitors

Table 157. Global Filter LLC Pleated Membrane Filter Product Portfolios and Specifications

Table 158. Global Filter LLC Pleated Membrane Filter Sales (K m?), Revenue (\$

Million), Price (US\$/m?) and Gross Margin (2019-2024)

Table 159. Global Filter LLC Main Business

Table 160. Global Filter LLC Latest Developments

Table 161. Wolftechnik Basic Information, Pleated Membrane Filter Manufacturing

Base, Sales Area and Its Competitors

Table 162. Wolftechnik Pleated Membrane Filter Product Portfolios and Specifications

Table 163. Wolftechnik Pleated Membrane Filter Sales (K m?), Revenue (\$ Million),

Price (US\$/m?) and Gross Margin (2019-2024)

Table 164. Wolftechnik Main Business

Table 165. Wolftechnik Latest Developments

Table 166. Cobetter Basic Information, Pleated Membrane Filter Manufacturing Base,

Sales Area and Its Competitors

Table 167. Cobetter Pleated Membrane Filter Product Portfolios and Specifications

Table 168. Cobetter Pleated Membrane Filter Sales (K m?), Revenue (\$ Million), Price

(US\$/m?) and Gross Margin (2019-2024)

Table 169. Cobetter Main Business

Table 170. Cobetter Latest Developments

Table 171. Pureach Basic Information, Pleated Membrane Filter Manufacturing Base,

Sales Area and Its Competitors

Table 172. Pureach Pleated Membrane Filter Product Portfolios and Specifications

Table 173. Pureach Pleated Membrane Filter Sales (K m?), Revenue (\$ Million), Price

(US\$/m?) and Gross Margin (2019-2024)

Table 174. Pureach Main Business



Table 175. Pureach Latest Developments

Table 176. SS Filters Basic Information, Pleated Membrane Filter Manufacturing Base, Sales Area and Its Competitors

Table 177. SS Filters Pleated Membrane Filter Product Portfolios and Specifications

Table 178. SS Filters Pleated Membrane Filter Sales (K m?), Revenue (\$ Million), Price

(US\$/m?) and Gross Margin (2019-2024)

Table 179. SS Filters Main Business

Table 180. SS Filters Latest Developments



List Of Figures

LIST OF FIGURES

- Figure 1. Picture of Pleated Membrane Filter
- Figure 2. Pleated Membrane Filter Report Years Considered
- Figure 3. Research Objectives
- Figure 4. Research Methodology
- Figure 5. Research Process and Data Source
- Figure 6. Global Pleated Membrane Filter Sales Growth Rate 2019-2030 (K m?)
- Figure 7. Global Pleated Membrane Filter Revenue Growth Rate 2019-2030 (\$ Millions)
- Figure 8. Pleated Membrane Filter Sales by Region (2019, 2023 & 2030) & (\$ Millions)
- Figure 9. Product Picture of PP Filter
- Figure 10. Product Picture of PES Filter
- Figure 11. Product Picture of PTFE Filter
- Figure 12. Product Picture of Nylon Filter
- Figure 13. Product Picture of Others
- Figure 14. Global Pleated Membrane Filter Sales Market Share by Type in 2023
- Figure 15. Global Pleated Membrane Filter Revenue Market Share by Type (2019-2024)
- Figure 16. Pleated Membrane Filter Consumed in Food and Beverages
- Figure 17. Global Pleated Membrane Filter Market: Food and Beverages (2019-2024) & (K m?)
- Figure 18. Pleated Membrane Filter Consumed in Pharmaceuticals
- Figure 19. Global Pleated Membrane Filter Market: Pharmaceuticals (2019-2024) & (K m?)
- Figure 20. Pleated Membrane Filter Consumed in Water and Wastewater
- Figure 21. Global Pleated Membrane Filter Market: Water and Wastewater (2019-2024) & (K m?)
- Figure 22. Pleated Membrane Filter Consumed in Chemical
- Figure 23. Global Pleated Membrane Filter Market: Chemical (2019-2024) & (K m?)
- Figure 24. Pleated Membrane Filter Consumed in Others
- Figure 25. Global Pleated Membrane Filter Market: Others (2019-2024) & (K m?)
- Figure 26. Global Pleated Membrane Filter Sales Market Share by Application (2023)
- Figure 27. Global Pleated Membrane Filter Revenue Market Share by Application in 2023
- Figure 28. Pleated Membrane Filter Sales Market by Company in 2023 (K m?)
- Figure 29. Global Pleated Membrane Filter Sales Market Share by Company in 2023
- Figure 30. Pleated Membrane Filter Revenue Market by Company in 2023 (\$ Million)



- Figure 31. Global Pleated Membrane Filter Revenue Market Share by Company in 2023
- Figure 32. Global Pleated Membrane Filter Sales Market Share by Geographic Region (2019-2024)
- Figure 33. Global Pleated Membrane Filter Revenue Market Share by Geographic Region in 2023
- Figure 34. Americas Pleated Membrane Filter Sales 2019-2024 (K m?)
- Figure 35. Americas Pleated Membrane Filter Revenue 2019-2024 (\$ Millions)
- Figure 36. APAC Pleated Membrane Filter Sales 2019-2024 (K m?)
- Figure 37. APAC Pleated Membrane Filter Revenue 2019-2024 (\$ Millions)
- Figure 38. Europe Pleated Membrane Filter Sales 2019-2024 (K m?)
- Figure 39. Europe Pleated Membrane Filter Revenue 2019-2024 (\$ Millions)
- Figure 40. Middle East & Africa Pleated Membrane Filter Sales 2019-2024 (K m?)
- Figure 41. Middle East & Africa Pleated Membrane Filter Revenue 2019-2024 (\$ Millions)
- Figure 42. Americas Pleated Membrane Filter Sales Market Share by Country in 2023
- Figure 43. Americas Pleated Membrane Filter Revenue Market Share by Country in 2023
- Figure 44. Americas Pleated Membrane Filter Sales Market Share by Type (2019-2024)
- Figure 45. Americas Pleated Membrane Filter Sales Market Share by Application (2019-2024)
- Figure 46. United States Pleated Membrane Filter Revenue Growth 2019-2024 (\$ Millions)
- Figure 47. Canada Pleated Membrane Filter Revenue Growth 2019-2024 (\$ Millions)
- Figure 48. Mexico Pleated Membrane Filter Revenue Growth 2019-2024 (\$ Millions)
- Figure 49. Brazil Pleated Membrane Filter Revenue Growth 2019-2024 (\$ Millions)
- Figure 50. APAC Pleated Membrane Filter Sales Market Share by Region in 2023
- Figure 51. APAC Pleated Membrane Filter Revenue Market Share by Regions in 2023
- Figure 52. APAC Pleated Membrane Filter Sales Market Share by Type (2019-2024)
- Figure 53. APAC Pleated Membrane Filter Sales Market Share by Application (2019-2024)
- Figure 54. China Pleated Membrane Filter Revenue Growth 2019-2024 (\$ Millions)
- Figure 55. Japan Pleated Membrane Filter Revenue Growth 2019-2024 (\$ Millions)
- Figure 56. South Korea Pleated Membrane Filter Revenue Growth 2019-2024 (\$ Millions)
- Figure 57. Southeast Asia Pleated Membrane Filter Revenue Growth 2019-2024 (\$ Millions)
- Figure 58. India Pleated Membrane Filter Revenue Growth 2019-2024 (\$ Millions)
- Figure 59. Australia Pleated Membrane Filter Revenue Growth 2019-2024 (\$ Millions)
- Figure 60. China Taiwan Pleated Membrane Filter Revenue Growth 2019-2024 (\$



Millions)

- Figure 61. Europe Pleated Membrane Filter Sales Market Share by Country in 2023
- Figure 62. Europe Pleated Membrane Filter Revenue Market Share by Country in 2023
- Figure 63. Europe Pleated Membrane Filter Sales Market Share by Type (2019-2024)
- Figure 64. Europe Pleated Membrane Filter Sales Market Share by Application (2019-2024)
- Figure 65. Germany Pleated Membrane Filter Revenue Growth 2019-2024 (\$ Millions)
- Figure 66. France Pleated Membrane Filter Revenue Growth 2019-2024 (\$ Millions)
- Figure 67. UK Pleated Membrane Filter Revenue Growth 2019-2024 (\$ Millions)
- Figure 68. Italy Pleated Membrane Filter Revenue Growth 2019-2024 (\$ Millions)
- Figure 69. Russia Pleated Membrane Filter Revenue Growth 2019-2024 (\$ Millions)
- Figure 70. Middle East & Africa Pleated Membrane Filter Sales Market Share by Country in 2023
- Figure 71. Middle East & Africa Pleated Membrane Filter Revenue Market Share by Country in 2023
- Figure 72. Middle East & Africa Pleated Membrane Filter Sales Market Share by Type (2019-2024)
- Figure 73. Middle East & Africa Pleated Membrane Filter Sales Market Share by Application (2019-2024)
- Figure 74. Egypt Pleated Membrane Filter Revenue Growth 2019-2024 (\$ Millions)
- Figure 75. South Africa Pleated Membrane Filter Revenue Growth 2019-2024 (\$ Millions)
- Figure 76. Israel Pleated Membrane Filter Revenue Growth 2019-2024 (\$ Millions)
- Figure 77. Turkey Pleated Membrane Filter Revenue Growth 2019-2024 (\$ Millions)
- Figure 78. GCC Country Pleated Membrane Filter Revenue Growth 2019-2024 (\$ Millions)
- Figure 79. Manufacturing Cost Structure Analysis of Pleated Membrane Filter in 2023
- Figure 80. Manufacturing Process Analysis of Pleated Membrane Filter
- Figure 81. Industry Chain Structure of Pleated Membrane Filter
- Figure 82. Channels of Distribution
- Figure 83. Global Pleated Membrane Filter Sales Market Forecast by Region (2025-2030)
- Figure 84. Global Pleated Membrane Filter Revenue Market Share Forecast by Region (2025-2030)
- Figure 85. Global Pleated Membrane Filter Sales Market Share Forecast by Type (2025-2030)
- Figure 86. Global Pleated Membrane Filter Revenue Market Share Forecast by Type (2025-2030)
- Figure 87. Global Pleated Membrane Filter Sales Market Share Forecast by Application



(2025-2030)

Figure 88. Global Pleated Membrane Filter Revenue Market Share Forecast by Application (2025-2030)



I would like to order

Product name: Global Pleated Membrane Filter Market Growth 2024-2030

Product link: https://marketpublishers.com/r/G7605A7E715EN.html

Price: US\$ 3,660.00 (Single User License / Electronic Delivery)

If you want to order Corporate License or Hard Copy, please, contact our Customer

Service:

info@marketpublishers.com

Payment

To pay by Credit Card (Visa, MasterCard, American Express, PayPal), please, click button on product page https://marketpublishers.com/r/G7605A7E715EN.html

To pay by Wire Transfer, please, fill in your contact details in the form below:

| First name: | |
|---------------|---------------------------|
| Last name: | |
| Email: | |
| Company: | |
| Address: | |
| City: | |
| Zip code: | |
| Country: | |
| Tel: | |
| Fax: | |
| Your message: | |
| | |
| | |
| | |
| | **All fields are required |
| | Custumer signature |
| | |
| | |

Please, note that by ordering from marketpublishers.com you are agreeing to our Terms & Conditions at https://marketpublishers.com/docs/terms.html

To place an order via fax simply print this form, fill in the information below and fax the completed form to +44 20 7900 3970