

# Global Plastics Manufacturing Market Growth 2024-2030

https://marketpublishers.com/r/G70FACE42E6EEN.html

Date: March 2024

Pages: 152

Price: US\$ 3,660.00 (Single User License)

ID: G70FACE42E6EEN

#### **Abstracts**

The report requires updating with new data and is sent in 48 hours after order is placed.

According to our LPI (LP Information) latest study, the global Plastics Manufacturing market size was valued at US\$ million in 2023. With growing demand in downstream market, the Plastics Manufacturing is forecast to a readjusted size of US\$ million by 2030 with a CAGR of % during review period.

The research report highlights the growth potential of the global Plastics Manufacturing market. Plastics Manufacturing are expected to show stable growth in the future market. However, product differentiation, reducing costs, and supply chain optimization remain crucial for the widespread adoption of Plastics Manufacturing. Market players need to invest in research and development, forge strategic partnerships, and align their offerings with evolving consumer preferences to capitalize on the immense opportunities presented by the Plastics Manufacturing market.

#### Key Features:

The report on Plastics Manufacturing market reflects various aspects and provide valuable insights into the industry.

Market Size and Growth: The research report provide an overview of the current size and growth of the Plastics Manufacturing market. It may include historical data, market segmentation by Type (e.g., Acrylonitrile Butadiene Styrene (ABS), Polypropylene (PP)), and regional breakdowns.

Market Drivers and Challenges: The report can identify and analyse the factors driving



the growth of the Plastics Manufacturing market, such as government regulations, environmental concerns, technological advancements, and changing consumer preferences. It can also highlight the challenges faced by the industry, including infrastructure limitations, range anxiety, and high upfront costs.

Competitive Landscape: The research report provides analysis of the competitive landscape within the Plastics Manufacturing market. It includes profiles of key players, their market share, strategies, and product offerings. The report can also highlight emerging players and their potential impact on the market.

Technological Developments: The research report can delve into the latest technological developments in the Plastics Manufacturing industry. This include advancements in Plastics Manufacturing technology, Plastics Manufacturing new entrants, Plastics Manufacturing new investment, and other innovations that are shaping the future of Plastics Manufacturing.

Downstream Procumbent Preference: The report can shed light on customer procumbent behaviour and adoption trends in the Plastics Manufacturing market. It includes factors influencing customer 'purchasing decisions, preferences for Plastics Manufacturing product.

Government Policies and Incentives: The research report analyse the impact of government policies and incentives on the Plastics Manufacturing market. This may include an assessment of regulatory frameworks, subsidies, tax incentives, and other measures aimed at promoting Plastics Manufacturing market. The report also evaluates the effectiveness of these policies in driving market growth.

Environmental Impact and Sustainability: The research report assess the environmental impact and sustainability aspects of the Plastics Manufacturing market.

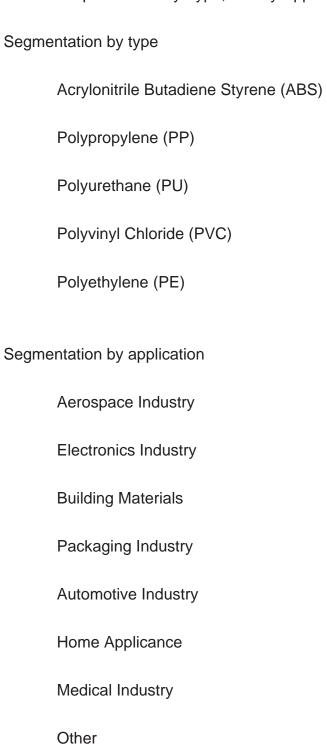
Market Forecasts and Future Outlook: Based on the analysis conducted, the research report provide market forecasts and outlook for the Plastics Manufacturing industry. This includes projections of market size, growth rates, regional trends, and predictions on technological advancements and policy developments.

Recommendations and Opportunities: The report conclude with recommendations for industry stakeholders, policymakers, and investors. It highlights potential opportunities for market players to capitalize on emerging trends, overcome challenges, and contribute to the growth and development of the Plastics Manufacturing market.



#### Market Segmentation:

Plastics Manufacturing market is split by Type and by Application. For the period 2019-2030, the growth among segments provides accurate calculations and forecasts for consumption value by Type, and by Application in terms of volume and value.



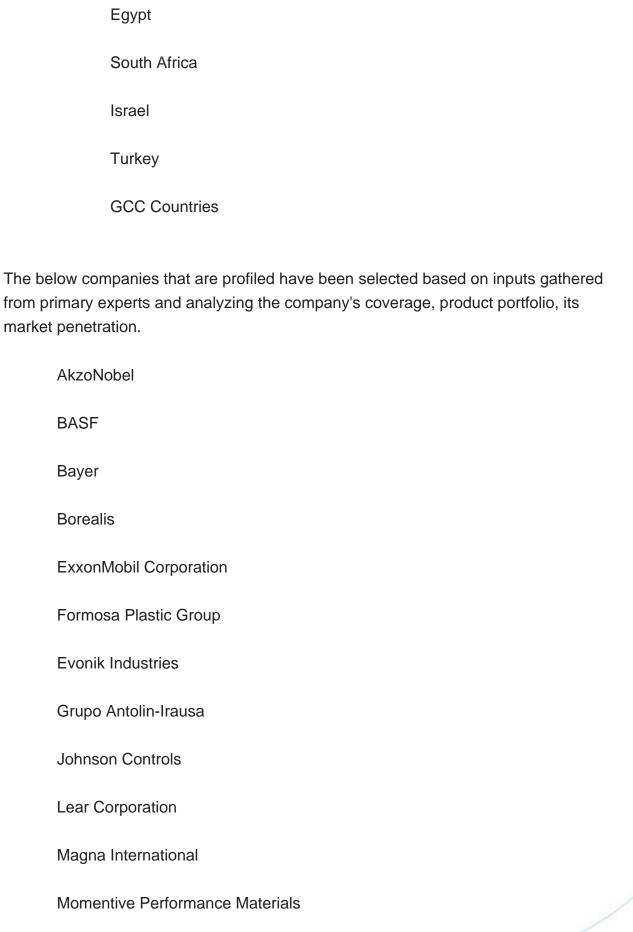


### This report also splits the market by region:

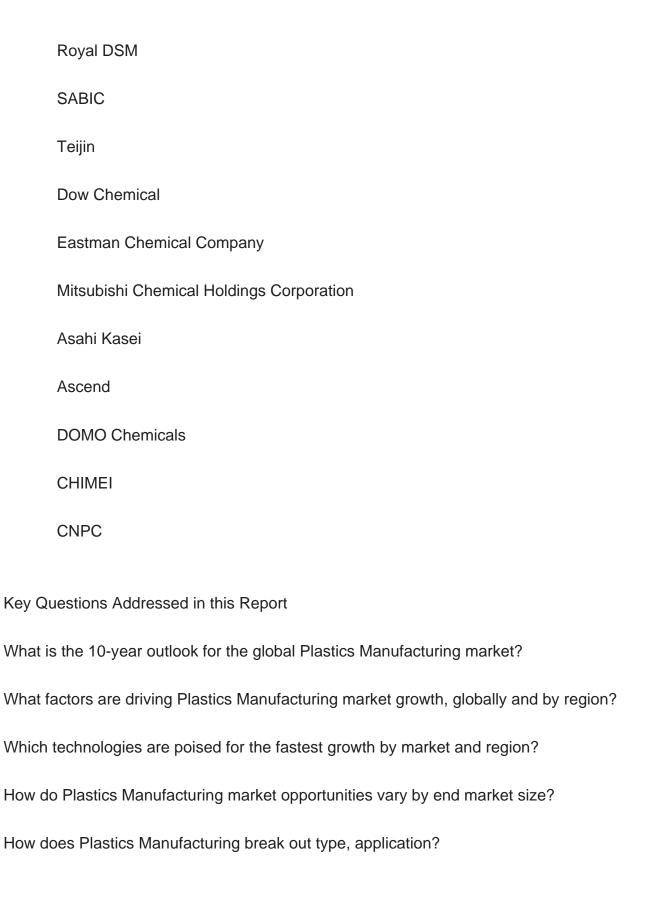
Americas		
	United States	
	Canada	
	Mexico	
	Brazil	
APAC		
	China	
	Japan	
	Korea	
	Southeast Asia	
	India	
	Australia	
Europe		
	Germany	
	France	
	UK	
	Italy	
	Russia	

Middle East & Africa











#### **Contents**

#### 1 SCOPE OF THE REPORT

- 1.1 Market Introduction
- 1.2 Years Considered
- 1.3 Research Objectives
- 1.4 Market Research Methodology
- 1.5 Research Process and Data Source
- 1.6 Economic Indicators
- 1.7 Currency Considered
- 1.8 Market Estimation Caveats

#### **2 EXECUTIVE SUMMARY**

- 2.1 World Market Overview
  - 2.1.1 Global Plastics Manufacturing Annual Sales 2019-2030
- 2.1.2 World Current & Future Analysis for Plastics Manufacturing by Geographic Region, 2019, 2023 & 2030
- 2.1.3 World Current & Future Analysis for Plastics Manufacturing by Country/Region, 2019, 2023 & 2030
- 2.2 Plastics Manufacturing Segment by Type
  - 2.2.1 Acrylonitrile Butadiene Styrene (ABS)
  - 2.2.2 Polypropylene (PP)
  - 2.2.3 Polyurethane (PU)
  - 2.2.4 Polyvinyl Chloride (PVC)
  - 2.2.5 Polyethylene (PE)
- 2.3 Plastics Manufacturing Sales by Type
  - 2.3.1 Global Plastics Manufacturing Sales Market Share by Type (2019-2024)
  - 2.3.2 Global Plastics Manufacturing Revenue and Market Share by Type (2019-2024)
  - 2.3.3 Global Plastics Manufacturing Sale Price by Type (2019-2024)
- 2.4 Plastics Manufacturing Segment by Application
  - 2.4.1 Aerospace Industry
  - 2.4.2 Electronics Industry
  - 2.4.3 Building Materials
  - 2.4.4 Packaging Industry
  - 2.4.5 Automotive Industry
  - 2.4.6 Home Applicance
  - 2.4.7 Medical Industry



- 2.4.8 Other
- 2.5 Plastics Manufacturing Sales by Application
  - 2.5.1 Global Plastics Manufacturing Sale Market Share by Application (2019-2024)
- 2.5.2 Global Plastics Manufacturing Revenue and Market Share by Application (2019-2024)
  - 2.5.3 Global Plastics Manufacturing Sale Price by Application (2019-2024)

#### **3 GLOBAL PLASTICS MANUFACTURING BY COMPANY**

- 3.1 Global Plastics Manufacturing Breakdown Data by Company
- 3.1.1 Global Plastics Manufacturing Annual Sales by Company (2019-2024)
- 3.1.2 Global Plastics Manufacturing Sales Market Share by Company (2019-2024)
- 3.2 Global Plastics Manufacturing Annual Revenue by Company (2019-2024)
- 3.2.1 Global Plastics Manufacturing Revenue by Company (2019-2024)
- 3.2.2 Global Plastics Manufacturing Revenue Market Share by Company (2019-2024)
- 3.3 Global Plastics Manufacturing Sale Price by Company
- 3.4 Key Manufacturers Plastics Manufacturing Producing Area Distribution, Sales Area, Product Type
  - 3.4.1 Key Manufacturers Plastics Manufacturing Product Location Distribution
  - 3.4.2 Players Plastics Manufacturing Products Offered
- 3.5 Market Concentration Rate Analysis
  - 3.5.1 Competition Landscape Analysis
  - 3.5.2 Concentration Ratio (CR3, CR5 and CR10) & (2019-2024)
- 3.6 New Products and Potential Entrants
- 3.7 Mergers & Acquisitions, Expansion

# 4 WORLD HISTORIC REVIEW FOR PLASTICS MANUFACTURING BY GEOGRAPHIC REGION

- 4.1 World Historic Plastics Manufacturing Market Size by Geographic Region (2019-2024)
- 4.1.1 Global Plastics Manufacturing Annual Sales by Geographic Region (2019-2024)
- 4.1.2 Global Plastics Manufacturing Annual Revenue by Geographic Region (2019-2024)
- 4.2 World Historic Plastics Manufacturing Market Size by Country/Region (2019-2024)
  - 4.2.1 Global Plastics Manufacturing Annual Sales by Country/Region (2019-2024)
  - 4.2.2 Global Plastics Manufacturing Annual Revenue by Country/Region (2019-2024)
- 4.3 Americas Plastics Manufacturing Sales Growth
- 4.4 APAC Plastics Manufacturing Sales Growth



- 4.5 Europe Plastics Manufacturing Sales Growth
- 4.6 Middle East & Africa Plastics Manufacturing Sales Growth

#### **5 AMERICAS**

- 5.1 Americas Plastics Manufacturing Sales by Country
  - 5.1.1 Americas Plastics Manufacturing Sales by Country (2019-2024)
- 5.1.2 Americas Plastics Manufacturing Revenue by Country (2019-2024)
- 5.2 Americas Plastics Manufacturing Sales by Type
- 5.3 Americas Plastics Manufacturing Sales by Application
- 5.4 United States
- 5.5 Canada
- 5.6 Mexico
- 5.7 Brazil

#### 6 APAC

- 6.1 APAC Plastics Manufacturing Sales by Region
  - 6.1.1 APAC Plastics Manufacturing Sales by Region (2019-2024)
  - 6.1.2 APAC Plastics Manufacturing Revenue by Region (2019-2024)
- 6.2 APAC Plastics Manufacturing Sales by Type
- 6.3 APAC Plastics Manufacturing Sales by Application
- 6.4 China
- 6.5 Japan
- 6.6 South Korea
- 6.7 Southeast Asia
- 6.8 India
- 6.9 Australia
- 6.10 China Taiwan

#### **7 EUROPE**

- 7.1 Europe Plastics Manufacturing by Country
  - 7.1.1 Europe Plastics Manufacturing Sales by Country (2019-2024)
  - 7.1.2 Europe Plastics Manufacturing Revenue by Country (2019-2024)
- 7.2 Europe Plastics Manufacturing Sales by Type
- 7.3 Europe Plastics Manufacturing Sales by Application
- 7.4 Germany
- 7.5 France



- 7.6 UK
- 7.7 Italy
- 7.8 Russia

#### **8 MIDDLE EAST & AFRICA**

- 8.1 Middle East & Africa Plastics Manufacturing by Country
  - 8.1.1 Middle East & Africa Plastics Manufacturing Sales by Country (2019-2024)
  - 8.1.2 Middle East & Africa Plastics Manufacturing Revenue by Country (2019-2024)
- 8.2 Middle East & Africa Plastics Manufacturing Sales by Type
- 8.3 Middle East & Africa Plastics Manufacturing Sales by Application
- 8.4 Egypt
- 8.5 South Africa
- 8.6 Israel
- 8.7 Turkey
- 8.8 GCC Countries

#### 9 MARKET DRIVERS, CHALLENGES AND TRENDS

- 9.1 Market Drivers & Growth Opportunities
- 9.2 Market Challenges & Risks
- 9.3 Industry Trends

#### 10 MANUFACTURING COST STRUCTURE ANALYSIS

- 10.1 Raw Material and Suppliers
- 10.2 Manufacturing Cost Structure Analysis of Plastics Manufacturing
- 10.3 Manufacturing Process Analysis of Plastics Manufacturing
- 10.4 Industry Chain Structure of Plastics Manufacturing

#### 11 MARKETING, DISTRIBUTORS AND CUSTOMER

- 11.1 Sales Channel
  - 11.1.1 Direct Channels
  - 11.1.2 Indirect Channels
- 11.2 Plastics Manufacturing Distributors
- 11.3 Plastics Manufacturing Customer

#### 12 WORLD FORECAST REVIEW FOR PLASTICS MANUFACTURING BY



#### **GEOGRAPHIC REGION**

- 12.1 Global Plastics Manufacturing Market Size Forecast by Region
  - 12.1.1 Global Plastics Manufacturing Forecast by Region (2025-2030)
- 12.1.2 Global Plastics Manufacturing Annual Revenue Forecast by Region (2025-2030)
- 12.2 Americas Forecast by Country
- 12.3 APAC Forecast by Region
- 12.4 Europe Forecast by Country
- 12.5 Middle East & Africa Forecast by Country
- 12.6 Global Plastics Manufacturing Forecast by Type
- 12.7 Global Plastics Manufacturing Forecast by Application

#### 13 KEY PLAYERS ANALYSIS

- 13.1 AkzoNobel
  - 13.1.1 AkzoNobel Company Information
  - 13.1.2 AkzoNobel Plastics Manufacturing Product Portfolios and Specifications
- 13.1.3 AkzoNobel Plastics Manufacturing Sales, Revenue, Price and Gross Margin (2019-2024)
  - 13.1.4 AkzoNobel Main Business Overview
  - 13.1.5 AkzoNobel Latest Developments
- 13.2 BASF
  - 13.2.1 BASF Company Information
  - 13.2.2 BASF Plastics Manufacturing Product Portfolios and Specifications
- 13.2.3 BASF Plastics Manufacturing Sales, Revenue, Price and Gross Margin (2019-2024)
  - 13.2.4 BASF Main Business Overview
  - 13.2.5 BASF Latest Developments
- 13.3 Bayer
  - 13.3.1 Bayer Company Information
  - 13.3.2 Bayer Plastics Manufacturing Product Portfolios and Specifications
- 13.3.3 Bayer Plastics Manufacturing Sales, Revenue, Price and Gross Margin (2019-2024)
  - 13.3.4 Bayer Main Business Overview
  - 13.3.5 Bayer Latest Developments
- 13.4 Borealis
  - 13.4.1 Borealis Company Information
  - 13.4.2 Borealis Plastics Manufacturing Product Portfolios and Specifications



- 13.4.3 Borealis Plastics Manufacturing Sales, Revenue, Price and Gross Margin (2019-2024)
  - 13.4.4 Borealis Main Business Overview
  - 13.4.5 Borealis Latest Developments
- 13.5 ExxonMobil Corporation
  - 13.5.1 ExxonMobil Corporation Company Information
- 13.5.2 ExxonMobil Corporation Plastics Manufacturing Product Portfolios and Specifications
- 13.5.3 ExxonMobil Corporation Plastics Manufacturing Sales, Revenue, Price and Gross Margin (2019-2024)
  - 13.5.4 ExxonMobil Corporation Main Business Overview
  - 13.5.5 ExxonMobil Corporation Latest Developments
- 13.6 Formosa Plastic Group
  - 13.6.1 Formosa Plastic Group Company Information
- 13.6.2 Formosa Plastic Group Plastics Manufacturing Product Portfolios and Specifications
- 13.6.3 Formosa Plastic Group Plastics Manufacturing Sales, Revenue, Price and Gross Margin (2019-2024)
  - 13.6.4 Formosa Plastic Group Main Business Overview
  - 13.6.5 Formosa Plastic Group Latest Developments
- 13.7 Evonik Industries
  - 13.7.1 Evonik Industries Company Information
  - 13.7.2 Evonik Industries Plastics Manufacturing Product Portfolios and Specifications
- 13.7.3 Evonik Industries Plastics Manufacturing Sales, Revenue, Price and Gross Margin (2019-2024)
  - 13.7.4 Evonik Industries Main Business Overview
  - 13.7.5 Evonik Industries Latest Developments
- 13.8 Grupo Antolin-Irausa
- 13.8.1 Grupo Antolin-Irausa Company Information
- 13.8.2 Grupo Antolin-Irausa Plastics Manufacturing Product Portfolios and Specifications
- 13.8.3 Grupo Antolin-Irausa Plastics Manufacturing Sales, Revenue, Price and Gross Margin (2019-2024)
  - 13.8.4 Grupo Antolin-Irausa Main Business Overview
  - 13.8.5 Grupo Antolin-Irausa Latest Developments
- 13.9 Johnson Controls
  - 13.9.1 Johnson Controls Company Information
- 13.9.2 Johnson Controls Plastics Manufacturing Product Portfolios and Specifications
- 13.9.3 Johnson Controls Plastics Manufacturing Sales, Revenue, Price and Gross



#### Margin (2019-2024)

- 13.9.4 Johnson Controls Main Business Overview
- 13.9.5 Johnson Controls Latest Developments
- 13.10 Lear Corporation
  - 13.10.1 Lear Corporation Company Information
- 13.10.2 Lear Corporation Plastics Manufacturing Product Portfolios and Specifications
- 13.10.3 Lear Corporation Plastics Manufacturing Sales, Revenue, Price and Gross Margin (2019-2024)
  - 13.10.4 Lear Corporation Main Business Overview
  - 13.10.5 Lear Corporation Latest Developments
- 13.11 Magna International
- 13.11.1 Magna International Company Information
- 13.11.2 Magna International Plastics Manufacturing Product Portfolios and Specifications
- 13.11.3 Magna International Plastics Manufacturing Sales, Revenue, Price and Gross Margin (2019-2024)
  - 13.11.4 Magna International Main Business Overview
  - 13.11.5 Magna International Latest Developments
- 13.12 Momentive Performance Materials
  - 13.12.1 Momentive Performance Materials Company Information
- 13.12.2 Momentive Performance Materials Plastics Manufacturing Product Portfolios and Specifications
- 13.12.3 Momentive Performance Materials Plastics Manufacturing Sales, Revenue, Price and Gross Margin (2019-2024)
- 13.12.4 Momentive Performance Materials Main Business Overview
- 13.12.5 Momentive Performance Materials Latest Developments
- 13.13 Royal DSM
  - 13.13.1 Royal DSM Company Information
  - 13.13.2 Royal DSM Plastics Manufacturing Product Portfolios and Specifications
- 13.13.3 Royal DSM Plastics Manufacturing Sales, Revenue, Price and Gross Margin (2019-2024)
  - 13.13.4 Royal DSM Main Business Overview
  - 13.13.5 Royal DSM Latest Developments
- 13.14 SABIC
- 13.14.1 SABIC Company Information
- 13.14.2 SABIC Plastics Manufacturing Product Portfolios and Specifications
- 13.14.3 SABIC Plastics Manufacturing Sales, Revenue, Price and Gross Margin (2019-2024)
  - 13.14.4 SABIC Main Business Overview



- 13.14.5 SABIC Latest Developments
- 13.15 Teijin
- 13.15.1 Teijin Company Information
- 13.15.2 Teijin Plastics Manufacturing Product Portfolios and Specifications
- 13.15.3 Teijin Plastics Manufacturing Sales, Revenue, Price and Gross Margin (2019-2024)
  - 13.15.4 Teijin Main Business Overview
  - 13.15.5 Teijin Latest Developments
- 13.16 Dow Chemical
  - 13.16.1 Dow Chemical Company Information
  - 13.16.2 Dow Chemical Plastics Manufacturing Product Portfolios and Specifications
- 13.16.3 Dow Chemical Plastics Manufacturing Sales, Revenue, Price and Gross Margin (2019-2024)
  - 13.16.4 Dow Chemical Main Business Overview
  - 13.16.5 Dow Chemical Latest Developments
- 13.17 Eastman Chemical Company
  - 13.17.1 Eastman Chemical Company Company Information
- 13.17.2 Eastman Chemical Company Plastics Manufacturing Product Portfolios and Specifications
- 13.17.3 Eastman Chemical Company Plastics Manufacturing Sales, Revenue, Price and Gross Margin (2019-2024)
  - 13.17.4 Eastman Chemical Company Main Business Overview
  - 13.17.5 Eastman Chemical Company Latest Developments
- 13.18 Mitsubishi Chemical Holdings Corporation
  - 13.18.1 Mitsubishi Chemical Holdings Corporation Company Information
- 13.18.2 Mitsubishi Chemical Holdings Corporation Plastics Manufacturing Product Portfolios and Specifications
- 13.18.3 Mitsubishi Chemical Holdings Corporation Plastics Manufacturing Sales, Revenue, Price and Gross Margin (2019-2024)
  - 13.18.4 Mitsubishi Chemical Holdings Corporation Main Business Overview
  - 13.18.5 Mitsubishi Chemical Holdings Corporation Latest Developments
- 13.19 Asahi Kasei
  - 13.19.1 Asahi Kasei Company Information
  - 13.19.2 Asahi Kasei Plastics Manufacturing Product Portfolios and Specifications
- 13.19.3 Asahi Kasei Plastics Manufacturing Sales, Revenue, Price and Gross Margin (2019-2024)
  - 13.19.4 Asahi Kasei Main Business Overview
  - 13.19.5 Asahi Kasei Latest Developments
- 13.20 Ascend



- 13.20.1 Ascend Company Information
- 13.20.2 Ascend Plastics Manufacturing Product Portfolios and Specifications
- 13.20.3 Ascend Plastics Manufacturing Sales, Revenue, Price and Gross Margin (2019-2024)
  - 13.20.4 Ascend Main Business Overview
  - 13.20.5 Ascend Latest Developments
- 13.21 DOMO Chemicals
  - 13.21.1 DOMO Chemicals Company Information
- 13.21.2 DOMO Chemicals Plastics Manufacturing Product Portfolios and Specifications
- 13.21.3 DOMO Chemicals Plastics Manufacturing Sales, Revenue, Price and Gross Margin (2019-2024)
  - 13.21.4 DOMO Chemicals Main Business Overview
  - 13.21.5 DOMO Chemicals Latest Developments
- 13.22 CHIMEI
  - 13.22.1 CHIMEI Company Information
  - 13.22.2 CHIMEI Plastics Manufacturing Product Portfolios and Specifications
- 13.22.3 CHIMEI Plastics Manufacturing Sales, Revenue, Price and Gross Margin (2019-2024)
  - 13.22.4 CHIMEI Main Business Overview
  - 13.22.5 CHIMEI Latest Developments
- 13.23 CNPC
  - 13.23.1 CNPC Company Information
  - 13.23.2 CNPC Plastics Manufacturing Product Portfolios and Specifications
- 13.23.3 CNPC Plastics Manufacturing Sales, Revenue, Price and Gross Margin (2019-2024)
  - 13.23.4 CNPC Main Business Overview
  - 13.23.5 CNPC Latest Developments

#### 14 RESEARCH FINDINGS AND CONCLUSION



#### **List Of Tables**

#### LIST OF TABLES

- Table 1. Plastics Manufacturing Annual Sales CAGR by Geographic Region (2019,
- 2023 & 2030) & (\$ millions)
- Table 2. Plastics Manufacturing Annual Sales CAGR by Country/Region (2019, 2023 &
- 2030) & (\$ millions)
- Table 3. Major Players of Acrylonitrile Butadiene Styrene (ABS)
- Table 4. Major Players of Polypropylene (PP)
- Table 5. Major Players of Polyurethane (PU)
- Table 6. Major Players of Polyvinyl Chloride (PVC)
- Table 7. Major Players of Polyethylene (PE)
- Table 8. Global Plastics Manufacturing Sales by Type (2019-2024) & (MT)
- Table 9. Global Plastics Manufacturing Sales Market Share by Type (2019-2024)
- Table 10. Global Plastics Manufacturing Revenue by Type (2019-2024) & (\$ million)
- Table 11. Global Plastics Manufacturing Revenue Market Share by Type (2019-2024)
- Table 12. Global Plastics Manufacturing Sale Price by Type (2019-2024) & (USD/MT)
- Table 13. Global Plastics Manufacturing Sales by Application (2019-2024) & (MT)
- Table 14. Global Plastics Manufacturing Sales Market Share by Application (2019-2024)
- Table 15. Global Plastics Manufacturing Revenue by Application (2019-2024)
- Table 16. Global Plastics Manufacturing Revenue Market Share by Application (2019-2024)
- Table 17. Global Plastics Manufacturing Sale Price by Application (2019-2024) & (USD/MT)
- Table 18. Global Plastics Manufacturing Sales by Company (2019-2024) & (MT)
- Table 19. Global Plastics Manufacturing Sales Market Share by Company (2019-2024)
- Table 20. Global Plastics Manufacturing Revenue by Company (2019-2024) (\$ Millions)
- Table 21. Global Plastics Manufacturing Revenue Market Share by Company (2019-2024)
- Table 22. Global Plastics Manufacturing Sale Price by Company (2019-2024) & (USD/MT)
- Table 23. Key Manufacturers Plastics Manufacturing Producing Area Distribution and Sales Area
- Table 24. Players Plastics Manufacturing Products Offered
- Table 25. Plastics Manufacturing Concentration Ratio (CR3, CR5 and CR10) & (2019-2024)
- Table 26. New Products and Potential Entrants
- Table 27. Mergers & Acquisitions, Expansion



- Table 28. Global Plastics Manufacturing Sales by Geographic Region (2019-2024) & (MT)
- Table 29. Global Plastics Manufacturing Sales Market Share Geographic Region (2019-2024)
- Table 30. Global Plastics Manufacturing Revenue by Geographic Region (2019-2024) & (\$ millions)
- Table 31. Global Plastics Manufacturing Revenue Market Share by Geographic Region (2019-2024)
- Table 32. Global Plastics Manufacturing Sales by Country/Region (2019-2024) & (MT)
- Table 33. Global Plastics Manufacturing Sales Market Share by Country/Region (2019-2024)
- Table 34. Global Plastics Manufacturing Revenue by Country/Region (2019-2024) & (\$ millions)
- Table 35. Global Plastics Manufacturing Revenue Market Share by Country/Region (2019-2024)
- Table 36. Americas Plastics Manufacturing Sales by Country (2019-2024) & (MT)
- Table 37. Americas Plastics Manufacturing Sales Market Share by Country (2019-2024)
- Table 38. Americas Plastics Manufacturing Revenue by Country (2019-2024) & (\$ Millions)
- Table 39. Americas Plastics Manufacturing Revenue Market Share by Country (2019-2024)
- Table 40. Americas Plastics Manufacturing Sales by Type (2019-2024) & (MT)
- Table 41. Americas Plastics Manufacturing Sales by Application (2019-2024) & (MT)
- Table 42. APAC Plastics Manufacturing Sales by Region (2019-2024) & (MT)
- Table 43. APAC Plastics Manufacturing Sales Market Share by Region (2019-2024)
- Table 44. APAC Plastics Manufacturing Revenue by Region (2019-2024) & (\$ Millions)
- Table 45. APAC Plastics Manufacturing Revenue Market Share by Region (2019-2024)
- Table 46. APAC Plastics Manufacturing Sales by Type (2019-2024) & (MT)
- Table 47. APAC Plastics Manufacturing Sales by Application (2019-2024) & (MT)
- Table 48. Europe Plastics Manufacturing Sales by Country (2019-2024) & (MT)
- Table 49. Europe Plastics Manufacturing Sales Market Share by Country (2019-2024)
- Table 50. Europe Plastics Manufacturing Revenue by Country (2019-2024) & (\$ Millions)
- Table 51. Europe Plastics Manufacturing Revenue Market Share by Country (2019-2024)
- Table 52. Europe Plastics Manufacturing Sales by Type (2019-2024) & (MT)
- Table 53. Europe Plastics Manufacturing Sales by Application (2019-2024) & (MT)
- Table 54. Middle East & Africa Plastics Manufacturing Sales by Country (2019-2024) & (MT)



Table 55. Middle East & Africa Plastics Manufacturing Sales Market Share by Country (2019-2024)

Table 56. Middle East & Africa Plastics Manufacturing Revenue by Country (2019-2024) & (\$ Millions)

Table 57. Middle East & Africa Plastics Manufacturing Revenue Market Share by Country (2019-2024)

Table 58. Middle East & Africa Plastics Manufacturing Sales by Type (2019-2024) & (MT)

Table 59. Middle East & Africa Plastics Manufacturing Sales by Application (2019-2024) & (MT)

Table 60. Key Market Drivers & Growth Opportunities of Plastics Manufacturing

Table 61. Key Market Challenges & Risks of Plastics Manufacturing

Table 62. Key Industry Trends of Plastics Manufacturing

Table 63. Plastics Manufacturing Raw Material

Table 64. Key Suppliers of Raw Materials

Table 65. Plastics Manufacturing Distributors List

Table 66. Plastics Manufacturing Customer List

Table 67. Global Plastics Manufacturing Sales Forecast by Region (2025-2030) & (MT)

Table 68. Global Plastics Manufacturing Revenue Forecast by Region (2025-2030) & (\$ millions)

Table 69. Americas Plastics Manufacturing Sales Forecast by Country (2025-2030) & (MT)

Table 70. Americas Plastics Manufacturing Revenue Forecast by Country (2025-2030) & (\$ millions)

Table 71. APAC Plastics Manufacturing Sales Forecast by Region (2025-2030) & (MT)

Table 72. APAC Plastics Manufacturing Revenue Forecast by Region (2025-2030) & (\$ millions)

Table 73. Europe Plastics Manufacturing Sales Forecast by Country (2025-2030) & (MT)

Table 74. Europe Plastics Manufacturing Revenue Forecast by Country (2025-2030) & (\$ millions)

Table 75. Middle East & Africa Plastics Manufacturing Sales Forecast by Country (2025-2030) & (MT)

Table 76. Middle East & Africa Plastics Manufacturing Revenue Forecast by Country (2025-2030) & (\$ millions)

Table 77. Global Plastics Manufacturing Sales Forecast by Type (2025-2030) & (MT)

Table 78. Global Plastics Manufacturing Revenue Forecast by Type (2025-2030) & (\$ Millions)

Table 79. Global Plastics Manufacturing Sales Forecast by Application (2025-2030) &



(MT)

Table 80. Global Plastics Manufacturing Revenue Forecast by Application (2025-2030) & (\$ Millions)

Table 81. AkzoNobel Basic Information, Plastics Manufacturing Manufacturing Base, Sales Area and Its Competitors

Table 82. AkzoNobel Plastics Manufacturing Product Portfolios and Specifications

Table 83. AkzoNobel Plastics Manufacturing Sales (MT), Revenue (\$ Million), Price (USD/MT) and Gross Margin (2019-2024)

Table 84. AkzoNobel Main Business

Table 85. AkzoNobel Latest Developments

Table 86. BASF Basic Information, Plastics Manufacturing Manufacturing Base, Sales Area and Its Competitors

Table 87. BASF Plastics Manufacturing Product Portfolios and Specifications

Table 88. BASF Plastics Manufacturing Sales (MT), Revenue (\$ Million), Price

(USD/MT) and Gross Margin (2019-2024)

Table 89. BASF Main Business

Table 90. BASF Latest Developments

Table 91. Bayer Basic Information, Plastics Manufacturing Manufacturing Base, Sales Area and Its Competitors

Table 92. Bayer Plastics Manufacturing Product Portfolios and Specifications

Table 93. Bayer Plastics Manufacturing Sales (MT), Revenue (\$ Million), Price (USD/MT) and Gross Margin (2019-2024)

Table 94. Bayer Main Business

Table 95. Bayer Latest Developments

Table 96. Borealis Basic Information, Plastics Manufacturing Manufacturing Base, Sales Area and Its Competitors

Table 97. Borealis Plastics Manufacturing Product Portfolios and Specifications

Table 98. Borealis Plastics Manufacturing Sales (MT), Revenue (\$ Million), Price (USD/MT) and Gross Margin (2019-2024)

Table 99. Borealis Main Business

Table 100. Borealis Latest Developments

Table 101. ExxonMobil Corporation Basic Information, Plastics Manufacturing Manufacturing Base, Sales Area and Its Competitors

Table 102. ExxonMobil Corporation Plastics Manufacturing Product Portfolios and Specifications

Table 103. ExxonMobil Corporation Plastics Manufacturing Sales (MT), Revenue (\$ Million), Price (USD/MT) and Gross Margin (2019-2024)

Table 104. ExxonMobil Corporation Main Business

Table 105. ExxonMobil Corporation Latest Developments



Table 106. Formosa Plastic Group Basic Information, Plastics Manufacturing Manufacturing Base, Sales Area and Its Competitors

Table 107. Formosa Plastic Group Plastics Manufacturing Product Portfolios and Specifications

Table 108. Formosa Plastic Group Plastics Manufacturing Sales (MT), Revenue (\$ Million), Price (USD/MT) and Gross Margin (2019-2024)

Table 109. Formosa Plastic Group Main Business

Table 110. Formosa Plastic Group Latest Developments

Table 111. Evonik Industries Basic Information, Plastics Manufacturing Manufacturing Base, Sales Area and Its Competitors

Table 112. Evonik Industries Plastics Manufacturing Product Portfolios and Specifications

Table 113. Evonik Industries Plastics Manufacturing Sales (MT), Revenue (\$ Million), Price (USD/MT) and Gross Margin (2019-2024)

Table 114. Evonik Industries Main Business

Table 115. Evonik Industries Latest Developments

Table 116. Grupo Antolin-Irausa Basic Information, Plastics Manufacturing

Manufacturing Base, Sales Area and Its Competitors

Table 117. Grupo Antolin-Irausa Plastics Manufacturing Product Portfolios and Specifications

Table 118. Grupo Antolin-Irausa Plastics Manufacturing Sales (MT), Revenue (\$

Million), Price (USD/MT) and Gross Margin (2019-2024)

Table 119. Grupo Antolin-Irausa Main Business

Table 120. Grupo Antolin-Irausa Latest Developments

Table 121. Johnson Controls Basic Information, Plastics Manufacturing Manufacturing

Base, Sales Area and Its Competitors

Table 122. Johnson Controls Plastics Manufacturing Product Portfolios and Specifications

Table 123. Johnson Controls Plastics Manufacturing Sales (MT), Revenue (\$ Million),

Price (USD/MT) and Gross Margin (2019-2024)

Table 124. Johnson Controls Main Business

Table 125. Johnson Controls Latest Developments

Table 126. Lear Corporation Basic Information, Plastics Manufacturing Manufacturing

Base, Sales Area and Its Competitors

Table 127. Lear Corporation Plastics Manufacturing Product Portfolios and Specifications

Table 128. Lear Corporation Plastics Manufacturing Sales (MT), Revenue (\$ Million),

Price (USD/MT) and Gross Margin (2019-2024)

Table 129. Lear Corporation Main Business



Table 130. Lear Corporation Latest Developments

Table 131. Magna International Basic Information, Plastics Manufacturing

Manufacturing Base, Sales Area and Its Competitors

Table 132. Magna International Plastics Manufacturing Product Portfolios and Specifications

Table 133. Magna International Plastics Manufacturing Sales (MT), Revenue (\$ Million),

Price (USD/MT) and Gross Margin (2019-2024)

Table 134. Magna International Main Business

Table 135. Magna International Latest Developments

Table 136. Momentive Performance Materials Basic Information, Plastics Manufacturing Manufacturing Base, Sales Area and Its Competitors

Table 137. Momentive Performance Materials Plastics Manufacturing Product Portfolios and Specifications

Table 138. Momentive Performance Materials Plastics Manufacturing Sales (MT),

Revenue (\$ Million), Price (USD/MT) and Gross Margin (2019-2024)

Table 139. Momentive Performance Materials Main Business

Table 140. Momentive Performance Materials Latest Developments

Table 141. Royal DSM Basic Information, Plastics Manufacturing Manufacturing Base,

Sales Area and Its Competitors

Table 142. Royal DSM Plastics Manufacturing Product Portfolios and Specifications

Table 143. Royal DSM Plastics Manufacturing Sales (MT), Revenue (\$ Million), Price

(USD/MT) and Gross Margin (2019-2024)

Table 144. Royal DSM Main Business

Table 145. Royal DSM Latest Developments

Table 146. SABIC Basic Information, Plastics Manufacturing Manufacturing Base, Sales Area and Its Competitors

Table 147. SABIC Plastics Manufacturing Product Portfolios and Specifications

Table 148. SABIC Plastics Manufacturing Sales (MT), Revenue (\$ Million), Price

(USD/MT) and Gross Margin (2019-2024)

Table 149. SABIC Main Business

Table 150. SABIC Latest Developments

Table 151. Teijin Basic Information, Plastics Manufacturing Manufacturing Base, Sales Area and Its Competitors

Table 152. Teijin Plastics Manufacturing Product Portfolios and Specifications

Table 153. Teijin Plastics Manufacturing Sales (MT), Revenue (\$ Million), Price

(USD/MT) and Gross Margin (2019-2024)

Table 154. Teijin Main Business

Table 155. Teijin Latest Developments

Table 156. Dow Chemical Basic Information, Plastics Manufacturing Manufacturing



Base, Sales Area and Its Competitors

Table 157. Dow Chemical Plastics Manufacturing Product Portfolios and Specifications

Table 158. Dow Chemical Plastics Manufacturing Sales (MT), Revenue (\$ Million), Price

(USD/MT) and Gross Margin (2019-2024)

Table 159. Dow Chemical Main Business

Table 160. Dow Chemical Latest Developments

Table 161. Eastman Chemical Company Basic Information, Plastics Manufacturing

Manufacturing Base, Sales Area and Its Competitors

Table 162. Eastman Chemical Company Plastics Manufacturing Product Portfolios and Specifications

Table 163. Eastman Chemical Company Plastics Manufacturing Sales (MT), Revenue

(\$ Million), Price (USD/MT) and Gross Margin (2019-2024)

Table 164. Eastman Chemical Company Main Business

Table 165. Eastman Chemical Company Latest Developments

Table 166. Mitsubishi Chemical Holdings Corporation Basic Information, Plastics

Manufacturing Manufacturing Base, Sales Area and Its Competitors

Table 167. Mitsubishi Chemical Holdings Corporation Plastics Manufacturing Product Portfolios and Specifications

Table 168. Mitsubishi Chemical Holdings Corporation Plastics Manufacturing Sales

(MT), Revenue (\$ Million), Price (USD/MT) and Gross Margin (2019-2024)

Table 169. Mitsubishi Chemical Holdings Corporation Main Business

Table 170. Mitsubishi Chemical Holdings Corporation Latest Developments

Table 171. Asahi Kasei Basic Information, Plastics Manufacturing Manufacturing Base,

Sales Area and Its Competitors

Table 172. Asahi Kasei Plastics Manufacturing Product Portfolios and Specifications

Table 173. Asahi Kasei Plastics Manufacturing Sales (MT), Revenue (\$ Million), Price

(USD/MT) and Gross Margin (2019-2024)

Table 174. Asahi Kasei Main Business

Table 175. Asahi Kasei Latest Developments

Table 176. Ascend Basic Information, Plastics Manufacturing Manufacturing Base.

Sales Area and Its Competitors

Table 177. Ascend Plastics Manufacturing Product Portfolios and Specifications

Table 178. Ascend Plastics Manufacturing Sales (MT), Revenue (\$ Million), Price

(USD/MT) and Gross Margin (2019-2024)

Table 179. Ascend Main Business

Table 180. Ascend Latest Developments

Table 181. DOMO Chemicals Basic Information, Plastics Manufacturing Manufacturing

Base, Sales Area and Its Competitors

Table 182. DOMO Chemicals Plastics Manufacturing Product Portfolios and



#### **Specifications**

Table 183. DOMO Chemicals Plastics Manufacturing Sales (MT), Revenue (\$ Million),

Price (USD/MT) and Gross Margin (2019-2024)

Table 184. DOMO Chemicals Main Business

Table 185. DOMO Chemicals Latest Developments

Table 186. CHIMEI Basic Information, Plastics Manufacturing Manufacturing Base,

Sales Area and Its Competitors

Table 187. CHIMEI Plastics Manufacturing Product Portfolios and Specifications

Table 188. CHIMEI Plastics Manufacturing Sales (MT), Revenue (\$ Million), Price

(USD/MT) and Gross Margin (2019-2024)

Table 189. CHIMEI Main Business

Table 190. CHIMEI Latest Developments

Table 191. CNPC Basic Information, Plastics Manufacturing Manufacturing Base, Sales

Area and Its Competitors

Table 192. CNPC Plastics Manufacturing Product Portfolios and Specifications

Table 193. CNPC Plastics Manufacturing Sales (MT), Revenue (\$ Million), Price

(USD/MT) and Gross Margin (2019-2024)

Table 194. CNPC Main Business

Table 195. CNPC Latest Developments



## **List Of Figures**

#### **LIST OF FIGURES**

- Figure 1. Picture of Plastics Manufacturing
- Figure 2. Plastics Manufacturing Report Years Considered
- Figure 3. Research Objectives
- Figure 4. Research Methodology
- Figure 5. Research Process and Data Source
- Figure 6. Global Plastics Manufacturing Sales Growth Rate 2019-2030 (MT)
- Figure 7. Global Plastics Manufacturing Revenue Growth Rate 2019-2030 (\$ Millions)
- Figure 8. Plastics Manufacturing Sales by Region (2019, 2023 & 2030) & (\$ Millions)
- Figure 9. Product Picture of Acrylonitrile Butadiene Styrene (ABS)
- Figure 10. Product Picture of Polypropylene (PP)
- Figure 11. Product Picture of Polyurethane (PU)
- Figure 12. Product Picture of Polyvinyl Chloride (PVC)
- Figure 13. Product Picture of Polyethylene (PE)
- Figure 14. Global Plastics Manufacturing Sales Market Share by Type in 2023
- Figure 15. Global Plastics Manufacturing Revenue Market Share by Type (2019-2024)
- Figure 16. Plastics Manufacturing Consumed in Aerospace Industry
- Figure 17. Global Plastics Manufacturing Market: Aerospace Industry (2019-2024) & (MT)
- Figure 18. Plastics Manufacturing Consumed in Electronics Industry
- Figure 19. Global Plastics Manufacturing Market: Electronics Industry (2019-2024) & (MT)
- Figure 20. Plastics Manufacturing Consumed in Building Materials
- Figure 21. Global Plastics Manufacturing Market: Building Materials (2019-2024) & (MT)
- Figure 22. Plastics Manufacturing Consumed in Packaging Industry
- Figure 23. Global Plastics Manufacturing Market: Packaging Industry (2019-2024) & (MT)
- Figure 24. Plastics Manufacturing Consumed in Automotive Industry
- Figure 25. Global Plastics Manufacturing Market: Automotive Industry (2019-2024) & (MT)
- Figure 26. Plastics Manufacturing Consumed in Home Applicance
- Figure 27. Global Plastics Manufacturing Market: Home Applicance (2019-2024) & (MT)
- Figure 28. Plastics Manufacturing Consumed in Medical Industry
- Figure 29. Global Plastics Manufacturing Market: Medical Industry (2019-2024) & (MT)
- Figure 30. Plastics Manufacturing Consumed in Other
- Figure 31. Global Plastics Manufacturing Market: Other (2019-2024) & (MT)



- Figure 32. Global Plastics Manufacturing Sales Market Share by Application (2023)
- Figure 33. Global Plastics Manufacturing Revenue Market Share by Application in 2023
- Figure 34. Plastics Manufacturing Sales Market by Company in 2023 (MT)
- Figure 35. Global Plastics Manufacturing Sales Market Share by Company in 2023
- Figure 36. Plastics Manufacturing Revenue Market by Company in 2023 (\$ Million)
- Figure 37. Global Plastics Manufacturing Revenue Market Share by Company in 2023
- Figure 38. Global Plastics Manufacturing Sales Market Share by Geographic Region (2019-2024)
- Figure 39. Global Plastics Manufacturing Revenue Market Share by Geographic Region in 2023
- Figure 40. Americas Plastics Manufacturing Sales 2019-2024 (MT)
- Figure 41. Americas Plastics Manufacturing Revenue 2019-2024 (\$ Millions)
- Figure 42. APAC Plastics Manufacturing Sales 2019-2024 (MT)
- Figure 43. APAC Plastics Manufacturing Revenue 2019-2024 (\$ Millions)
- Figure 44. Europe Plastics Manufacturing Sales 2019-2024 (MT)
- Figure 45. Europe Plastics Manufacturing Revenue 2019-2024 (\$ Millions)
- Figure 46. Middle East & Africa Plastics Manufacturing Sales 2019-2024 (MT)
- Figure 47. Middle East & Africa Plastics Manufacturing Revenue 2019-2024 (\$ Millions)
- Figure 48. Americas Plastics Manufacturing Sales Market Share by Country in 2023
- Figure 49. Americas Plastics Manufacturing Revenue Market Share by Country in 2023
- Figure 50. Americas Plastics Manufacturing Sales Market Share by Type (2019-2024)
- Figure 51. Americas Plastics Manufacturing Sales Market Share by Application (2019-2024)
- Figure 52. United States Plastics Manufacturing Revenue Growth 2019-2024 (\$ Millions)
- Figure 53. Canada Plastics Manufacturing Revenue Growth 2019-2024 (\$ Millions)
- Figure 54. Mexico Plastics Manufacturing Revenue Growth 2019-2024 (\$ Millions)
- Figure 55. Brazil Plastics Manufacturing Revenue Growth 2019-2024 (\$ Millions)
- Figure 56. APAC Plastics Manufacturing Sales Market Share by Region in 2023
- Figure 57. APAC Plastics Manufacturing Revenue Market Share by Regions in 2023
- Figure 58. APAC Plastics Manufacturing Sales Market Share by Type (2019-2024)
- Figure 59. APAC Plastics Manufacturing Sales Market Share by Application (2019-2024)
- Figure 60. China Plastics Manufacturing Revenue Growth 2019-2024 (\$ Millions)
- Figure 61. Japan Plastics Manufacturing Revenue Growth 2019-2024 (\$ Millions)
- Figure 62. South Korea Plastics Manufacturing Revenue Growth 2019-2024 (\$ Millions)
- Figure 63. Southeast Asia Plastics Manufacturing Revenue Growth 2019-2024 (\$ Millions)
- Figure 64. India Plastics Manufacturing Revenue Growth 2019-2024 (\$ Millions)



- Figure 65. Australia Plastics Manufacturing Revenue Growth 2019-2024 (\$ Millions)
- Figure 66. China Taiwan Plastics Manufacturing Revenue Growth 2019-2024 (\$ Millions)
- Figure 67. Europe Plastics Manufacturing Sales Market Share by Country in 2023
- Figure 68. Europe Plastics Manufacturing Revenue Market Share by Country in 2023
- Figure 69. Europe Plastics Manufacturing Sales Market Share by Type (2019-2024)
- Figure 70. Europe Plastics Manufacturing Sales Market Share by Application (2019-2024)
- Figure 71. Germany Plastics Manufacturing Revenue Growth 2019-2024 (\$ Millions)
- Figure 72. France Plastics Manufacturing Revenue Growth 2019-2024 (\$ Millions)
- Figure 73. UK Plastics Manufacturing Revenue Growth 2019-2024 (\$ Millions)
- Figure 74. Italy Plastics Manufacturing Revenue Growth 2019-2024 (\$ Millions)
- Figure 75. Russia Plastics Manufacturing Revenue Growth 2019-2024 (\$ Millions)
- Figure 76. Middle East & Africa Plastics Manufacturing Sales Market Share by Country in 2023
- Figure 77. Middle East & Africa Plastics Manufacturing Revenue Market Share by Country in 2023
- Figure 78. Middle East & Africa Plastics Manufacturing Sales Market Share by Type (2019-2024)
- Figure 79. Middle East & Africa Plastics Manufacturing Sales Market Share by Application (2019-2024)
- Figure 80. Egypt Plastics Manufacturing Revenue Growth 2019-2024 (\$ Millions)
- Figure 81. South Africa Plastics Manufacturing Revenue Growth 2019-2024 (\$ Millions)
- Figure 82. Israel Plastics Manufacturing Revenue Growth 2019-2024 (\$ Millions)
- Figure 83. Turkey Plastics Manufacturing Revenue Growth 2019-2024 (\$ Millions)
- Figure 84. GCC Country Plastics Manufacturing Revenue Growth 2019-2024 (\$ Millions)
- Figure 85. Manufacturing Cost Structure Analysis of Plastics Manufacturing in 2023
- Figure 86. Manufacturing Process Analysis of Plastics Manufacturing
- Figure 87. Industry Chain Structure of Plastics Manufacturing
- Figure 88. Channels of Distribution
- Figure 89. Global Plastics Manufacturing Sales Market Forecast by Region (2025-2030)
- Figure 90. Global Plastics Manufacturing Revenue Market Share Forecast by Region (2025-2030)
- Figure 91. Global Plastics Manufacturing Sales Market Share Forecast by Type (2025-2030)
- Figure 92. Global Plastics Manufacturing Revenue Market Share Forecast by Type (2025-2030)
- Figure 93. Global Plastics Manufacturing Sales Market Share Forecast by Application



(2025-2030)

Figure 94. Global Plastics Manufacturing Revenue Market Share Forecast by Application (2025-2030)



#### I would like to order

Product name: Global Plastics Manufacturing Market Growth 2024-2030
Product link: <a href="https://marketpublishers.com/r/G70FACE42E6EEN.html">https://marketpublishers.com/r/G70FACE42E6EEN.html</a>

Price: US\$ 3,660.00 (Single User License / Electronic Delivery)

If you want to order Corporate License or Hard Copy, please, contact our Customer

Service:

info@marketpublishers.com

# **Payment**

To pay by Credit Card (Visa, MasterCard, American Express, PayPal), please, click button on product page <a href="https://marketpublishers.com/r/G70FACE42E6EEN.html">https://marketpublishers.com/r/G70FACE42E6EEN.html</a>

To pay by Wire Transfer, please, fill in your contact details in the form below:

First name:	
Last name:	
Email:	
Company:	
Address:	
City:	
Zip code:	
Country:	
Tel:	
Fax:	
Your message:	
	**All fields are required
	Custumer signature

Please, note that by ordering from marketpublishers.com you are agreeing to our Terms & Conditions at <a href="https://marketpublishers.com/docs/terms.html">https://marketpublishers.com/docs/terms.html</a>

To place an order via fax simply print this form, fill in the information below and fax the completed form to +44 20 7900 3970