

Global Plastic Welding Equipment Market Growth (Status and Outlook) 2024-2030

https://marketpublishers.com/r/G338D18C6D26EN.html

Date: March 2024

Pages: 111

Price: US\$ 3,660.00 (Single User License)

ID: G338D18C6D26EN

Abstracts

The report requires updating with new data and is sent in 48 hours after order is placed.

According to our LPI (LP Information) latest study, the global Plastic Welding Equipment market size was valued at US\$ million in 2023. With growing demand in downstream market, the Plastic Welding Equipment is forecast to a readjusted size of US\$ million by 2030 with a CAGR of % during review period.

The research report highlights the growth potential of the global Plastic Welding Equipment market. Plastic Welding Equipment are expected to show stable growth in the future market. However, product differentiation, reducing costs, and supply chain optimization remain crucial for the widespread adoption of Plastic Welding Equipment. Market players need to invest in research and development, forge strategic partnerships, and align their offerings with evolving consumer preferences to capitalize on the immense opportunities presented by the Plastic Welding Equipment market.

Plastic welding refers to a process used to join two or more thermoplastic materials (typically semi-finished products) during manufacturing of a given product.

Key Features:

The report on Plastic Welding Equipment market reflects various aspects and provide valuable insights into the industry.

Market Size and Growth: The research report provide an overview of the current size and growth of the Plastic Welding Equipment market. It may include historical data, market segmentation by Type (e.g., Electric Socket, Ultrasonic), and regional



breakdowns.

Market Drivers and Challenges: The report can identify and analyse the factors driving the growth of the Plastic Welding Equipment market, such as government regulations, environmental concerns, technological advancements, and changing consumer preferences. It can also highlight the challenges faced by the industry, including infrastructure limitations, range anxiety, and high upfront costs.

Competitive Landscape: The research report provides analysis of the competitive landscape within the Plastic Welding Equipment market. It includes profiles of key players, their market share, strategies, and product offerings. The report can also highlight emerging players and their potential impact on the market.

Technological Developments: The research report can delve into the latest technological developments in the Plastic Welding Equipment industry. This include advancements in Plastic Welding Equipment technology, Plastic Welding Equipment new entrants, Plastic Welding Equipment new investment, and other innovations that are shaping the future of Plastic Welding Equipment.

Downstream Procumbent Preference: The report can shed light on customer procumbent behaviour and adoption trends in the Plastic Welding Equipment market. It includes factors influencing customer 'purchasing decisions, preferences for Plastic Welding Equipment product.

Government Policies and Incentives: The research report analyse the impact of government policies and incentives on the Plastic Welding Equipment market. This may include an assessment of regulatory frameworks, subsidies, tax incentives, and other measures aimed at promoting Plastic Welding Equipment market. The report also evaluates the effectiveness of these policies in driving market growth.

Environmental Impact and Sustainability: The research report assess the environmental impact and sustainability aspects of the Plastic Welding Equipment market.

Market Forecasts and Future Outlook: Based on the analysis conducted, the research report provide market forecasts and outlook for the Plastic Welding Equipment industry. This includes projections of market size, growth rates, regional trends, and predictions on technological advancements and policy developments.

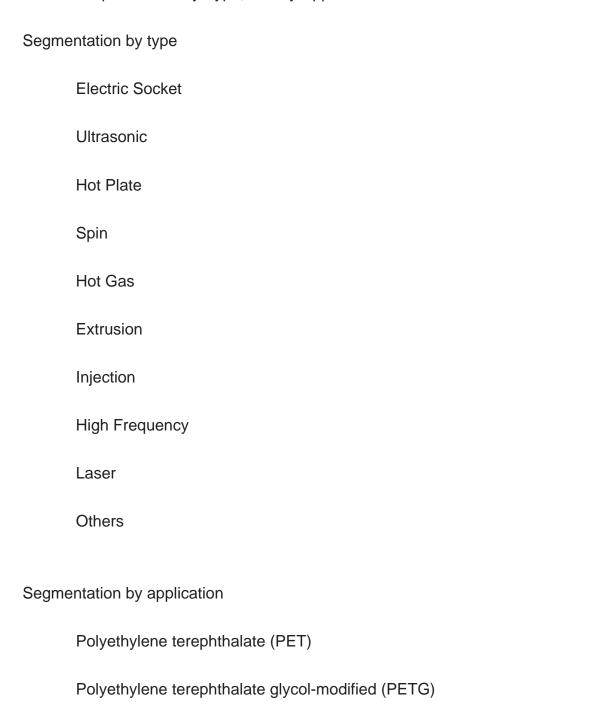
Recommendations and Opportunities: The report conclude with recommendations for



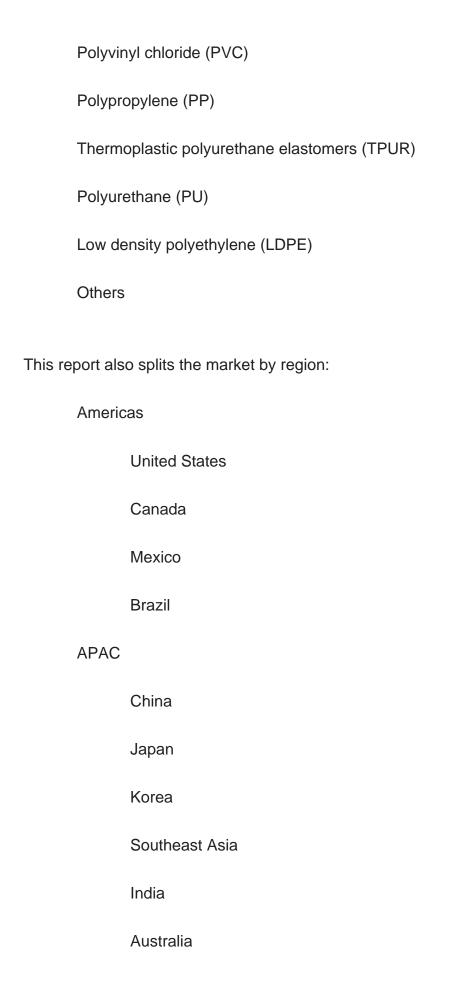
industry stakeholders, policymakers, and investors. It highlights potential opportunities for market players to capitalize on emerging trends, overcome challenges, and contribute to the growth and development of the Plastic Welding Equipment market.

Market Segmentation:

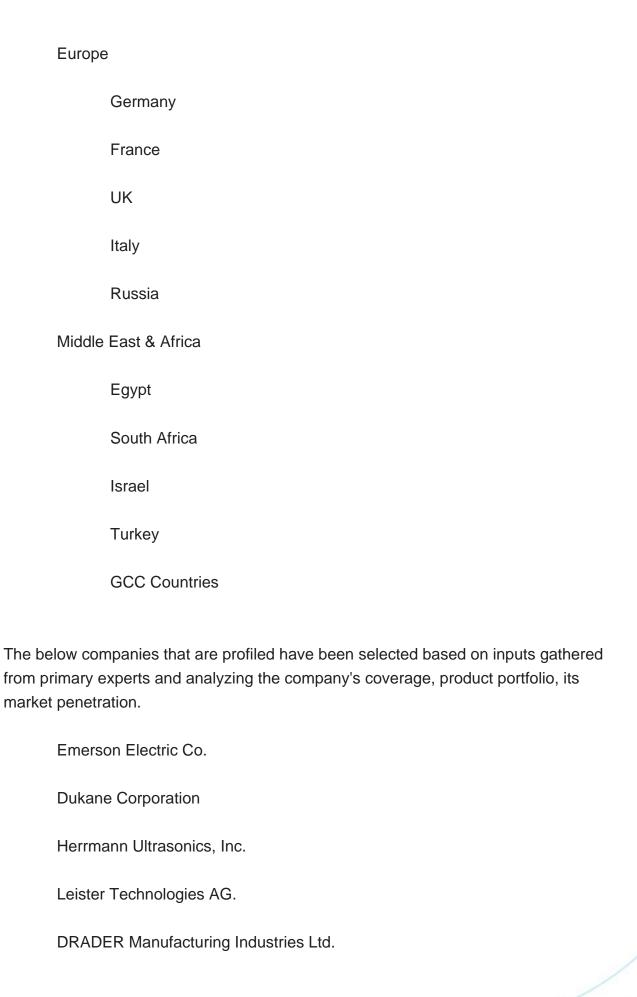
Plastic Welding Equipment market is split by Type and by Application. For the period 2019-2030, the growth among segments provides accurate calculations and forecasts for consumption value by Type, and by Application in terms of value.













CEMAS Elettra S.r.l.

RITMO S. p. A

3Axis Development, Inc.

Imeco Machine Pvt. Ltd.

Wegener Welding

Bielomatik Leuze Gmbh + Co. KG

Seelye Acquisitions, Inc.



Contents

1 SCOPE OF THE REPORT

- 1.1 Market Introduction
- 1.2 Years Considered
- 1.3 Research Objectives
- 1.4 Market Research Methodology
- 1.5 Research Process and Data Source
- 1.6 Economic Indicators
- 1.7 Currency Considered
- 1.8 Market Estimation Caveats

2 EXECUTIVE SUMMARY

- 2.1 World Market Overview
 - 2.1.1 Global Plastic Welding Equipment Market Size 2019-2030
- 2.1.2 Plastic Welding Equipment Market Size CAGR by Region 2019 VS 2023 VS 2030
- 2.2 Plastic Welding Equipment Segment by Type
 - 2.2.1 Electric Socket
 - 2.2.2 Ultrasonic
 - 2.2.3 Hot Plate
 - 2.2.4 Spin
 - 2.2.5 Hot Gas
 - 2.2.6 Extrusion
 - 2.2.7 Injection
 - 2.2.8 High Frequency
 - 2.2.9 Laser
 - 2.2.10 Others
- 2.3 Plastic Welding Equipment Market Size by Type
 - 2.3.1 Plastic Welding Equipment Market Size CAGR by Type (2019 VS 2023 VS 2030)
- 2.3.2 Global Plastic Welding Equipment Market Size Market Share by Type (2019-2024)
- 2.4 Plastic Welding Equipment Segment by Application
 - 2.4.1 Polyethylene terephthalate (PET)
 - 2.4.2 Polyethylene terephthalate glycol-modified (PETG)
 - 2.4.3 Polyvinyl chloride (PVC)
 - 2.4.4 Polypropylene (PP)



- 2.4.5 Thermoplastic polyurethane elastomers (TPUR)
- 2.4.6 Polyurethane (PU)
- 2.4.7 Low density polyethylene (LDPE)
- 2.4.8 Others
- 2.5 Plastic Welding Equipment Market Size by Application
- 2.5.1 Plastic Welding Equipment Market Size CAGR by Application (2019 VS 2023 VS 2030)
- 2.5.2 Global Plastic Welding Equipment Market Size Market Share by Application (2019-2024)

3 PLASTIC WELDING EQUIPMENT MARKET SIZE BY PLAYER

- 3.1 Plastic Welding Equipment Market Size Market Share by Players
- 3.1.1 Global Plastic Welding Equipment Revenue by Players (2019-2024)
- 3.1.2 Global Plastic Welding Equipment Revenue Market Share by Players (2019-2024)
- 3.2 Global Plastic Welding Equipment Key Players Head office and Products Offered
- 3.3 Market Concentration Rate Analysis
 - 3.3.1 Competition Landscape Analysis
 - 3.3.2 Concentration Ratio (CR3, CR5 and CR10) & (2022-2024)
- 3.4 New Products and Potential Entrants
- 3.5 Mergers & Acquisitions, Expansion

4 PLASTIC WELDING EQUIPMENT BY REGIONS

- 4.1 Plastic Welding Equipment Market Size by Regions (2019-2024)
- 4.2 Americas Plastic Welding Equipment Market Size Growth (2019-2024)
- 4.3 APAC Plastic Welding Equipment Market Size Growth (2019-2024)
- 4.4 Europe Plastic Welding Equipment Market Size Growth (2019-2024)
- 4.5 Middle East & Africa Plastic Welding Equipment Market Size Growth (2019-2024)

5 AMERICAS

- 5.1 Americas Plastic Welding Equipment Market Size by Country (2019-2024)
- 5.2 Americas Plastic Welding Equipment Market Size by Type (2019-2024)
- 5.3 Americas Plastic Welding Equipment Market Size by Application (2019-2024)
- 5.4 United States
- 5.5 Canada
- 5.6 Mexico



5.7 Brazil

6 APAC

- 6.1 APAC Plastic Welding Equipment Market Size by Region (2019-2024)
- 6.2 APAC Plastic Welding Equipment Market Size by Type (2019-2024)
- 6.3 APAC Plastic Welding Equipment Market Size by Application (2019-2024)
- 6.4 China
- 6.5 Japan
- 6.6 Korea
- 6.7 Southeast Asia
- 6.8 India
- 6.9 Australia

7 EUROPE

- 7.1 Europe Plastic Welding Equipment by Country (2019-2024)
- 7.2 Europe Plastic Welding Equipment Market Size by Type (2019-2024)
- 7.3 Europe Plastic Welding Equipment Market Size by Application (2019-2024)
- 7.4 Germany
- 7.5 France
- 7.6 UK
- 7.7 Italy
- 7.8 Russia

8 MIDDLE EAST & AFRICA

- 8.1 Middle East & Africa Plastic Welding Equipment by Region (2019-2024)
- 8.2 Middle East & Africa Plastic Welding Equipment Market Size by Type (2019-2024)
- 8.3 Middle East & Africa Plastic Welding Equipment Market Size by Application (2019-2024)
- 8.4 Egypt
- 8.5 South Africa
- 8.6 Israel
- 8.7 Turkey
- 8.8 GCC Countries

9 MARKET DRIVERS, CHALLENGES AND TRENDS



- 9.1 Market Drivers & Growth Opportunities
- 9.2 Market Challenges & Risks
- 9.3 Industry Trends

10 GLOBAL PLASTIC WELDING EQUIPMENT MARKET FORECAST

- 10.1 Global Plastic Welding Equipment Forecast by Regions (2025-2030)
- 10.1.1 Global Plastic Welding Equipment Forecast by Regions (2025-2030)
- 10.1.2 Americas Plastic Welding Equipment Forecast
- 10.1.3 APAC Plastic Welding Equipment Forecast
- 10.1.4 Europe Plastic Welding Equipment Forecast
- 10.1.5 Middle East & Africa Plastic Welding Equipment Forecast
- 10.2 Americas Plastic Welding Equipment Forecast by Country (2025-2030)
 - 10.2.1 United States Plastic Welding Equipment Market Forecast
 - 10.2.2 Canada Plastic Welding Equipment Market Forecast
 - 10.2.3 Mexico Plastic Welding Equipment Market Forecast
- 10.2.4 Brazil Plastic Welding Equipment Market Forecast
- 10.3 APAC Plastic Welding Equipment Forecast by Region (2025-2030)
 - 10.3.1 China Plastic Welding Equipment Market Forecast
 - 10.3.2 Japan Plastic Welding Equipment Market Forecast
 - 10.3.3 Korea Plastic Welding Equipment Market Forecast
 - 10.3.4 Southeast Asia Plastic Welding Equipment Market Forecast
 - 10.3.5 India Plastic Welding Equipment Market Forecast
 - 10.3.6 Australia Plastic Welding Equipment Market Forecast
- 10.4 Europe Plastic Welding Equipment Forecast by Country (2025-2030)
 - 10.4.1 Germany Plastic Welding Equipment Market Forecast
 - 10.4.2 France Plastic Welding Equipment Market Forecast
 - 10.4.3 UK Plastic Welding Equipment Market Forecast
 - 10.4.4 Italy Plastic Welding Equipment Market Forecast
 - 10.4.5 Russia Plastic Welding Equipment Market Forecast
- 10.5 Middle East & Africa Plastic Welding Equipment Forecast by Region (2025-2030)
 - 10.5.1 Egypt Plastic Welding Equipment Market Forecast
 - 10.5.2 South Africa Plastic Welding Equipment Market Forecast
 - 10.5.3 Israel Plastic Welding Equipment Market Forecast
 - 10.5.4 Turkey Plastic Welding Equipment Market Forecast
 - 10.5.5 GCC Countries Plastic Welding Equipment Market Forecast
- 10.6 Global Plastic Welding Equipment Forecast by Type (2025-2030)
- 10.7 Global Plastic Welding Equipment Forecast by Application (2025-2030)



11 KEY PLAYERS ANALYSIS

- 11.1 Emerson Electric Co.
 - 11.1.1 Emerson Electric Co. Company Information
 - 11.1.2 Emerson Electric Co. Plastic Welding Equipment Product Offered
- 11.1.3 Emerson Electric Co. Plastic Welding Equipment Revenue, Gross Margin and Market Share (2019-2024)
 - 11.1.4 Emerson Electric Co. Main Business Overview
 - 11.1.5 Emerson Electric Co. Latest Developments
- 11.2 Dukane Corporation
 - 11.2.1 Dukane Corporation Company Information
 - 11.2.2 Dukane Corporation Plastic Welding Equipment Product Offered
- 11.2.3 Dukane Corporation Plastic Welding Equipment Revenue, Gross Margin and Market Share (2019-2024)
 - 11.2.4 Dukane Corporation Main Business Overview
 - 11.2.5 Dukane Corporation Latest Developments
- 11.3 Herrmann Ultrasonics, Inc.
 - 11.3.1 Herrmann Ultrasonics, Inc. Company Information
 - 11.3.2 Herrmann Ultrasonics, Inc. Plastic Welding Equipment Product Offered
- 11.3.3 Herrmann Ultrasonics, Inc. Plastic Welding Equipment Revenue, Gross Margin and Market Share (2019-2024)
 - 11.3.4 Herrmann Ultrasonics, Inc. Main Business Overview
 - 11.3.5 Herrmann Ultrasonics, Inc. Latest Developments
- 11.4 Leister Technologies AG.
 - 11.4.1 Leister Technologies AG. Company Information
 - 11.4.2 Leister Technologies AG. Plastic Welding Equipment Product Offered
- 11.4.3 Leister Technologies AG. Plastic Welding Equipment Revenue, Gross Margin and Market Share (2019-2024)
 - 11.4.4 Leister Technologies AG. Main Business Overview
 - 11.4.5 Leister Technologies AG. Latest Developments
- 11.5 DRADER Manufacturing Industries Ltd.
 - 11.5.1 DRADER Manufacturing Industries Ltd. Company Information
- 11.5.2 DRADER Manufacturing Industries Ltd. Plastic Welding Equipment Product Offered
- 11.5.3 DRADER Manufacturing Industries Ltd. Plastic Welding Equipment Revenue, Gross Margin and Market Share (2019-2024)
 - 11.5.4 DRADER Manufacturing Industries Ltd. Main Business Overview
- 11.5.5 DRADER Manufacturing Industries Ltd. Latest Developments
- 11.6 CEMAS Elettra S.r.l.



- 11.6.1 CEMAS Elettra S.r.l. Company Information
- 11.6.2 CEMAS Elettra S.r.l. Plastic Welding Equipment Product Offered
- 11.6.3 CEMAS Elettra S.r.l. Plastic Welding Equipment Revenue, Gross Margin and Market Share (2019-2024)
 - 11.6.4 CEMAS Elettra S.r.l. Main Business Overview
 - 11.6.5 CEMAS Elettra S.r.l. Latest Developments
- 11.7 RITMO S. p. A
 - 11.7.1 RITMO S. p. A Company Information
 - 11.7.2 RITMO S. p. A Plastic Welding Equipment Product Offered
- 11.7.3 RITMO S. p. A Plastic Welding Equipment Revenue, Gross Margin and Market Share (2019-2024)
 - 11.7.4 RITMO S. p. A Main Business Overview
 - 11.7.5 RITMO S. p. A Latest Developments
- 11.8 3Axis Development, Inc.
 - 11.8.1 3Axis Development, Inc. Company Information
 - 11.8.2 3Axis Development, Inc. Plastic Welding Equipment Product Offered
- 11.8.3 3Axis Development, Inc. Plastic Welding Equipment Revenue, Gross Margin and Market Share (2019-2024)
 - 11.8.4 3Axis Development, Inc. Main Business Overview
 - 11.8.5 3Axis Development, Inc. Latest Developments
- 11.9 Imeco Machine Pvt. Ltd.
 - 11.9.1 Imeco Machine Pvt. Ltd. Company Information
 - 11.9.2 Imeco Machine Pvt. Ltd. Plastic Welding Equipment Product Offered
- 11.9.3 Imeco Machine Pvt. Ltd. Plastic Welding Equipment Revenue, Gross Margin and Market Share (2019-2024)
 - 11.9.4 Imeco Machine Pvt. Ltd. Main Business Overview
 - 11.9.5 Imeco Machine Pvt. Ltd. Latest Developments
- 11.10 Wegener Welding
 - 11.10.1 Wegener Welding Company Information
 - 11.10.2 Wegener Welding Plastic Welding Equipment Product Offered
- 11.10.3 Wegener Welding Plastic Welding Equipment Revenue, Gross Margin and Market Share (2019-2024)
 - 11.10.4 Wegener Welding Main Business Overview
 - 11.10.5 Wegener Welding Latest Developments
- 11.11 Bielomatik Leuze Gmbh + Co. KG
 - 11.11.1 Bielomatik Leuze Gmbh + Co. KG Company Information
 - 11.11.2 Bielomatik Leuze Gmbh + Co. KG Plastic Welding Equipment Product Offered
- 11.11.3 Bielomatik Leuze Gmbh + Co. KG Plastic Welding Equipment Revenue, Gross Margin and Market Share (2019-2024)



- 11.11.4 Bielomatik Leuze Gmbh + Co. KG Main Business Overview
- 11.11.5 Bielomatik Leuze Gmbh + Co. KG Latest Developments
- 11.12 Seelye Acquisitions, Inc.
 - 11.12.1 Seelye Acquisitions, Inc. Company Information
 - 11.12.2 Seelye Acquisitions, Inc. Plastic Welding Equipment Product Offered
- 11.12.3 Seelye Acquisitions, Inc. Plastic Welding Equipment Revenue, Gross Margin and Market Share (2019-2024)
 - 11.12.4 Seelye Acquisitions, Inc. Main Business Overview
 - 11.12.5 Seelye Acquisitions, Inc. Latest Developments

12 RESEARCH FINDINGS AND CONCLUSION



List Of Tables

LIST OF TABLES

- Table 1. Plastic Welding Equipment Market Size CAGR by Region (2019 VS 2023 VS
- 2030) & (\$ Millions)
- Table 2. Major Players of Electric Socket
- Table 3. Major Players of Ultrasonic
- Table 4. Major Players of Hot Plate
- Table 5. Major Players of Spin
- Table 6. Major Players of Hot Gas
- Table 7. Major Players of Extrusion
- Table 8. Major Players of Injection
- Table 9. Major Players of High Frequency
- Table 10. Major Players of Laser
- Table 11. Major Players of Others
- Table 12. Plastic Welding Equipment Market Size CAGR by Type (2019 VS 2023 VS 2030) & (\$ Millions)
- Table 13. Global Plastic Welding Equipment Market Size by Type (2019-2024) & (\$ Millions)
- Table 14. Global Plastic Welding Equipment Market Size Market Share by Type (2019-2024)
- Table 15. Plastic Welding Equipment Market Size CAGR by Application (2019 VS 2023 VS 2030) & (\$ Millions)
- Table 16. Global Plastic Welding Equipment Market Size by Application (2019-2024) & (\$ Millions)
- Table 17. Global Plastic Welding Equipment Market Size Market Share by Application (2019-2024)
- Table 18. Global Plastic Welding Equipment Revenue by Players (2019-2024) & (\$ Millions)
- Table 19. Global Plastic Welding Equipment Revenue Market Share by Player (2019-2024)
- Table 20. Plastic Welding Equipment Key Players Head office and Products Offered
- Table 21. Plastic Welding Equipment Concentration Ratio (CR3, CR5 and CR10) & (2022-2024)
- Table 22. New Products and Potential Entrants
- Table 23. Mergers & Acquisitions, Expansion
- Table 24. Global Plastic Welding Equipment Market Size by Regions 2019-2024 & (\$ Millions)



- Table 25. Global Plastic Welding Equipment Market Size Market Share by Regions (2019-2024)
- Table 26. Global Plastic Welding Equipment Revenue by Country/Region (2019-2024) & (\$ millions)
- Table 27. Global Plastic Welding Equipment Revenue Market Share by Country/Region (2019-2024)
- Table 28. Americas Plastic Welding Equipment Market Size by Country (2019-2024) & (\$ Millions)
- Table 29. Americas Plastic Welding Equipment Market Size Market Share by Country (2019-2024)
- Table 30. Americas Plastic Welding Equipment Market Size by Type (2019-2024) & (\$ Millions)
- Table 31. Americas Plastic Welding Equipment Market Size Market Share by Type (2019-2024)
- Table 32. Americas Plastic Welding Equipment Market Size by Application (2019-2024) & (\$ Millions)
- Table 33. Americas Plastic Welding Equipment Market Size Market Share by Application (2019-2024)
- Table 34. APAC Plastic Welding Equipment Market Size by Region (2019-2024) & (\$ Millions)
- Table 35. APAC Plastic Welding Equipment Market Size Market Share by Region (2019-2024)
- Table 36. APAC Plastic Welding Equipment Market Size by Type (2019-2024) & (\$ Millions)
- Table 37. APAC Plastic Welding Equipment Market Size Market Share by Type (2019-2024)
- Table 38. APAC Plastic Welding Equipment Market Size by Application (2019-2024) & (\$ Millions)
- Table 39. APAC Plastic Welding Equipment Market Size Market Share by Application (2019-2024)
- Table 40. Europe Plastic Welding Equipment Market Size by Country (2019-2024) & (\$ Millions)
- Table 41. Europe Plastic Welding Equipment Market Size Market Share by Country (2019-2024)
- Table 42. Europe Plastic Welding Equipment Market Size by Type (2019-2024) & (\$ Millions)
- Table 43. Europe Plastic Welding Equipment Market Size Market Share by Type (2019-2024)
- Table 44. Europe Plastic Welding Equipment Market Size by Application (2019-2024) &



(\$ Millions)

Table 45. Europe Plastic Welding Equipment Market Size Market Share by Application (2019-2024)

Table 46. Middle East & Africa Plastic Welding Equipment Market Size by Region (2019-2024) & (\$ Millions)

Table 47. Middle East & Africa Plastic Welding Equipment Market Size Market Share by Region (2019-2024)

Table 48. Middle East & Africa Plastic Welding Equipment Market Size by Type (2019-2024) & (\$ Millions)

Table 49. Middle East & Africa Plastic Welding Equipment Market Size Market Share by Type (2019-2024)

Table 50. Middle East & Africa Plastic Welding Equipment Market Size by Application (2019-2024) & (\$ Millions)

Table 51. Middle East & Africa Plastic Welding Equipment Market Size Market Share by Application (2019-2024)

Table 52. Key Market Drivers & Growth Opportunities of Plastic Welding Equipment

Table 53. Key Market Challenges & Risks of Plastic Welding Equipment

Table 54. Key Industry Trends of Plastic Welding Equipment

Table 55. Global Plastic Welding Equipment Market Size Forecast by Regions (2025-2030) & (\$ Millions)

Table 56. Global Plastic Welding Equipment Market Size Market Share Forecast by Regions (2025-2030)

Table 57. Global Plastic Welding Equipment Market Size Forecast by Type (2025-2030) & (\$ Millions)

Table 58. Global Plastic Welding Equipment Market Size Forecast by Application (2025-2030) & (\$ Millions)

Table 59. Emerson Electric Co. Details, Company Type, Plastic Welding Equipment Area Served and Its Competitors

Table 60. Emerson Electric Co. Plastic Welding Equipment Product Offered

Table 61. Emerson Electric Co. Plastic Welding Equipment Revenue (\$ million), Gross Margin and Market Share (2019-2024)

Table 62. Emerson Electric Co. Main Business

Table 63. Emerson Electric Co. Latest Developments

Table 64. Dukane Corporation Details, Company Type, Plastic Welding Equipment Area Served and Its Competitors

Table 65. Dukane Corporation Plastic Welding Equipment Product Offered

Table 66. Dukane Corporation Main Business

Table 67. Dukane Corporation Plastic Welding Equipment Revenue (\$ million), Gross Margin and Market Share (2019-2024)



Table 68. Dukane Corporation Latest Developments

Table 69. Herrmann Ultrasonics, Inc. Details, Company Type, Plastic Welding

Equipment Area Served and Its Competitors

Table 70. Herrmann Ultrasonics, Inc. Plastic Welding Equipment Product Offered

Table 71. Herrmann Ultrasonics, Inc. Main Business

Table 72. Herrmann Ultrasonics, Inc. Plastic Welding Equipment Revenue (\$ million),

Gross Margin and Market Share (2019-2024)

Table 73. Herrmann Ultrasonics, Inc. Latest Developments

Table 74. Leister Technologies AG. Details, Company Type, Plastic Welding Equipment Area Served and Its Competitors

Table 75. Leister Technologies AG. Plastic Welding Equipment Product Offered

Table 76. Leister Technologies AG. Main Business

Table 77. Leister Technologies AG. Plastic Welding Equipment Revenue (\$ million),

Gross Margin and Market Share (2019-2024)

Table 78. Leister Technologies AG. Latest Developments

Table 79. DRADER Manufacturing Industries Ltd. Details, Company Type, Plastic

Welding Equipment Area Served and Its Competitors

Table 80. DRADER Manufacturing Industries Ltd. Plastic Welding Equipment Product Offered

Table 81. DRADER Manufacturing Industries Ltd. Main Business

Table 82. DRADER Manufacturing Industries Ltd. Plastic Welding Equipment Revenue (\$ million), Gross Margin and Market Share (2019-2024)

Table 83. DRADER Manufacturing Industries Ltd. Latest Developments

Table 84. CEMAS Elettra S.r.l. Details, Company Type, Plastic Welding Equipment Area Served and Its Competitors

Table 85. CEMAS Elettra S.r.l. Plastic Welding Equipment Product Offered

Table 86. CEMAS Elettra S.r.I. Main Business

Table 87. CEMAS Elettra S.r.I. Plastic Welding Equipment Revenue (\$ million), Gross Margin and Market Share (2019-2024)

Table 88. CEMAS Elettra S.r.l. Latest Developments

Table 89. RITMO S. p. A Details, Company Type, Plastic Welding Equipment Area Served and Its Competitors

Table 90. RITMO S. p. A Plastic Welding Equipment Product Offered

Table 91. RITMO S. p. A Main Business

Table 92. RITMO S. p. A Plastic Welding Equipment Revenue (\$ million), Gross Margin and Market Share (2019-2024)

Table 93. RITMO S. p. A Latest Developments

Table 94. 3Axis Development, Inc. Details, Company Type, Plastic Welding Equipment Area Served and Its Competitors



Table 95. 3Axis Development, Inc. Plastic Welding Equipment Product Offered

Table 96. 3Axis Development, Inc. Main Business

Table 97. 3Axis Development, Inc. Plastic Welding Equipment Revenue (\$ million),

Gross Margin and Market Share (2019-2024)

Table 98. 3Axis Development, Inc. Latest Developments

Table 99. Imeco Machine Pvt. Ltd. Details, Company Type, Plastic Welding Equipment Area Served and Its Competitors

Table 100. Imeco Machine Pvt. Ltd. Plastic Welding Equipment Product Offered

Table 101. Imeco Machine Pvt. Ltd. Main Business

Table 102. Imeco Machine Pvt. Ltd. Plastic Welding Equipment Revenue (\$ million),

Gross Margin and Market Share (2019-2024)

Table 103. Imeco Machine Pvt. Ltd. Latest Developments

Table 104. Wegener Welding Details, Company Type, Plastic Welding Equipment Area Served and Its Competitors

Table 105. Wegener Welding Plastic Welding Equipment Product Offered

Table 106. Wegener Welding Main Business

Table 107. Wegener Welding Plastic Welding Equipment Revenue (\$ million), Gross Margin and Market Share (2019-2024)

Table 108. Wegener Welding Latest Developments

Table 109. Bielomatik Leuze Gmbh + Co. KG Details, Company Type, Plastic Welding Equipment Area Served and Its Competitors

Table 110. Bielomatik Leuze Gmbh + Co. KG Plastic Welding Equipment Product Offered

Table 111. Bielomatik Leuze Gmbh + Co. KG Plastic Welding Equipment Revenue (\$ million), Gross Margin and Market Share (2019-2024)

Table 112. Bielomatik Leuze Gmbh + Co. KG Main Business

Table 113. Bielomatik Leuze Gmbh + Co. KG Latest Developments

Table 114. Seelye Acquisitions, Inc. Details, Company Type, Plastic Welding Equipment Area Served and Its Competitors

Table 115. Seelye Acquisitions, Inc. Plastic Welding Equipment Product Offered

Table 116. Seelye Acquisitions, Inc. Main Business

Table 117. Seelye Acquisitions, Inc. Plastic Welding Equipment Revenue (\$ million),

Gross Margin and Market Share (2019-2024)

Table 118. Seelye Acquisitions, Inc. Latest Developments



List Of Figures

LIST OF FIGURES

- Figure 1. Plastic Welding Equipment Report Years Considered
- Figure 2. Research Objectives
- Figure 3. Research Methodology
- Figure 4. Research Process and Data Source
- Figure 5. Global Plastic Welding Equipment Market Size Growth Rate 2019-2030 (\$ Millions)
- Figure 6. Plastic Welding Equipment Sales by Geographic Region (2019, 2023 & 2030) & (\$ millions)
- Figure 7. Plastic Welding Equipment Sales Market Share by Country/Region (2023)
- Figure 8. Plastic Welding Equipment Sales Market Share by Country/Region (2019, 2023 & 2030)
- Figure 9. Global Plastic Welding Equipment Market Size Market Share by Type in 2023
- Figure 10. Plastic Welding Equipment in Polyethylene terephthalate (PET)
- Figure 11. Global Plastic Welding Equipment Market: Polyethylene terephthalate (PET) (2019-2024) & (\$ Millions)
- Figure 12. Plastic Welding Equipment in Polyethylene terephthalate glycol-modified (PETG)
- Figure 13. Global Plastic Welding Equipment Market: Polyethylene terephthalate glycol-modified (PETG) (2019-2024) & (\$ Millions)
- Figure 14. Plastic Welding Equipment in Polyvinyl chloride (PVC)
- Figure 15. Global Plastic Welding Equipment Market: Polyvinyl chloride (PVC) (2019-2024) & (\$ Millions)
- Figure 16. Plastic Welding Equipment in Polypropylene (PP)
- Figure 17. Global Plastic Welding Equipment Market: Polypropylene (PP) (2019-2024) & (\$ Millions)
- Figure 18. Plastic Welding Equipment in Thermoplastic polyurethane elastomers (TPUR)
- Figure 19. Global Plastic Welding Equipment Market: Thermoplastic polyurethane elastomers (TPUR) (2019-2024) & (\$ Millions)
- Figure 20. Plastic Welding Equipment in Polyurethane (PU)
- Figure 21. Global Plastic Welding Equipment Market: Polyurethane (PU) (2019-2024) & (\$ Millions)
- Figure 22. Plastic Welding Equipment in Low density polyethylene (LDPE)
- Figure 23. Global Plastic Welding Equipment Market: Low density polyethylene (LDPE) (2019-2024) & (\$ Millions)



- Figure 24. Plastic Welding Equipment in Others
- Figure 25. Global Plastic Welding Equipment Market: Others (2019-2024) & (\$ Millions)
- Figure 26. Global Plastic Welding Equipment Market Size Market Share by Application in 2023
- Figure 27. Global Plastic Welding Equipment Revenue Market Share by Player in 2023
- Figure 28. Global Plastic Welding Equipment Market Size Market Share by Regions (2019-2024)
- Figure 29. Americas Plastic Welding Equipment Market Size 2019-2024 (\$ Millions)
- Figure 30. APAC Plastic Welding Equipment Market Size 2019-2024 (\$ Millions)
- Figure 31. Europe Plastic Welding Equipment Market Size 2019-2024 (\$ Millions)
- Figure 32. Middle East & Africa Plastic Welding Equipment Market Size 2019-2024 (\$ Millions)
- Figure 33. Americas Plastic Welding Equipment Value Market Share by Country in 2023
- Figure 34. United States Plastic Welding Equipment Market Size Growth 2019-2024 (\$ Millions)
- Figure 35. Canada Plastic Welding Equipment Market Size Growth 2019-2024 (\$ Millions)
- Figure 36. Mexico Plastic Welding Equipment Market Size Growth 2019-2024 (\$ Millions)
- Figure 37. Brazil Plastic Welding Equipment Market Size Growth 2019-2024 (\$ Millions)
- Figure 38. APAC Plastic Welding Equipment Market Size Market Share by Region in 2023
- Figure 39. APAC Plastic Welding Equipment Market Size Market Share by Type in 2023
- Figure 40. APAC Plastic Welding Equipment Market Size Market Share by Application in 2023
- Figure 41. China Plastic Welding Equipment Market Size Growth 2019-2024 (\$ Millions)
- Figure 42. Japan Plastic Welding Equipment Market Size Growth 2019-2024 (\$ Millions)
- Figure 43. Korea Plastic Welding Equipment Market Size Growth 2019-2024 (\$ Millions)
- Figure 44. Southeast Asia Plastic Welding Equipment Market Size Growth 2019-2024 (\$ Millions)
- Figure 45. India Plastic Welding Equipment Market Size Growth 2019-2024 (\$ Millions)
- Figure 46. Australia Plastic Welding Equipment Market Size Growth 2019-2024 (\$ Millions)
- Figure 47. Europe Plastic Welding Equipment Market Size Market Share by Country in 2023
- Figure 48. Europe Plastic Welding Equipment Market Size Market Share by Type (2019-2024)
- Figure 49. Europe Plastic Welding Equipment Market Size Market Share by Application (2019-2024)



- Figure 50. Germany Plastic Welding Equipment Market Size Growth 2019-2024 (\$ Millions)
- Figure 51. France Plastic Welding Equipment Market Size Growth 2019-2024 (\$ Millions)
- Figure 52. UK Plastic Welding Equipment Market Size Growth 2019-2024 (\$ Millions)
- Figure 53. Italy Plastic Welding Equipment Market Size Growth 2019-2024 (\$ Millions)
- Figure 54. Russia Plastic Welding Equipment Market Size Growth 2019-2024 (\$ Millions)
- Figure 55. Middle East & Africa Plastic Welding Equipment Market Size Market Share by Region (2019-2024)
- Figure 56. Middle East & Africa Plastic Welding Equipment Market Size Market Share by Type (2019-2024)
- Figure 57. Middle East & Africa Plastic Welding Equipment Market Size Market Share by Application (2019-2024)
- Figure 58. Egypt Plastic Welding Equipment Market Size Growth 2019-2024 (\$ Millions)
- Figure 59. South Africa Plastic Welding Equipment Market Size Growth 2019-2024 (\$ Millions)
- Figure 60. Israel Plastic Welding Equipment Market Size Growth 2019-2024 (\$ Millions)
- Figure 61. Turkey Plastic Welding Equipment Market Size Growth 2019-2024 (\$ Millions)
- Figure 62. GCC Country Plastic Welding Equipment Market Size Growth 2019-2024 (\$ Millions)
- Figure 63. Americas Plastic Welding Equipment Market Size 2025-2030 (\$ Millions)
- Figure 64. APAC Plastic Welding Equipment Market Size 2025-2030 (\$ Millions)
- Figure 65. Europe Plastic Welding Equipment Market Size 2025-2030 (\$ Millions)
- Figure 66. Middle East & Africa Plastic Welding Equipment Market Size 2025-2030 (\$ Millions)
- Figure 67. United States Plastic Welding Equipment Market Size 2025-2030 (\$ Millions)
- Figure 68. Canada Plastic Welding Equipment Market Size 2025-2030 (\$ Millions)
- Figure 69. Mexico Plastic Welding Equipment Market Size 2025-2030 (\$ Millions)
- Figure 70. Brazil Plastic Welding Equipment Market Size 2025-2030 (\$ Millions)
- Figure 71. China Plastic Welding Equipment Market Size 2025-2030 (\$ Millions)
- Figure 72. Japan Plastic Welding Equipment Market Size 2025-2030 (\$ Millions)
- Figure 73. Korea Plastic Welding Equipment Market Size 2025-2030 (\$ Millions)
- Figure 74. Southeast Asia Plastic Welding Equipment Market Size 2025-2030 (\$ Millions)
- Figure 75. India Plastic Welding Equipment Market Size 2025-2030 (\$ Millions)
- Figure 76. Australia Plastic Welding Equipment Market Size 2025-2030 (\$ Millions)
- Figure 77. Germany Plastic Welding Equipment Market Size 2025-2030 (\$ Millions)



- Figure 78. France Plastic Welding Equipment Market Size 2025-2030 (\$ Millions)
- Figure 79. UK Plastic Welding Equipment Market Size 2025-2030 (\$ Millions)
- Figure 80. Italy Plastic Welding Equipment Market Size 2025-2030 (\$ Millions)
- Figure 81. Russia Plastic Welding Equipment Market Size 2025-2030 (\$ Millions)
- Figure 82. Spain Plastic Welding Equipment Market Size 2025-2030 (\$ Millions)
- Figure 83. Egypt Plastic Welding Equipment Market Size 2025-2030 (\$ Millions)
- Figure 84. South Africa Plastic Welding Equipment Market Size 2025-2030 (\$ Millions)
- Figure 85. Israel Plastic Welding Equipment Market Size 2025-2030 (\$ Millions)
- Figure 86. Turkey Plastic Welding Equipment Market Size 2025-2030 (\$ Millions)
- Figure 87. GCC Countries Plastic Welding Equipment Market Size 2025-2030 (\$ Millions)
- Figure 88. Global Plastic Welding Equipment Market Size Market Share Forecast by Type (2025-2030)
- Figure 89. Global Plastic Welding Equipment Market Size Market Share Forecast by Application (2025-2030)



I would like to order

Product name: Global Plastic Welding Equipment Market Growth (Status and Outlook) 2024-2030

Product link: https://marketpublishers.com/r/G338D18C6D26EN.html

Price: US\$ 3,660.00 (Single User License / Electronic Delivery)

If you want to order Corporate License or Hard Copy, please, contact our Customer

Service:

info@marketpublishers.com

Payment

To pay by Credit Card (Visa, MasterCard, American Express, PayPal), please, click button on product page https://marketpublishers.com/r/G338D18C6D26EN.html

To pay by Wire Transfer, please, fill in your contact details in the form below:

First name:	
Last name:	
Email:	
Company:	
Address:	
City:	
Zip code:	
Country:	
Tel:	
Fax:	
Your message:	
	**All fields are required
	Custumer signature

Please, note that by ordering from marketpublishers.com you are agreeing to our Terms & Conditions at https://marketpublishers.com/docs/terms.html

To place an order via fax simply print this form, fill in the information below and fax the completed form to +44 20 7900 3970