

Global Plastic Tubs And Lids Market Growth 2024-2030

https://marketpublishers.com/r/G86EC9761351EN.html

Date: June 2024

Pages: 117

Price: US\$ 3,660.00 (Single User License)

ID: G86EC9761351EN

Abstracts

The report requires updating with new data and is sent in 48 hours after order is placed.

According to our LPI (LP Information) latest study, the global Plastic Tubs And Lids market size was valued at US\$ million in 2023. With growing demand in downstream market, the Plastic Tubs And Lids is forecast to a readjusted size of US\$ million by 2030 with a CAGR of % during review period.

The research report highlights the growth potential of the global Plastic Tubs And Lids market. Plastic Tubs And Lids are expected to show stable growth in the future market. However, product differentiation, reducing costs, and supply chain optimization remain crucial for the widespread adoption of Plastic Tubs And Lids. Market players need to invest in research and development, forge strategic partnerships, and align their offerings with evolving consumer preferences to capitalize on the immense opportunities presented by the Plastic Tubs And Lids market.

Key Features:

The report on Plastic Tubs And Lids market reflects various aspects and provide valuable insights into the industry.

Market Size and Growth: The research report provide an overview of the current size and growth of the Plastic Tubs And Lids market. It may include historical data, market segmentation by Type (e.g., Polyethylene Material, Polypropylene Material), and regional breakdowns.

Market Drivers and Challenges: The report can identify and analyse the factors driving



the growth of the Plastic Tubs And Lids market, such as government regulations, environmental concerns, technological advancements, and changing consumer preferences. It can also highlight the challenges faced by the industry, including infrastructure limitations, range anxiety, and high upfront costs.

Competitive Landscape: The research report provides analysis of the competitive landscape within the Plastic Tubs And Lids market. It includes profiles of key players, their market share, strategies, and product offerings. The report can also highlight emerging players and their potential impact on the market.

Technological Developments: The research report can delve into the latest technological developments in the Plastic Tubs And Lids industry. This include advancements in Plastic Tubs And Lids technology, Plastic Tubs And Lids new entrants, Plastic Tubs And Lids new investment, and other innovations that are shaping the future of Plastic Tubs And Lids.

Downstream Procumbent Preference: The report can shed light on customer procumbent behaviour and adoption trends in the Plastic Tubs And Lids market. It includes factors influencing customer 'purchasing decisions, preferences for Plastic Tubs And Lids product.

Government Policies and Incentives: The research report analyse the impact of government policies and incentives on the Plastic Tubs And Lids market. This may include an assessment of regulatory frameworks, subsidies, tax incentives, and other measures aimed at promoting Plastic Tubs And Lids market. The report also evaluates the effectiveness of these policies in driving market growth.

Environmental Impact and Sustainability: The research report assess the environmental impact and sustainability aspects of the Plastic Tubs And Lids market.

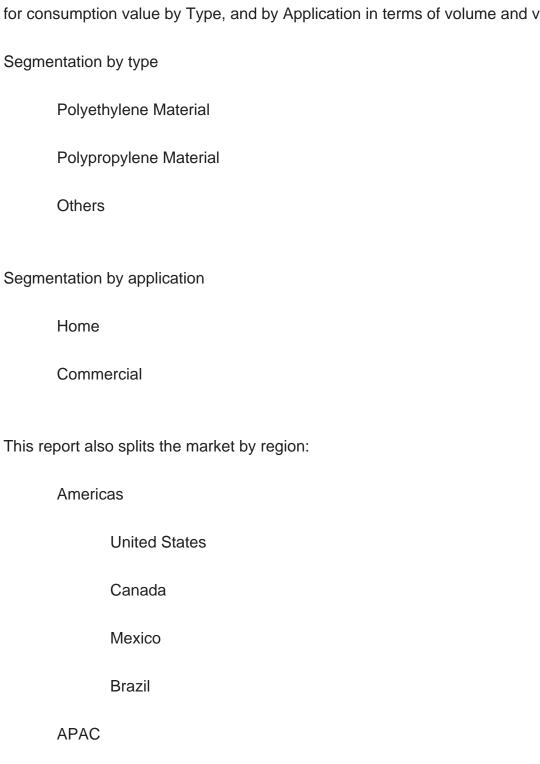
Market Forecasts and Future Outlook: Based on the analysis conducted, the research report provide market forecasts and outlook for the Plastic Tubs And Lids industry. This includes projections of market size, growth rates, regional trends, and predictions on technological advancements and policy developments.

Recommendations and Opportunities: The report conclude with recommendations for industry stakeholders, policymakers, and investors. It highlights potential opportunities for market players to capitalize on emerging trends, overcome challenges, and contribute to the growth and development of the Plastic Tubs And Lids market.



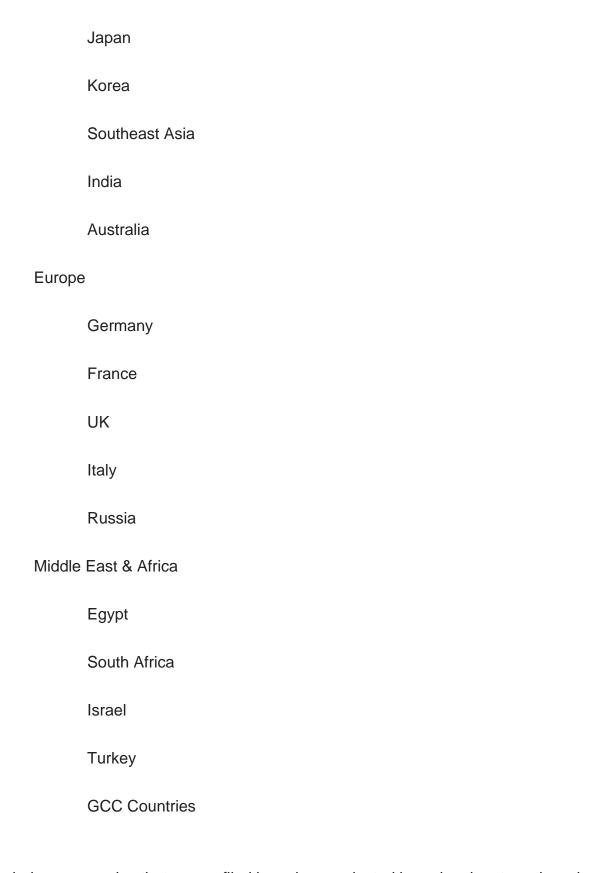
Market Segmentation:

Plastic Tubs And Lids market is split by Type and by Application. For the period 2019-2030, the growth among segments provides accurate calculations and forecasts for consumption value by Type, and by Application in terms of volume and value.



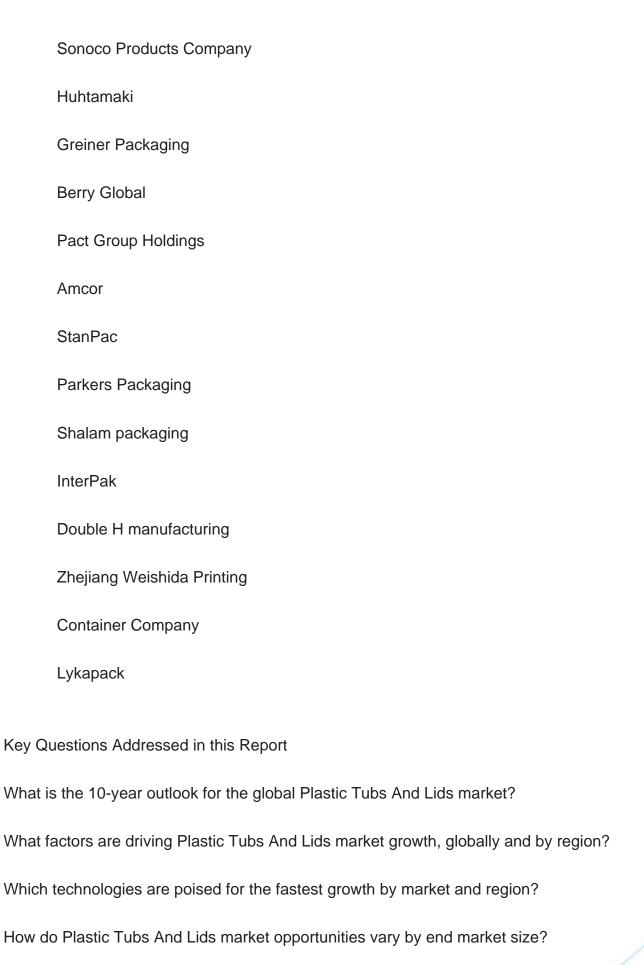
China





The below companies that are profiled have been selected based on inputs gathered from primary experts and analyzing the company's coverage, product portfolio, its market penetration.







How does Plastic Tubs And Lids break out type, application?



Contents

1 SCOPE OF THE REPORT

- 1.1 Market Introduction
- 1.2 Years Considered
- 1.3 Research Objectives
- 1.4 Market Research Methodology
- 1.5 Research Process and Data Source
- 1.6 Economic Indicators
- 1.7 Currency Considered
- 1.8 Market Estimation Caveats

2 EXECUTIVE SUMMARY

- 2.1 World Market Overview
 - 2.1.1 Global Plastic Tubs And Lids Annual Sales 2019-2030
- 2.1.2 World Current & Future Analysis for Plastic Tubs And Lids by Geographic Region, 2019, 2023 & 2030
- 2.1.3 World Current & Future Analysis for Plastic Tubs And Lids by Country/Region, 2019, 2023 & 2030
- 2.2 Plastic Tubs And Lids Segment by Type
 - 2.2.1 Polyethylene Material
 - 2.2.2 Polypropylene Material
 - 2.2.3 Others
- 2.3 Plastic Tubs And Lids Sales by Type
 - 2.3.1 Global Plastic Tubs And Lids Sales Market Share by Type (2019-2024)
 - 2.3.2 Global Plastic Tubs And Lids Revenue and Market Share by Type (2019-2024)
 - 2.3.3 Global Plastic Tubs And Lids Sale Price by Type (2019-2024)
- 2.4 Plastic Tubs And Lids Segment by Application
 - 2.4.1 Home
 - 2.4.2 Commercial
- 2.5 Plastic Tubs And Lids Sales by Application
 - 2.5.1 Global Plastic Tubs And Lids Sale Market Share by Application (2019-2024)
- 2.5.2 Global Plastic Tubs And Lids Revenue and Market Share by Application (2019-2024)
 - 2.5.3 Global Plastic Tubs And Lids Sale Price by Application (2019-2024)

3 GLOBAL PLASTIC TUBS AND LIDS BY COMPANY



- 3.1 Global Plastic Tubs And Lids Breakdown Data by Company
- 3.1.1 Global Plastic Tubs And Lids Annual Sales by Company (2019-2024)
- 3.1.2 Global Plastic Tubs And Lids Sales Market Share by Company (2019-2024)
- 3.2 Global Plastic Tubs And Lids Annual Revenue by Company (2019-2024)
 - 3.2.1 Global Plastic Tubs And Lids Revenue by Company (2019-2024)
- 3.2.2 Global Plastic Tubs And Lids Revenue Market Share by Company (2019-2024)
- 3.3 Global Plastic Tubs And Lids Sale Price by Company
- 3.4 Key Manufacturers Plastic Tubs And Lids Producing Area Distribution, Sales Area, Product Type
 - 3.4.1 Key Manufacturers Plastic Tubs And Lids Product Location Distribution
 - 3.4.2 Players Plastic Tubs And Lids Products Offered
- 3.5 Market Concentration Rate Analysis
 - 3.5.1 Competition Landscape Analysis
 - 3.5.2 Concentration Ratio (CR3, CR5 and CR10) & (2019-2024)
- 3.6 New Products and Potential Entrants
- 3.7 Mergers & Acquisitions, Expansion

4 WORLD HISTORIC REVIEW FOR PLASTIC TUBS AND LIDS BY GEOGRAPHIC REGION

- 4.1 World Historic Plastic Tubs And Lids Market Size by Geographic Region (2019-2024)
- 4.1.1 Global Plastic Tubs And Lids Annual Sales by Geographic Region (2019-2024)
- 4.1.2 Global Plastic Tubs And Lids Annual Revenue by Geographic Region (2019-2024)
- 4.2 World Historic Plastic Tubs And Lids Market Size by Country/Region (2019-2024)
 - 4.2.1 Global Plastic Tubs And Lids Annual Sales by Country/Region (2019-2024)
 - 4.2.2 Global Plastic Tubs And Lids Annual Revenue by Country/Region (2019-2024)
- 4.3 Americas Plastic Tubs And Lids Sales Growth
- 4.4 APAC Plastic Tubs And Lids Sales Growth
- 4.5 Europe Plastic Tubs And Lids Sales Growth
- 4.6 Middle East & Africa Plastic Tubs And Lids Sales Growth

5 AMERICAS

- 5.1 Americas Plastic Tubs And Lids Sales by Country
- 5.1.1 Americas Plastic Tubs And Lids Sales by Country (2019-2024)
- 5.1.2 Americas Plastic Tubs And Lids Revenue by Country (2019-2024)



- 5.2 Americas Plastic Tubs And Lids Sales by Type
- 5.3 Americas Plastic Tubs And Lids Sales by Application
- 5.4 United States
- 5.5 Canada
- 5.6 Mexico
- 5.7 Brazil

6 APAC

- 6.1 APAC Plastic Tubs And Lids Sales by Region
 - 6.1.1 APAC Plastic Tubs And Lids Sales by Region (2019-2024)
 - 6.1.2 APAC Plastic Tubs And Lids Revenue by Region (2019-2024)
- 6.2 APAC Plastic Tubs And Lids Sales by Type
- 6.3 APAC Plastic Tubs And Lids Sales by Application
- 6.4 China
- 6.5 Japan
- 6.6 South Korea
- 6.7 Southeast Asia
- 6.8 India
- 6.9 Australia
- 6.10 China Taiwan

7 EUROPE

- 7.1 Europe Plastic Tubs And Lids by Country
 - 7.1.1 Europe Plastic Tubs And Lids Sales by Country (2019-2024)
 - 7.1.2 Europe Plastic Tubs And Lids Revenue by Country (2019-2024)
- 7.2 Europe Plastic Tubs And Lids Sales by Type
- 7.3 Europe Plastic Tubs And Lids Sales by Application
- 7.4 Germany
- 7.5 France
- 7.6 UK
- 7.7 Italy
- 7.8 Russia

8 MIDDLE EAST & AFRICA

- 8.1 Middle East & Africa Plastic Tubs And Lids by Country
 - 8.1.1 Middle East & Africa Plastic Tubs And Lids Sales by Country (2019-2024)



- 8.1.2 Middle East & Africa Plastic Tubs And Lids Revenue by Country (2019-2024)
- 8.2 Middle East & Africa Plastic Tubs And Lids Sales by Type
- 8.3 Middle East & Africa Plastic Tubs And Lids Sales by Application
- 8.4 Egypt
- 8.5 South Africa
- 8.6 Israel
- 8.7 Turkey
- 8.8 GCC Countries

9 MARKET DRIVERS, CHALLENGES AND TRENDS

- 9.1 Market Drivers & Growth Opportunities
- 9.2 Market Challenges & Risks
- 9.3 Industry Trends

10 MANUFACTURING COST STRUCTURE ANALYSIS

- 10.1 Raw Material and Suppliers
- 10.2 Manufacturing Cost Structure Analysis of Plastic Tubs And Lids
- 10.3 Manufacturing Process Analysis of Plastic Tubs And Lids
- 10.4 Industry Chain Structure of Plastic Tubs And Lids

11 MARKETING, DISTRIBUTORS AND CUSTOMER

- 11.1 Sales Channel
 - 11.1.1 Direct Channels
 - 11.1.2 Indirect Channels
- 11.2 Plastic Tubs And Lids Distributors
- 11.3 Plastic Tubs And Lids Customer

12 WORLD FORECAST REVIEW FOR PLASTIC TUBS AND LIDS BY GEOGRAPHIC REGION

- 12.1 Global Plastic Tubs And Lids Market Size Forecast by Region
 - 12.1.1 Global Plastic Tubs And Lids Forecast by Region (2025-2030)
 - 12.1.2 Global Plastic Tubs And Lids Annual Revenue Forecast by Region (2025-2030)
- 12.2 Americas Forecast by Country
- 12.3 APAC Forecast by Region
- 12.4 Europe Forecast by Country



- 12.5 Middle East & Africa Forecast by Country
- 12.6 Global Plastic Tubs And Lids Forecast by Type
- 12.7 Global Plastic Tubs And Lids Forecast by Application

13 KEY PLAYERS ANALYSIS

- 13.1 Sonoco Products Company
 - 13.1.1 Sonoco Products Company Company Information
- 13.1.2 Sonoco Products Company Plastic Tubs And Lids Product Portfolios and Specifications
- 13.1.3 Sonoco Products Company Plastic Tubs And Lids Sales, Revenue, Price and Gross Margin (2019-2024)
 - 13.1.4 Sonoco Products Company Main Business Overview
 - 13.1.5 Sonoco Products Company Latest Developments
- 13.2 Huhtamaki
 - 13.2.1 Huhtamaki Company Information
 - 13.2.2 Huhtamaki Plastic Tubs And Lids Product Portfolios and Specifications
- 13.2.3 Huhtamaki Plastic Tubs And Lids Sales, Revenue, Price and Gross Margin (2019-2024)
 - 13.2.4 Huhtamaki Main Business Overview
 - 13.2.5 Huhtamaki Latest Developments
- 13.3 Greiner Packaging
 - 13.3.1 Greiner Packaging Company Information
 - 13.3.2 Greiner Packaging Plastic Tubs And Lids Product Portfolios and Specifications
- 13.3.3 Greiner Packaging Plastic Tubs And Lids Sales, Revenue, Price and Gross Margin (2019-2024)
 - 13.3.4 Greiner Packaging Main Business Overview
 - 13.3.5 Greiner Packaging Latest Developments
- 13.4 Berry Global
 - 13.4.1 Berry Global Company Information
- 13.4.2 Berry Global Plastic Tubs And Lids Product Portfolios and Specifications
- 13.4.3 Berry Global Plastic Tubs And Lids Sales, Revenue, Price and Gross Margin (2019-2024)
 - 13.4.4 Berry Global Main Business Overview
 - 13.4.5 Berry Global Latest Developments
- 13.5 Pact Group Holdings
 - 13.5.1 Pact Group Holdings Company Information
- 13.5.2 Pact Group Holdings Plastic Tubs And Lids Product Portfolios and Specifications



- 13.5.3 Pact Group Holdings Plastic Tubs And Lids Sales, Revenue, Price and Gross Margin (2019-2024)
 - 13.5.4 Pact Group Holdings Main Business Overview
 - 13.5.5 Pact Group Holdings Latest Developments
- 13.6 Amcor
- 13.6.1 Amcor Company Information
- 13.6.2 Amcor Plastic Tubs And Lids Product Portfolios and Specifications
- 13.6.3 Amcor Plastic Tubs And Lids Sales, Revenue, Price and Gross Margin (2019-2024)
 - 13.6.4 Amcor Main Business Overview
 - 13.6.5 Amcor Latest Developments
- 13.7 StanPac
- 13.7.1 StanPac Company Information
- 13.7.2 StanPac Plastic Tubs And Lids Product Portfolios and Specifications
- 13.7.3 StanPac Plastic Tubs And Lids Sales, Revenue, Price and Gross Margin (2019-2024)
 - 13.7.4 StanPac Main Business Overview
 - 13.7.5 StanPac Latest Developments
- 13.8 Parkers Packaging
- 13.8.1 Parkers Packaging Company Information
- 13.8.2 Parkers Packaging Plastic Tubs And Lids Product Portfolios and Specifications
- 13.8.3 Parkers Packaging Plastic Tubs And Lids Sales, Revenue, Price and Gross Margin (2019-2024)
 - 13.8.4 Parkers Packaging Main Business Overview
 - 13.8.5 Parkers Packaging Latest Developments
- 13.9 Shalam packaging
 - 13.9.1 Shalam packaging Company Information
 - 13.9.2 Shalam packaging Plastic Tubs And Lids Product Portfolios and Specifications
- 13.9.3 Shalam packaging Plastic Tubs And Lids Sales, Revenue, Price and Gross Margin (2019-2024)
 - 13.9.4 Shalam packaging Main Business Overview
 - 13.9.5 Shalam packaging Latest Developments
- 13.10 InterPak
 - 13.10.1 InterPak Company Information
 - 13.10.2 InterPak Plastic Tubs And Lids Product Portfolios and Specifications
- 13.10.3 InterPak Plastic Tubs And Lids Sales, Revenue, Price and Gross Margin (2019-2024)
 - 13.10.4 InterPak Main Business Overview
 - 13.10.5 InterPak Latest Developments



- 13.11 Double H manufacturing
 - 13.11.1 Double H manufacturing Company Information
- 13.11.2 Double H manufacturing Plastic Tubs And Lids Product Portfolios and Specifications
- 13.11.3 Double H manufacturing Plastic Tubs And Lids Sales, Revenue, Price and Gross Margin (2019-2024)
 - 13.11.4 Double H manufacturing Main Business Overview
 - 13.11.5 Double H manufacturing Latest Developments
- 13.12 Zhejiang Weishida Printing
 - 13.12.1 Zhejiang Weishida Printing Company Information
- 13.12.2 Zhejiang Weishida Printing Plastic Tubs And Lids Product Portfolios and Specifications
- 13.12.3 Zhejiang Weishida Printing Plastic Tubs And Lids Sales, Revenue, Price and Gross Margin (2019-2024)
 - 13.12.4 Zhejiang Weishida Printing Main Business Overview
 - 13.12.5 Zhejiang Weishida Printing Latest Developments
- 13.13 Container Company
 - 13.13.1 Container Company Company Information
- 13.13.2 Container Company Plastic Tubs And Lids Product Portfolios and Specifications
- 13.13.3 Container Company Plastic Tubs And Lids Sales, Revenue, Price and Gross Margin (2019-2024)
 - 13.13.4 Container Company Main Business Overview
 - 13.13.5 Container Company Latest Developments
- 13.14 Lykapack
 - 13.14.1 Lykapack Company Information
 - 13.14.2 Lykapack Plastic Tubs And Lids Product Portfolios and Specifications
- 13.14.3 Lykapack Plastic Tubs And Lids Sales, Revenue, Price and Gross Margin (2019-2024)
 - 13.14.4 Lykapack Main Business Overview
 - 13.14.5 Lykapack Latest Developments

14 RESEARCH FINDINGS AND CONCLUSION



List Of Tables

LIST OF TABLES

- Table 1. Plastic Tubs And Lids Annual Sales CAGR by Geographic Region (2019, 2023 & 2030) & (\$ millions)
- Table 2. Plastic Tubs And Lids Annual Sales CAGR by Country/Region (2019, 2023 & 2030) & (\$ millions)
- Table 3. Major Players of Polyethylene Material
- Table 4. Major Players of Polypropylene Material
- Table 5. Major Players of Others
- Table 6. Global Plastic Tubs And Lids Sales by Type (2019-2024) & (K Units)
- Table 7. Global Plastic Tubs And Lids Sales Market Share by Type (2019-2024)
- Table 8. Global Plastic Tubs And Lids Revenue by Type (2019-2024) & (\$ million)
- Table 9. Global Plastic Tubs And Lids Revenue Market Share by Type (2019-2024)
- Table 10. Global Plastic Tubs And Lids Sale Price by Type (2019-2024) & (US\$/Unit)
- Table 11. Global Plastic Tubs And Lids Sales by Application (2019-2024) & (K Units)
- Table 12. Global Plastic Tubs And Lids Sales Market Share by Application (2019-2024)
- Table 13. Global Plastic Tubs And Lids Revenue by Application (2019-2024)
- Table 14. Global Plastic Tubs And Lids Revenue Market Share by Application (2019-2024)
- Table 15. Global Plastic Tubs And Lids Sale Price by Application (2019-2024) & (US\$/Unit)
- Table 16. Global Plastic Tubs And Lids Sales by Company (2019-2024) & (K Units)
- Table 17. Global Plastic Tubs And Lids Sales Market Share by Company (2019-2024)
- Table 18. Global Plastic Tubs And Lids Revenue by Company (2019-2024) (\$ Millions)
- Table 19. Global Plastic Tubs And Lids Revenue Market Share by Company (2019-2024)
- Table 20. Global Plastic Tubs And Lids Sale Price by Company (2019-2024) & (US\$/Unit)
- Table 21. Key Manufacturers Plastic Tubs And Lids Producing Area Distribution and Sales Area
- Table 22. Players Plastic Tubs And Lids Products Offered
- Table 23. Plastic Tubs And Lids Concentration Ratio (CR3, CR5 and CR10) & (2019-2024)
- Table 24. New Products and Potential Entrants
- Table 25. Mergers & Acquisitions, Expansion
- Table 26. Global Plastic Tubs And Lids Sales by Geographic Region (2019-2024) & (K Units)



- Table 27. Global Plastic Tubs And Lids Sales Market Share Geographic Region (2019-2024)
- Table 28. Global Plastic Tubs And Lids Revenue by Geographic Region (2019-2024) & (\$ millions)
- Table 29. Global Plastic Tubs And Lids Revenue Market Share by Geographic Region (2019-2024)
- Table 30. Global Plastic Tubs And Lids Sales by Country/Region (2019-2024) & (K Units)
- Table 31. Global Plastic Tubs And Lids Sales Market Share by Country/Region (2019-2024)
- Table 32. Global Plastic Tubs And Lids Revenue by Country/Region (2019-2024) & (\$ millions)
- Table 33. Global Plastic Tubs And Lids Revenue Market Share by Country/Region (2019-2024)
- Table 34. Americas Plastic Tubs And Lids Sales by Country (2019-2024) & (K Units)
- Table 35. Americas Plastic Tubs And Lids Sales Market Share by Country (2019-2024)
- Table 36. Americas Plastic Tubs And Lids Revenue by Country (2019-2024) & (\$ Millions)
- Table 37. Americas Plastic Tubs And Lids Revenue Market Share by Country (2019-2024)
- Table 38. Americas Plastic Tubs And Lids Sales by Type (2019-2024) & (K Units)
- Table 39. Americas Plastic Tubs And Lids Sales by Application (2019-2024) & (K Units)
- Table 40. APAC Plastic Tubs And Lids Sales by Region (2019-2024) & (K Units)
- Table 41. APAC Plastic Tubs And Lids Sales Market Share by Region (2019-2024)
- Table 42. APAC Plastic Tubs And Lids Revenue by Region (2019-2024) & (\$ Millions)
- Table 43. APAC Plastic Tubs And Lids Revenue Market Share by Region (2019-2024)
- Table 44. APAC Plastic Tubs And Lids Sales by Type (2019-2024) & (K Units)
- Table 45. APAC Plastic Tubs And Lids Sales by Application (2019-2024) & (K Units)
- Table 46. Europe Plastic Tubs And Lids Sales by Country (2019-2024) & (K Units)
- Table 47. Europe Plastic Tubs And Lids Sales Market Share by Country (2019-2024)
- Table 48. Europe Plastic Tubs And Lids Revenue by Country (2019-2024) & (\$ Millions)
- Table 49. Europe Plastic Tubs And Lids Revenue Market Share by Country (2019-2024)
- Table 50. Europe Plastic Tubs And Lids Sales by Type (2019-2024) & (K Units)
- Table 51. Europe Plastic Tubs And Lids Sales by Application (2019-2024) & (K Units)
- Table 52. Middle East & Africa Plastic Tubs And Lids Sales by Country (2019-2024) & (K Units)
- Table 53. Middle East & Africa Plastic Tubs And Lids Sales Market Share by Country (2019-2024)
- Table 54. Middle East & Africa Plastic Tubs And Lids Revenue by Country (2019-2024)



- & (\$ Millions)
- Table 55. Middle East & Africa Plastic Tubs And Lids Revenue Market Share by Country (2019-2024)
- Table 56. Middle East & Africa Plastic Tubs And Lids Sales by Type (2019-2024) & (K Units)
- Table 57. Middle East & Africa Plastic Tubs And Lids Sales by Application (2019-2024) & (K Units)
- Table 58. Key Market Drivers & Growth Opportunities of Plastic Tubs And Lids
- Table 59. Key Market Challenges & Risks of Plastic Tubs And Lids
- Table 60. Key Industry Trends of Plastic Tubs And Lids
- Table 61. Plastic Tubs And Lids Raw Material
- Table 62. Key Suppliers of Raw Materials
- Table 63. Plastic Tubs And Lids Distributors List
- Table 64. Plastic Tubs And Lids Customer List
- Table 65. Global Plastic Tubs And Lids Sales Forecast by Region (2025-2030) & (K Units)
- Table 66. Global Plastic Tubs And Lids Revenue Forecast by Region (2025-2030) & (\$ millions)
- Table 67. Americas Plastic Tubs And Lids Sales Forecast by Country (2025-2030) & (K Units)
- Table 68. Americas Plastic Tubs And Lids Revenue Forecast by Country (2025-2030) & (\$ millions)
- Table 69. APAC Plastic Tubs And Lids Sales Forecast by Region (2025-2030) & (K Units)
- Table 70. APAC Plastic Tubs And Lids Revenue Forecast by Region (2025-2030) & (\$ millions)
- Table 71. Europe Plastic Tubs And Lids Sales Forecast by Country (2025-2030) & (K Units)
- Table 72. Europe Plastic Tubs And Lids Revenue Forecast by Country (2025-2030) & (\$ millions)
- Table 73. Middle East & Africa Plastic Tubs And Lids Sales Forecast by Country (2025-2030) & (K Units)
- Table 74. Middle East & Africa Plastic Tubs And Lids Revenue Forecast by Country (2025-2030) & (\$ millions)
- Table 75. Global Plastic Tubs And Lids Sales Forecast by Type (2025-2030) & (K Units)
- Table 76. Global Plastic Tubs And Lids Revenue Forecast by Type (2025-2030) & (\$ Millions)
- Table 77. Global Plastic Tubs And Lids Sales Forecast by Application (2025-2030) & (K Units)



Table 78. Global Plastic Tubs And Lids Revenue Forecast by Application (2025-2030) & (\$ Millions)

Table 79. Sonoco Products Company Basic Information, Plastic Tubs And Lids Manufacturing Base, Sales Area and Its Competitors

Table 80. Sonoco Products Company Plastic Tubs And Lids Product Portfolios and Specifications

Table 81. Sonoco Products Company Plastic Tubs And Lids Sales (K Units), Revenue (\$ Million), Price (US\$/Unit) and Gross Margin (2019-2024)

Table 82. Sonoco Products Company Main Business

Table 83. Sonoco Products Company Latest Developments

Table 84. Huhtamaki Basic Information, Plastic Tubs And Lids Manufacturing Base,

Sales Area and Its Competitors

Table 85. Huhtamaki Plastic Tubs And Lids Product Portfolios and Specifications

Table 86. Huhtamaki Plastic Tubs And Lids Sales (K Units), Revenue (\$ Million), Price (US\$/Unit) and Gross Margin (2019-2024)

Table 87. Huhtamaki Main Business

Table 88. Huhtamaki Latest Developments

Table 89. Greiner Packaging Basic Information, Plastic Tubs And Lids Manufacturing Base, Sales Area and Its Competitors

Table 90. Greiner Packaging Plastic Tubs And Lids Product Portfolios and Specifications

Table 91. Greiner Packaging Plastic Tubs And Lids Sales (K Units), Revenue (\$ Million), Price (US\$/Unit) and Gross Margin (2019-2024)

Table 92. Greiner Packaging Main Business

Table 93. Greiner Packaging Latest Developments

Table 94. Berry Global Basic Information, Plastic Tubs And Lids Manufacturing Base, Sales Area and Its Competitors

Table 95. Berry Global Plastic Tubs And Lids Product Portfolios and Specifications

Table 96. Berry Global Plastic Tubs And Lids Sales (K Units), Revenue (\$ Million), Price (US\$/Unit) and Gross Margin (2019-2024)

Table 97. Berry Global Main Business

Table 98. Berry Global Latest Developments

Table 99. Pact Group Holdings Basic Information, Plastic Tubs And Lids Manufacturing Base, Sales Area and Its Competitors

Table 100. Pact Group Holdings Plastic Tubs And Lids Product Portfolios and Specifications

Table 101. Pact Group Holdings Plastic Tubs And Lids Sales (K Units), Revenue (\$ Million), Price (US\$/Unit) and Gross Margin (2019-2024)

Table 102. Pact Group Holdings Main Business



Table 103. Pact Group Holdings Latest Developments

Table 104. Amcor Basic Information, Plastic Tubs And Lids Manufacturing Base, Sales Area and Its Competitors

Table 105. Amcor Plastic Tubs And Lids Product Portfolios and Specifications

Table 106. Amcor Plastic Tubs And Lids Sales (K Units), Revenue (\$ Million), Price

(US\$/Unit) and Gross Margin (2019-2024)

Table 107. Amcor Main Business

Table 108. Amcor Latest Developments

Table 109. StanPac Basic Information, Plastic Tubs And Lids Manufacturing Base,

Sales Area and Its Competitors

Table 110. StanPac Plastic Tubs And Lids Product Portfolios and Specifications

Table 111. StanPac Plastic Tubs And Lids Sales (K Units), Revenue (\$ Million), Price

(US\$/Unit) and Gross Margin (2019-2024)

Table 112. StanPac Main Business

Table 113. StanPac Latest Developments

Table 114. Parkers Packaging Basic Information, Plastic Tubs And Lids Manufacturing

Base, Sales Area and Its Competitors

Table 115. Parkers Packaging Plastic Tubs And Lids Product Portfolios and Specifications

Table 116. Parkers Packaging Plastic Tubs And Lids Sales (K Units), Revenue (\$

Million), Price (US\$/Unit) and Gross Margin (2019-2024)

Table 117. Parkers Packaging Main Business

Table 118. Parkers Packaging Latest Developments

Table 119. Shalam packaging Basic Information, Plastic Tubs And Lids Manufacturing

Base, Sales Area and Its Competitors

Table 120. Shalam packaging Plastic Tubs And Lids Product Portfolios and

Specifications

Table 121. Shalam packaging Plastic Tubs And Lids Sales (K Units), Revenue (\$

Million), Price (US\$/Unit) and Gross Margin (2019-2024)

Table 122. Shalam packaging Main Business

Table 123. Shalam packaging Latest Developments

Table 124. InterPak Basic Information, Plastic Tubs And Lids Manufacturing Base,

Sales Area and Its Competitors

Table 125. InterPak Plastic Tubs And Lids Product Portfolios and Specifications

Table 126. InterPak Plastic Tubs And Lids Sales (K Units), Revenue (\$ Million), Price

(US\$/Unit) and Gross Margin (2019-2024)

Table 127. InterPak Main Business

Table 128. InterPak Latest Developments

Table 129. Double H manufacturing Basic Information, Plastic Tubs And Lids



Manufacturing Base, Sales Area and Its Competitors

Table 130. Double H manufacturing Plastic Tubs And Lids Product Portfolios and Specifications

Table 131. Double H manufacturing Plastic Tubs And Lids Sales (K Units), Revenue (\$ Million), Price (US\$/Unit) and Gross Margin (2019-2024)

Table 132. Double H manufacturing Main Business

Table 133. Double H manufacturing Latest Developments

Table 134. Zhejiang Weishida Printing Basic Information, Plastic Tubs And Lids Manufacturing Base, Sales Area and Its Competitors

Table 135. Zhejiang Weishida Printing Plastic Tubs And Lids Product Portfolios and Specifications

Table 136. Zhejiang Weishida Printing Plastic Tubs And Lids Sales (K Units), Revenue (\$ Million), Price (US\$/Unit) and Gross Margin (2019-2024)

Table 137. Zhejiang Weishida Printing Main Business

Table 138. Zhejiang Weishida Printing Latest Developments

Table 139. Container Company Basic Information, Plastic Tubs And Lids Manufacturing Base, Sales Area and Its Competitors

Table 140. Container Company Plastic Tubs And Lids Product Portfolios and Specifications

Table 141. Container Company Plastic Tubs And Lids Sales (K Units), Revenue (\$ Million), Price (US\$/Unit) and Gross Margin (2019-2024)

Table 142. Container Company Main Business

Table 143. Container Company Latest Developments

Table 144. Lykapack Basic Information, Plastic Tubs And Lids Manufacturing Base,

Sales Area and Its Competitors

Table 145. Lykapack Plastic Tubs And Lids Product Portfolios and Specifications

Table 146. Lykapack Plastic Tubs And Lids Sales (K Units), Revenue (\$ Million), Price (US\$/Unit) and Gross Margin (2019-2024)

Table 147. Lykapack Main Business

Table 148. Lykapack Latest Developments



List Of Figures

LIST OF FIGURES

- Figure 1. Picture of Plastic Tubs And Lids
- Figure 2. Plastic Tubs And Lids Report Years Considered
- Figure 3. Research Objectives
- Figure 4. Research Methodology
- Figure 5. Research Process and Data Source
- Figure 6. Global Plastic Tubs And Lids Sales Growth Rate 2019-2030 (K Units)
- Figure 7. Global Plastic Tubs And Lids Revenue Growth Rate 2019-2030 (\$ Millions)
- Figure 8. Plastic Tubs And Lids Sales by Region (2019, 2023 & 2030) & (\$ Millions)
- Figure 9. Product Picture of Polyethylene Material
- Figure 10. Product Picture of Polypropylene Material
- Figure 11. Product Picture of Others
- Figure 12. Global Plastic Tubs And Lids Sales Market Share by Type in 2023
- Figure 13. Global Plastic Tubs And Lids Revenue Market Share by Type (2019-2024)
- Figure 14. Plastic Tubs And Lids Consumed in Home
- Figure 15. Global Plastic Tubs And Lids Market: Home (2019-2024) & (K Units)
- Figure 16. Plastic Tubs And Lids Consumed in Commercial
- Figure 17. Global Plastic Tubs And Lids Market: Commercial (2019-2024) & (K Units)
- Figure 18. Global Plastic Tubs And Lids Sales Market Share by Application (2023)
- Figure 19. Global Plastic Tubs And Lids Revenue Market Share by Application in 2023
- Figure 20. Plastic Tubs And Lids Sales Market by Company in 2023 (K Units)
- Figure 21. Global Plastic Tubs And Lids Sales Market Share by Company in 2023
- Figure 22. Plastic Tubs And Lids Revenue Market by Company in 2023 (\$ Million)
- Figure 23. Global Plastic Tubs And Lids Revenue Market Share by Company in 2023
- Figure 24. Global Plastic Tubs And Lids Sales Market Share by Geographic Region (2019-2024)
- Figure 25. Global Plastic Tubs And Lids Revenue Market Share by Geographic Region in 2023
- Figure 26. Americas Plastic Tubs And Lids Sales 2019-2024 (K Units)
- Figure 27. Americas Plastic Tubs And Lids Revenue 2019-2024 (\$ Millions)
- Figure 28. APAC Plastic Tubs And Lids Sales 2019-2024 (K Units)
- Figure 29. APAC Plastic Tubs And Lids Revenue 2019-2024 (\$ Millions)
- Figure 30. Europe Plastic Tubs And Lids Sales 2019-2024 (K Units)
- Figure 31. Europe Plastic Tubs And Lids Revenue 2019-2024 (\$ Millions)
- Figure 32. Middle East & Africa Plastic Tubs And Lids Sales 2019-2024 (K Units)
- Figure 33. Middle East & Africa Plastic Tubs And Lids Revenue 2019-2024 (\$ Millions)



- Figure 34. Americas Plastic Tubs And Lids Sales Market Share by Country in 2023
- Figure 35. Americas Plastic Tubs And Lids Revenue Market Share by Country in 2023
- Figure 36. Americas Plastic Tubs And Lids Sales Market Share by Type (2019-2024)
- Figure 37. Americas Plastic Tubs And Lids Sales Market Share by Application (2019-2024)
- Figure 38. United States Plastic Tubs And Lids Revenue Growth 2019-2024 (\$ Millions)
- Figure 39. Canada Plastic Tubs And Lids Revenue Growth 2019-2024 (\$ Millions)
- Figure 40. Mexico Plastic Tubs And Lids Revenue Growth 2019-2024 (\$ Millions)
- Figure 41. Brazil Plastic Tubs And Lids Revenue Growth 2019-2024 (\$ Millions)
- Figure 42. APAC Plastic Tubs And Lids Sales Market Share by Region in 2023
- Figure 43. APAC Plastic Tubs And Lids Revenue Market Share by Regions in 2023
- Figure 44. APAC Plastic Tubs And Lids Sales Market Share by Type (2019-2024)
- Figure 45. APAC Plastic Tubs And Lids Sales Market Share by Application (2019-2024)
- Figure 46. China Plastic Tubs And Lids Revenue Growth 2019-2024 (\$ Millions)
- Figure 47. Japan Plastic Tubs And Lids Revenue Growth 2019-2024 (\$ Millions)
- Figure 48. South Korea Plastic Tubs And Lids Revenue Growth 2019-2024 (\$ Millions)
- Figure 49. Southeast Asia Plastic Tubs And Lids Revenue Growth 2019-2024 (\$ Millions)
- Figure 50. India Plastic Tubs And Lids Revenue Growth 2019-2024 (\$ Millions)
- Figure 51. Australia Plastic Tubs And Lids Revenue Growth 2019-2024 (\$ Millions)
- Figure 52. China Taiwan Plastic Tubs And Lids Revenue Growth 2019-2024 (\$ Millions)
- Figure 53. Europe Plastic Tubs And Lids Sales Market Share by Country in 2023
- Figure 54. Europe Plastic Tubs And Lids Revenue Market Share by Country in 2023
- Figure 55. Europe Plastic Tubs And Lids Sales Market Share by Type (2019-2024)
- Figure 56. Europe Plastic Tubs And Lids Sales Market Share by Application (2019-2024)
- Figure 57. Germany Plastic Tubs And Lids Revenue Growth 2019-2024 (\$ Millions)
- Figure 58. France Plastic Tubs And Lids Revenue Growth 2019-2024 (\$ Millions)
- Figure 59. UK Plastic Tubs And Lids Revenue Growth 2019-2024 (\$ Millions)
- Figure 60. Italy Plastic Tubs And Lids Revenue Growth 2019-2024 (\$ Millions)
- Figure 61. Russia Plastic Tubs And Lids Revenue Growth 2019-2024 (\$ Millions)
- Figure 62. Middle East & Africa Plastic Tubs And Lids Sales Market Share by Country in 2023
- Figure 63. Middle East & Africa Plastic Tubs And Lids Revenue Market Share by Country in 2023
- Figure 64. Middle East & Africa Plastic Tubs And Lids Sales Market Share by Type (2019-2024)
- Figure 65. Middle East & Africa Plastic Tubs And Lids Sales Market Share by Application (2019-2024)



- Figure 66. Egypt Plastic Tubs And Lids Revenue Growth 2019-2024 (\$ Millions)
- Figure 67. South Africa Plastic Tubs And Lids Revenue Growth 2019-2024 (\$ Millions)
- Figure 68. Israel Plastic Tubs And Lids Revenue Growth 2019-2024 (\$ Millions)
- Figure 69. Turkey Plastic Tubs And Lids Revenue Growth 2019-2024 (\$ Millions)
- Figure 70. GCC Country Plastic Tubs And Lids Revenue Growth 2019-2024 (\$ Millions)
- Figure 71. Manufacturing Cost Structure Analysis of Plastic Tubs And Lids in 2023
- Figure 72. Manufacturing Process Analysis of Plastic Tubs And Lids
- Figure 73. Industry Chain Structure of Plastic Tubs And Lids
- Figure 74. Channels of Distribution
- Figure 75. Global Plastic Tubs And Lids Sales Market Forecast by Region (2025-2030)
- Figure 76. Global Plastic Tubs And Lids Revenue Market Share Forecast by Region (2025-2030)
- Figure 77. Global Plastic Tubs And Lids Sales Market Share Forecast by Type (2025-2030)
- Figure 78. Global Plastic Tubs And Lids Revenue Market Share Forecast by Type (2025-2030)
- Figure 79. Global Plastic Tubs And Lids Sales Market Share Forecast by Application (2025-2030)
- Figure 80. Global Plastic Tubs And Lids Revenue Market Share Forecast by Application (2025-2030)



I would like to order

Product name: Global Plastic Tubs And Lids Market Growth 2024-2030
Product link: https://marketpublishers.com/r/G86EC9761351EN.html

Price: US\$ 3,660.00 (Single User License / Electronic Delivery)

If you want to order Corporate License or Hard Copy, please, contact our Customer

Service:

info@marketpublishers.com

Payment

To pay by Credit Card (Visa, MasterCard, American Express, PayPal), please, click button on product page https://marketpublishers.com/r/G86EC9761351EN.html

To pay by Wire Transfer, please, fill in your contact details in the form below:

riist name.		
Last name:		
Email:		
Company:		
Address:		
City:		
Zip code:		
Country:		
Tel:		
Fax:		
Your message:		
	**All fields are required	
	Custumer signature	

Please, note that by ordering from marketpublishers.com you are agreeing to our Terms & Conditions at https://marketpublishers.com/docs/terms.html

To place an order via fax simply print this form, fill in the information below and fax the completed form to +44 20 7900 3970