

Global Plastic-free Release Backing Paper Market Growth 2024-2030

https://marketpublishers.com/r/G41E01B2A3DCEN.html

Date: August 2024

Pages: 126

Price: US\$ 3,660.00 (Single User License)

ID: G41E01B2A3DCEN

Abstracts

The report requires updating with new data and is sent in 48 hours after order is placed.

Plastic-free release paper is a base paper with special calendering treatment. The surface of this paper has been specially treated to form a high-brightness and high-smooth surface. Because its surface is dense, flat and bright, silicone oil can be directly coated on its surface without causing silicone oil penetration. Plastic-free release paper not only maintains the original heat resistance of paper, but also improves water resistance, and is not easy to cause dimensional changes after being damp.

The global Plastic-free Release Backing Paper market size is projected to grow from US\$ million in 2024 to US\$ million in 2030; it is expected to grow at a CAGR of %from 2024 to 2030.

LP Information, Inc. (LPI) 'newest research report, the "Plastic-free Release Backing Paper Industry Forecast" looks at past sales and reviews total world Plastic-free Release Backing Paper sales in 2023, providing a comprehensive analysis by region and market sector of projected Plastic-free Release Backing Paper sales for 2024 through 2030. With Plastic-free Release Backing Paper sales broken down by region, market sector and sub-sector, this report provides a detailed analysis in US\$ millions of the world Plastic-free Release Backing Paper industry.

This Insight Report provides a comprehensive analysis of the global Plastic-free Release Backing Paper landscape and highlights key trends related to product segmentation, company formation, revenue, and market share, latest development, and M&A activity. This report also analyzes the strategies of leading global companies with a focus on Plastic-free Release Backing Paper portfolios and capabilities, market entry



strategies, market positions, and geographic footprints, to better understand these firms' unique position in an accelerating global Plastic-free Release Backing Paper market.

This Insight Report evaluates the key market trends, drivers, and affecting factors shaping the global outlook for Plastic-free Release Backing Paper and breaks down the forecast by Type, by Application, geography, and market size to highlight emerging pockets of opportunity. With a transparent methodology based on hundreds of bottom-up qualitative and quantitative market inputs, this study forecast offers a highly nuanced view of the current state and future trajectory in the global Plastic-free Release Backing Paper.

United States market for Plastic-free Release Backing Paper is estimated to increase from US\$ million in 2023 to US\$ million by 2030, at a CAGR of % from 2024 through 2030.

China market for Plastic-free Release Backing Paper is estimated to increase from US\$ million in 2023 to US\$ million by 2030, at a CAGR of % from 2024 through 2030.

Europe market for Plastic-free Release Backing Paper is estimated to increase from US\$ million in 2023 to US\$ million by 2030, at a CAGR of % from 2024 through 2030.

Global key Plastic-free Release Backing Paper players cover UPM Specialty Papers, Sappi, Mondi Group, Billerud, Stora Enso, etc. In terms of revenue, the global two largest companies occupied for a share nearly

% in 2023.

This report presents a comprehensive overview, market shares, and growth opportunities of Plastic-free Release Backing Paper market by product type, application, key manufacturers and key regions and countries.

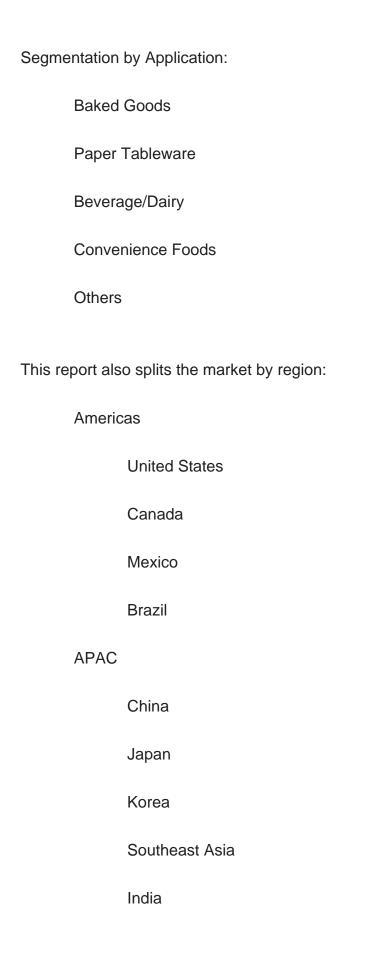
Segmentation by Type:

Quantitative ?50g/?

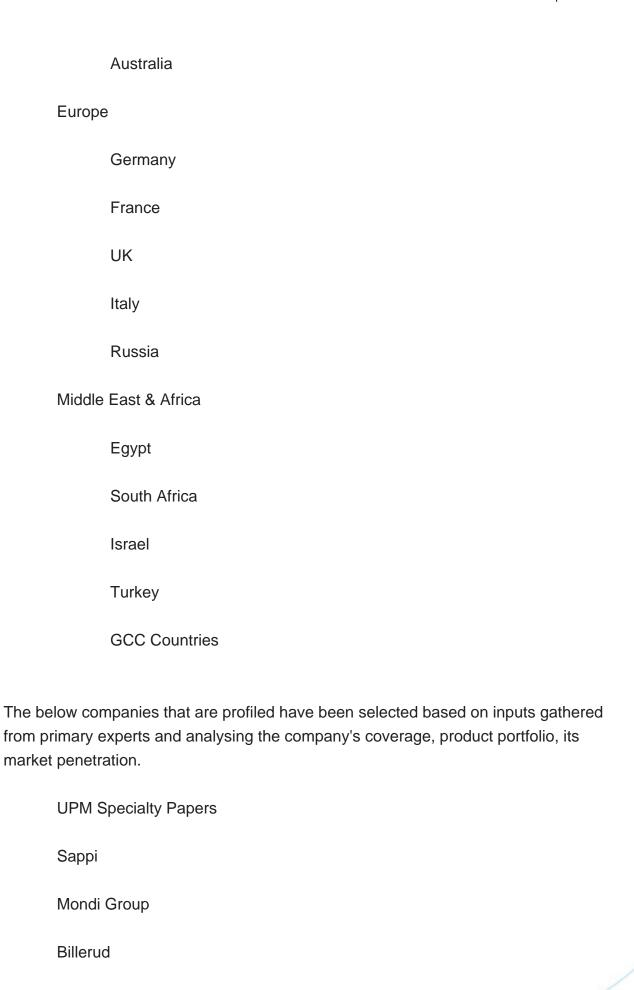
50g/??Quantitative?120g/?

Quantitative ?120g/?

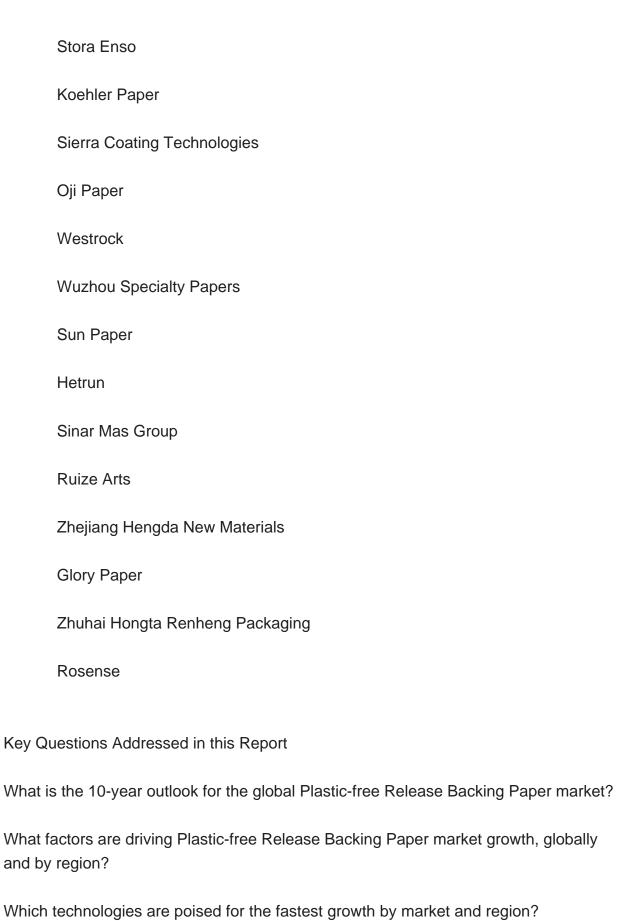












How do Plastic-free Release Backing Paper market opportunities vary by end market

Global Plastic-free Release Backing Paper Market Growth 2024-2030



size?

How does Plastic-free Release Backing Paper break out by Type, by Application?



Contents

1 SCOPE OF THE REPORT

- 1.1 Market Introduction
- 1.2 Years Considered
- 1.3 Research Objectives
- 1.4 Market Research Methodology
- 1.5 Research Process and Data Source
- 1.6 Economic Indicators
- 1.7 Currency Considered
- 1.8 Market Estimation Caveats

2 EXECUTIVE SUMMARY

- 2.1 World Market Overview
 - 2.1.1 Global Plastic-free Release Backing Paper Annual Sales 2019-2030
- 2.1.2 World Current & Future Analysis for Plastic-free Release Backing Paper by Geographic Region, 2019, 2023 & 2030
- 2.1.3 World Current & Future Analysis for Plastic-free Release Backing Paper by Country/Region, 2019, 2023 & 2030
- 2.2 Plastic-free Release Backing Paper Segment by Type
 - 2.2.1 Quantitative ?50g/?
 - 2.2.2 50g/??Quantitative?120g/?
 - 2.2.3 Quantitative ?120g/?
- 2.3 Plastic-free Release Backing Paper Sales by Type
- 2.3.1 Global Plastic-free Release Backing Paper Sales Market Share by Type (2019-2024)
- 2.3.2 Global Plastic-free Release Backing Paper Revenue and Market Share by Type (2019-2024)
 - 2.3.3 Global Plastic-free Release Backing Paper Sale Price by Type (2019-2024)
- 2.4 Plastic-free Release Backing Paper Segment by Application
 - 2.4.1 Baked Goods
 - 2.4.2 Paper Tableware
 - 2.4.3 Beverage/Dairy
 - 2.4.4 Convenience Foods
 - 2.4.5 Others
- 2.5 Plastic-free Release Backing Paper Sales by Application
 - 2.5.1 Global Plastic-free Release Backing Paper Sale Market Share by Application



(2019-2024)

- 2.5.2 Global Plastic-free Release Backing Paper Revenue and Market Share by Application (2019-2024)
- 2.5.3 Global Plastic-free Release Backing Paper Sale Price by Application (2019-2024)

3 GLOBAL BY COMPANY

- 3.1 Global Plastic-free Release Backing Paper Breakdown Data by Company
- 3.1.1 Global Plastic-free Release Backing Paper Annual Sales by Company (2019-2024)
- 3.1.2 Global Plastic-free Release Backing Paper Sales Market Share by Company (2019-2024)
- 3.2 Global Plastic-free Release Backing Paper Annual Revenue by Company (2019-2024)
 - 3.2.1 Global Plastic-free Release Backing Paper Revenue by Company (2019-2024)
- 3.2.2 Global Plastic-free Release Backing Paper Revenue Market Share by Company (2019-2024)
- 3.3 Global Plastic-free Release Backing Paper Sale Price by Company
- 3.4 Key Manufacturers Plastic-free Release Backing Paper Producing Area Distribution, Sales Area, Product Type
- 3.4.1 Key Manufacturers Plastic-free Release Backing Paper Product Location Distribution
- 3.4.2 Players Plastic-free Release Backing Paper Products Offered
- 3.5 Market Concentration Rate Analysis
 - 3.5.1 Competition Landscape Analysis
 - 3.5.2 Concentration Ratio (CR3, CR5 and CR10) & (2019-2024)
- 3.6 New Products and Potential Entrants
- 3.7 Market M&A Activity & Strategy

4 WORLD HISTORIC REVIEW FOR PLASTIC-FREE RELEASE BACKING PAPER BY GEOGRAPHIC REGION

- 4.1 World Historic Plastic-free Release Backing Paper Market Size by Geographic Region (2019-2024)
- 4.1.1 Global Plastic-free Release Backing Paper Annual Sales by Geographic Region (2019-2024)
- 4.1.2 Global Plastic-free Release Backing Paper Annual Revenue by Geographic Region (2019-2024)



- 4.2 World Historic Plastic-free Release Backing Paper Market Size by Country/Region (2019-2024)
- 4.2.1 Global Plastic-free Release Backing Paper Annual Sales by Country/Region (2019-2024)
- 4.2.2 Global Plastic-free Release Backing Paper Annual Revenue by Country/Region (2019-2024)
- 4.3 Americas Plastic-free Release Backing Paper Sales Growth
- 4.4 APAC Plastic-free Release Backing Paper Sales Growth
- 4.5 Europe Plastic-free Release Backing Paper Sales Growth
- 4.6 Middle East & Africa Plastic-free Release Backing Paper Sales Growth

5 AMERICAS

- 5.1 Americas Plastic-free Release Backing Paper Sales by Country
 - 5.1.1 Americas Plastic-free Release Backing Paper Sales by Country (2019-2024)
- 5.1.2 Americas Plastic-free Release Backing Paper Revenue by Country (2019-2024)
- 5.2 Americas Plastic-free Release Backing Paper Sales by Type (2019-2024)
- 5.3 Americas Plastic-free Release Backing Paper Sales by Application (2019-2024)
- 5.4 United States
- 5.5 Canada
- 5.6 Mexico
- 5.7 Brazil

6 APAC

- 6.1 APAC Plastic-free Release Backing Paper Sales by Region
 - 6.1.1 APAC Plastic-free Release Backing Paper Sales by Region (2019-2024)
 - 6.1.2 APAC Plastic-free Release Backing Paper Revenue by Region (2019-2024)
- 6.2 APAC Plastic-free Release Backing Paper Sales by Type (2019-2024)
- 6.3 APAC Plastic-free Release Backing Paper Sales by Application (2019-2024)
- 6.4 China
- 6.5 Japan
- 6.6 South Korea
- 6.7 Southeast Asia
- 6.8 India
- 6.9 Australia
- 6.10 China Taiwan

7 EUROPE



- 7.1 Europe Plastic-free Release Backing Paper by Country
 - 7.1.1 Europe Plastic-free Release Backing Paper Sales by Country (2019-2024)
 - 7.1.2 Europe Plastic-free Release Backing Paper Revenue by Country (2019-2024)
- 7.2 Europe Plastic-free Release Backing Paper Sales by Type (2019-2024)
- 7.3 Europe Plastic-free Release Backing Paper Sales by Application (2019-2024)
- 7.4 Germany
- 7.5 France
- 7.6 UK
- 7.7 Italy
- 7.8 Russia

8 MIDDLE EAST & AFRICA

- 8.1 Middle East & Africa Plastic-free Release Backing Paper by Country
- 8.1.1 Middle East & Africa Plastic-free Release Backing Paper Sales by Country (2019-2024)
- 8.1.2 Middle East & Africa Plastic-free Release Backing Paper Revenue by Country (2019-2024)
- 8.2 Middle East & Africa Plastic-free Release Backing Paper Sales by Type (2019-2024)
- 8.3 Middle East & Africa Plastic-free Release Backing Paper Sales by Application (2019-2024)
- 8.4 Egypt
- 8.5 South Africa
- 8.6 Israel
- 8.7 Turkey
- 8.8 GCC Countries

9 MARKET DRIVERS, CHALLENGES AND TRENDS

- 9.1 Market Drivers & Growth Opportunities
- 9.2 Market Challenges & Risks
- 9.3 Industry Trends

10 MANUFACTURING COST STRUCTURE ANALYSIS

- 10.1 Raw Material and Suppliers
- 10.2 Manufacturing Cost Structure Analysis of Plastic-free Release Backing Paper



- 10.3 Manufacturing Process Analysis of Plastic-free Release Backing Paper
- 10.4 Industry Chain Structure of Plastic-free Release Backing Paper

11 MARKETING, DISTRIBUTORS AND CUSTOMER

- 11.1 Sales Channel
 - 11.1.1 Direct Channels
 - 11.1.2 Indirect Channels
- 11.2 Plastic-free Release Backing Paper Distributors
- 11.3 Plastic-free Release Backing Paper Customer

12 WORLD FORECAST REVIEW FOR PLASTIC-FREE RELEASE BACKING PAPER BY GEOGRAPHIC REGION

- 12.1 Global Plastic-free Release Backing Paper Market Size Forecast by Region
- 12.1.1 Global Plastic-free Release Backing Paper Forecast by Region (2025-2030)
- 12.1.2 Global Plastic-free Release Backing Paper Annual Revenue Forecast by Region (2025-2030)
- 12.2 Americas Forecast by Country (2025-2030)
- 12.3 APAC Forecast by Region (2025-2030)
- 12.4 Europe Forecast by Country (2025-2030)
- 12.5 Middle East & Africa Forecast by Country (2025-2030)
- 12.6 Global Plastic-free Release Backing Paper Forecast by Type (2025-2030)
- 12.7 Global Plastic-free Release Backing Paper Forecast by Application (2025-2030)

13 KEY PLAYERS ANALYSIS

- 13.1 UPM Specialty Papers
 - 13.1.1 UPM Specialty Papers Company Information
- 13.1.2 UPM Specialty Papers Plastic-free Release Backing Paper Product Portfolios and Specifications
- 13.1.3 UPM Specialty Papers Plastic-free Release Backing Paper Sales, Revenue, Price and Gross Margin (2019-2024)
 - 13.1.4 UPM Specialty Papers Main Business Overview
 - 13.1.5 UPM Specialty Papers Latest Developments
- 13.2 Sappi
 - 13.2.1 Sappi Company Information
 - 13.2.2 Sappi Plastic-free Release Backing Paper Product Portfolios and Specifications
- 13.2.3 Sappi Plastic-free Release Backing Paper Sales, Revenue, Price and Gross



- Margin (2019-2024)
 - 13.2.4 Sappi Main Business Overview
 - 13.2.5 Sappi Latest Developments
- 13.3 Mondi Group
- 13.3.1 Mondi Group Company Information
- 13.3.2 Mondi Group Plastic-free Release Backing Paper Product Portfolios and Specifications
- 13.3.3 Mondi Group Plastic-free Release Backing Paper Sales, Revenue, Price and Gross Margin (2019-2024)
 - 13.3.4 Mondi Group Main Business Overview
 - 13.3.5 Mondi Group Latest Developments
- 13.4 Billerud
- 13.4.1 Billerud Company Information
- 13.4.2 Billerud Plastic-free Release Backing Paper Product Portfolios and Specifications
- 13.4.3 Billerud Plastic-free Release Backing Paper Sales, Revenue, Price and Gross Margin (2019-2024)
 - 13.4.4 Billerud Main Business Overview
 - 13.4.5 Billerud Latest Developments
- 13.5 Stora Enso
 - 13.5.1 Stora Enso Company Information
- 13.5.2 Stora Enso Plastic-free Release Backing Paper Product Portfolios and Specifications
- 13.5.3 Stora Enso Plastic-free Release Backing Paper Sales, Revenue, Price and Gross Margin (2019-2024)
 - 13.5.4 Stora Enso Main Business Overview
 - 13.5.5 Stora Enso Latest Developments
- 13.6 Koehler Paper
 - 13.6.1 Koehler Paper Company Information
- 13.6.2 Koehler Paper Plastic-free Release Backing Paper Product Portfolios and Specifications
- 13.6.3 Koehler Paper Plastic-free Release Backing Paper Sales, Revenue, Price and Gross Margin (2019-2024)
 - 13.6.4 Koehler Paper Main Business Overview
 - 13.6.5 Koehler Paper Latest Developments
- 13.7 Sierra Coating Technologies
 - 13.7.1 Sierra Coating Technologies Company Information
- 13.7.2 Sierra Coating Technologies Plastic-free Release Backing Paper Product Portfolios and Specifications



13.7.3 Sierra Coating Technologies Plastic-free Release Backing Paper Sales,

Revenue, Price and Gross Margin (2019-2024)

13.7.4 Sierra Coating Technologies Main Business Overview

13.7.5 Sierra Coating Technologies Latest Developments

13.8 Oji Paper

13.8.1 Oji Paper Company Information

13.8.2 Oji Paper Plastic-free Release Backing Paper Product Portfolios and

Specifications

13.8.3 Oji Paper Plastic-free Release Backing Paper Sales, Revenue, Price and Gross

Margin (2019-2024)

13.8.4 Oji Paper Main Business Overview

13.8.5 Oji Paper Latest Developments

13.9 Westrock

13.9.1 Westrock Company Information

13.9.2 Westrock Plastic-free Release Backing Paper Product Portfolios and

Specifications

13.9.3 Westrock Plastic-free Release Backing Paper Sales, Revenue, Price and Gross

Margin (2019-2024)

13.9.4 Westrock Main Business Overview

13.9.5 Westrock Latest Developments

13.10 Wuzhou Specialty Papers

13.10.1 Wuzhou Specialty Papers Company Information

13.10.2 Wuzhou Specialty Papers Plastic-free Release Backing Paper Product

Portfolios and Specifications

13.10.3 Wuzhou Specialty Papers Plastic-free Release Backing Paper Sales,

Revenue, Price and Gross Margin (2019-2024)

13.10.4 Wuzhou Specialty Papers Main Business Overview

13.10.5 Wuzhou Specialty Papers Latest Developments

13.11 Sun Paper

13.11.1 Sun Paper Company Information

13.11.2 Sun Paper Plastic-free Release Backing Paper Product Portfolios and

Specifications

13.11.3 Sun Paper Plastic-free Release Backing Paper Sales, Revenue, Price and

Gross Margin (2019-2024)

13.11.4 Sun Paper Main Business Overview

13.11.5 Sun Paper Latest Developments

13.12 Hetrun

13.12.1 Hetrun Company Information

13.12.2 Hetrun Plastic-free Release Backing Paper Product Portfolios and



Specifications

- 13.12.3 Hetrun Plastic-free Release Backing Paper Sales, Revenue, Price and Gross Margin (2019-2024)
 - 13.12.4 Hetrun Main Business Overview
 - 13.12.5 Hetrun Latest Developments
- 13.13 Sinar Mas Group
 - 13.13.1 Sinar Mas Group Company Information
- 13.13.2 Sinar Mas Group Plastic-free Release Backing Paper Product Portfolios and Specifications
- 13.13.3 Sinar Mas Group Plastic-free Release Backing Paper Sales, Revenue, Price and Gross Margin (2019-2024)
 - 13.13.4 Sinar Mas Group Main Business Overview
 - 13.13.5 Sinar Mas Group Latest Developments
- 13.14 Ruize Arts
 - 13.14.1 Ruize Arts Company Information
- 13.14.2 Ruize Arts Plastic-free Release Backing Paper Product Portfolios and Specifications
- 13.14.3 Ruize Arts Plastic-free Release Backing Paper Sales, Revenue, Price and Gross Margin (2019-2024)
 - 13.14.4 Ruize Arts Main Business Overview
 - 13.14.5 Ruize Arts Latest Developments
- 13.15 Zhejiang Hengda New Materials
 - 13.15.1 Zhejiang Hengda New Materials Company Information
- 13.15.2 Zhejiang Hengda New Materials Plastic-free Release Backing Paper Product Portfolios and Specifications
- 13.15.3 Zhejiang Hengda New Materials Plastic-free Release Backing Paper Sales, Revenue, Price and Gross Margin (2019-2024)
- 13.15.4 Zhejiang Hengda New Materials Main Business Overview
- 13.15.5 Zhejiang Hengda New Materials Latest Developments
- 13.16 Glory Paper
 - 13.16.1 Glory Paper Company Information
- 13.16.2 Glory Paper Plastic-free Release Backing Paper Product Portfolios and Specifications
- 13.16.3 Glory Paper Plastic-free Release Backing Paper Sales, Revenue, Price and Gross Margin (2019-2024)
 - 13.16.4 Glory Paper Main Business Overview
 - 13.16.5 Glory Paper Latest Developments
- 13.17 Zhuhai Hongta Renheng Packaging
- 13.17.1 Zhuhai Hongta Renheng Packaging Company Information



- 13.17.2 Zhuhai Hongta Renheng Packaging Plastic-free Release Backing Paper Product Portfolios and Specifications
- 13.17.3 Zhuhai Hongta Renheng Packaging Plastic-free Release Backing Paper Sales, Revenue, Price and Gross Margin (2019-2024)
 - 13.17.4 Zhuhai Hongta Renheng Packaging Main Business Overview
- 13.17.5 Zhuhai Hongta Renheng Packaging Latest Developments
- 13.18 Rosense
 - 13.18.1 Rosense Company Information
- 13.18.2 Rosense Plastic-free Release Backing Paper Product Portfolios and Specifications
- 13.18.3 Rosense Plastic-free Release Backing Paper Sales, Revenue, Price and Gross Margin (2019-2024)
 - 13.18.4 Rosense Main Business Overview
 - 13.18.5 Rosense Latest Developments

14 RESEARCH FINDINGS AND CONCLUSION



List Of Tables

LIST OF TABLES

- Table 1. Plastic-free Release Backing Paper Annual Sales CAGR by Geographic Region (2019, 2023 & 2030) & (\$ millions)
- Table 2. Plastic-free Release Backing Paper Annual Sales CAGR by Country/Region (2019, 2023 & 2030) & (\$ millions)
- Table 3. Major Players of Quantitative ?50g/?
- Table 4. Major Players of 50g/??Quantitative?120g/?
- Table 5. Major Players of Quantitative ?120g/?
- Table 6. Global Plastic-free Release Backing Paper Sales by Type (2019-2024) & (Tons)
- Table 7. Global Plastic-free Release Backing Paper Sales Market Share by Type (2019-2024)
- Table 8. Global Plastic-free Release Backing Paper Revenue by Type (2019-2024) & (\$ million)
- Table 9. Global Plastic-free Release Backing Paper Revenue Market Share by Type (2019-2024)
- Table 10. Global Plastic-free Release Backing Paper Sale Price by Type (2019-2024) & (US\$/Ton)
- Table 11. Global Plastic-free Release Backing Paper Sale by Application (2019-2024) & (Tons)
- Table 12. Global Plastic-free Release Backing Paper Sale Market Share by Application (2019-2024)
- Table 13. Global Plastic-free Release Backing Paper Revenue by Application (2019-2024) & (\$ million)
- Table 14. Global Plastic-free Release Backing Paper Revenue Market Share by Application (2019-2024)
- Table 15. Global Plastic-free Release Backing Paper Sale Price by Application (2019-2024) & (US\$/Ton)
- Table 16. Global Plastic-free Release Backing Paper Sales by Company (2019-2024) & (Tons)
- Table 17. Global Plastic-free Release Backing Paper Sales Market Share by Company (2019-2024)
- Table 18. Global Plastic-free Release Backing Paper Revenue by Company (2019-2024) & (\$ millions)
- Table 19. Global Plastic-free Release Backing Paper Revenue Market Share by Company (2019-2024)



- Table 20. Global Plastic-free Release Backing Paper Sale Price by Company (2019-2024) & (US\$/Ton)
- Table 21. Key Manufacturers Plastic-free Release Backing Paper Producing Area Distribution and Sales Area
- Table 22. Players Plastic-free Release Backing Paper Products Offered
- Table 23. Plastic-free Release Backing Paper Concentration Ratio (CR3, CR5 and CR10) & (2019-2024)
- Table 24. New Products and Potential Entrants
- Table 25. Market M&A Activity & Strategy
- Table 26. Global Plastic-free Release Backing Paper Sales by Geographic Region (2019-2024) & (Tons)
- Table 27. Global Plastic-free Release Backing Paper Sales Market Share Geographic Region (2019-2024)
- Table 28. Global Plastic-free Release Backing Paper Revenue by Geographic Region (2019-2024) & (\$ millions)
- Table 29. Global Plastic-free Release Backing Paper Revenue Market Share by Geographic Region (2019-2024)
- Table 30. Global Plastic-free Release Backing Paper Sales by Country/Region (2019-2024) & (Tons)
- Table 31. Global Plastic-free Release Backing Paper Sales Market Share by Country/Region (2019-2024)
- Table 32. Global Plastic-free Release Backing Paper Revenue by Country/Region (2019-2024) & (\$ millions)
- Table 33. Global Plastic-free Release Backing Paper Revenue Market Share by Country/Region (2019-2024)
- Table 34. Americas Plastic-free Release Backing Paper Sales by Country (2019-2024) & (Tons)
- Table 35. Americas Plastic-free Release Backing Paper Sales Market Share by Country (2019-2024)
- Table 36. Americas Plastic-free Release Backing Paper Revenue by Country (2019-2024) & (\$ millions)
- Table 37. Americas Plastic-free Release Backing Paper Sales by Type (2019-2024) & (Tons)
- Table 38. Americas Plastic-free Release Backing Paper Sales by Application (2019-2024) & (Tons)
- Table 39. APAC Plastic-free Release Backing Paper Sales by Region (2019-2024) & (Tons)
- Table 40. APAC Plastic-free Release Backing Paper Sales Market Share by Region (2019-2024)



- Table 41. APAC Plastic-free Release Backing Paper Revenue by Region (2019-2024) & (\$ millions)
- Table 42. APAC Plastic-free Release Backing Paper Sales by Type (2019-2024) & (Tons)
- Table 43. APAC Plastic-free Release Backing Paper Sales by Application (2019-2024) & (Tons)
- Table 44. Europe Plastic-free Release Backing Paper Sales by Country (2019-2024) & (Tons)
- Table 45. Europe Plastic-free Release Backing Paper Revenue by Country (2019-2024) & (\$ millions)
- Table 46. Europe Plastic-free Release Backing Paper Sales by Type (2019-2024) & (Tons)
- Table 47. Europe Plastic-free Release Backing Paper Sales by Application (2019-2024) & (Tons)
- Table 48. Middle East & Africa Plastic-free Release Backing Paper Sales by Country (2019-2024) & (Tons)
- Table 49. Middle East & Africa Plastic-free Release Backing Paper Revenue Market Share by Country (2019-2024)
- Table 50. Middle East & Africa Plastic-free Release Backing Paper Sales by Type (2019-2024) & (Tons)
- Table 51. Middle East & Africa Plastic-free Release Backing Paper Sales by Application (2019-2024) & (Tons)
- Table 52. Key Market Drivers & Growth Opportunities of Plastic-free Release Backing Paper
- Table 53. Key Market Challenges & Risks of Plastic-free Release Backing Paper
- Table 54. Key Industry Trends of Plastic-free Release Backing Paper
- Table 55. Plastic-free Release Backing Paper Raw Material
- Table 56. Key Suppliers of Raw Materials
- Table 57. Plastic-free Release Backing Paper Distributors List
- Table 58. Plastic-free Release Backing Paper Customer List
- Table 59. Global Plastic-free Release Backing Paper Sales Forecast by Region (2025-2030) & (Tons)
- Table 60. Global Plastic-free Release Backing Paper Revenue Forecast by Region (2025-2030) & (\$ millions)
- Table 61. Americas Plastic-free Release Backing Paper Sales Forecast by Country (2025-2030) & (Tons)
- Table 62. Americas Plastic-free Release Backing Paper Annual Revenue Forecast by Country (2025-2030) & (\$ millions)
- Table 63. APAC Plastic-free Release Backing Paper Sales Forecast by Region



(2025-2030) & (Tons)

Table 64. APAC Plastic-free Release Backing Paper Annual Revenue Forecast by Region (2025-2030) & (\$ millions)

Table 65. Europe Plastic-free Release Backing Paper Sales Forecast by Country (2025-2030) & (Tons)

Table 66. Europe Plastic-free Release Backing Paper Revenue Forecast by Country (2025-2030) & (\$ millions)

Table 67. Middle East & Africa Plastic-free Release Backing Paper Sales Forecast by Country (2025-2030) & (Tons)

Table 68. Middle East & Africa Plastic-free Release Backing Paper Revenue Forecast by Country (2025-2030) & (\$ millions)

Table 69. Global Plastic-free Release Backing Paper Sales Forecast by Type (2025-2030) & (Tons)

Table 70. Global Plastic-free Release Backing Paper Revenue Forecast by Type (2025-2030) & (\$ millions)

Table 71. Global Plastic-free Release Backing Paper Sales Forecast by Application (2025-2030) & (Tons)

Table 72. Global Plastic-free Release Backing Paper Revenue Forecast by Application (2025-2030) & (\$ millions)

Table 73. UPM Specialty Papers Basic Information, Plastic-free Release Backing Paper Manufacturing Base, Sales Area and Its Competitors

Table 74. UPM Specialty Papers Plastic-free Release Backing Paper Product Portfolios and Specifications

Table 75. UPM Specialty Papers Plastic-free Release Backing Paper Sales (Tons),

Revenue (\$ Million), Price (US\$/Ton) and Gross Margin (2019-2024)

Table 76. UPM Specialty Papers Main Business

Table 77. UPM Specialty Papers Latest Developments

Table 78. Sappi Basic Information, Plastic-free Release Backing Paper Manufacturing Base, Sales Area and Its Competitors

Table 79. Sappi Plastic-free Release Backing Paper Product Portfolios and Specifications

Table 80. Sappi Plastic-free Release Backing Paper Sales (Tons), Revenue (\$ Million), Price (US\$/Ton) and Gross Margin (2019-2024)

Table 81. Sappi Main Business

Table 82. Sappi Latest Developments

Table 83. Mondi Group Basic Information, Plastic-free Release Backing Paper

Manufacturing Base, Sales Area and Its Competitors

Table 84. Mondi Group Plastic-free Release Backing Paper Product Portfolios and Specifications



Table 85. Mondi Group Plastic-free Release Backing Paper Sales (Tons), Revenue (\$ Million), Price (US\$/Ton) and Gross Margin (2019-2024)

Table 86. Mondi Group Main Business

Table 87. Mondi Group Latest Developments

Table 88. Billerud Basic Information, Plastic-free Release Backing Paper Manufacturing

Base, Sales Area and Its Competitors

Table 89. Billerud Plastic-free Release Backing Paper Product Portfolios and Specifications

Table 90. Billerud Plastic-free Release Backing Paper Sales (Tons), Revenue (\$

Million), Price (US\$/Ton) and Gross Margin (2019-2024)

Table 91. Billerud Main Business

Table 92. Billerud Latest Developments

Table 93. Stora Enso Basic Information, Plastic-free Release Backing Paper

Manufacturing Base, Sales Area and Its Competitors

Table 94. Stora Enso Plastic-free Release Backing Paper Product Portfolios and Specifications

Table 95. Stora Enso Plastic-free Release Backing Paper Sales (Tons), Revenue (\$ Million), Price (US\$/Ton) and Gross Margin (2019-2024)

Table 96. Stora Enso Main Business

Table 97. Stora Enso Latest Developments

Table 98. Koehler Paper Basic Information, Plastic-free Release Backing Paper

Manufacturing Base, Sales Area and Its Competitors

Table 99. Koehler Paper Plastic-free Release Backing Paper Product Portfolios and Specifications

Table 100. Koehler Paper Plastic-free Release Backing Paper Sales (Tons), Revenue (\$ Million), Price (US\$/Ton) and Gross Margin (2019-2024)

Table 101. Koehler Paper Main Business

Table 102. Koehler Paper Latest Developments

Table 103. Sierra Coating Technologies Basic Information, Plastic-free Release Backing

Paper Manufacturing Base, Sales Area and Its Competitors

Table 104. Sierra Coating Technologies Plastic-free Release Backing Paper Product Portfolios and Specifications

Table 105. Sierra Coating Technologies Plastic-free Release Backing Paper Sales

(Tons), Revenue (\$ Million), Price (US\$/Ton) and Gross Margin (2019-2024)

Table 106. Sierra Coating Technologies Main Business

Table 107. Sierra Coating Technologies Latest Developments

Table 108. Oji Paper Basic Information, Plastic-free Release Backing Paper

Manufacturing Base, Sales Area and Its Competitors

Table 109. Oji Paper Plastic-free Release Backing Paper Product Portfolios and



Specifications

Table 110. Oji Paper Plastic-free Release Backing Paper Sales (Tons), Revenue (\$

Million), Price (US\$/Ton) and Gross Margin (2019-2024)

Table 111. Oji Paper Main Business

Table 112. Oji Paper Latest Developments

Table 113. Westrock Basic Information, Plastic-free Release Backing Paper

Manufacturing Base, Sales Area and Its Competitors

Table 114. Westrock Plastic-free Release Backing Paper Product Portfolios and Specifications

Table 115. Westrock Plastic-free Release Backing Paper Sales (Tons), Revenue (\$

Million), Price (US\$/Ton) and Gross Margin (2019-2024)

Table 116. Westrock Main Business

Table 117. Westrock Latest Developments

Table 118. Wuzhou Specialty Papers Basic Information, Plastic-free Release Backing

Paper Manufacturing Base, Sales Area and Its Competitors

Table 119. Wuzhou Specialty Papers Plastic-free Release Backing Paper Product

Portfolios and Specifications

Table 120. Wuzhou Specialty Papers Plastic-free Release Backing Paper Sales (Tons),

Revenue (\$ Million), Price (US\$/Ton) and Gross Margin (2019-2024)

Table 121. Wuzhou Specialty Papers Main Business

Table 122. Wuzhou Specialty Papers Latest Developments

Table 123. Sun Paper Basic Information, Plastic-free Release Backing Paper

Manufacturing Base, Sales Area and Its Competitors

Table 124. Sun Paper Plastic-free Release Backing Paper Product Portfolios and

Specifications

Table 125. Sun Paper Plastic-free Release Backing Paper Sales (Tons), Revenue (\$

Million), Price (US\$/Ton) and Gross Margin (2019-2024)

Table 126. Sun Paper Main Business

Table 127. Sun Paper Latest Developments

Table 128. Hetrun Basic Information, Plastic-free Release Backing Paper Manufacturing

Base, Sales Area and Its Competitors

Table 129. Hetrun Plastic-free Release Backing Paper Product Portfolios and

Specifications

Table 130. Hetrun Plastic-free Release Backing Paper Sales (Tons), Revenue (\$

Million), Price (US\$/Ton) and Gross Margin (2019-2024)

Table 131. Hetrun Main Business

Table 132. Hetrun Latest Developments

Table 133. Sinar Mas Group Basic Information, Plastic-free Release Backing Paper

Manufacturing Base, Sales Area and Its Competitors



Table 134. Sinar Mas Group Plastic-free Release Backing Paper Product Portfolios and Specifications

Table 135. Sinar Mas Group Plastic-free Release Backing Paper Sales (Tons),

Revenue (\$ Million), Price (US\$/Ton) and Gross Margin (2019-2024)

Table 136. Sinar Mas Group Main Business

Table 137. Sinar Mas Group Latest Developments

Table 138. Ruize Arts Basic Information, Plastic-free Release Backing Paper

Manufacturing Base, Sales Area and Its Competitors

Table 139. Ruize Arts Plastic-free Release Backing Paper Product Portfolios and Specifications

Table 140. Ruize Arts Plastic-free Release Backing Paper Sales (Tons), Revenue (\$ Million), Price (US\$/Ton) and Gross Margin (2019-2024)

Table 141. Ruize Arts Main Business

Table 142. Ruize Arts Latest Developments

Table 143. Zhejiang Hengda New Materials Basic Information, Plastic-free Release

Backing Paper Manufacturing Base, Sales Area and Its Competitors

Table 144. Zhejiang Hengda New Materials Plastic-free Release Backing Paper Product Portfolios and Specifications

Table 145. Zhejiang Hengda New Materials Plastic-free Release Backing Paper Sales (Tons), Revenue (\$ Million), Price (US\$/Ton) and Gross Margin (2019-2024)

Table 146. Zhejiang Hengda New Materials Main Business

Table 147. Zhejiang Hengda New Materials Latest Developments

Table 148. Glory Paper Basic Information, Plastic-free Release Backing Paper Manufacturing Base, Sales Area and Its Competitors

Table 149. Glory Paper Plastic-free Release Backing Paper Product Portfolios and Specifications

Table 150. Glory Paper Plastic-free Release Backing Paper Sales (Tons), Revenue (\$ Million), Price (US\$/Ton) and Gross Margin (2019-2024)

Table 151. Glory Paper Main Business

Table 152. Glory Paper Latest Developments

Table 153. Zhuhai Hongta Renheng Packaging Basic Information, Plastic-free Release Backing Paper Manufacturing Base, Sales Area and Its Competitors

Table 154. Zhuhai Hongta Renheng Packaging Plastic-free Release Backing Paper Product Portfolios and Specifications

Table 155. Zhuhai Hongta Renheng Packaging Plastic-free Release Backing Paper

Sales (Tons), Revenue (\$ Million), Price (US\$/Ton) and Gross Margin (2019-2024)

Table 156. Zhuhai Hongta Renheng Packaging Main Business

Table 157. Zhuhai Hongta Renheng Packaging Latest Developments

Table 158. Rosense Basic Information, Plastic-free Release Backing Paper



Manufacturing Base, Sales Area and Its Competitors

Table 159. Rosense Plastic-free Release Backing Paper Product Portfolios and Specifications

Table 160. Rosense Plastic-free Release Backing Paper Sales (Tons), Revenue (\$ Million), Price (US\$/Ton) and Gross Margin (2019-2024)

Table 161. Rosense Main Business

Table 162. Rosense Latest Developments



List Of Figures

LIST OF FIGURES

- Figure 1. Picture of Plastic-free Release Backing Paper
- Figure 2. Plastic-free Release Backing Paper Report Years Considered
- Figure 3. Research Objectives
- Figure 4. Research Methodology
- Figure 5. Research Process and Data Source
- Figure 6. Global Plastic-free Release Backing Paper Sales Growth Rate 2019-2030 (Tons)
- Figure 7. Global Plastic-free Release Backing Paper Revenue Growth Rate 2019-2030 (\$ millions)
- Figure 8. Plastic-free Release Backing Paper Sales by Geographic Region (2019, 2023 & 2030) & (\$ millions)
- Figure 9. Plastic-free Release Backing Paper Sales Market Share by Country/Region (2023)
- Figure 10. Plastic-free Release Backing Paper Sales Market Share by Country/Region (2019, 2023 & 2030)
- Figure 11. Product Picture of Quantitative ?50g/?
- Figure 12. Product Picture of 50g/??Quantitative?120g/?
- Figure 13. Product Picture of Quantitative ?120g/?
- Figure 14. Global Plastic-free Release Backing Paper Sales Market Share by Type in 2023
- Figure 15. Global Plastic-free Release Backing Paper Revenue Market Share by Type (2019-2024)
- Figure 16. Plastic-free Release Backing Paper Consumed in Baked Goods
- Figure 17. Global Plastic-free Release Backing Paper Market: Baked Goods (2019-2024) & (Tons)
- Figure 18. Plastic-free Release Backing Paper Consumed in Paper Tableware
- Figure 19. Global Plastic-free Release Backing Paper Market: Paper Tableware (2019-2024) & (Tons)
- Figure 20. Plastic-free Release Backing Paper Consumed in Beverage/Dairy
- Figure 21. Global Plastic-free Release Backing Paper Market: Beverage/Dairy (2019-2024) & (Tons)
- Figure 22. Plastic-free Release Backing Paper Consumed in Convenience Foods
- Figure 23. Global Plastic-free Release Backing Paper Market: Convenience Foods (2019-2024) & (Tons)
- Figure 24. Plastic-free Release Backing Paper Consumed in Others



- Figure 25. Global Plastic-free Release Backing Paper Market: Others (2019-2024) & (Tons)
- Figure 26. Global Plastic-free Release Backing Paper Sale Market Share by Application (2023)
- Figure 27. Global Plastic-free Release Backing Paper Revenue Market Share by Application in 2023
- Figure 28. Plastic-free Release Backing Paper Sales by Company in 2023 (Tons)
- Figure 29. Global Plastic-free Release Backing Paper Sales Market Share by Company in 2023
- Figure 30. Plastic-free Release Backing Paper Revenue by Company in 2023 (\$ millions)
- Figure 31. Global Plastic-free Release Backing Paper Revenue Market Share by Company in 2023
- Figure 32. Global Plastic-free Release Backing Paper Sales Market Share by Geographic Region (2019-2024)
- Figure 33. Global Plastic-free Release Backing Paper Revenue Market Share by Geographic Region in 2023
- Figure 34. Americas Plastic-free Release Backing Paper Sales 2019-2024 (Tons)
- Figure 35. Americas Plastic-free Release Backing Paper Revenue 2019-2024 (\$ millions)
- Figure 36. APAC Plastic-free Release Backing Paper Sales 2019-2024 (Tons)
- Figure 37. APAC Plastic-free Release Backing Paper Revenue 2019-2024 (\$ millions)
- Figure 38. Europe Plastic-free Release Backing Paper Sales 2019-2024 (Tons)
- Figure 39. Europe Plastic-free Release Backing Paper Revenue 2019-2024 (\$ millions)
- Figure 40. Middle East & Africa Plastic-free Release Backing Paper Sales 2019-2024 (Tons)
- Figure 41. Middle East & Africa Plastic-free Release Backing Paper Revenue 2019-2024 (\$ millions)
- Figure 42. Americas Plastic-free Release Backing Paper Sales Market Share by Country in 2023
- Figure 43. Americas Plastic-free Release Backing Paper Revenue Market Share by Country (2019-2024)
- Figure 44. Americas Plastic-free Release Backing Paper Sales Market Share by Type (2019-2024)
- Figure 45. Americas Plastic-free Release Backing Paper Sales Market Share by Application (2019-2024)
- Figure 46. United States Plastic-free Release Backing Paper Revenue Growth 2019-2024 (\$ millions)
- Figure 47. Canada Plastic-free Release Backing Paper Revenue Growth 2019-2024 (\$



millions)

Figure 48. Mexico Plastic-free Release Backing Paper Revenue Growth 2019-2024 (\$ millions)

Figure 49. Brazil Plastic-free Release Backing Paper Revenue Growth 2019-2024 (\$ millions)

Figure 50. APAC Plastic-free Release Backing Paper Sales Market Share by Region in 2023

Figure 51. APAC Plastic-free Release Backing Paper Revenue Market Share by Region (2019-2024)

Figure 52. APAC Plastic-free Release Backing Paper Sales Market Share by Type (2019-2024)

Figure 53. APAC Plastic-free Release Backing Paper Sales Market Share by Application (2019-2024)

Figure 54. China Plastic-free Release Backing Paper Revenue Growth 2019-2024 (\$ millions)

Figure 55. Japan Plastic-free Release Backing Paper Revenue Growth 2019-2024 (\$ millions)

Figure 56. South Korea Plastic-free Release Backing Paper Revenue Growth 2019-2024 (\$ millions)

Figure 57. Southeast Asia Plastic-free Release Backing Paper Revenue Growth 2019-2024 (\$ millions)

Figure 58. India Plastic-free Release Backing Paper Revenue Growth 2019-2024 (\$ millions)

Figure 59. Australia Plastic-free Release Backing Paper Revenue Growth 2019-2024 (\$ millions)

Figure 60. China Taiwan Plastic-free Release Backing Paper Revenue Growth 2019-2024 (\$ millions)

Figure 61. Europe Plastic-free Release Backing Paper Sales Market Share by Country in 2023

Figure 62. Europe Plastic-free Release Backing Paper Revenue Market Share by Country (2019-2024)

Figure 63. Europe Plastic-free Release Backing Paper Sales Market Share by Type (2019-2024)

Figure 64. Europe Plastic-free Release Backing Paper Sales Market Share by Application (2019-2024)

Figure 65. Germany Plastic-free Release Backing Paper Revenue Growth 2019-2024 (\$ millions)

Figure 66. France Plastic-free Release Backing Paper Revenue Growth 2019-2024 (\$ millions)



- Figure 67. UK Plastic-free Release Backing Paper Revenue Growth 2019-2024 (\$ millions)
- Figure 68. Italy Plastic-free Release Backing Paper Revenue Growth 2019-2024 (\$ millions)
- Figure 69. Russia Plastic-free Release Backing Paper Revenue Growth 2019-2024 (\$ millions)
- Figure 70. Middle East & Africa Plastic-free Release Backing Paper Sales Market Share by Country (2019-2024)
- Figure 71. Middle East & Africa Plastic-free Release Backing Paper Sales Market Share by Type (2019-2024)
- Figure 72. Middle East & Africa Plastic-free Release Backing Paper Sales Market Share by Application (2019-2024)
- Figure 73. Egypt Plastic-free Release Backing Paper Revenue Growth 2019-2024 (\$ millions)
- Figure 74. South Africa Plastic-free Release Backing Paper Revenue Growth 2019-2024 (\$ millions)
- Figure 75. Israel Plastic-free Release Backing Paper Revenue Growth 2019-2024 (\$ millions)
- Figure 76. Turkey Plastic-free Release Backing Paper Revenue Growth 2019-2024 (\$ millions)
- Figure 77. GCC Countries Plastic-free Release Backing Paper Revenue Growth 2019-2024 (\$ millions)
- Figure 78. Manufacturing Cost Structure Analysis of Plastic-free Release Backing Paper in 2023
- Figure 79. Manufacturing Process Analysis of Plastic-free Release Backing Paper
- Figure 80. Industry Chain Structure of Plastic-free Release Backing Paper
- Figure 81. Channels of Distribution
- Figure 82. Global Plastic-free Release Backing Paper Sales Market Forecast by Region (2025-2030)
- Figure 83. Global Plastic-free Release Backing Paper Revenue Market Share Forecast by Region (2025-2030)
- Figure 84. Global Plastic-free Release Backing Paper Sales Market Share Forecast by Type (2025-2030)
- Figure 85. Global Plastic-free Release Backing Paper Revenue Market Share Forecast by Type (2025-2030)
- Figure 86. Global Plastic-free Release Backing Paper Sales Market Share Forecast by Application (2025-2030)
- Figure 87. Global Plastic-free Release Backing Paper Revenue Market Share Forecast by Application (2025-2030)



I would like to order

Product name: Global Plastic-free Release Backing Paper Market Growth 2024-2030

Product link: https://marketpublishers.com/r/G41E01B2A3DCEN.html

Price: US\$ 3,660.00 (Single User License / Electronic Delivery)

If you want to order Corporate License or Hard Copy, please, contact our Customer

Service:

info@marketpublishers.com

Payment

First name: Last name:

To pay by Credit Card (Visa, MasterCard, American Express, PayPal), please, click button on product page https://marketpublishers.com/r/G41E01B2A3DCEN.html

To pay by Wire Transfer, please, fill in your contact details in the form below:

Email:	
Company:	
Address:	
City:	
Zip code:	
Country:	
Tel:	
Fax:	
Your message:	
	**All fields are required
	Custumer signature

To place an order via fax simply print this form, fill in the information below and fax the completed form to +44 20 7900 3970

& Conditions at https://marketpublishers.com/docs/terms.html

Please, note that by ordering from marketpublishers.com you are agreeing to our Terms