

Global Plastic-free Food Soft Packaging Coated Paper Market Growth 2024-2030

https://marketpublishers.com/r/GA7B44556065EN.html

Date: August 2024

Pages: 142

Price: US\$ 3,660.00 (Single User License)

ID: GA7B44556065EN

Abstracts

The report requires updating with new data and is sent in 48 hours after order is placed.

Plastic-free food soft packaging coated paper is a green and environmentally friendly packaging material. It uses plastic-free coating technology and brings new solutions to the food packaging industry.

The global Plastic-free Food Soft Packaging Coated Paper market size is projected to grow from US\$ million in 2024 to US\$ million in 2030; it is expected to grow at a CAGR of %from 2024 to 2030.

LP Information, Inc. (LPI) 'newest research report, the "Plastic-free Food Soft Packaging Coated Paper Industry Forecast" looks at past sales and reviews total world Plastic-free Food Soft Packaging Coated Paper sales in 2023, providing a comprehensive analysis by region and market sector of projected Plastic-free Food Soft Packaging Coated Paper sales for 2024 through 2030. With Plastic-free Food Soft Packaging Coated Paper sales broken down by region, market sector and sub-sector, this report provides a detailed analysis in US\$ millions of the world Plastic-free Food Soft Packaging Coated Paper industry.

This Insight Report provides a comprehensive analysis of the global Plastic-free Food Soft Packaging Coated Paper landscape and highlights key trends related to product segmentation, company formation, revenue, and market share, latest development, and M&A activity. This report also analyzes the strategies of leading global companies with a focus on Plastic-free Food Soft Packaging Coated Paper portfolios and capabilities, market entry strategies, market positions, and geographic footprints, to better understand these firms' unique position in an accelerating global Plastic-free Food Soft



Packaging Coated Paper market.

This Insight Report evaluates the key market trends, drivers, and affecting factors shaping the global outlook for Plastic-free Food Soft Packaging Coated Paper and breaks down the forecast by Type, by Application, geography, and market size to highlight emerging pockets of opportunity. With a transparent methodology based on hundreds of bottom-up qualitative and quantitative market inputs, this study forecast offers a highly nuanced view of the current state and future trajectory in the global Plastic-free Food Soft Packaging Coated Paper.

United States market for Plastic-free Food Soft Packaging Coated Paper is estimated to increase from US\$ million in 2023 to US\$ million by 2030, at a CAGR of % from 2024 through 2030.

China market for Plastic-free Food Soft Packaging Coated Paper is estimated to increase from US\$ million in 2023 to US\$ million by 2030, at a CAGR of % from 2024 through 2030.

Europe market for Plastic-free Food Soft Packaging Coated Paper is estimated to increase from US\$ million in 2023 to US\$ million by 2030, at a CAGR of % from 2024 through 2030.

Global key Plastic-free Food Soft Packaging Coated Paper players cover UPM Specialty Papers, Sappi, Mondi Group, Billerud, Stora Enso, etc. In terms of revenue, the global two largest companies occupied for a share nearly

% in 2023.

This report presents a comprehensive overview, market shares, and growth opportunities of Plastic-free Food Soft Packaging Coated Paper market by product type, application, key manufacturers and key regions and countries.

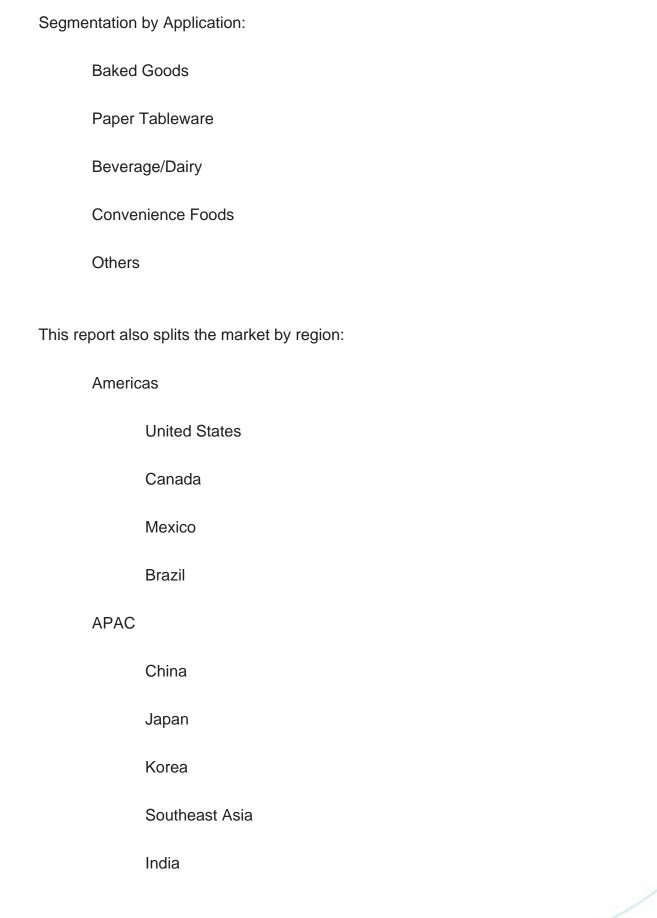
Segmentation by Type:

Quantitative ?50g/?

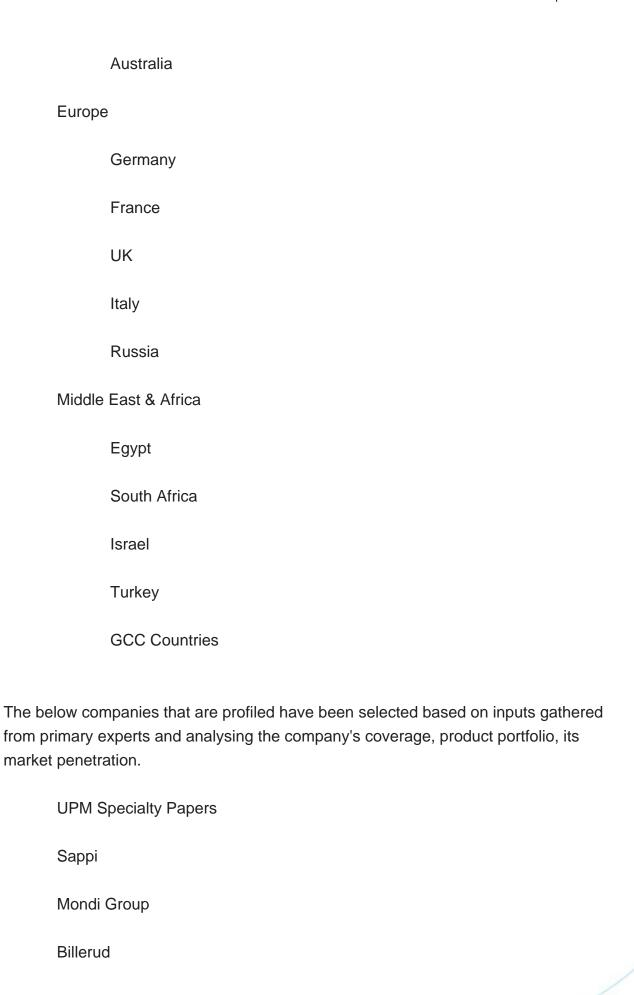
50g/??Quantitative?120g/?

Quantitative ?120g/?

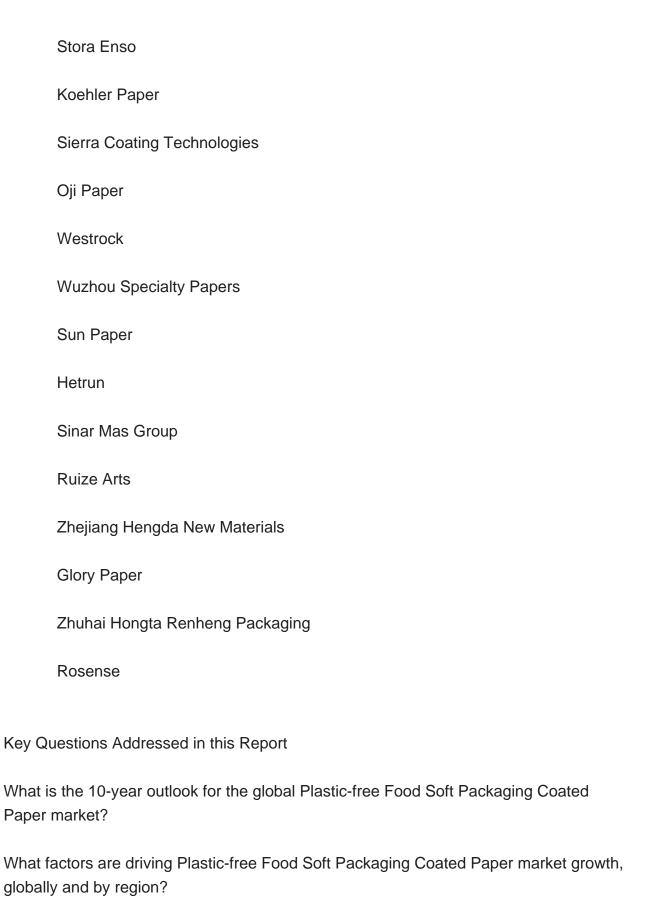












Which technologies are poised for the fastest growth by market and region?



How do Plastic-free Food Soft Packaging Coated Paper market opportunities vary by end market size?

How does Plastic-free Food Soft Packaging Coated Paper break out by Type, by Application?



Contents

1 SCOPE OF THE REPORT

- 1.1 Market Introduction
- 1.2 Years Considered
- 1.3 Research Objectives
- 1.4 Market Research Methodology
- 1.5 Research Process and Data Source
- 1.6 Economic Indicators
- 1.7 Currency Considered
- 1.8 Market Estimation Caveats

2 EXECUTIVE SUMMARY

- 2.1 World Market Overview
 - 2.1.1 Global Plastic-free Food Soft Packaging Coated Paper Annual Sales 2019-2030
- 2.1.2 World Current & Future Analysis for Plastic-free Food Soft Packaging Coated Paper by Geographic Region, 2019, 2023 & 2030
- 2.1.3 World Current & Future Analysis for Plastic-free Food Soft Packaging Coated Paper by Country/Region, 2019, 2023 & 2030
- 2.2 Plastic-free Food Soft Packaging Coated Paper Segment by Type
 - 2.2.1 Quantitative ?50g/?
 - 2.2.2 50g/??Quantitative?120g/?
 - 2.2.3 Quantitative ?120g/?
- 2.3 Plastic-free Food Soft Packaging Coated Paper Sales by Type
- 2.3.1 Global Plastic-free Food Soft Packaging Coated Paper Sales Market Share by Type (2019-2024)
- 2.3.2 Global Plastic-free Food Soft Packaging Coated Paper Revenue and Market Share by Type (2019-2024)
- 2.3.3 Global Plastic-free Food Soft Packaging Coated Paper Sale Price by Type (2019-2024)
- 2.4 Plastic-free Food Soft Packaging Coated Paper Segment by Application
 - 2.4.1 Baked Goods
 - 2.4.2 Paper Tableware
 - 2.4.3 Beverage/Dairy
 - 2.4.4 Convenience Foods
 - 2.4.5 Others
- 2.5 Plastic-free Food Soft Packaging Coated Paper Sales by Application



- 2.5.1 Global Plastic-free Food Soft Packaging Coated Paper Sale Market Share by Application (2019-2024)
- 2.5.2 Global Plastic-free Food Soft Packaging Coated Paper Revenue and Market Share by Application (2019-2024)
- 2.5.3 Global Plastic-free Food Soft Packaging Coated Paper Sale Price by Application (2019-2024)

3 GLOBAL BY COMPANY

- 3.1 Global Plastic-free Food Soft Packaging Coated Paper Breakdown Data by Company
- 3.1.1 Global Plastic-free Food Soft Packaging Coated Paper Annual Sales by Company (2019-2024)
- 3.1.2 Global Plastic-free Food Soft Packaging Coated Paper Sales Market Share by Company (2019-2024)
- 3.2 Global Plastic-free Food Soft Packaging Coated Paper Annual Revenue by Company (2019-2024)
- 3.2.1 Global Plastic-free Food Soft Packaging Coated Paper Revenue by Company (2019-2024)
- 3.2.2 Global Plastic-free Food Soft Packaging Coated Paper Revenue Market Share by Company (2019-2024)
- 3.3 Global Plastic-free Food Soft Packaging Coated Paper Sale Price by Company
- 3.4 Key Manufacturers Plastic-free Food Soft Packaging Coated Paper Producing Area Distribution, Sales Area, Product Type
- 3.4.1 Key Manufacturers Plastic-free Food Soft Packaging Coated Paper Product Location Distribution
 - 3.4.2 Players Plastic-free Food Soft Packaging Coated Paper Products Offered
- 3.5 Market Concentration Rate Analysis
 - 3.5.1 Competition Landscape Analysis
 - 3.5.2 Concentration Ratio (CR3, CR5 and CR10) & (2019-2024)
- 3.6 New Products and Potential Entrants
- 3.7 Market M&A Activity & Strategy

4 WORLD HISTORIC REVIEW FOR PLASTIC-FREE FOOD SOFT PACKAGING COATED PAPER BY GEOGRAPHIC REGION

- 4.1 World Historic Plastic-free Food Soft Packaging Coated Paper Market Size by Geographic Region (2019-2024)
 - 4.1.1 Global Plastic-free Food Soft Packaging Coated Paper Annual Sales by



Geographic Region (2019-2024)

- 4.1.2 Global Plastic-free Food Soft Packaging Coated Paper Annual Revenue by Geographic Region (2019-2024)
- 4.2 World Historic Plastic-free Food Soft Packaging Coated Paper Market Size by Country/Region (2019-2024)
- 4.2.1 Global Plastic-free Food Soft Packaging Coated Paper Annual Sales by Country/Region (2019-2024)
- 4.2.2 Global Plastic-free Food Soft Packaging Coated Paper Annual Revenue by Country/Region (2019-2024)
- 4.3 Americas Plastic-free Food Soft Packaging Coated Paper Sales Growth
- 4.4 APAC Plastic-free Food Soft Packaging Coated Paper Sales Growth
- 4.5 Europe Plastic-free Food Soft Packaging Coated Paper Sales Growth
- 4.6 Middle East & Africa Plastic-free Food Soft Packaging Coated Paper Sales Growth

5 AMERICAS

- 5.1 Americas Plastic-free Food Soft Packaging Coated Paper Sales by Country
- 5.1.1 Americas Plastic-free Food Soft Packaging Coated Paper Sales by Country (2019-2024)
- 5.1.2 Americas Plastic-free Food Soft Packaging Coated Paper Revenue by Country (2019-2024)
- 5.2 Americas Plastic-free Food Soft Packaging Coated Paper Sales by Type (2019-2024)
- 5.3 Americas Plastic-free Food Soft Packaging Coated Paper Sales by Application (2019-2024)
- 5.4 United States
- 5.5 Canada
- 5.6 Mexico
- 5.7 Brazil

6 APAC

- 6.1 APAC Plastic-free Food Soft Packaging Coated Paper Sales by Region
- 6.1.1 APAC Plastic-free Food Soft Packaging Coated Paper Sales by Region (2019-2024)
- 6.1.2 APAC Plastic-free Food Soft Packaging Coated Paper Revenue by Region (2019-2024)
- 6.2 APAC Plastic-free Food Soft Packaging Coated Paper Sales by Type (2019-2024)
- 6.3 APAC Plastic-free Food Soft Packaging Coated Paper Sales by Application



- (2019-2024)
- 6.4 China
- 6.5 Japan
- 6.6 South Korea
- 6.7 Southeast Asia
- 6.8 India
- 6.9 Australia
- 6.10 China Taiwan

7 EUROPE

- 7.1 Europe Plastic-free Food Soft Packaging Coated Paper by Country
- 7.1.1 Europe Plastic-free Food Soft Packaging Coated Paper Sales by Country (2019-2024)
- 7.1.2 Europe Plastic-free Food Soft Packaging Coated Paper Revenue by Country (2019-2024)
- 7.2 Europe Plastic-free Food Soft Packaging Coated Paper Sales by Type (2019-2024)
- 7.3 Europe Plastic-free Food Soft Packaging Coated Paper Sales by Application (2019-2024)
- 7.4 Germany
- 7.5 France
- 7.6 UK
- 7.7 Italy
- 7.8 Russia

8 MIDDLE EAST & AFRICA

- 8.1 Middle East & Africa Plastic-free Food Soft Packaging Coated Paper by Country
- 8.1.1 Middle East & Africa Plastic-free Food Soft Packaging Coated Paper Sales by Country (2019-2024)
- 8.1.2 Middle East & Africa Plastic-free Food Soft Packaging Coated Paper Revenue by Country (2019-2024)
- 8.2 Middle East & Africa Plastic-free Food Soft Packaging Coated Paper Sales by Type (2019-2024)
- 8.3 Middle East & Africa Plastic-free Food Soft Packaging Coated Paper Sales by Application (2019-2024)
- 8.4 Egypt
- 8.5 South Africa
- 8.6 Israel



- 8.7 Turkey
- 8.8 GCC Countries

9 MARKET DRIVERS, CHALLENGES AND TRENDS

- 9.1 Market Drivers & Growth Opportunities
- 9.2 Market Challenges & Risks
- 9.3 Industry Trends

10 MANUFACTURING COST STRUCTURE ANALYSIS

- 10.1 Raw Material and Suppliers
- 10.2 Manufacturing Cost Structure Analysis of Plastic-free Food Soft Packaging Coated Paper
- 10.3 Manufacturing Process Analysis of Plastic-free Food Soft Packaging Coated Paper
- 10.4 Industry Chain Structure of Plastic-free Food Soft Packaging Coated Paper

11 MARKETING, DISTRIBUTORS AND CUSTOMER

- 11.1 Sales Channel
 - 11.1.1 Direct Channels
 - 11.1.2 Indirect Channels
- 11.2 Plastic-free Food Soft Packaging Coated Paper Distributors
- 11.3 Plastic-free Food Soft Packaging Coated Paper Customer

12 WORLD FORECAST REVIEW FOR PLASTIC-FREE FOOD SOFT PACKAGING COATED PAPER BY GEOGRAPHIC REGION

- 12.1 Global Plastic-free Food Soft Packaging Coated Paper Market Size Forecast by Region
- 12.1.1 Global Plastic-free Food Soft Packaging Coated Paper Forecast by Region (2025-2030)
- 12.1.2 Global Plastic-free Food Soft Packaging Coated Paper Annual Revenue Forecast by Region (2025-2030)
- 12.2 Americas Forecast by Country (2025-2030)
- 12.3 APAC Forecast by Region (2025-2030)
- 12.4 Europe Forecast by Country (2025-2030)
- 12.5 Middle East & Africa Forecast by Country (2025-2030)
- 12.6 Global Plastic-free Food Soft Packaging Coated Paper Forecast by Type



(2025-2030)

12.7 Global Plastic-free Food Soft Packaging Coated Paper Forecast by Application (2025-2030)

13 KEY PLAYERS ANALYSIS

- 13.1 UPM Specialty Papers
 - 13.1.1 UPM Specialty Papers Company Information
- 13.1.2 UPM Specialty Papers Plastic-free Food Soft Packaging Coated Paper Product Portfolios and Specifications
- 13.1.3 UPM Specialty Papers Plastic-free Food Soft Packaging Coated Paper Sales, Revenue, Price and Gross Margin (2019-2024)
 - 13.1.4 UPM Specialty Papers Main Business Overview
- 13.1.5 UPM Specialty Papers Latest Developments
- 13.2 Sappi
 - 13.2.1 Sappi Company Information
- 13.2.2 Sappi Plastic-free Food Soft Packaging Coated Paper Product Portfolios and Specifications
- 13.2.3 Sappi Plastic-free Food Soft Packaging Coated Paper Sales, Revenue, Price and Gross Margin (2019-2024)
 - 13.2.4 Sappi Main Business Overview
 - 13.2.5 Sappi Latest Developments
- 13.3 Mondi Group
 - 13.3.1 Mondi Group Company Information
- 13.3.2 Mondi Group Plastic-free Food Soft Packaging Coated Paper Product Portfolios and Specifications
- 13.3.3 Mondi Group Plastic-free Food Soft Packaging Coated Paper Sales, Revenue, Price and Gross Margin (2019-2024)
 - 13.3.4 Mondi Group Main Business Overview
 - 13.3.5 Mondi Group Latest Developments
- 13.4 Billerud
 - 13.4.1 Billerud Company Information
- 13.4.2 Billerud Plastic-free Food Soft Packaging Coated Paper Product Portfolios and Specifications
- 13.4.3 Billerud Plastic-free Food Soft Packaging Coated Paper Sales, Revenue, Price and Gross Margin (2019-2024)
 - 13.4.4 Billerud Main Business Overview
 - 13.4.5 Billerud Latest Developments
- 13.5 Stora Enso



- 13.5.1 Stora Enso Company Information
- 13.5.2 Stora Enso Plastic-free Food Soft Packaging Coated Paper Product Portfolios and Specifications
- 13.5.3 Stora Enso Plastic-free Food Soft Packaging Coated Paper Sales, Revenue, Price and Gross Margin (2019-2024)
 - 13.5.4 Stora Enso Main Business Overview
 - 13.5.5 Stora Enso Latest Developments
- 13.6 Koehler Paper
 - 13.6.1 Koehler Paper Company Information
- 13.6.2 Koehler Paper Plastic-free Food Soft Packaging Coated Paper Product Portfolios and Specifications
- 13.6.3 Koehler Paper Plastic-free Food Soft Packaging Coated Paper Sales, Revenue, Price and Gross Margin (2019-2024)
 - 13.6.4 Koehler Paper Main Business Overview
 - 13.6.5 Koehler Paper Latest Developments
- 13.7 Sierra Coating Technologies
 - 13.7.1 Sierra Coating Technologies Company Information
- 13.7.2 Sierra Coating Technologies Plastic-free Food Soft Packaging Coated Paper Product Portfolios and Specifications
- 13.7.3 Sierra Coating Technologies Plastic-free Food Soft Packaging Coated Paper Sales, Revenue, Price and Gross Margin (2019-2024)
 - 13.7.4 Sierra Coating Technologies Main Business Overview
 - 13.7.5 Sierra Coating Technologies Latest Developments
- 13.8 Oji Paper
 - 13.8.1 Oji Paper Company Information
- 13.8.2 Oji Paper Plastic-free Food Soft Packaging Coated Paper Product Portfolios and Specifications
- 13.8.3 Oji Paper Plastic-free Food Soft Packaging Coated Paper Sales, Revenue, Price and Gross Margin (2019-2024)
 - 13.8.4 Oji Paper Main Business Overview
 - 13.8.5 Oji Paper Latest Developments
- 13.9 Westrock
 - 13.9.1 Westrock Company Information
- 13.9.2 Westrock Plastic-free Food Soft Packaging Coated Paper Product Portfolios and Specifications
- 13.9.3 Westrock Plastic-free Food Soft Packaging Coated Paper Sales, Revenue, Price and Gross Margin (2019-2024)
 - 13.9.4 Westrock Main Business Overview
 - 13.9.5 Westrock Latest Developments



- 13.10 Wuzhou Specialty Papers
 - 13.10.1 Wuzhou Specialty Papers Company Information
- 13.10.2 Wuzhou Specialty Papers Plastic-free Food Soft Packaging Coated Paper Product Portfolios and Specifications
- 13.10.3 Wuzhou Specialty Papers Plastic-free Food Soft Packaging Coated Paper Sales, Revenue, Price and Gross Margin (2019-2024)
 - 13.10.4 Wuzhou Specialty Papers Main Business Overview
 - 13.10.5 Wuzhou Specialty Papers Latest Developments
- 13.11 Sun Paper
 - 13.11.1 Sun Paper Company Information
- 13.11.2 Sun Paper Plastic-free Food Soft Packaging Coated Paper Product Portfolios and Specifications
- 13.11.3 Sun Paper Plastic-free Food Soft Packaging Coated Paper Sales, Revenue, Price and Gross Margin (2019-2024)
 - 13.11.4 Sun Paper Main Business Overview
 - 13.11.5 Sun Paper Latest Developments
- 13.12 Hetrun
 - 13.12.1 Hetrun Company Information
- 13.12.2 Hetrun Plastic-free Food Soft Packaging Coated Paper Product Portfolios and Specifications
- 13.12.3 Hetrun Plastic-free Food Soft Packaging Coated Paper Sales, Revenue, Price and Gross Margin (2019-2024)
 - 13.12.4 Hetrun Main Business Overview
 - 13.12.5 Hetrun Latest Developments
- 13.13 Sinar Mas Group
 - 13.13.1 Sinar Mas Group Company Information
- 13.13.2 Sinar Mas Group Plastic-free Food Soft Packaging Coated Paper Product Portfolios and Specifications
- 13.13.3 Sinar Mas Group Plastic-free Food Soft Packaging Coated Paper Sales, Revenue, Price and Gross Margin (2019-2024)
- 13.13.4 Sinar Mas Group Main Business Overview
- 13.13.5 Sinar Mas Group Latest Developments
- 13.14 Ruize Arts
 - 13.14.1 Ruize Arts Company Information
- 13.14.2 Ruize Arts Plastic-free Food Soft Packaging Coated Paper Product Portfolios and Specifications
- 13.14.3 Ruize Arts Plastic-free Food Soft Packaging Coated Paper Sales, Revenue, Price and Gross Margin (2019-2024)
 - 13.14.4 Ruize Arts Main Business Overview



- 13.14.5 Ruize Arts Latest Developments
- 13.15 Zhejiang Hengda New Materials
 - 13.15.1 Zhejiang Hengda New Materials Company Information
- 13.15.2 Zhejiang Hengda New Materials Plastic-free Food Soft Packaging Coated Paper Product Portfolios and Specifications
- 13.15.3 Zhejiang Hengda New Materials Plastic-free Food Soft Packaging Coated Paper Sales, Revenue, Price and Gross Margin (2019-2024)
 - 13.15.4 Zhejiang Hengda New Materials Main Business Overview
- 13.15.5 Zhejiang Hengda New Materials Latest Developments
- 13.16 Glory Paper
 - 13.16.1 Glory Paper Company Information
- 13.16.2 Glory Paper Plastic-free Food Soft Packaging Coated Paper Product Portfolios and Specifications
- 13.16.3 Glory Paper Plastic-free Food Soft Packaging Coated Paper Sales, Revenue, Price and Gross Margin (2019-2024)
 - 13.16.4 Glory Paper Main Business Overview
 - 13.16.5 Glory Paper Latest Developments
- 13.17 Zhuhai Hongta Renheng Packaging
 - 13.17.1 Zhuhai Hongta Renheng Packaging Company Information
- 13.17.2 Zhuhai Hongta Renheng Packaging Plastic-free Food Soft Packaging Coated Paper Product Portfolios and Specifications
- 13.17.3 Zhuhai Hongta Renheng Packaging Plastic-free Food Soft Packaging Coated Paper Sales, Revenue, Price and Gross Margin (2019-2024)
 - 13.17.4 Zhuhai Hongta Renheng Packaging Main Business Overview
 - 13.17.5 Zhuhai Hongta Renheng Packaging Latest Developments
- 13.18 Rosense
 - 13.18.1 Rosense Company Information
- 13.18.2 Rosense Plastic-free Food Soft Packaging Coated Paper Product Portfolios and Specifications
- 13.18.3 Rosense Plastic-free Food Soft Packaging Coated Paper Sales, Revenue, Price and Gross Margin (2019-2024)
 - 13.18.4 Rosense Main Business Overview
 - 13.18.5 Rosense Latest Developments

14 RESEARCH FINDINGS AND CONCLUSION



List Of Tables

LIST OF TABLES

Table 1. Plastic-free Food Soft Packaging Coated Paper Annual Sales CAGR by Geographic Region (2019, 2023 & 2030) & (\$ millions)

Table 2. Plastic-free Food Soft Packaging Coated Paper Annual Sales CAGR by Country/Region (2019, 2023 & 2030) & (\$ millions)

Table 3. Major Players of Quantitative ?50g/?

Table 4. Major Players of 50g/??Quantitative?120g/?

Table 5. Major Players of Quantitative ?120g/?

Table 6. Global Plastic-free Food Soft Packaging Coated Paper Sales by Type (2019-2024) & (Tons)

Table 7. Global Plastic-free Food Soft Packaging Coated Paper Sales Market Share by Type (2019-2024)

Table 8. Global Plastic-free Food Soft Packaging Coated Paper Revenue by Type (2019-2024) & (\$ million)

Table 9. Global Plastic-free Food Soft Packaging Coated Paper Revenue Market Share by Type (2019-2024)

Table 10. Global Plastic-free Food Soft Packaging Coated Paper Sale Price by Type (2019-2024) & (US\$/Ton)

Table 11. Global Plastic-free Food Soft Packaging Coated Paper Sale by Application (2019-2024) & (Tons)

Table 12. Global Plastic-free Food Soft Packaging Coated Paper Sale Market Share by Application (2019-2024)

Table 13. Global Plastic-free Food Soft Packaging Coated Paper Revenue by Application (2019-2024) & (\$ million)

Table 14. Global Plastic-free Food Soft Packaging Coated Paper Revenue Market Share by Application (2019-2024)

Table 15. Global Plastic-free Food Soft Packaging Coated Paper Sale Price by Application (2019-2024) & (US\$/Ton)

Table 16. Global Plastic-free Food Soft Packaging Coated Paper Sales by Company (2019-2024) & (Tons)

Table 17. Global Plastic-free Food Soft Packaging Coated Paper Sales Market Share by Company (2019-2024)

Table 18. Global Plastic-free Food Soft Packaging Coated Paper Revenue by Company (2019-2024) & (\$ millions)

Table 19. Global Plastic-free Food Soft Packaging Coated Paper Revenue Market Share by Company (2019-2024)



Table 20. Global Plastic-free Food Soft Packaging Coated Paper Sale Price by Company (2019-2024) & (US\$/Ton)

Table 21. Key Manufacturers Plastic-free Food Soft Packaging Coated Paper Producing Area Distribution and Sales Area

Table 22. Players Plastic-free Food Soft Packaging Coated Paper Products Offered

Table 23. Plastic-free Food Soft Packaging Coated Paper Concentration Ratio (CR3, CR5 and CR10) & (2019-2024)

Table 24. New Products and Potential Entrants

Table 25. Market M&A Activity & Strategy

Table 26. Global Plastic-free Food Soft Packaging Coated Paper Sales by Geographic Region (2019-2024) & (Tons)

Table 27. Global Plastic-free Food Soft Packaging Coated Paper Sales Market Share Geographic Region (2019-2024)

Table 28. Global Plastic-free Food Soft Packaging Coated Paper Revenue by Geographic Region (2019-2024) & (\$ millions)

Table 29. Global Plastic-free Food Soft Packaging Coated Paper Revenue Market Share by Geographic Region (2019-2024)

Table 30. Global Plastic-free Food Soft Packaging Coated Paper Sales by Country/Region (2019-2024) & (Tons)

Table 31. Global Plastic-free Food Soft Packaging Coated Paper Sales Market Share by Country/Region (2019-2024)

Table 32. Global Plastic-free Food Soft Packaging Coated Paper Revenue by Country/Region (2019-2024) & (\$ millions)

Table 33. Global Plastic-free Food Soft Packaging Coated Paper Revenue Market Share by Country/Region (2019-2024)

Table 34. Americas Plastic-free Food Soft Packaging Coated Paper Sales by Country (2019-2024) & (Tons)

Table 35. Americas Plastic-free Food Soft Packaging Coated Paper Sales Market Share by Country (2019-2024)

Table 36. Americas Plastic-free Food Soft Packaging Coated Paper Revenue by Country (2019-2024) & (\$ millions)

Table 37. Americas Plastic-free Food Soft Packaging Coated Paper Sales by Type (2019-2024) & (Tons)

Table 38. Americas Plastic-free Food Soft Packaging Coated Paper Sales by Application (2019-2024) & (Tons)

Table 39. APAC Plastic-free Food Soft Packaging Coated Paper Sales by Region (2019-2024) & (Tons)

Table 40. APAC Plastic-free Food Soft Packaging Coated Paper Sales Market Share by Region (2019-2024)



- Table 41. APAC Plastic-free Food Soft Packaging Coated Paper Revenue by Region (2019-2024) & (\$ millions)
- Table 42. APAC Plastic-free Food Soft Packaging Coated Paper Sales by Type (2019-2024) & (Tons)
- Table 43. APAC Plastic-free Food Soft Packaging Coated Paper Sales by Application (2019-2024) & (Tons)
- Table 44. Europe Plastic-free Food Soft Packaging Coated Paper Sales by Country (2019-2024) & (Tons)
- Table 45. Europe Plastic-free Food Soft Packaging Coated Paper Revenue by Country (2019-2024) & (\$ millions)
- Table 46. Europe Plastic-free Food Soft Packaging Coated Paper Sales by Type (2019-2024) & (Tons)
- Table 47. Europe Plastic-free Food Soft Packaging Coated Paper Sales by Application (2019-2024) & (Tons)
- Table 48. Middle East & Africa Plastic-free Food Soft Packaging Coated Paper Sales by Country (2019-2024) & (Tons)
- Table 49. Middle East & Africa Plastic-free Food Soft Packaging Coated Paper Revenue Market Share by Country (2019-2024)
- Table 50. Middle East & Africa Plastic-free Food Soft Packaging Coated Paper Sales by Type (2019-2024) & (Tons)
- Table 51. Middle East & Africa Plastic-free Food Soft Packaging Coated Paper Sales by Application (2019-2024) & (Tons)
- Table 52. Key Market Drivers & Growth Opportunities of Plastic-free Food Soft Packaging Coated Paper
- Table 53. Key Market Challenges & Risks of Plastic-free Food Soft Packaging Coated Paper
- Table 54. Key Industry Trends of Plastic-free Food Soft Packaging Coated Paper
- Table 55. Plastic-free Food Soft Packaging Coated Paper Raw Material
- Table 56. Key Suppliers of Raw Materials
- Table 57. Plastic-free Food Soft Packaging Coated Paper Distributors List
- Table 58. Plastic-free Food Soft Packaging Coated Paper Customer List
- Table 59. Global Plastic-free Food Soft Packaging Coated Paper Sales Forecast by Region (2025-2030) & (Tons)
- Table 60. Global Plastic-free Food Soft Packaging Coated Paper Revenue Forecast by Region (2025-2030) & (\$ millions)
- Table 61. Americas Plastic-free Food Soft Packaging Coated Paper Sales Forecast by Country (2025-2030) & (Tons)
- Table 62. Americas Plastic-free Food Soft Packaging Coated Paper Annual Revenue Forecast by Country (2025-2030) & (\$ millions)



Table 63. APAC Plastic-free Food Soft Packaging Coated Paper Sales Forecast by Region (2025-2030) & (Tons)

Table 64. APAC Plastic-free Food Soft Packaging Coated Paper Annual Revenue Forecast by Region (2025-2030) & (\$ millions)

Table 65. Europe Plastic-free Food Soft Packaging Coated Paper Sales Forecast by Country (2025-2030) & (Tons)

Table 66. Europe Plastic-free Food Soft Packaging Coated Paper Revenue Forecast by Country (2025-2030) & (\$ millions)

Table 67. Middle East & Africa Plastic-free Food Soft Packaging Coated Paper Sales Forecast by Country (2025-2030) & (Tons)

Table 68. Middle East & Africa Plastic-free Food Soft Packaging Coated Paper Revenue Forecast by Country (2025-2030) & (\$ millions)

Table 69. Global Plastic-free Food Soft Packaging Coated Paper Sales Forecast by Type (2025-2030) & (Tons)

Table 70. Global Plastic-free Food Soft Packaging Coated Paper Revenue Forecast by Type (2025-2030) & (\$ millions)

Table 71. Global Plastic-free Food Soft Packaging Coated Paper Sales Forecast by Application (2025-2030) & (Tons)

Table 72. Global Plastic-free Food Soft Packaging Coated Paper Revenue Forecast by Application (2025-2030) & (\$ millions)

Table 73. UPM Specialty Papers Basic Information, Plastic-free Food Soft Packaging Coated Paper Manufacturing Base, Sales Area and Its Competitors

Table 74. UPM Specialty Papers Plastic-free Food Soft Packaging Coated Paper Product Portfolios and Specifications

Table 75. UPM Specialty Papers Plastic-free Food Soft Packaging Coated Paper Sales (Tons), Revenue (\$ Million), Price (US\$/Ton) and Gross Margin (2019-2024)

Table 76. UPM Specialty Papers Main Business

Table 77. UPM Specialty Papers Latest Developments

Table 78. Sappi Basic Information, Plastic-free Food Soft Packaging Coated Paper Manufacturing Base, Sales Area and Its Competitors

Table 79. Sappi Plastic-free Food Soft Packaging Coated Paper Product Portfolios and Specifications

Table 80. Sappi Plastic-free Food Soft Packaging Coated Paper Sales (Tons), Revenue (\$ Million), Price (US\$/Ton) and Gross Margin (2019-2024)

Table 81. Sappi Main Business

Table 82. Sappi Latest Developments

Table 83. Mondi Group Basic Information, Plastic-free Food Soft Packaging Coated Paper Manufacturing Base, Sales Area and Its Competitors

Table 84. Mondi Group Plastic-free Food Soft Packaging Coated Paper Product



Portfolios and Specifications

Table 85. Mondi Group Plastic-free Food Soft Packaging Coated Paper Sales (Tons),

Revenue (\$ Million), Price (US\$/Ton) and Gross Margin (2019-2024)

Table 86. Mondi Group Main Business

Table 87. Mondi Group Latest Developments

Table 88. Billerud Basic Information, Plastic-free Food Soft Packaging Coated Paper

Manufacturing Base, Sales Area and Its Competitors

Table 89. Billerud Plastic-free Food Soft Packaging Coated Paper Product Portfolios and Specifications

Table 90. Billerud Plastic-free Food Soft Packaging Coated Paper Sales (Tons),

Revenue (\$ Million), Price (US\$/Ton) and Gross Margin (2019-2024)

Table 91. Billerud Main Business

Table 92. Billerud Latest Developments

Table 93. Stora Enso Basic Information, Plastic-free Food Soft Packaging Coated Paper

Manufacturing Base, Sales Area and Its Competitors

Table 94. Stora Enso Plastic-free Food Soft Packaging Coated Paper Product Portfolios and Specifications

Table 95. Stora Enso Plastic-free Food Soft Packaging Coated Paper Sales (Tons),

Revenue (\$ Million), Price (US\$/Ton) and Gross Margin (2019-2024)

Table 96. Stora Enso Main Business

Table 97. Stora Enso Latest Developments

Table 98. Koehler Paper Basic Information, Plastic-free Food Soft Packaging Coated

Paper Manufacturing Base, Sales Area and Its Competitors

Table 99. Koehler Paper Plastic-free Food Soft Packaging Coated Paper Product

Portfolios and Specifications

Table 100. Koehler Paper Plastic-free Food Soft Packaging Coated Paper Sales (Tons),

Revenue (\$ Million), Price (US\$/Ton) and Gross Margin (2019-2024)

Table 101. Koehler Paper Main Business

Table 102. Koehler Paper Latest Developments

Table 103. Sierra Coating Technologies Basic Information, Plastic-free Food Soft

Packaging Coated Paper Manufacturing Base, Sales Area and Its Competitors

Table 104. Sierra Coating Technologies Plastic-free Food Soft Packaging Coated Paper

Product Portfolios and Specifications

Table 105. Sierra Coating Technologies Plastic-free Food Soft Packaging Coated Paper

Sales (Tons), Revenue (\$ Million), Price (US\$/Ton) and Gross Margin (2019-2024)

Table 106. Sierra Coating Technologies Main Business

Table 107. Sierra Coating Technologies Latest Developments

Table 108. Oji Paper Basic Information, Plastic-free Food Soft Packaging Coated Paper

Manufacturing Base, Sales Area and Its Competitors



Table 109. Oji Paper Plastic-free Food Soft Packaging Coated Paper Product Portfolios and Specifications

Table 110. Oji Paper Plastic-free Food Soft Packaging Coated Paper Sales (Tons),

Revenue (\$ Million), Price (US\$/Ton) and Gross Margin (2019-2024)

Table 111. Oji Paper Main Business

Table 112. Oji Paper Latest Developments

Table 113. Westrock Basic Information, Plastic-free Food Soft Packaging Coated Paper Manufacturing Base, Sales Area and Its Competitors

Table 114. Westrock Plastic-free Food Soft Packaging Coated Paper Product Portfolios and Specifications

Table 115. Westrock Plastic-free Food Soft Packaging Coated Paper Sales (Tons),

Revenue (\$ Million), Price (US\$/Ton) and Gross Margin (2019-2024)

Table 116. Westrock Main Business

Table 117. Westrock Latest Developments

Table 118. Wuzhou Specialty Papers Basic Information, Plastic-free Food Soft

Packaging Coated Paper Manufacturing Base, Sales Area and Its Competitors

Table 119. Wuzhou Specialty Papers Plastic-free Food Soft Packaging Coated Paper Product Portfolios and Specifications

Table 120. Wuzhou Specialty Papers Plastic-free Food Soft Packaging Coated Paper

Sales (Tons), Revenue (\$ Million), Price (US\$/Ton) and Gross Margin (2019-2024)

Table 121. Wuzhou Specialty Papers Main Business

Table 122. Wuzhou Specialty Papers Latest Developments

Table 123. Sun Paper Basic Information, Plastic-free Food Soft Packaging Coated

Paper Manufacturing Base, Sales Area and Its Competitors

Table 124. Sun Paper Plastic-free Food Soft Packaging Coated Paper Product Portfolios and Specifications

Table 125. Sun Paper Plastic-free Food Soft Packaging Coated Paper Sales (Tons),

Revenue (\$ Million), Price (US\$/Ton) and Gross Margin (2019-2024)

Table 126. Sun Paper Main Business

Table 127. Sun Paper Latest Developments

Table 128. Hetrun Basic Information, Plastic-free Food Soft Packaging Coated Paper Manufacturing Base, Sales Area and Its Competitors

Table 129. Hetrun Plastic-free Food Soft Packaging Coated Paper Product Portfolios and Specifications

Table 130. Hetrun Plastic-free Food Soft Packaging Coated Paper Sales (Tons),

Revenue (\$ Million), Price (US\$/Ton) and Gross Margin (2019-2024)

Table 131. Hetrun Main Business

Table 132. Hetrun Latest Developments

Table 133. Sinar Mas Group Basic Information, Plastic-free Food Soft Packaging



Coated Paper Manufacturing Base, Sales Area and Its Competitors

Table 134. Sinar Mas Group Plastic-free Food Soft Packaging Coated Paper Product Portfolios and Specifications

Table 135. Sinar Mas Group Plastic-free Food Soft Packaging Coated Paper Sales (Tons), Revenue (\$ Million), Price (US\$/Ton) and Gross Margin (2019-2024)

Table 136. Sinar Mas Group Main Business

Table 137. Sinar Mas Group Latest Developments

Table 138. Ruize Arts Basic Information, Plastic-free Food Soft Packaging Coated Paper Manufacturing Base, Sales Area and Its Competitors

Table 139. Ruize Arts Plastic-free Food Soft Packaging Coated Paper Product Portfolios and Specifications

Table 140. Ruize Arts Plastic-free Food Soft Packaging Coated Paper Sales (Tons), Revenue (\$ Million), Price (US\$/Ton) and Gross Margin (2019-2024)

Table 141. Ruize Arts Main Business

Table 142. Ruize Arts Latest Developments

Table 143. Zhejiang Hengda New Materials Basic Information, Plastic-free Food Soft Packaging Coated Paper Manufacturing Base, Sales Area and Its Competitors

Table 144. Zhejiang Hengda New Materials Plastic-free Food Soft Packaging Coated Paper Product Portfolios and Specifications

Table 145. Zhejiang Hengda New Materials Plastic-free Food Soft Packaging Coated Paper Sales (Tons), Revenue (\$ Million), Price (US\$/Ton) and Gross Margin (2019-2024)

Table 146. Zhejiang Hengda New Materials Main Business

Table 147. Zhejiang Hengda New Materials Latest Developments

Table 148. Glory Paper Basic Information, Plastic-free Food Soft Packaging Coated Paper Manufacturing Base, Sales Area and Its Competitors

Table 149. Glory Paper Plastic-free Food Soft Packaging Coated Paper Product Portfolios and Specifications

Table 150. Glory Paper Plastic-free Food Soft Packaging Coated Paper Sales (Tons), Revenue (\$ Million), Price (US\$/Ton) and Gross Margin (2019-2024)

Table 151. Glory Paper Main Business

Table 152. Glory Paper Latest Developments

Table 153. Zhuhai Hongta Renheng Packaging Basic Information, Plastic-free Food Soft Packaging Coated Paper Manufacturing Base, Sales Area and Its Competitors Table 154. Zhuhai Hongta Renheng Packaging Plastic-free Food Soft Packaging Coated Paper Product Portfolios and Specifications

Table 155. Zhuhai Hongta Renheng Packaging Plastic-free Food Soft Packaging Coated Paper Sales (Tons), Revenue (\$ Million), Price (US\$/Ton) and Gross Margin (2019-2024)



Table 156. Zhuhai Hongta Renheng Packaging Main Business

Table 157. Zhuhai Hongta Renheng Packaging Latest Developments

Table 158. Rosense Basic Information, Plastic-free Food Soft Packaging Coated Paper Manufacturing Base, Sales Area and Its Competitors

Table 159. Rosense Plastic-free Food Soft Packaging Coated Paper Product Portfolios and Specifications

Table 160. Rosense Plastic-free Food Soft Packaging Coated Paper Sales (Tons),

Revenue (\$ Million), Price (US\$/Ton) and Gross Margin (2019-2024)

Table 161. Rosense Main Business

Table 162. Rosense Latest Developments



List Of Figures

LIST OF FIGURES

- Figure 1. Picture of Plastic-free Food Soft Packaging Coated Paper
- Figure 2. Plastic-free Food Soft Packaging Coated Paper Report Years Considered
- Figure 3. Research Objectives
- Figure 4. Research Methodology
- Figure 5. Research Process and Data Source
- Figure 6. Global Plastic-free Food Soft Packaging Coated Paper Sales Growth Rate 2019-2030 (Tons)
- Figure 7. Global Plastic-free Food Soft Packaging Coated Paper Revenue Growth Rate 2019-2030 (\$ millions)
- Figure 8. Plastic-free Food Soft Packaging Coated Paper Sales by Geographic Region (2019, 2023 & 2030) & (\$ millions)
- Figure 9. Plastic-free Food Soft Packaging Coated Paper Sales Market Share by Country/Region (2023)
- Figure 10. Plastic-free Food Soft Packaging Coated Paper Sales Market Share by Country/Region (2019, 2023 & 2030)
- Figure 11. Product Picture of Quantitative ?50g/?
- Figure 12. Product Picture of 50g/??Quantitative?120g/?
- Figure 13. Product Picture of Quantitative ?120g/?
- Figure 14. Global Plastic-free Food Soft Packaging Coated Paper Sales Market Share by Type in 2023
- Figure 15. Global Plastic-free Food Soft Packaging Coated Paper Revenue Market Share by Type (2019-2024)
- Figure 16. Plastic-free Food Soft Packaging Coated Paper Consumed in Baked Goods
- Figure 17. Global Plastic-free Food Soft Packaging Coated Paper Market: Baked Goods (2019-2024) & (Tons)
- Figure 18. Plastic-free Food Soft Packaging Coated Paper Consumed in Paper Tableware
- Figure 19. Global Plastic-free Food Soft Packaging Coated Paper Market: Paper Tableware (2019-2024) & (Tons)
- Figure 20. Plastic-free Food Soft Packaging Coated Paper Consumed in Beverage/Dairy
- Figure 21. Global Plastic-free Food Soft Packaging Coated Paper Market:
- Beverage/Dairy (2019-2024) & (Tons)
- Figure 22. Plastic-free Food Soft Packaging Coated Paper Consumed in Convenience Foods



- Figure 23. Global Plastic-free Food Soft Packaging Coated Paper Market: Convenience Foods (2019-2024) & (Tons)
- Figure 24. Plastic-free Food Soft Packaging Coated Paper Consumed in Others
- Figure 25. Global Plastic-free Food Soft Packaging Coated Paper Market: Others (2019-2024) & (Tons)
- Figure 26. Global Plastic-free Food Soft Packaging Coated Paper Sale Market Share by Application (2023)
- Figure 27. Global Plastic-free Food Soft Packaging Coated Paper Revenue Market Share by Application in 2023
- Figure 28. Plastic-free Food Soft Packaging Coated Paper Sales by Company in 2023 (Tons)
- Figure 29. Global Plastic-free Food Soft Packaging Coated Paper Sales Market Share by Company in 2023
- Figure 30. Plastic-free Food Soft Packaging Coated Paper Revenue by Company in 2023 (\$ millions)
- Figure 31. Global Plastic-free Food Soft Packaging Coated Paper Revenue Market Share by Company in 2023
- Figure 32. Global Plastic-free Food Soft Packaging Coated Paper Sales Market Share by Geographic Region (2019-2024)
- Figure 33. Global Plastic-free Food Soft Packaging Coated Paper Revenue Market Share by Geographic Region in 2023
- Figure 34. Americas Plastic-free Food Soft Packaging Coated Paper Sales 2019-2024 (Tons)
- Figure 35. Americas Plastic-free Food Soft Packaging Coated Paper Revenue 2019-2024 (\$ millions)
- Figure 36. APAC Plastic-free Food Soft Packaging Coated Paper Sales 2019-2024 (Tons)
- Figure 37. APAC Plastic-free Food Soft Packaging Coated Paper Revenue 2019-2024 (\$ millions)
- Figure 38. Europe Plastic-free Food Soft Packaging Coated Paper Sales 2019-2024 (Tons)
- Figure 39. Europe Plastic-free Food Soft Packaging Coated Paper Revenue 2019-2024 (\$ millions)
- Figure 40. Middle East & Africa Plastic-free Food Soft Packaging Coated Paper Sales 2019-2024 (Tons)
- Figure 41. Middle East & Africa Plastic-free Food Soft Packaging Coated Paper Revenue 2019-2024 (\$ millions)
- Figure 42. Americas Plastic-free Food Soft Packaging Coated Paper Sales Market Share by Country in 2023



Figure 43. Americas Plastic-free Food Soft Packaging Coated Paper Revenue Market Share by Country (2019-2024)

Figure 44. Americas Plastic-free Food Soft Packaging Coated Paper Sales Market Share by Type (2019-2024)

Figure 45. Americas Plastic-free Food Soft Packaging Coated Paper Sales Market Share by Application (2019-2024)

Figure 46. United States Plastic-free Food Soft Packaging Coated Paper Revenue Growth 2019-2024 (\$ millions)

Figure 47. Canada Plastic-free Food Soft Packaging Coated Paper Revenue Growth 2019-2024 (\$ millions)

Figure 48. Mexico Plastic-free Food Soft Packaging Coated Paper Revenue Growth 2019-2024 (\$ millions)

Figure 49. Brazil Plastic-free Food Soft Packaging Coated Paper Revenue Growth 2019-2024 (\$ millions)

Figure 50. APAC Plastic-free Food Soft Packaging Coated Paper Sales Market Share by Region in 2023

Figure 51. APAC Plastic-free Food Soft Packaging Coated Paper Revenue Market Share by Region (2019-2024)

Figure 52. APAC Plastic-free Food Soft Packaging Coated Paper Sales Market Share by Type (2019-2024)

Figure 53. APAC Plastic-free Food Soft Packaging Coated Paper Sales Market Share by Application (2019-2024)

Figure 54. China Plastic-free Food Soft Packaging Coated Paper Revenue Growth 2019-2024 (\$ millions)

Figure 55. Japan Plastic-free Food Soft Packaging Coated Paper Revenue Growth 2019-2024 (\$ millions)

Figure 56. South Korea Plastic-free Food Soft Packaging Coated Paper Revenue Growth 2019-2024 (\$ millions)

Figure 57. Southeast Asia Plastic-free Food Soft Packaging Coated Paper Revenue Growth 2019-2024 (\$ millions)

Figure 58. India Plastic-free Food Soft Packaging Coated Paper Revenue Growth 2019-2024 (\$ millions)

Figure 59. Australia Plastic-free Food Soft Packaging Coated Paper Revenue Growth 2019-2024 (\$ millions)

Figure 60. China Taiwan Plastic-free Food Soft Packaging Coated Paper Revenue Growth 2019-2024 (\$ millions)

Figure 61. Europe Plastic-free Food Soft Packaging Coated Paper Sales Market Share by Country in 2023

Figure 62. Europe Plastic-free Food Soft Packaging Coated Paper Revenue Market



Share by Country (2019-2024)

Figure 63. Europe Plastic-free Food Soft Packaging Coated Paper Sales Market Share by Type (2019-2024)

Figure 64. Europe Plastic-free Food Soft Packaging Coated Paper Sales Market Share by Application (2019-2024)

Figure 65. Germany Plastic-free Food Soft Packaging Coated Paper Revenue Growth 2019-2024 (\$ millions)

Figure 66. France Plastic-free Food Soft Packaging Coated Paper Revenue Growth 2019-2024 (\$ millions)

Figure 67. UK Plastic-free Food Soft Packaging Coated Paper Revenue Growth 2019-2024 (\$ millions)

Figure 68. Italy Plastic-free Food Soft Packaging Coated Paper Revenue Growth 2019-2024 (\$ millions)

Figure 69. Russia Plastic-free Food Soft Packaging Coated Paper Revenue Growth 2019-2024 (\$ millions)

Figure 70. Middle East & Africa Plastic-free Food Soft Packaging Coated Paper Sales Market Share by Country (2019-2024)

Figure 71. Middle East & Africa Plastic-free Food Soft Packaging Coated Paper Sales Market Share by Type (2019-2024)

Figure 72. Middle East & Africa Plastic-free Food Soft Packaging Coated Paper Sales Market Share by Application (2019-2024)

Figure 73. Egypt Plastic-free Food Soft Packaging Coated Paper Revenue Growth 2019-2024 (\$ millions)

Figure 74. South Africa Plastic-free Food Soft Packaging Coated Paper Revenue Growth 2019-2024 (\$ millions)

Figure 75. Israel Plastic-free Food Soft Packaging Coated Paper Revenue Growth 2019-2024 (\$ millions)

Figure 76. Turkey Plastic-free Food Soft Packaging Coated Paper Revenue Growth 2019-2024 (\$ millions)

Figure 77. GCC Countries Plastic-free Food Soft Packaging Coated Paper Revenue Growth 2019-2024 (\$ millions)

Figure 78. Manufacturing Cost Structure Analysis of Plastic-free Food Soft Packaging Coated Paper in 2023

Figure 79. Manufacturing Process Analysis of Plastic-free Food Soft Packaging Coated Paper

Figure 80. Industry Chain Structure of Plastic-free Food Soft Packaging Coated Paper

Figure 81. Channels of Distribution

Figure 82. Global Plastic-free Food Soft Packaging Coated Paper Sales Market Forecast by Region (2025-2030)



Figure 83. Global Plastic-free Food Soft Packaging Coated Paper Revenue Market Share Forecast by Region (2025-2030)

Figure 84. Global Plastic-free Food Soft Packaging Coated Paper Sales Market Share Forecast by Type (2025-2030)

Figure 85. Global Plastic-free Food Soft Packaging Coated Paper Revenue Market Share Forecast by Type (2025-2030)

Figure 86. Global Plastic-free Food Soft Packaging Coated Paper Sales Market Share Forecast by Application (2025-2030)

Figure 87. Global Plastic-free Food Soft Packaging Coated Paper Revenue Market Share Forecast by Application (2025-2030)



I would like to order

Product name: Global Plastic-free Food Soft Packaging Coated Paper Market Growth 2024-2030

Product link: https://marketpublishers.com/r/GA7B44556065EN.html

Price: US\$ 3,660.00 (Single User License / Electronic Delivery)

If you want to order Corporate License or Hard Copy, please, contact our Customer

Service:

info@marketpublishers.com

Payment

To pay by Credit Card (Visa, MasterCard, American Express, PayPal), please, click button on product page https://marketpublishers.com/r/GA7B44556065EN.html

To pay by Wire Transfer, please, fill in your contact details in the form below:

First name:	
Last name:	
Email:	
Company:	
Address:	
City:	
Zip code:	
Country:	
Tel:	
Fax:	
Your message:	
	**All fields are required
	Custumer signature

Please, note that by ordering from marketpublishers.com you are agreeing to our Terms & Conditions at https://marketpublishers.com/docs/terms.html

To place an order via fax simply print this form, fill in the information below and fax the completed form to +44 20 7900 3970