

Global Plastic Doors and Windows Market Growth 2024-2030

https://marketpublishers.com/r/G7B639B4FE7DEN.html

Date: February 2024

Pages: 98

Price: US\$ 3,660.00 (Single User License)

ID: G7B639B4FE7DEN

Abstracts

The report requires updating with new data and is sent in 48 hours after order is placed.

According to our LPI (LP Information) latest study, the global Plastic Doors and Windows market size was valued at US\$ million in 2023. With growing demand in downstream market, the Plastic Doors and Windows is forecast to a readjusted size of US\$ million by 2030 with a CAGR of % during review period.

The research report highlights the growth potential of the global Plastic Doors and Windows market. Plastic Doors and Windows are expected to show stable growth in the future market. However, product differentiation, reducing costs, and supply chain optimization remain crucial for the widespread adoption of Plastic Doors and Windows. Market players need to invest in research and development, forge strategic partnerships, and align their offerings with evolving consumer preferences to capitalize on the immense opportunities presented by the Plastic Doors and Windows market.

Key Features:

The report on Plastic Doors and Windows market reflects various aspects and provide valuable insights into the industry.

Market Size and Growth: The research report provide an overview of the current size and growth of the Plastic Doors and Windows market. It may include historical data, market segmentation by Type (e.g., PVC Doors and Windows, UPVC Doors and Windows), and regional breakdowns.

Market Drivers and Challenges: The report can identify and analyse the factors driving



the growth of the Plastic Doors and Windows market, such as government regulations, environmental concerns, technological advancements, and changing consumer preferences. It can also highlight the challenges faced by the industry, including infrastructure limitations, range anxiety, and high upfront costs.

Competitive Landscape: The research report provides analysis of the competitive landscape within the Plastic Doors and Windows market. It includes profiles of key players, their market share, strategies, and product offerings. The report can also highlight emerging players and their potential impact on the market.

Technological Developments: The research report can delve into the latest technological developments in the Plastic Doors and Windows industry. This include advancements in Plastic Doors and Windows technology, Plastic Doors and Windows new entrants, Plastic Doors and Windows new investment, and other innovations that are shaping the future of Plastic Doors and Windows.

Downstream Procumbent Preference: The report can shed light on customer procumbent behaviour and adoption trends in the Plastic Doors and Windows market. It includes factors influencing customer 'purchasing decisions, preferences for Plastic Doors and Windows product.

Government Policies and Incentives: The research report analyse the impact of government policies and incentives on the Plastic Doors and Windows market. This may include an assessment of regulatory frameworks, subsidies, tax incentives, and other measures aimed at promoting Plastic Doors and Windows market. The report also evaluates the effectiveness of these policies in driving market growth.

Environmental Impact and Sustainability: The research report assess the environmental impact and sustainability aspects of the Plastic Doors and Windows market.

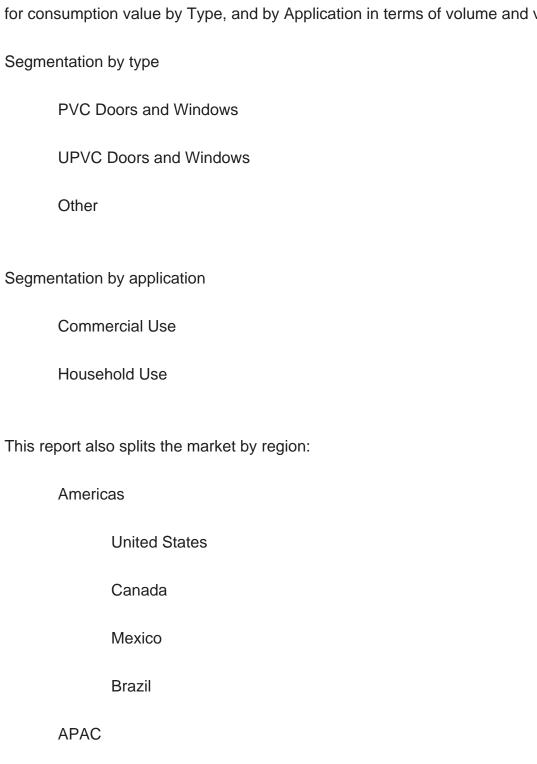
Market Forecasts and Future Outlook: Based on the analysis conducted, the research report provide market forecasts and outlook for the Plastic Doors and Windows industry. This includes projections of market size, growth rates, regional trends, and predictions on technological advancements and policy developments.

Recommendations and Opportunities: The report conclude with recommendations for industry stakeholders, policymakers, and investors. It highlights potential opportunities for market players to capitalize on emerging trends, overcome challenges, and contribute to the growth and development of the Plastic Doors and Windows market.



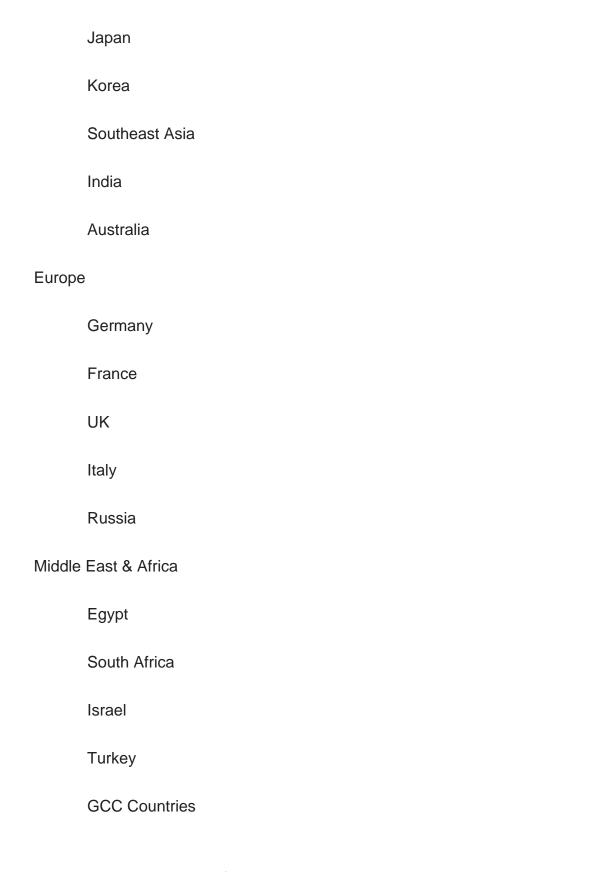
Market Segmentation:

Plastic Doors and Windows market is split by Type and by Application. For the period 2019-2030, the growth among segments provides accurate calculations and forecasts for consumption value by Type, and by Application in terms of volume and value.



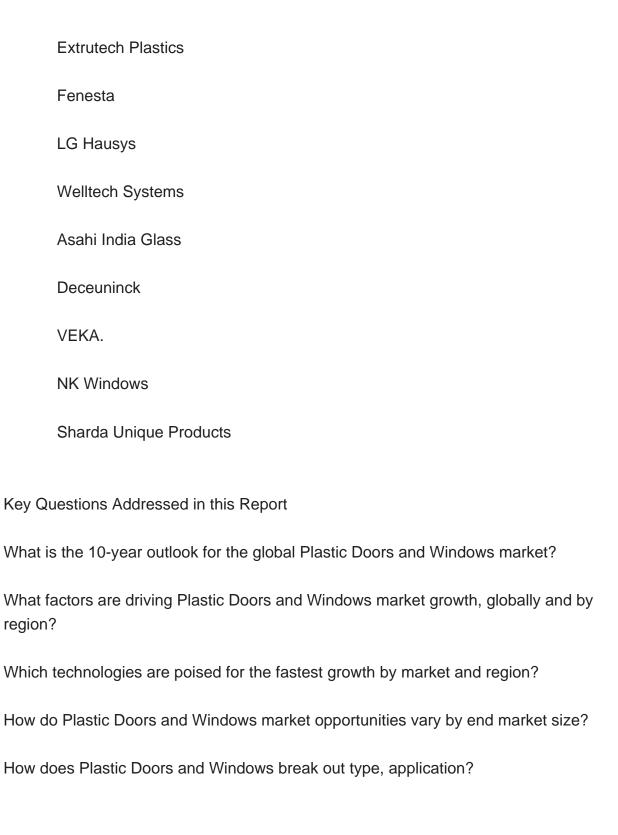
China





The below companies that are profiled have been selected based on inputs gathered from primary experts and analyzing the company's coverage, product portfolio, its market penetration.







Contents

1 SCOPE OF THE REPORT

- 1.1 Market Introduction
- 1.2 Years Considered
- 1.3 Research Objectives
- 1.4 Market Research Methodology
- 1.5 Research Process and Data Source
- 1.6 Economic Indicators
- 1.7 Currency Considered
- 1.8 Market Estimation Caveats

2 EXECUTIVE SUMMARY

- 2.1 World Market Overview
- 2.1.1 Global Plastic Doors and Windows Annual Sales 2019-2030
- 2.1.2 World Current & Future Analysis for Plastic Doors and Windows by Geographic Region, 2019, 2023 & 2030
- 2.1.3 World Current & Future Analysis for Plastic Doors and Windows by Country/Region, 2019, 2023 & 2030
- 2.2 Plastic Doors and Windows Segment by Type
 - 2.2.1 PVC Doors and Windows
 - 2.2.2 UPVC Doors and Windows
 - 2.2.3 Other
- 2.3 Plastic Doors and Windows Sales by Type
 - 2.3.1 Global Plastic Doors and Windows Sales Market Share by Type (2019-2024)
- 2.3.2 Global Plastic Doors and Windows Revenue and Market Share by Type (2019-2024)
- 2.3.3 Global Plastic Doors and Windows Sale Price by Type (2019-2024)
- 2.4 Plastic Doors and Windows Segment by Application
 - 2.4.1 Commercial Use
 - 2.4.2 Household Use
- 2.5 Plastic Doors and Windows Sales by Application
- 2.5.1 Global Plastic Doors and Windows Sale Market Share by Application (2019-2024)
- 2.5.2 Global Plastic Doors and Windows Revenue and Market Share by Application (2019-2024)
 - 2.5.3 Global Plastic Doors and Windows Sale Price by Application (2019-2024)



3 GLOBAL PLASTIC DOORS AND WINDOWS BY COMPANY

- 3.1 Global Plastic Doors and Windows Breakdown Data by Company
- 3.1.1 Global Plastic Doors and Windows Annual Sales by Company (2019-2024)
- 3.1.2 Global Plastic Doors and Windows Sales Market Share by Company (2019-2024)
- 3.2 Global Plastic Doors and Windows Annual Revenue by Company (2019-2024)
 - 3.2.1 Global Plastic Doors and Windows Revenue by Company (2019-2024)
- 3.2.2 Global Plastic Doors and Windows Revenue Market Share by Company (2019-2024)
- 3.3 Global Plastic Doors and Windows Sale Price by Company
- 3.4 Key Manufacturers Plastic Doors and Windows Producing Area Distribution, Sales Area, Product Type
 - 3.4.1 Key Manufacturers Plastic Doors and Windows Product Location Distribution
- 3.4.2 Players Plastic Doors and Windows Products Offered
- 3.5 Market Concentration Rate Analysis
 - 3.5.1 Competition Landscape Analysis
 - 3.5.2 Concentration Ratio (CR3, CR5 and CR10) & (2019-2024)
- 3.6 New Products and Potential Entrants
- 3.7 Mergers & Acquisitions, Expansion

4 WORLD HISTORIC REVIEW FOR PLASTIC DOORS AND WINDOWS BY GEOGRAPHIC REGION

- 4.1 World Historic Plastic Doors and Windows Market Size by Geographic Region (2019-2024)
- 4.1.1 Global Plastic Doors and Windows Annual Sales by Geographic Region (2019-2024)
- 4.1.2 Global Plastic Doors and Windows Annual Revenue by Geographic Region (2019-2024)
- 4.2 World Historic Plastic Doors and Windows Market Size by Country/Region (2019-2024)
- 4.2.1 Global Plastic Doors and Windows Annual Sales by Country/Region (2019-2024)
- 4.2.2 Global Plastic Doors and Windows Annual Revenue by Country/Region (2019-2024)
- 4.3 Americas Plastic Doors and Windows Sales Growth
- 4.4 APAC Plastic Doors and Windows Sales Growth
- 4.5 Europe Plastic Doors and Windows Sales Growth



4.6 Middle East & Africa Plastic Doors and Windows Sales Growth

5 AMERICAS

- 5.1 Americas Plastic Doors and Windows Sales by Country
- 5.1.1 Americas Plastic Doors and Windows Sales by Country (2019-2024)
- 5.1.2 Americas Plastic Doors and Windows Revenue by Country (2019-2024)
- 5.2 Americas Plastic Doors and Windows Sales by Type
- 5.3 Americas Plastic Doors and Windows Sales by Application
- 5.4 United States
- 5.5 Canada
- 5.6 Mexico
- 5.7 Brazil

6 APAC

- 6.1 APAC Plastic Doors and Windows Sales by Region
 - 6.1.1 APAC Plastic Doors and Windows Sales by Region (2019-2024)
 - 6.1.2 APAC Plastic Doors and Windows Revenue by Region (2019-2024)
- 6.2 APAC Plastic Doors and Windows Sales by Type
- 6.3 APAC Plastic Doors and Windows Sales by Application
- 6.4 China
- 6.5 Japan
- 6.6 South Korea
- 6.7 Southeast Asia
- 6.8 India
- 6.9 Australia
- 6.10 China Taiwan

7 EUROPE

- 7.1 Europe Plastic Doors and Windows by Country
 - 7.1.1 Europe Plastic Doors and Windows Sales by Country (2019-2024)
 - 7.1.2 Europe Plastic Doors and Windows Revenue by Country (2019-2024)
- 7.2 Europe Plastic Doors and Windows Sales by Type
- 7.3 Europe Plastic Doors and Windows Sales by Application
- 7.4 Germany
- 7.5 France
- 7.6 UK



- 7.7 Italy
- 7.8 Russia

8 MIDDLE EAST & AFRICA

- 8.1 Middle East & Africa Plastic Doors and Windows by Country
 - 8.1.1 Middle East & Africa Plastic Doors and Windows Sales by Country (2019-2024)
- 8.1.2 Middle East & Africa Plastic Doors and Windows Revenue by Country (2019-2024)
- 8.2 Middle East & Africa Plastic Doors and Windows Sales by Type
- 8.3 Middle East & Africa Plastic Doors and Windows Sales by Application
- 8.4 Egypt
- 8.5 South Africa
- 8.6 Israel
- 8.7 Turkey
- 8.8 GCC Countries

9 MARKET DRIVERS, CHALLENGES AND TRENDS

- 9.1 Market Drivers & Growth Opportunities
- 9.2 Market Challenges & Risks
- 9.3 Industry Trends

10 MANUFACTURING COST STRUCTURE ANALYSIS

- 10.1 Raw Material and Suppliers
- 10.2 Manufacturing Cost Structure Analysis of Plastic Doors and Windows
- 10.3 Manufacturing Process Analysis of Plastic Doors and Windows
- 10.4 Industry Chain Structure of Plastic Doors and Windows

11 MARKETING, DISTRIBUTORS AND CUSTOMER

- 11.1 Sales Channel
 - 11.1.1 Direct Channels
 - 11.1.2 Indirect Channels
- 11.2 Plastic Doors and Windows Distributors
- 11.3 Plastic Doors and Windows Customer

12 WORLD FORECAST REVIEW FOR PLASTIC DOORS AND WINDOWS BY



GEOGRAPHIC REGION

- 12.1 Global Plastic Doors and Windows Market Size Forecast by Region
 - 12.1.1 Global Plastic Doors and Windows Forecast by Region (2025-2030)
- 12.1.2 Global Plastic Doors and Windows Annual Revenue Forecast by Region (2025-2030)
- 12.2 Americas Forecast by Country
- 12.3 APAC Forecast by Region
- 12.4 Europe Forecast by Country
- 12.5 Middle East & Africa Forecast by Country
- 12.6 Global Plastic Doors and Windows Forecast by Type
- 12.7 Global Plastic Doors and Windows Forecast by Application

13 KEY PLAYERS ANALYSIS

- 13.1 Extrutech Plastics
 - 13.1.1 Extrutech Plastics Company Information
- 13.1.2 Extrutech Plastics Plastic Doors and Windows Product Portfolios and Specifications
- 13.1.3 Extrutech Plastics Plastic Doors and Windows Sales, Revenue, Price and Gross Margin (2019-2024)
 - 13.1.4 Extrutech Plastics Main Business Overview
 - 13.1.5 Extrutech Plastics Latest Developments
- 13.2 Fenesta
- 13.2.1 Fenesta Company Information
- 13.2.2 Fenesta Plastic Doors and Windows Product Portfolios and Specifications
- 13.2.3 Fenesta Plastic Doors and Windows Sales, Revenue, Price and Gross Margin (2019-2024)
 - 13.2.4 Fenesta Main Business Overview
 - 13.2.5 Fenesta Latest Developments
- 13.3 LG Hausys
 - 13.3.1 LG Hausys Company Information
 - 13.3.2 LG Hausys Plastic Doors and Windows Product Portfolios and Specifications
- 13.3.3 LG Hausys Plastic Doors and Windows Sales, Revenue, Price and Gross
- Margin (2019-2024)
 - 13.3.4 LG Hausys Main Business Overview
 - 13.3.5 LG Hausys Latest Developments
- 13.4 Welltech Systems
 - 13.4.1 Welltech Systems Company Information



- 13.4.2 Welltech Systems Plastic Doors and Windows Product Portfolios and Specifications
- 13.4.3 Welltech Systems Plastic Doors and Windows Sales, Revenue, Price and Gross Margin (2019-2024)
 - 13.4.4 Welltech Systems Main Business Overview
 - 13.4.5 Welltech Systems Latest Developments
- 13.5 Asahi India Glass
 - 13.5.1 Asahi India Glass Company Information
- 13.5.2 Asahi India Glass Plastic Doors and Windows Product Portfolios and Specifications
- 13.5.3 Asahi India Glass Plastic Doors and Windows Sales, Revenue, Price and Gross Margin (2019-2024)
 - 13.5.4 Asahi India Glass Main Business Overview
 - 13.5.5 Asahi India Glass Latest Developments
- 13.6 Deceuninck
 - 13.6.1 Deceuninck Company Information
 - 13.6.2 Deceuninck Plastic Doors and Windows Product Portfolios and Specifications
- 13.6.3 Deceuninck Plastic Doors and Windows Sales, Revenue, Price and Gross Margin (2019-2024)
 - 13.6.4 Deceuninck Main Business Overview
 - 13.6.5 Deceuninck Latest Developments
- 13.7 VEKA.
 - 13.7.1 VEKA. Company Information
 - 13.7.2 VEKA. Plastic Doors and Windows Product Portfolios and Specifications
- 13.7.3 VEKA. Plastic Doors and Windows Sales, Revenue, Price and Gross Margin (2019-2024)
 - 13.7.4 VEKA. Main Business Overview
 - 13.7.5 VEKA. Latest Developments
- 13.8 NK Windows
 - 13.8.1 NK Windows Company Information
 - 13.8.2 NK Windows Plastic Doors and Windows Product Portfolios and Specifications
- 13.8.3 NK Windows Plastic Doors and Windows Sales, Revenue, Price and Gross Margin (2019-2024)
 - 13.8.4 NK Windows Main Business Overview
 - 13.8.5 NK Windows Latest Developments
- 13.9 Sharda Unique Products
 - 13.9.1 Sharda Unique Products Company Information
- 13.9.2 Sharda Unique Products Plastic Doors and Windows Product Portfolios and Specifications



- 13.9.3 Sharda Unique Products Plastic Doors and Windows Sales, Revenue, Price and Gross Margin (2019-2024)
 - 13.9.4 Sharda Unique Products Main Business Overview
 - 13.9.5 Sharda Unique Products Latest Developments

14 RESEARCH FINDINGS AND CONCLUSION



List Of Tables

LIST OF TABLES

- Table 1. Plastic Doors and Windows Annual Sales CAGR by Geographic Region (2019, 2023 & 2030) & (\$ millions)
- Table 2. Plastic Doors and Windows Annual Sales CAGR by Country/Region (2019, 2023 & 2030) & (\$ millions)
- Table 3. Major Players of PVC Doors and Windows
- Table 4. Major Players of UPVC Doors and Windows
- Table 5. Major Players of Other
- Table 6. Global Plastic Doors and Windows Sales by Type (2019-2024) & (K Units)
- Table 7. Global Plastic Doors and Windows Sales Market Share by Type (2019-2024)
- Table 8. Global Plastic Doors and Windows Revenue by Type (2019-2024) & (\$ million)
- Table 9. Global Plastic Doors and Windows Revenue Market Share by Type (2019-2024)
- Table 10. Global Plastic Doors and Windows Sale Price by Type (2019-2024) & (US\$/Unit)
- Table 11. Global Plastic Doors and Windows Sales by Application (2019-2024) & (K Units)
- Table 12. Global Plastic Doors and Windows Sales Market Share by Application (2019-2024)
- Table 13. Global Plastic Doors and Windows Revenue by Application (2019-2024)
- Table 14. Global Plastic Doors and Windows Revenue Market Share by Application (2019-2024)
- Table 15. Global Plastic Doors and Windows Sale Price by Application (2019-2024) & (US\$/Unit)
- Table 16. Global Plastic Doors and Windows Sales by Company (2019-2024) & (K Units)
- Table 17. Global Plastic Doors and Windows Sales Market Share by Company (2019-2024)
- Table 18. Global Plastic Doors and Windows Revenue by Company (2019-2024) (\$ Millions)
- Table 19. Global Plastic Doors and Windows Revenue Market Share by Company (2019-2024)
- Table 20. Global Plastic Doors and Windows Sale Price by Company (2019-2024) & (US\$/Unit)
- Table 21. Key Manufacturers Plastic Doors and Windows Producing Area Distribution and Sales Area



- Table 22. Players Plastic Doors and Windows Products Offered
- Table 23. Plastic Doors and Windows Concentration Ratio (CR3, CR5 and CR10) & (2019-2024)
- Table 24. New Products and Potential Entrants
- Table 25. Mergers & Acquisitions, Expansion
- Table 26. Global Plastic Doors and Windows Sales by Geographic Region (2019-2024) & (K Units)
- Table 27. Global Plastic Doors and Windows Sales Market Share Geographic Region (2019-2024)
- Table 28. Global Plastic Doors and Windows Revenue by Geographic Region (2019-2024) & (\$ millions)
- Table 29. Global Plastic Doors and Windows Revenue Market Share by Geographic Region (2019-2024)
- Table 30. Global Plastic Doors and Windows Sales by Country/Region (2019-2024) & (K Units)
- Table 31. Global Plastic Doors and Windows Sales Market Share by Country/Region (2019-2024)
- Table 32. Global Plastic Doors and Windows Revenue by Country/Region (2019-2024) & (\$ millions)
- Table 33. Global Plastic Doors and Windows Revenue Market Share by Country/Region (2019-2024)
- Table 34. Americas Plastic Doors and Windows Sales by Country (2019-2024) & (K Units)
- Table 35. Americas Plastic Doors and Windows Sales Market Share by Country (2019-2024)
- Table 36. Americas Plastic Doors and Windows Revenue by Country (2019-2024) & (\$ Millions)
- Table 37. Americas Plastic Doors and Windows Revenue Market Share by Country (2019-2024)
- Table 38. Americas Plastic Doors and Windows Sales by Type (2019-2024) & (K Units)
- Table 39. Americas Plastic Doors and Windows Sales by Application (2019-2024) & (K Units)
- Table 40. APAC Plastic Doors and Windows Sales by Region (2019-2024) & (K Units)
- Table 41. APAC Plastic Doors and Windows Sales Market Share by Region (2019-2024)
- Table 42. APAC Plastic Doors and Windows Revenue by Region (2019-2024) & (\$ Millions)
- Table 43. APAC Plastic Doors and Windows Revenue Market Share by Region (2019-2024)



- Table 44. APAC Plastic Doors and Windows Sales by Type (2019-2024) & (K Units)
- Table 45. APAC Plastic Doors and Windows Sales by Application (2019-2024) & (K Units)
- Table 46. Europe Plastic Doors and Windows Sales by Country (2019-2024) & (K Units)
- Table 47. Europe Plastic Doors and Windows Sales Market Share by Country (2019-2024)
- Table 48. Europe Plastic Doors and Windows Revenue by Country (2019-2024) & (\$ Millions)
- Table 49. Europe Plastic Doors and Windows Revenue Market Share by Country (2019-2024)
- Table 50. Europe Plastic Doors and Windows Sales by Type (2019-2024) & (K Units)
- Table 51. Europe Plastic Doors and Windows Sales by Application (2019-2024) & (K Units)
- Table 52. Middle East & Africa Plastic Doors and Windows Sales by Country (2019-2024) & (K Units)
- Table 53. Middle East & Africa Plastic Doors and Windows Sales Market Share by Country (2019-2024)
- Table 54. Middle East & Africa Plastic Doors and Windows Revenue by Country (2019-2024) & (\$ Millions)
- Table 55. Middle East & Africa Plastic Doors and Windows Revenue Market Share by Country (2019-2024)
- Table 56. Middle East & Africa Plastic Doors and Windows Sales by Type (2019-2024) & (K Units)
- Table 57. Middle East & Africa Plastic Doors and Windows Sales by Application (2019-2024) & (K Units)
- Table 58. Key Market Drivers & Growth Opportunities of Plastic Doors and Windows
- Table 59. Key Market Challenges & Risks of Plastic Doors and Windows
- Table 60. Key Industry Trends of Plastic Doors and Windows
- Table 61. Plastic Doors and Windows Raw Material
- Table 62. Key Suppliers of Raw Materials
- Table 63. Plastic Doors and Windows Distributors List
- Table 64. Plastic Doors and Windows Customer List
- Table 65. Global Plastic Doors and Windows Sales Forecast by Region (2025-2030) & (K Units)
- Table 66. Global Plastic Doors and Windows Revenue Forecast by Region (2025-2030) & (\$ millions)
- Table 67. Americas Plastic Doors and Windows Sales Forecast by Country (2025-2030) & (K Units)
- Table 68. Americas Plastic Doors and Windows Revenue Forecast by Country



(2025-2030) & (\$ millions)

Table 69. APAC Plastic Doors and Windows Sales Forecast by Region (2025-2030) & (K Units)

Table 70. APAC Plastic Doors and Windows Revenue Forecast by Region (2025-2030) & (\$ millions)

Table 71. Europe Plastic Doors and Windows Sales Forecast by Country (2025-2030) & (K Units)

Table 72. Europe Plastic Doors and Windows Revenue Forecast by Country (2025-2030) & (\$ millions)

Table 73. Middle East & Africa Plastic Doors and Windows Sales Forecast by Country (2025-2030) & (K Units)

Table 74. Middle East & Africa Plastic Doors and Windows Revenue Forecast by Country (2025-2030) & (\$ millions)

Table 75. Global Plastic Doors and Windows Sales Forecast by Type (2025-2030) & (K Units)

Table 76. Global Plastic Doors and Windows Revenue Forecast by Type (2025-2030) & (\$ Millions)

Table 77. Global Plastic Doors and Windows Sales Forecast by Application (2025-2030) & (K Units)

Table 78. Global Plastic Doors and Windows Revenue Forecast by Application (2025-2030) & (\$ Millions)

Table 79. Extrutech Plastics Basic Information, Plastic Doors and Windows Manufacturing Base, Sales Area and Its Competitors

Table 80. Extrutech Plastics Plastic Doors and Windows Product Portfolios and Specifications

Table 81. Extrutech Plastics Plastic Doors and Windows Sales (K Units), Revenue (\$ Million), Price (US\$/Unit) and Gross Margin (2019-2024)

Table 82. Extrutech Plastics Main Business

Table 83. Extrutech Plastics Latest Developments

Table 84. Fenesta Basic Information, Plastic Doors and Windows Manufacturing Base, Sales Area and Its Competitors

Table 85. Fenesta Plastic Doors and Windows Product Portfolios and Specifications

Table 86. Fenesta Plastic Doors and Windows Sales (K Units), Revenue (\$ Million),

Price (US\$/Unit) and Gross Margin (2019-2024)

Table 87. Fenesta Main Business

Table 88. Fenesta Latest Developments

Table 89. LG Hausys Basic Information, Plastic Doors and Windows Manufacturing Base, Sales Area and Its Competitors

Table 90. LG Hausys Plastic Doors and Windows Product Portfolios and Specifications



Table 91. LG Hausys Plastic Doors and Windows Sales (K Units), Revenue (\$ Million),

Price (US\$/Unit) and Gross Margin (2019-2024)

Table 92. LG Hausys Main Business

Table 93. LG Hausys Latest Developments

Table 94. Welltech Systems Basic Information, Plastic Doors and Windows

Manufacturing Base, Sales Area and Its Competitors

Table 95. Welltech Systems Plastic Doors and Windows Product Portfolios and

Specifications

Table 96. Welltech Systems Plastic Doors and Windows Sales (K Units), Revenue (\$

Million), Price (US\$/Unit) and Gross Margin (2019-2024)

Table 97. Welltech Systems Main Business

Table 98. Welltech Systems Latest Developments

Table 99. Asahi India Glass Basic Information, Plastic Doors and Windows

Manufacturing Base, Sales Area and Its Competitors

Table 100. Asahi India Glass Plastic Doors and Windows Product Portfolios and

Specifications

Table 101. Asahi India Glass Plastic Doors and Windows Sales (K Units), Revenue (\$

Million), Price (US\$/Unit) and Gross Margin (2019-2024)

Table 102. Asahi India Glass Main Business

Table 103. Asahi India Glass Latest Developments

Table 104. Deceuninck Basic Information, Plastic Doors and Windows Manufacturing

Base, Sales Area and Its Competitors

Table 105. Deceuninck Plastic Doors and Windows Product Portfolios and

Specifications

Table 106. Deceuninck Plastic Doors and Windows Sales (K Units), Revenue (\$

Million), Price (US\$/Unit) and Gross Margin (2019-2024)

Table 107. Deceuninck Main Business

Table 108. Deceuninck Latest Developments

Table 109. VEKA. Basic Information, Plastic Doors and Windows Manufacturing Base,

Sales Area and Its Competitors

Table 110. VEKA. Plastic Doors and Windows Product Portfolios and Specifications

Table 111. VEKA. Plastic Doors and Windows Sales (K Units), Revenue (\$ Million),

Price (US\$/Unit) and Gross Margin (2019-2024)

Table 112. VEKA. Main Business

Table 113. VEKA. Latest Developments

Table 114. NK Windows Basic Information, Plastic Doors and Windows Manufacturing

Base, Sales Area and Its Competitors

Table 115. NK Windows Plastic Doors and Windows Product Portfolios and

Specifications



Table 116. NK Windows Plastic Doors and Windows Sales (K Units), Revenue (\$ Million), Price (US\$/Unit) and Gross Margin (2019-2024)

Table 117. NK Windows Main Business

Table 118. NK Windows Latest Developments

Table 119. Sharda Unique Products Basic Information, Plastic Doors and Windows Manufacturing Base, Sales Area and Its Competitors

Table 120. Sharda Unique Products Plastic Doors and Windows Product Portfolios and Specifications

Table 121. Sharda Unique Products Plastic Doors and Windows Sales (K Units),

Revenue (\$ Million), Price (US\$/Unit) and Gross Margin (2019-2024)

Table 122. Sharda Unique Products Main Business

Table 123. Sharda Unique Products Latest Developments



List Of Figures

LIST OF FIGURES

- Figure 1. Picture of Plastic Doors and Windows
- Figure 2. Plastic Doors and Windows Report Years Considered
- Figure 3. Research Objectives
- Figure 4. Research Methodology
- Figure 5. Research Process and Data Source
- Figure 6. Global Plastic Doors and Windows Sales Growth Rate 2019-2030 (K Units)
- Figure 7. Global Plastic Doors and Windows Revenue Growth Rate 2019-2030 (\$
- Millions)
- Figure 8. Plastic Doors and Windows Sales by Region (2019, 2023 & 2030) & (\$ Millions)
- Figure 9. Product Picture of PVC Doors and Windows
- Figure 10. Product Picture of UPVC Doors and Windows
- Figure 11. Product Picture of Other
- Figure 12. Global Plastic Doors and Windows Sales Market Share by Type in 2023
- Figure 13. Global Plastic Doors and Windows Revenue Market Share by Type (2019-2024)
- Figure 14. Plastic Doors and Windows Consumed in Commercial Use
- Figure 15. Global Plastic Doors and Windows Market: Commercial Use (2019-2024) & (K Units)
- Figure 16. Plastic Doors and Windows Consumed in Household Use
- Figure 17. Global Plastic Doors and Windows Market: Household Use (2019-2024) & (K Units)
- Figure 18. Global Plastic Doors and Windows Sales Market Share by Application (2023)
- Figure 19. Global Plastic Doors and Windows Revenue Market Share by Application in 2023
- Figure 20. Plastic Doors and Windows Sales Market by Company in 2023 (K Units)
- Figure 21. Global Plastic Doors and Windows Sales Market Share by Company in 2023
- Figure 22. Plastic Doors and Windows Revenue Market by Company in 2023 (\$ Million)
- Figure 23. Global Plastic Doors and Windows Revenue Market Share by Company in 2023
- Figure 24. Global Plastic Doors and Windows Sales Market Share by Geographic Region (2019-2024)
- Figure 25. Global Plastic Doors and Windows Revenue Market Share by Geographic Region in 2023
- Figure 26. Americas Plastic Doors and Windows Sales 2019-2024 (K Units)



- Figure 27. Americas Plastic Doors and Windows Revenue 2019-2024 (\$ Millions)
- Figure 28. APAC Plastic Doors and Windows Sales 2019-2024 (K Units)
- Figure 29. APAC Plastic Doors and Windows Revenue 2019-2024 (\$ Millions)
- Figure 30. Europe Plastic Doors and Windows Sales 2019-2024 (K Units)
- Figure 31. Europe Plastic Doors and Windows Revenue 2019-2024 (\$ Millions)
- Figure 32. Middle East & Africa Plastic Doors and Windows Sales 2019-2024 (K Units)
- Figure 33. Middle East & Africa Plastic Doors and Windows Revenue 2019-2024 (\$ Millions)
- Figure 34. Americas Plastic Doors and Windows Sales Market Share by Country in 2023
- Figure 35. Americas Plastic Doors and Windows Revenue Market Share by Country in 2023
- Figure 36. Americas Plastic Doors and Windows Sales Market Share by Type (2019-2024)
- Figure 37. Americas Plastic Doors and Windows Sales Market Share by Application (2019-2024)
- Figure 38. United States Plastic Doors and Windows Revenue Growth 2019-2024 (\$ Millions)
- Figure 39. Canada Plastic Doors and Windows Revenue Growth 2019-2024 (\$ Millions)
- Figure 40. Mexico Plastic Doors and Windows Revenue Growth 2019-2024 (\$ Millions)
- Figure 41. Brazil Plastic Doors and Windows Revenue Growth 2019-2024 (\$ Millions)
- Figure 42. APAC Plastic Doors and Windows Sales Market Share by Region in 2023
- Figure 43. APAC Plastic Doors and Windows Revenue Market Share by Regions in 2023
- Figure 44. APAC Plastic Doors and Windows Sales Market Share by Type (2019-2024)
- Figure 45. APAC Plastic Doors and Windows Sales Market Share by Application (2019-2024)
- Figure 46. China Plastic Doors and Windows Revenue Growth 2019-2024 (\$ Millions)
- Figure 47. Japan Plastic Doors and Windows Revenue Growth 2019-2024 (\$ Millions)
- Figure 48. South Korea Plastic Doors and Windows Revenue Growth 2019-2024 (\$ Millions)
- Figure 49. Southeast Asia Plastic Doors and Windows Revenue Growth 2019-2024 (\$ Millions)
- Figure 50. India Plastic Doors and Windows Revenue Growth 2019-2024 (\$ Millions)
- Figure 51. Australia Plastic Doors and Windows Revenue Growth 2019-2024 (\$ Millions)
- Figure 52. China Taiwan Plastic Doors and Windows Revenue Growth 2019-2024 (\$ Millions)
- Figure 53. Europe Plastic Doors and Windows Sales Market Share by Country in 2023



- Figure 54. Europe Plastic Doors and Windows Revenue Market Share by Country in 2023
- Figure 55. Europe Plastic Doors and Windows Sales Market Share by Type (2019-2024)
- Figure 56. Europe Plastic Doors and Windows Sales Market Share by Application (2019-2024)
- Figure 57. Germany Plastic Doors and Windows Revenue Growth 2019-2024 (\$ Millions)
- Figure 58. France Plastic Doors and Windows Revenue Growth 2019-2024 (\$ Millions)
- Figure 59. UK Plastic Doors and Windows Revenue Growth 2019-2024 (\$ Millions)
- Figure 60. Italy Plastic Doors and Windows Revenue Growth 2019-2024 (\$ Millions)
- Figure 61. Russia Plastic Doors and Windows Revenue Growth 2019-2024 (\$ Millions)
- Figure 62. Middle East & Africa Plastic Doors and Windows Sales Market Share by Country in 2023
- Figure 63. Middle East & Africa Plastic Doors and Windows Revenue Market Share by Country in 2023
- Figure 64. Middle East & Africa Plastic Doors and Windows Sales Market Share by Type (2019-2024)
- Figure 65. Middle East & Africa Plastic Doors and Windows Sales Market Share by Application (2019-2024)
- Figure 66. Egypt Plastic Doors and Windows Revenue Growth 2019-2024 (\$ Millions)
- Figure 67. South Africa Plastic Doors and Windows Revenue Growth 2019-2024 (\$ Millions)
- Figure 68. Israel Plastic Doors and Windows Revenue Growth 2019-2024 (\$ Millions)
- Figure 69. Turkey Plastic Doors and Windows Revenue Growth 2019-2024 (\$ Millions)
- Figure 70. GCC Country Plastic Doors and Windows Revenue Growth 2019-2024 (\$ Millions)
- Figure 71. Manufacturing Cost Structure Analysis of Plastic Doors and Windows in 2023
- Figure 72. Manufacturing Process Analysis of Plastic Doors and Windows
- Figure 73. Industry Chain Structure of Plastic Doors and Windows
- Figure 74. Channels of Distribution
- Figure 75. Global Plastic Doors and Windows Sales Market Forecast by Region (2025-2030)
- Figure 76. Global Plastic Doors and Windows Revenue Market Share Forecast by Region (2025-2030)
- Figure 77. Global Plastic Doors and Windows Sales Market Share Forecast by Type (2025-2030)
- Figure 78. Global Plastic Doors and Windows Revenue Market Share Forecast by Type (2025-2030)



Figure 79. Global Plastic Doors and Windows Sales Market Share Forecast by Application (2025-2030)

Figure 80. Global Plastic Doors and Windows Revenue Market Share Forecast by Application (2025-2030)



I would like to order

Product name: Global Plastic Doors and Windows Market Growth 2024-2030

Product link: https://marketpublishers.com/r/G7B639B4FE7DEN.html

Price: US\$ 3,660.00 (Single User License / Electronic Delivery)

If you want to order Corporate License or Hard Copy, please, contact our Customer

Service:

info@marketpublishers.com

Payment

To pay by Credit Card (Visa, MasterCard, American Express, PayPal), please, click button on product page https://marketpublishers.com/r/G7B639B4FE7DEN.html

To pay by Wire Transfer, please, fill in your contact details in the form below:

First name:	
Last name:	
Email:	
Company:	
Address:	
City:	
Zip code:	
Country:	
Tel:	
Fax:	
Your message:	
	**All fields are required
	Custumer signature

Please, note that by ordering from marketpublishers.com you are agreeing to our Terms & Conditions at https://marketpublishers.com/docs/terms.html

To place an order via fax simply print this form, fill in the information below and fax the completed form to +44 20 7900 3970