

Global Plant Extract Oil-In-Water Emulsifier for Cosmetics Market Growth 2023-2029

https://marketpublishers.com/r/GC5A649FC2F8EN.html

Date: January 2023

Pages: 123

Price: US\$ 3,660.00 (Single User License)

ID: GC5A649FC2F8EN

Abstracts

Oil-in-water emulsifier is an emulsification system in which oil is dispersed in water, oil is the internal phase, and water is the continuous external phase. The emulsifier made of plant extracts has the advantages of natural green and non-irritating

LPI (LP Information)' newest research report, the "Plant Extract Oil-In-Water Emulsifier for Cosmetics Industry Forecast" looks at past sales and reviews total world Plant Extract Oil-In-Water Emulsifier for Cosmetics sales in 2022, providing a comprehensive analysis by region and market sector of projected Plant Extract Oil-In-Water Emulsifier for Cosmetics sales for 2023 through 2029. With Plant Extract Oil-In-Water Emulsifier for Cosmetics sales broken down by region, market sector and sub-sector, this report provides a detailed analysis in US\$ millions of the world Plant Extract Oil-In-Water Emulsifier for Cosmetics industry.

This Insight Report provides a comprehensive analysis of the global Plant Extract Oil-In-Water Emulsifier for Cosmetics landscape and highlights key trends related to product segmentation, company formation, revenue, and market share, latest development, and M&A activity. This report also analyzes the strategies of leading global companies with a focus on Plant Extract Oil-In-Water Emulsifier for Cosmetics portfolios and capabilities, market entry strategies, market positions, and geographic footprints, to better understand these firms' unique position in an accelerating global Plant Extract Oil-In-Water Emulsifier for Cosmetics market.

This Insight Report evaluates the key market trends, drivers, and affecting factors shaping the global outlook for Plant Extract Oil-In-Water Emulsifier for Cosmetics and breaks down the forecast by type, by application, geography, and market size to highlight emerging pockets of opportunity. With a transparent methodology based on



hundreds of bottom-up qualitative and quantitative market inputs, this study forecast offers a highly nuanced view of the current state and future trajectory in the global Plant Extract Oil-In-Water Emulsifier for Cosmetics.

The global Plant Extract Oil-In-Water Emulsifier for Cosmetics market size is projected to grow from US\$ million in 2022 to US\$ million in 2029; it is expected to grow at a CAGR of % from 2023 to 2029.

United States market for Plant Extract Oil-In-Water Emulsifier for Cosmetics is estimated to increase from US\$ million in 2022 to US\$ million by 2029, at a CAGR of % from 2023 through 2029.

China market for Plant Extract Oil-In-Water Emulsifier for Cosmetics is estimated to increase from US\$ million in 2022 to US\$ million by 2029, at a CAGR of % from 2023 through 2029.

Europe market for Plant Extract Oil-In-Water Emulsifier for Cosmetics is estimated to increase from US\$ million in 2022 to US\$ million by 2029, at a CAGR of % from 2023 through 2029.

Global key Plant Extract Oil-In-Water Emulsifier for Cosmetics players cover Clariant, Evonik, Industrial Quimica Lasem S.A.U, AAK, ABITEC Corporation, AE Chemie, Akott, Alchemy Ingredients and Alzo International, etc. In terms of revenue, the global two largest companies occupied for a share nearly % in 2022.

This report presents a comprehensive overview, market shares, and growth opportunities of Plant Extract Oil-In-Water Emulsifier for Cosmetics market by product type, application, key manufacturers and key regions and countries.

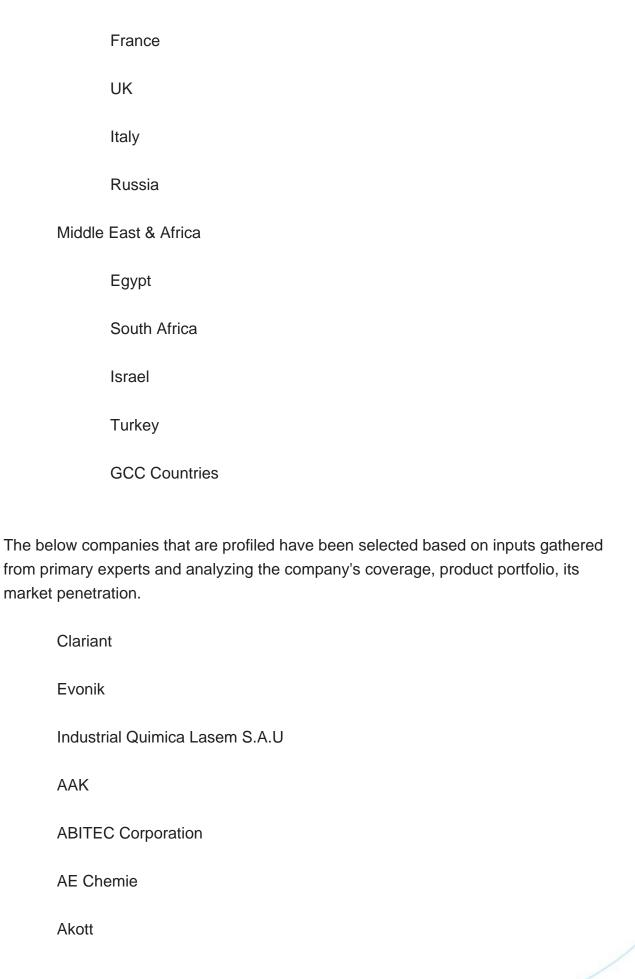
Marke	t Segmentation:			
Segmentation by type				
	Anionic			
	Non-Ionic			

Other

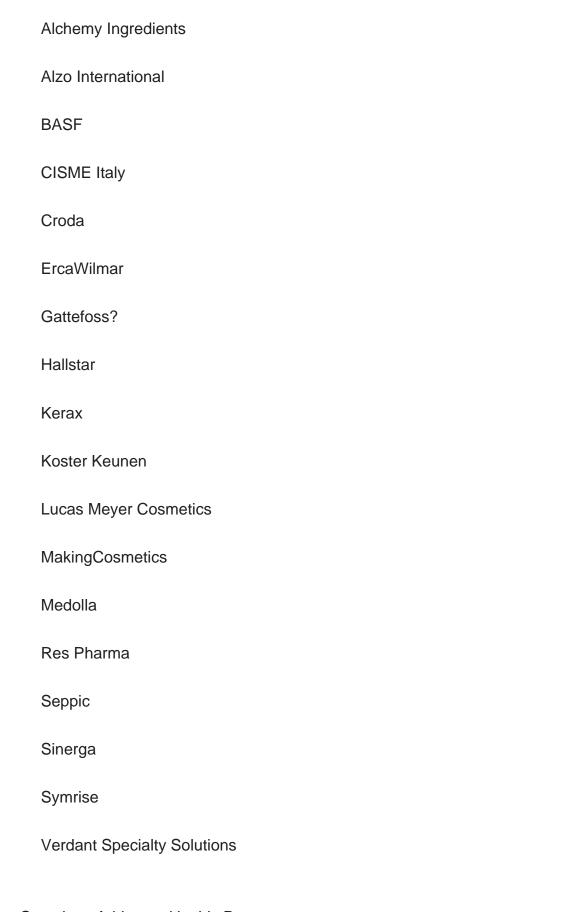


Segmentation by application				
Cosmo	Cosmetic			
Perso	Personal Care Products			
Other	Other			
This report also splits the market by region:				
Americ	Americas			
	United States			
	Canada			
	Mexico			
	Brazil			
APAC				
	China			
	Japan			
	Korea			
	Southeast Asia			
	India			
	Australia			
Europe				
	Germany			









Key Questions Addressed in this Report



What is the 10-year outlook for the global Plant Extract Oil-In-Water Emulsifier for Cosmetics market?

What factors are driving Plant Extract Oil-In-Water Emulsifier for Cosmetics market growth, globally and by region?

Which technologies are poised for the fastest growth by market and region?

How do Plant Extract Oil-In-Water Emulsifier for Cosmetics market opportunities vary by end market size?

How does Plant Extract Oil-In-Water Emulsifier for Cosmetics break out type, application?

What are the influences of COVID-19 and Russia-Ukraine war?



Contents

1 SCOPE OF THE REPORT

- 1.1 Market Introduction
- 1.2 Years Considered
- 1.3 Research Objectives
- 1.4 Market Research Methodology
- 1.5 Research Process and Data Source
- 1.6 Economic Indicators
- 1.7 Currency Considered
- 1.8 Market Estimation Caveats

2 EXECUTIVE SUMMARY

- 2.1 World Market Overview
- 2.1.1 Global Plant Extract Oil-In-Water Emulsifier for Cosmetics Annual Sales 2018-2029
- 2.1.2 World Current & Future Analysis for Plant Extract Oil-In-Water Emulsifier for Cosmetics by Geographic Region, 2018, 2022 & 2029
- 2.1.3 World Current & Future Analysis for Plant Extract Oil-In-Water Emulsifier for Cosmetics by Country/Region, 2018, 2022 & 2029
- 2.2 Plant Extract Oil-In-Water Emulsifier for Cosmetics Segment by Type
 - 2.2.1 Anionic
 - 2.2.2 Non-Ionic
 - 2.2.3 Other
- 2.3 Plant Extract Oil-In-Water Emulsifier for Cosmetics Sales by Type
- 2.3.1 Global Plant Extract Oil-In-Water Emulsifier for Cosmetics Sales Market Share by Type (2018-2023)
- 2.3.2 Global Plant Extract Oil-In-Water Emulsifier for Cosmetics Revenue and Market Share by Type (2018-2023)
- 2.3.3 Global Plant Extract Oil-In-Water Emulsifier for Cosmetics Sale Price by Type (2018-2023)
- 2.4 Plant Extract Oil-In-Water Emulsifier for Cosmetics Segment by Application
 - 2.4.1 Cosmetic
 - 2.4.2 Personal Care Products
 - 2.4.3 Other
- 2.5 Plant Extract Oil-In-Water Emulsifier for Cosmetics Sales by Application
 - 2.5.1 Global Plant Extract Oil-In-Water Emulsifier for Cosmetics Sale Market Share by



Application (2018-2023)

- 2.5.2 Global Plant Extract Oil-In-Water Emulsifier for Cosmetics Revenue and Market Share by Application (2018-2023)
- 2.5.3 Global Plant Extract Oil-In-Water Emulsifier for Cosmetics Sale Price by Application (2018-2023)

3 GLOBAL PLANT EXTRACT OIL-IN-WATER EMULSIFIER FOR COSMETICS BY COMPANY

- 3.1 Global Plant Extract Oil-In-Water Emulsifier for Cosmetics Breakdown Data by Company
- 3.1.1 Global Plant Extract Oil-In-Water Emulsifier for Cosmetics Annual Sales by Company (2018-2023)
- 3.1.2 Global Plant Extract Oil-In-Water Emulsifier for Cosmetics Sales Market Share by Company (2018-2023)
- 3.2 Global Plant Extract Oil-In-Water Emulsifier for Cosmetics Annual Revenue by Company (2018-2023)
- 3.2.1 Global Plant Extract Oil-In-Water Emulsifier for Cosmetics Revenue by Company (2018-2023)
- 3.2.2 Global Plant Extract Oil-In-Water Emulsifier for Cosmetics Revenue Market Share by Company (2018-2023)
- 3.3 Global Plant Extract Oil-In-Water Emulsifier for Cosmetics Sale Price by Company
- 3.4 Key Manufacturers Plant Extract Oil-In-Water Emulsifier for Cosmetics Producing Area Distribution, Sales Area, Product Type
- 3.4.1 Key Manufacturers Plant Extract Oil-In-Water Emulsifier for Cosmetics Product Location Distribution
- 3.4.2 Players Plant Extract Oil-In-Water Emulsifier for Cosmetics Products Offered
- 3.5 Market Concentration Rate Analysis
 - 3.5.1 Competition Landscape Analysis
 - 3.5.2 Concentration Ratio (CR3, CR5 and CR10) & (2018-2023)
- 3.6 New Products and Potential Entrants
- 3.7 Mergers & Acquisitions, Expansion

4 WORLD HISTORIC REVIEW FOR PLANT EXTRACT OIL-IN-WATER EMULSIFIER FOR COSMETICS BY GEOGRAPHIC REGION

- 4.1 World Historic Plant Extract Oil-In-Water Emulsifier for Cosmetics Market Size by Geographic Region (2018-2023)
 - 4.1.1 Global Plant Extract Oil-In-Water Emulsifier for Cosmetics Annual Sales by



Geographic Region (2018-2023)

- 4.1.2 Global Plant Extract Oil-In-Water Emulsifier for Cosmetics Annual Revenue by Geographic Region (2018-2023)
- 4.2 World Historic Plant Extract Oil-In-Water Emulsifier for Cosmetics Market Size by Country/Region (2018-2023)
- 4.2.1 Global Plant Extract Oil-In-Water Emulsifier for Cosmetics Annual Sales by Country/Region (2018-2023)
- 4.2.2 Global Plant Extract Oil-In-Water Emulsifier for Cosmetics Annual Revenue by Country/Region (2018-2023)
- 4.3 Americas Plant Extract Oil-In-Water Emulsifier for Cosmetics Sales Growth
- 4.4 APAC Plant Extract Oil-In-Water Emulsifier for Cosmetics Sales Growth
- 4.5 Europe Plant Extract Oil-In-Water Emulsifier for Cosmetics Sales Growth
- 4.6 Middle East & Africa Plant Extract Oil-In-Water Emulsifier for Cosmetics Sales Growth

5 AMERICAS

- 5.1 Americas Plant Extract Oil-In-Water Emulsifier for Cosmetics Sales by Country
- 5.1.1 Americas Plant Extract Oil-In-Water Emulsifier for Cosmetics Sales by Country (2018-2023)
- 5.1.2 Americas Plant Extract Oil-In-Water Emulsifier for Cosmetics Revenue by Country (2018-2023)
- 5.2 Americas Plant Extract Oil-In-Water Emulsifier for Cosmetics Sales by Type
- 5.3 Americas Plant Extract Oil-In-Water Emulsifier for Cosmetics Sales by Application
- 5.4 United States
- 5.5 Canada
- 5.6 Mexico
- 5.7 Brazil

6 APAC

- 6.1 APAC Plant Extract Oil-In-Water Emulsifier for Cosmetics Sales by Region
- 6.1.1 APAC Plant Extract Oil-In-Water Emulsifier for Cosmetics Sales by Region (2018-2023)
- 6.1.2 APAC Plant Extract Oil-In-Water Emulsifier for Cosmetics Revenue by Region (2018-2023)
- 6.2 APAC Plant Extract Oil-In-Water Emulsifier for Cosmetics Sales by Type
- 6.3 APAC Plant Extract Oil-In-Water Emulsifier for Cosmetics Sales by Application
- 6.4 China



- 6.5 Japan
- 6.6 South Korea
- 6.7 Southeast Asia
- 6.8 India
- 6.9 Australia
- 6.10 China Taiwan

7 EUROPE

- 7.1 Europe Plant Extract Oil-In-Water Emulsifier for Cosmetics by Country
- 7.1.1 Europe Plant Extract Oil-In-Water Emulsifier for Cosmetics Sales by Country (2018-2023)
- 7.1.2 Europe Plant Extract Oil-In-Water Emulsifier for Cosmetics Revenue by Country (2018-2023)
- 7.2 Europe Plant Extract Oil-In-Water Emulsifier for Cosmetics Sales by Type
- 7.3 Europe Plant Extract Oil-In-Water Emulsifier for Cosmetics Sales by Application
- 7.4 Germany
- 7.5 France
- 7.6 UK
- 7.7 Italy
- 7.8 Russia

8 MIDDLE EAST & AFRICA

- 8.1 Middle East & Africa Plant Extract Oil-In-Water Emulsifier for Cosmetics by Country
- 8.1.1 Middle East & Africa Plant Extract Oil-In-Water Emulsifier for Cosmetics Sales by Country (2018-2023)
- 8.1.2 Middle East & Africa Plant Extract Oil-In-Water Emulsifier for Cosmetics Revenue by Country (2018-2023)
- 8.2 Middle East & Africa Plant Extract Oil-In-Water Emulsifier for Cosmetics Sales by Type
- 8.3 Middle East & Africa Plant Extract Oil-In-Water Emulsifier for Cosmetics Sales by Application
- 8.4 Egypt
- 8.5 South Africa
- 8.6 Israel
- 8.7 Turkey
- 8.8 GCC Countries



9 MARKET DRIVERS, CHALLENGES AND TRENDS

- 9.1 Market Drivers & Growth Opportunities
- 9.2 Market Challenges & Risks
- 9.3 Industry Trends

10 MANUFACTURING COST STRUCTURE ANALYSIS

- 10.1 Raw Material and Suppliers
- 10.2 Manufacturing Cost Structure Analysis of Plant Extract Oil-In-Water Emulsifier for Cosmetics
- 10.3 Manufacturing Process Analysis of Plant Extract Oil-In-Water Emulsifier for Cosmetics
- 10.4 Industry Chain Structure of Plant Extract Oil-In-Water Emulsifier for Cosmetics

11 MARKETING, DISTRIBUTORS AND CUSTOMER

- 11.1 Sales Channel
 - 11.1.1 Direct Channels
 - 11.1.2 Indirect Channels
- 11.2 Plant Extract Oil-In-Water Emulsifier for Cosmetics Distributors
- 11.3 Plant Extract Oil-In-Water Emulsifier for Cosmetics Customer

12 WORLD FORECAST REVIEW FOR PLANT EXTRACT OIL-IN-WATER EMULSIFIER FOR COSMETICS BY GEOGRAPHIC REGION

- 12.1 Global Plant Extract Oil-In-Water Emulsifier for Cosmetics Market Size Forecast by Region
- 12.1.1 Global Plant Extract Oil-In-Water Emulsifier for Cosmetics Forecast by Region (2024-2029)
- 12.1.2 Global Plant Extract Oil-In-Water Emulsifier for Cosmetics Annual Revenue Forecast by Region (2024-2029)
- 12.2 Americas Forecast by Country
- 12.3 APAC Forecast by Region
- 12.4 Europe Forecast by Country
- 12.5 Middle East & Africa Forecast by Country
- 12.6 Global Plant Extract Oil-In-Water Emulsifier for Cosmetics Forecast by Type
- 12.7 Global Plant Extract Oil-In-Water Emulsifier for Cosmetics Forecast by Application



13 KEY PLAYERS ANALYSIS

- 13.1 Clariant
 - 13.1.1 Clariant Company Information
- 13.1.2 Clariant Plant Extract Oil-In-Water Emulsifier for Cosmetics Product Portfolios and Specifications
- 13.1.3 Clariant Plant Extract Oil-In-Water Emulsifier for Cosmetics Sales, Revenue, Price and Gross Margin (2018-2023)
 - 13.1.4 Clariant Main Business Overview
 - 13.1.5 Clariant Latest Developments
- 13.2 Evonik
 - 13.2.1 Evonik Company Information
- 13.2.2 Evonik Plant Extract Oil-In-Water Emulsifier for Cosmetics Product Portfolios and Specifications
- 13.2.3 Evonik Plant Extract Oil-In-Water Emulsifier for Cosmetics Sales, Revenue, Price and Gross Margin (2018-2023)
 - 13.2.4 Evonik Main Business Overview
 - 13.2.5 Evonik Latest Developments
- 13.3 Industrial Quimica Lasem S.A.U
 - 13.3.1 Industrial Quimica Lasem S.A.U Company Information
- 13.3.2 Industrial Quimica Lasem S.A.U Plant Extract Oil-In-Water Emulsifier for Cosmetics Product Portfolios and Specifications
- 13.3.3 Industrial Quimica Lasem S.A.U Plant Extract Oil-In-Water Emulsifier for Cosmetics Sales, Revenue, Price and Gross Margin (2018-2023)
 - 13.3.4 Industrial Quimica Lasem S.A.U Main Business Overview
 - 13.3.5 Industrial Quimica Lasem S.A.U Latest Developments
- 13.4 AAK
 - 13.4.1 AAK Company Information
- 13.4.2 AAK Plant Extract Oil-In-Water Emulsifier for Cosmetics Product Portfolios and Specifications
- 13.4.3 AAK Plant Extract Oil-In-Water Emulsifier for Cosmetics Sales, Revenue, Price and Gross Margin (2018-2023)
 - 13.4.4 AAK Main Business Overview
 - 13.4.5 AAK Latest Developments
- 13.5 ABITEC Corporation
 - 13.5.1 ABITEC Corporation Company Information
 - 13.5.2 ABITEC Corporation Plant Extract Oil-In-Water Emulsifier for Cosmetics
- **Product Portfolios and Specifications**
 - 13.5.3 ABITEC Corporation Plant Extract Oil-In-Water Emulsifier for Cosmetics Sales,



Revenue, Price and Gross Margin (2018-2023)

13.5.4 ABITEC Corporation Main Business Overview

13.5.5 ABITEC Corporation Latest Developments

13.6 AE Chemie

13.6.1 AE Chemie Company Information

13.6.2 AE Chemie Plant Extract Oil-In-Water Emulsifier for Cosmetics Product

Portfolios and Specifications

13.6.3 AE Chemie Plant Extract Oil-In-Water Emulsifier for Cosmetics Sales, Revenue,

Price and Gross Margin (2018-2023)

13.6.4 AE Chemie Main Business Overview

13.6.5 AE Chemie Latest Developments

13.7 Akott

13.7.1 Akott Company Information

13.7.2 Akott Plant Extract Oil-In-Water Emulsifier for Cosmetics Product Portfolios and Specifications

13.7.3 Akott Plant Extract Oil-In-Water Emulsifier for Cosmetics Sales, Revenue, Price and Gross Margin (2018-2023)

13.7.4 Akott Main Business Overview

13.7.5 Akott Latest Developments

13.8 Alchemy Ingredients

13.8.1 Alchemy Ingredients Company Information

13.8.2 Alchemy Ingredients Plant Extract Oil-In-Water Emulsifier for Cosmetics

Product Portfolios and Specifications

13.8.3 Alchemy Ingredients Plant Extract Oil-In-Water Emulsifier for Cosmetics Sales,

Revenue, Price and Gross Margin (2018-2023)

13.8.4 Alchemy Ingredients Main Business Overview

13.8.5 Alchemy Ingredients Latest Developments

13.9 Alzo International

13.9.1 Alzo International Company Information

13.9.2 Alzo International Plant Extract Oil-In-Water Emulsifier for Cosmetics Product

Portfolios and Specifications

13.9.3 Alzo International Plant Extract Oil-In-Water Emulsifier for Cosmetics Sales,

Revenue, Price and Gross Margin (2018-2023)

13.9.4 Alzo International Main Business Overview

13.9.5 Alzo International Latest Developments

13.10 BASF

13.10.1 BASF Company Information

13.10.2 BASF Plant Extract Oil-In-Water Emulsifier for Cosmetics Product Portfolios and Specifications



13.10.3 BASF Plant Extract Oil-In-Water Emulsifier for Cosmetics Sales, Revenue,

Price and Gross Margin (2018-2023)

13.10.4 BASF Main Business Overview

13.10.5 BASF Latest Developments

13.11 CISME Italy

13.11.1 CISME Italy Company Information

13.11.2 CISME Italy Plant Extract Oil-In-Water Emulsifier for Cosmetics Product

Portfolios and Specifications

13.11.3 CISME Italy Plant Extract Oil-In-Water Emulsifier for Cosmetics Sales,

Revenue, Price and Gross Margin (2018-2023)

13.11.4 CISME Italy Main Business Overview

13.11.5 CISME Italy Latest Developments

13.12 Croda

13.12.1 Croda Company Information

13.12.2 Croda Plant Extract Oil-In-Water Emulsifier for Cosmetics Product Portfolios and Specifications

13.12.3 Croda Plant Extract Oil-In-Water Emulsifier for Cosmetics Sales, Revenue,

Price and Gross Margin (2018-2023)

13.12.4 Croda Main Business Overview

13.12.5 Croda Latest Developments

13.13 ErcaWilmar

13.13.1 ErcaWilmar Company Information

13.13.2 ErcaWilmar Plant Extract Oil-In-Water Emulsifier for Cosmetics Product

Portfolios and Specifications

13.13.3 ErcaWilmar Plant Extract Oil-In-Water Emulsifier for Cosmetics Sales,

Revenue, Price and Gross Margin (2018-2023)

13.13.4 ErcaWilmar Main Business Overview

13.13.5 ErcaWilmar Latest Developments

13.14 Gattefoss?

13.14.1 Gattefoss? Company Information

13.14.2 Gattefoss? Plant Extract Oil-In-Water Emulsifier for Cosmetics Product

Portfolios and Specifications

13.14.3 Gattefoss? Plant Extract Oil-In-Water Emulsifier for Cosmetics Sales,

Revenue, Price and Gross Margin (2018-2023)

13.14.4 Gattefoss? Main Business Overview

13.14.5 Gattefoss? Latest Developments

13.15 Hallstar

13.15.1 Hallstar Company Information

13.15.2 Hallstar Plant Extract Oil-In-Water Emulsifier for Cosmetics Product Portfolios



and Specifications

- 13.15.3 Hallstar Plant Extract Oil-In-Water Emulsifier for Cosmetics Sales, Revenue, Price and Gross Margin (2018-2023)
 - 13.15.4 Hallstar Main Business Overview
 - 13.15.5 Hallstar Latest Developments
- 13.16 Kerax
 - 13.16.1 Kerax Company Information
- 13.16.2 Kerax Plant Extract Oil-In-Water Emulsifier for Cosmetics Product Portfolios and Specifications
- 13.16.3 Kerax Plant Extract Oil-In-Water Emulsifier for Cosmetics Sales, Revenue, Price and Gross Margin (2018-2023)
 - 13.16.4 Kerax Main Business Overview
 - 13.16.5 Kerax Latest Developments
- 13.17 Koster Keunen
 - 13.17.1 Koster Keunen Company Information
- 13.17.2 Koster Keunen Plant Extract Oil-In-Water Emulsifier for Cosmetics Product Portfolios and Specifications
- 13.17.3 Koster Keunen Plant Extract Oil-In-Water Emulsifier for Cosmetics Sales, Revenue, Price and Gross Margin (2018-2023)
 - 13.17.4 Koster Keunen Main Business Overview
 - 13.17.5 Koster Keunen Latest Developments
- 13.18 Lucas Meyer Cosmetics
 - 13.18.1 Lucas Meyer Cosmetics Company Information
- 13.18.2 Lucas Meyer Cosmetics Plant Extract Oil-In-Water Emulsifier for Cosmetics Product Portfolios and Specifications
- 13.18.3 Lucas Meyer Cosmetics Plant Extract Oil-In-Water Emulsifier for Cosmetics Sales, Revenue, Price and Gross Margin (2018-2023)
 - 13.18.4 Lucas Meyer Cosmetics Main Business Overview
 - 13.18.5 Lucas Meyer Cosmetics Latest Developments
- 13.19 MakingCosmetics
 - 13.19.1 MakingCosmetics Company Information
- 13.19.2 MakingCosmetics Plant Extract Oil-In-Water Emulsifier for Cosmetics Product Portfolios and Specifications
- 13.19.3 MakingCosmetics Plant Extract Oil-In-Water Emulsifier for Cosmetics Sales, Revenue, Price and Gross Margin (2018-2023)
 - 13.19.4 MakingCosmetics Main Business Overview
 - 13.19.5 MakingCosmetics Latest Developments
- 13.20 Medolla
- 13.20.1 Medolla Company Information



13.20.2 Medolla Plant Extract Oil-In-Water Emulsifier for Cosmetics Product Portfolios and Specifications

13.20.3 Medolla Plant Extract Oil-In-Water Emulsifier for Cosmetics Sales, Revenue,

Price and Gross Margin (2018-2023)

13.20.4 Medolla Main Business Overview

13.20.5 Medolla Latest Developments

13.21 Res Pharma

13.21.1 Res Pharma Company Information

13.21.2 Res Pharma Plant Extract Oil-In-Water Emulsifier for Cosmetics Product Portfolios and Specifications

13.21.3 Res Pharma Plant Extract Oil-In-Water Emulsifier for Cosmetics Sales,

Revenue, Price and Gross Margin (2018-2023)

13.21.4 Res Pharma Main Business Overview

13.21.5 Res Pharma Latest Developments

13.22 Seppic

13.22.1 Seppic Company Information

13.22.2 Seppic Plant Extract Oil-In-Water Emulsifier for Cosmetics Product Portfolios and Specifications

13.22.3 Seppic Plant Extract Oil-In-Water Emulsifier for Cosmetics Sales, Revenue,

Price and Gross Margin (2018-2023)

13.22.4 Seppic Main Business Overview

13.22.5 Seppic Latest Developments

13.23 Sinerga

13.23.1 Sinerga Company Information

13.23.2 Sinerga Plant Extract Oil-In-Water Emulsifier for Cosmetics Product Portfolios and Specifications

13.23.3 Sinerga Plant Extract Oil-In-Water Emulsifier for Cosmetics Sales, Revenue,

Price and Gross Margin (2018-2023)

13.23.4 Sinerga Main Business Overview

13.23.5 Sinerga Latest Developments

13.24 Symrise

13.24.1 Symrise Company Information

13.24.2 Symrise Plant Extract Oil-In-Water Emulsifier for Cosmetics Product Portfolios and Specifications

13.24.3 Symrise Plant Extract Oil-In-Water Emulsifier for Cosmetics Sales, Revenue,

Price and Gross Margin (2018-2023)

13.24.4 Symrise Main Business Overview

13.24.5 Symrise Latest Developments

13.25 Verdant Specialty Solutions



13.25.1 Verdant Specialty Solutions Company Information

13.25.2 Verdant Specialty Solutions Plant Extract Oil-In-Water Emulsifier for

Cosmetics Product Portfolios and Specifications

13.25.3 Verdant Specialty Solutions Plant Extract Oil-In-Water Emulsifier for

Cosmetics Sales, Revenue, Price and Gross Margin (2018-2023)

13.25.4 Verdant Specialty Solutions Main Business Overview

13.25.5 Verdant Specialty Solutions Latest Developments

14 RESEARCH FINDINGS AND CONCLUSION



List Of Tables

LIST OF TABLES

Table 1. Plant Extract Oil-In-Water Emulsifier for Cosmetics Annual Sales CAGR by Geographic Region (2018, 2022 & 2029) & (\$ millions)

Table 2. Plant Extract Oil-In-Water Emulsifier for Cosmetics Annual Sales CAGR by Country/Region (2018, 2022 & 2029) & (\$ millions)

Table 3. Major Players of Anionic

Table 4. Major Players of Non-Ionic

Table 5. Major Players of Other

Table 6. Global Plant Extract Oil-In-Water Emulsifier for Cosmetics Sales by Type (2018-2023) & (Tons)

Table 7. Global Plant Extract Oil-In-Water Emulsifier for Cosmetics Sales Market Share by Type (2018-2023)

Table 8. Global Plant Extract Oil-In-Water Emulsifier for Cosmetics Revenue by Type (2018-2023) & (\$ million)

Table 9. Global Plant Extract Oil-In-Water Emulsifier for Cosmetics Revenue Market Share by Type (2018-2023)

Table 10. Global Plant Extract Oil-In-Water Emulsifier for Cosmetics Sale Price by Type (2018-2023) & (US\$/Ton)

Table 11. Global Plant Extract Oil-In-Water Emulsifier for Cosmetics Sales by Application (2018-2023) & (Tons)

Table 12. Global Plant Extract Oil-In-Water Emulsifier for Cosmetics Sales Market Share by Application (2018-2023)

Table 13. Global Plant Extract Oil-In-Water Emulsifier for Cosmetics Revenue by Application (2018-2023)

Table 14. Global Plant Extract Oil-In-Water Emulsifier for Cosmetics Revenue Market Share by Application (2018-2023)

Table 15. Global Plant Extract Oil-In-Water Emulsifier for Cosmetics Sale Price by Application (2018-2023) & (US\$/Ton)

Table 16. Global Plant Extract Oil-In-Water Emulsifier for Cosmetics Sales by Company (2018-2023) & (Tons)

Table 17. Global Plant Extract Oil-In-Water Emulsifier for Cosmetics Sales Market Share by Company (2018-2023)

Table 18. Global Plant Extract Oil-In-Water Emulsifier for Cosmetics Revenue by Company (2018-2023) (\$ Millions)

Table 19. Global Plant Extract Oil-In-Water Emulsifier for Cosmetics Revenue Market Share by Company (2018-2023)



- Table 20. Global Plant Extract Oil-In-Water Emulsifier for Cosmetics Sale Price by Company (2018-2023) & (US\$/Ton)
- Table 21. Key Manufacturers Plant Extract Oil-In-Water Emulsifier for Cosmetics Producing Area Distribution and Sales Area
- Table 22. Players Plant Extract Oil-In-Water Emulsifier for Cosmetics Products Offered
- Table 23. Plant Extract Oil-In-Water Emulsifier for Cosmetics Concentration Ratio (CR3, CR5 and CR10) & (2018-2023)
- Table 24. New Products and Potential Entrants
- Table 25. Mergers & Acquisitions, Expansion
- Table 26. Global Plant Extract Oil-In-Water Emulsifier for Cosmetics Sales by Geographic Region (2018-2023) & (Tons)
- Table 27. Global Plant Extract Oil-In-Water Emulsifier for Cosmetics Sales Market Share Geographic Region (2018-2023)
- Table 28. Global Plant Extract Oil-In-Water Emulsifier for Cosmetics Revenue by Geographic Region (2018-2023) & (\$ millions)
- Table 29. Global Plant Extract Oil-In-Water Emulsifier for Cosmetics Revenue Market Share by Geographic Region (2018-2023)
- Table 30. Global Plant Extract Oil-In-Water Emulsifier for Cosmetics Sales by Country/Region (2018-2023) & (Tons)
- Table 31. Global Plant Extract Oil-In-Water Emulsifier for Cosmetics Sales Market Share by Country/Region (2018-2023)
- Table 32. Global Plant Extract Oil-In-Water Emulsifier for Cosmetics Revenue by Country/Region (2018-2023) & (\$ millions)
- Table 33. Global Plant Extract Oil-In-Water Emulsifier for Cosmetics Revenue Market Share by Country/Region (2018-2023)
- Table 34. Americas Plant Extract Oil-In-Water Emulsifier for Cosmetics Sales by Country (2018-2023) & (Tons)
- Table 35. Americas Plant Extract Oil-In-Water Emulsifier for Cosmetics Sales Market Share by Country (2018-2023)
- Table 36. Americas Plant Extract Oil-In-Water Emulsifier for Cosmetics Revenue by Country (2018-2023) & (\$ Millions)
- Table 37. Americas Plant Extract Oil-In-Water Emulsifier for Cosmetics Revenue Market Share by Country (2018-2023)
- Table 38. Americas Plant Extract Oil-In-Water Emulsifier for Cosmetics Sales by Type (2018-2023) & (Tons)
- Table 39. Americas Plant Extract Oil-In-Water Emulsifier for Cosmetics Sales by Application (2018-2023) & (Tons)
- Table 40. APAC Plant Extract Oil-In-Water Emulsifier for Cosmetics Sales by Region (2018-2023) & (Tons)



- Table 41. APAC Plant Extract Oil-In-Water Emulsifier for Cosmetics Sales Market Share by Region (2018-2023)
- Table 42. APAC Plant Extract Oil-In-Water Emulsifier for Cosmetics Revenue by Region (2018-2023) & (\$ Millions)
- Table 43. APAC Plant Extract Oil-In-Water Emulsifier for Cosmetics Revenue Market Share by Region (2018-2023)
- Table 44. APAC Plant Extract Oil-In-Water Emulsifier for Cosmetics Sales by Type (2018-2023) & (Tons)
- Table 45. APAC Plant Extract Oil-In-Water Emulsifier for Cosmetics Sales by Application (2018-2023) & (Tons)
- Table 46. Europe Plant Extract Oil-In-Water Emulsifier for Cosmetics Sales by Country (2018-2023) & (Tons)
- Table 47. Europe Plant Extract Oil-In-Water Emulsifier for Cosmetics Sales Market Share by Country (2018-2023)
- Table 48. Europe Plant Extract Oil-In-Water Emulsifier for Cosmetics Revenue by Country (2018-2023) & (\$ Millions)
- Table 49. Europe Plant Extract Oil-In-Water Emulsifier for Cosmetics Revenue Market Share by Country (2018-2023)
- Table 50. Europe Plant Extract Oil-In-Water Emulsifier for Cosmetics Sales by Type (2018-2023) & (Tons)
- Table 51. Europe Plant Extract Oil-In-Water Emulsifier for Cosmetics Sales by Application (2018-2023) & (Tons)
- Table 52. Middle East & Africa Plant Extract Oil-In-Water Emulsifier for Cosmetics Sales by Country (2018-2023) & (Tons)
- Table 53. Middle East & Africa Plant Extract Oil-In-Water Emulsifier for Cosmetics Sales Market Share by Country (2018-2023)
- Table 54. Middle East & Africa Plant Extract Oil-In-Water Emulsifier for Cosmetics Revenue by Country (2018-2023) & (\$ Millions)
- Table 55. Middle East & Africa Plant Extract Oil-In-Water Emulsifier for Cosmetics Revenue Market Share by Country (2018-2023)
- Table 56. Middle East & Africa Plant Extract Oil-In-Water Emulsifier for Cosmetics Sales by Type (2018-2023) & (Tons)
- Table 57. Middle East & Africa Plant Extract Oil-In-Water Emulsifier for Cosmetics Sales by Application (2018-2023) & (Tons)
- Table 58. Key Market Drivers & Growth Opportunities of Plant Extract Oil-In-Water Emulsifier for Cosmetics
- Table 59. Key Market Challenges & Risks of Plant Extract Oil-In-Water Emulsifier for Cosmetics
- Table 60. Key Industry Trends of Plant Extract Oil-In-Water Emulsifier for Cosmetics



- Table 61. Plant Extract Oil-In-Water Emulsifier for Cosmetics Raw Material
- Table 62. Key Suppliers of Raw Materials
- Table 63. Plant Extract Oil-In-Water Emulsifier for Cosmetics Distributors List
- Table 64. Plant Extract Oil-In-Water Emulsifier for Cosmetics Customer List
- Table 65. Global Plant Extract Oil-In-Water Emulsifier for Cosmetics Sales Forecast by Region (2024-2029) & (Tons)
- Table 66. Global Plant Extract Oil-In-Water Emulsifier for Cosmetics Revenue Forecast by Region (2024-2029) & (\$ millions)
- Table 67. Americas Plant Extract Oil-In-Water Emulsifier for Cosmetics Sales Forecast by Country (2024-2029) & (Tons)
- Table 68. Americas Plant Extract Oil-In-Water Emulsifier for Cosmetics Revenue Forecast by Country (2024-2029) & (\$ millions)
- Table 69. APAC Plant Extract Oil-In-Water Emulsifier for Cosmetics Sales Forecast by Region (2024-2029) & (Tons)
- Table 70. APAC Plant Extract Oil-In-Water Emulsifier for Cosmetics Revenue Forecast by Region (2024-2029) & (\$ millions)
- Table 71. Europe Plant Extract Oil-In-Water Emulsifier for Cosmetics Sales Forecast by Country (2024-2029) & (Tons)
- Table 72. Europe Plant Extract Oil-In-Water Emulsifier for Cosmetics Revenue Forecast by Country (2024-2029) & (\$ millions)
- Table 73. Middle East & Africa Plant Extract Oil-In-Water Emulsifier for Cosmetics Sales Forecast by Country (2024-2029) & (Tons)
- Table 74. Middle East & Africa Plant Extract Oil-In-Water Emulsifier for Cosmetics Revenue Forecast by Country (2024-2029) & (\$ millions)
- Table 75. Global Plant Extract Oil-In-Water Emulsifier for Cosmetics Sales Forecast by Type (2024-2029) & (Tons)
- Table 76. Global Plant Extract Oil-In-Water Emulsifier for Cosmetics Revenue Forecast by Type (2024-2029) & (\$ Millions)
- Table 77. Global Plant Extract Oil-In-Water Emulsifier for Cosmetics Sales Forecast by Application (2024-2029) & (Tons)
- Table 78. Global Plant Extract Oil-In-Water Emulsifier for Cosmetics Revenue Forecast by Application (2024-2029) & (\$ Millions)
- Table 79. Clariant Basic Information, Plant Extract Oil-In-Water Emulsifier for Cosmetics Manufacturing Base, Sales Area and Its Competitors
- Table 80. Clariant Plant Extract Oil-In-Water Emulsifier for Cosmetics Product Portfolios and Specifications
- Table 81. Clariant Plant Extract Oil-In-Water Emulsifier for Cosmetics Sales (Tons),
- Revenue (\$ Million), Price (US\$/Ton) and Gross Margin (2018-2023)
- Table 82. Clariant Main Business



Table 83. Clariant Latest Developments

Table 84. Evonik Basic Information, Plant Extract Oil-In-Water Emulsifier for Cosmetics Manufacturing Base, Sales Area and Its Competitors

Table 85. Evonik Plant Extract Oil-In-Water Emulsifier for Cosmetics Product Portfolios and Specifications

Table 86. Evonik Plant Extract Oil-In-Water Emulsifier for Cosmetics Sales (Tons),

Revenue (\$ Million), Price (US\$/Ton) and Gross Margin (2018-2023)

Table 87. Evonik Main Business

Table 88. Evonik Latest Developments

Table 89. Industrial Quimica Lasem S.A.U Basic Information, Plant Extract Oil-In-Water

Emulsifier for Cosmetics Manufacturing Base, Sales Area and Its Competitors

Table 90. Industrial Quimica Lasem S.A.U Plant Extract Oil-In-Water Emulsifier for Cosmetics Product Portfolios and Specifications

Table 91. Industrial Quimica Lasem S.A.U Plant Extract Oil-In-Water Emulsifier for Cosmetics Sales (Tons), Revenue (\$ Million), Price (US\$/Ton) and Gross Margin (2018-2023)

Table 92. Industrial Quimica Lasem S.A.U Main Business

Table 93. Industrial Quimica Lasem S.A.U Latest Developments

Table 94. AAK Basic Information, Plant Extract Oil-In-Water Emulsifier for Cosmetics Manufacturing Base, Sales Area and Its Competitors

Table 95. AAK Plant Extract Oil-In-Water Emulsifier for Cosmetics Product Portfolios and Specifications

Table 96. AAK Plant Extract Oil-In-Water Emulsifier for Cosmetics Sales (Tons),

Revenue (\$ Million), Price (US\$/Ton) and Gross Margin (2018-2023)

Table 97. AAK Main Business

Table 98. AAK Latest Developments

Table 99. ABITEC Corporation Basic Information, Plant Extract Oil-In-Water Emulsifier for Cosmetics Manufacturing Base, Sales Area and Its Competitors

Table 100. ABITEC Corporation Plant Extract Oil-In-Water Emulsifier for Cosmetics Product Portfolios and Specifications

Table 101. ABITEC Corporation Plant Extract Oil-In-Water Emulsifier for Cosmetics

Sales (Tons), Revenue (\$ Million), Price (US\$/Ton) and Gross Margin (2018-2023)

Table 102. ABITEC Corporation Main Business

Table 103. ABITEC Corporation Latest Developments

Table 104. AE Chemie Basic Information, Plant Extract Oil-In-Water Emulsifier for Cosmetics Manufacturing Base, Sales Area and Its Competitors

Table 105. AE Chemie Plant Extract Oil-In-Water Emulsifier for Cosmetics Product Portfolios and Specifications

Table 106. AE Chemie Plant Extract Oil-In-Water Emulsifier for Cosmetics Sales (Tons),



Revenue (\$ Million), Price (US\$/Ton) and Gross Margin (2018-2023)

Table 107. AE Chemie Main Business

Table 108. AE Chemie Latest Developments

Table 109. Akott Basic Information, Plant Extract Oil-In-Water Emulsifier for Cosmetics Manufacturing Base, Sales Area and Its Competitors

Table 110. Akott Plant Extract Oil-In-Water Emulsifier for Cosmetics Product Portfolios and Specifications

Table 111. Akott Plant Extract Oil-In-Water Emulsifier for Cosmetics Sales (Tons),

Revenue (\$ Million), Price (US\$/Ton) and Gross Margin (2018-2023)

Table 112. Akott Main Business

Table 113. Akott Latest Developments

Table 114. Alchemy Ingredients Basic Information, Plant Extract Oil-In-Water Emulsifier for Cosmetics Manufacturing Base, Sales Area and Its Competitors

Table 115. Alchemy Ingredients Plant Extract Oil-In-Water Emulsifier for Cosmetics Product Portfolios and Specifications

Table 116. Alchemy Ingredients Plant Extract Oil-In-Water Emulsifier for Cosmetics

Sales (Tons), Revenue (\$ Million), Price (US\$/Ton) and Gross Margin (2018-2023)

Table 117. Alchemy Ingredients Main Business

Table 118. Alchemy Ingredients Latest Developments

Table 119. Alzo International Basic Information, Plant Extract Oil-In-Water Emulsifier for Cosmetics Manufacturing Base, Sales Area and Its Competitors

Table 120. Alzo International Plant Extract Oil-In-Water Emulsifier for Cosmetics Product Portfolios and Specifications

Table 121. Alzo International Plant Extract Oil-In-Water Emulsifier for Cosmetics Sales (Tons), Revenue (\$ Million), Price (US\$/Ton) and Gross Margin (2018-2023)

Table 122. Alzo International Main Business

Table 123. Alzo International Latest Developments

Table 124. BASF Basic Information, Plant Extract Oil-In-Water Emulsifier for Cosmetics Manufacturing Base, Sales Area and Its Competitors

Table 125. BASF Plant Extract Oil-In-Water Emulsifier for Cosmetics Product Portfolios and Specifications

Table 126. BASF Plant Extract Oil-In-Water Emulsifier for Cosmetics Sales (Tons),

Revenue (\$ Million), Price (US\$/Ton) and Gross Margin (2018-2023)

Table 127. BASF Main Business

Table 128. BASF Latest Developments

Table 129. CISME Italy Basic Information, Plant Extract Oil-In-Water Emulsifier for

Cosmetics Manufacturing Base, Sales Area and Its Competitors

Table 130. CISME Italy Plant Extract Oil-In-Water Emulsifier for Cosmetics Product Portfolios and Specifications



Table 131. CISME Italy Plant Extract Oil-In-Water Emulsifier for Cosmetics Sales

(Tons), Revenue (\$ Million), Price (US\$/Ton) and Gross Margin (2018-2023)

Table 132. CISME Italy Main Business

Table 133. CISME Italy Latest Developments

Table 134. Croda Basic Information, Plant Extract Oil-In-Water Emulsifier for Cosmetics Manufacturing Base, Sales Area and Its Competitors

Table 135. Croda Plant Extract Oil-In-Water Emulsifier for Cosmetics Product Portfolios and Specifications

Table 136. Croda Plant Extract Oil-In-Water Emulsifier for Cosmetics Sales (Tons),

Revenue (\$ Million), Price (US\$/Ton) and Gross Margin (2018-2023)

Table 137. Croda Main Business

Table 138. Croda Latest Developments

Table 139. ErcaWilmar Basic Information, Plant Extract Oil-In-Water Emulsifier for

Cosmetics Manufacturing Base, Sales Area and Its Competitors

Table 140. ErcaWilmar Plant Extract Oil-In-Water Emulsifier for Cosmetics Product Portfolios and Specifications

Table 141. ErcaWilmar Plant Extract Oil-In-Water Emulsifier for Cosmetics Sales

(Tons), Revenue (\$ Million), Price (US\$/Ton) and Gross Margin (2018-2023)

Table 142. ErcaWilmar Main Business

Table 143. ErcaWilmar Latest Developments

Table 144. Gattefoss? Basic Information, Plant Extract Oil-In-Water Emulsifier for

Cosmetics Manufacturing Base, Sales Area and Its Competitors

Table 145. Gattefoss? Plant Extract Oil-In-Water Emulsifier for Cosmetics Product

Portfolios and Specifications

Table 146. Gattefoss? Plant Extract Oil-In-Water Emulsifier for Cosmetics Sales (Tons),

Revenue (\$ Million), Price (US\$/Ton) and Gross Margin (2018-2023)

Table 147. Gattefoss? Main Business

Table 148. Gattefoss? Latest Developments

Table 149. Hallstar Basic Information, Plant Extract Oil-In-Water Emulsifier for

Cosmetics Manufacturing Base, Sales Area and Its Competitors

Table 150. Hallstar Plant Extract Oil-In-Water Emulsifier for Cosmetics Product

Portfolios and Specifications

Table 151. Hallstar Plant Extract Oil-In-Water Emulsifier for Cosmetics Sales (Tons),

Revenue (\$ Million), Price (US\$/Ton) and Gross Margin (2018-2023)

Table 152. Hallstar Main Business

Table 153. Hallstar Latest Developments

Table 154. Kerax Basic Information, Plant Extract Oil-In-Water Emulsifier for Cosmetics

Manufacturing Base, Sales Area and Its Competitors

Table 155. Kerax Plant Extract Oil-In-Water Emulsifier for Cosmetics Product Portfolios



and Specifications

Table 156. Kerax Plant Extract Oil-In-Water Emulsifier for Cosmetics Sales (Tons),

Revenue (\$ Million), Price (US\$/Ton) and Gross Margin (2018-2023)

Table 157. Kerax Main Business

Table 158. Kerax Latest Developments

Table 159. Koster Keunen Basic Information, Plant Extract Oil-In-Water Emulsifier for

Cosmetics Manufacturing Base, Sales Area and Its Competitors

Table 160. Koster Keunen Plant Extract Oil-In-Water Emulsifier for Cosmetics Product

Portfolios and Specifications

Table 161. Koster Keunen Plant Extract Oil-In-Water Emulsifier for Cosmetics Sales

(Tons), Revenue (\$ Million), Price (US\$/Ton) and Gross Margin (2018-2023)

Table 162. Koster Keunen Main Business

Table 163. Koster Keunen Latest Developments

Table 164. Lucas Meyer Cosmetics Basic Information, Plant Extract Oil-In-Water

Emulsifier for Cosmetics Manufacturing Base, Sales Area and Its Competitors

Table 165. Lucas Meyer Cosmetics Plant Extract Oil-In-Water Emulsifier for Cosmetics

Product Portfolios and Specifications

Table 166. Lucas Meyer Cosmetics Plant Extract Oil-In-Water Emulsifier for Cosmetics

Sales (Tons), Revenue (\$ Million), Price (US\$/Ton) and Gross Margin (2018-2023)

Table 167. Lucas Meyer Cosmetics Main Business

Table 168. Lucas Meyer Cosmetics Latest Developments

Table 169. MakingCosmetics Basic Information, Plant Extract Oil-In-Water Emulsifier for

Cosmetics Manufacturing Base, Sales Area and Its Competitors

Table 170. MakingCosmetics Plant Extract Oil-In-Water Emulsifier for Cosmetics

Product Portfolios and Specifications

Table 171. MakingCosmetics Plant Extract Oil-In-Water Emulsifier for Cosmetics Sales

(Tons), Revenue (\$ Million), Price (US\$/Ton) and Gross Margin (2018-2023)

Table 172. MakingCosmetics Main Business

Table 173. MakingCosmetics Latest Developments

Table 174. Medolla Basic Information, Plant Extract Oil-In-Water Emulsifier for

Cosmetics Manufacturing Base, Sales Area and Its Competitors

Table 175. Medolla Plant Extract Oil-In-Water Emulsifier for Cosmetics Product

Portfolios and Specifications

Table 176. Medolla Plant Extract Oil-In-Water Emulsifier for Cosmetics Sales (Tons),

Revenue (\$ Million), Price (US\$/Ton) and Gross Margin (2018-2023)

Table 177. Medolla Main Business

Table 178. Medolla Latest Developments

Table 179. Res Pharma Basic Information, Plant Extract Oil-In-Water Emulsifier for

Cosmetics Manufacturing Base, Sales Area and Its Competitors



Table 180. Res Pharma Plant Extract Oil-In-Water Emulsifier for Cosmetics Product Portfolios and Specifications

Table 181. Res Pharma Plant Extract Oil-In-Water Emulsifier for Cosmetics Sales (Tons), Revenue (\$ Million), Price (US\$/Ton) and Gross Margin (2018-2023)

Table 182. Res Pharma Main Business

Table 183. Res Pharma Latest Developments

Table 184. Seppic Basic Information, Plant Extract Oil-In-Water Emulsifier for

Cosmetics Manufacturing Base, Sales Area and Its Competitors

Table 185. Seppic Plant Extract Oil-In-Water Emulsifier for Cosmetics Product Portfolios and Specifications

Table 186. Seppic Plant Extract Oil-In-Water Emulsifier for Cosmetics Sales (Tons),

Revenue (\$ Million), Price (US\$/Ton) and Gross Margin (2018-2023)

Table 187. Seppic Main Business

Table 188. Seppic Latest Developments

Table 189. Sinerga Basic Information, Plant Extract Oil-In-Water Emulsifier for

Cosmetics Manufacturing Base, Sales Area and Its Competitors

Table 190. Sinerga Plant Extract Oil-In-Water Emulsifier for Cosmetics Product Portfolios and Specifications

Table 191. Sinerga Plant Extract Oil-In-Water Emulsifier for Cosmetics Sales (Tons),

Revenue (\$ Million), Price (US\$/Ton) and Gross Margin (2018-2023)

Table 192. Sinerga Main Business

Table 193. Sinerga Latest Developments

Table 194. Symrise Basic Information, Plant Extract Oil-In-Water Emulsifier for

Cosmetics Manufacturing Base, Sales Area and Its Competitors

Table 195. Symrise Plant Extract Oil-In-Water Emulsifier for Cosmetics Product Portfolios and Specifications

Table 196. Symrise Plant Extract Oil-In-Water Emulsifier for Cosmetics Sales (Tons),

Revenue (\$ Million), Price (US\$/Ton) and Gross Margin (2018-2023)

Table 197. Symrise Main Business

Table 198. Symrise Latest Developments

Table 199. Verdant Specialty Solutions Basic Information, Plant Extract Oil-In-Water

Emulsifier for Cosmetics Manufacturing Base, Sales Area and Its Competitors

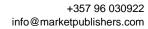
Table 200. Verdant Specialty Solutions Plant Extract Oil-In-Water Emulsifier for

Cosmetics Product Portfolios and Specifications

Table 201. Verdant Specialty Solutions Plant Extract Oil-In-Water Emulsifier for Cosmetics Sales (Tons), Revenue (\$ Million), Price (US\$/Ton) and Gross Margin (2018-2023)

Table 202. Verdant Specialty Solutions Main Business

Table 203. Verdant Specialty Solutions Latest Developments







List Of Figures

LIST OF FIGURES

- Figure 1. Picture of Plant Extract Oil-In-Water Emulsifier for Cosmetics
- Figure 2. Plant Extract Oil-In-Water Emulsifier for Cosmetics Report Years Considered
- Figure 3. Research Objectives
- Figure 4. Research Methodology
- Figure 5. Research Process and Data Source
- Figure 6. Global Plant Extract Oil-In-Water Emulsifier for Cosmetics Sales Growth Rate 2018-2029 (Tons)
- Figure 7. Global Plant Extract Oil-In-Water Emulsifier for Cosmetics Revenue Growth Rate 2018-2029 (\$ Millions)
- Figure 8. Plant Extract Oil-In-Water Emulsifier for Cosmetics Sales by Region (2018, 2022 & 2029) & (\$ Millions)
- Figure 9. Product Picture of Anionic
- Figure 10. Product Picture of Non-Ionic
- Figure 11. Product Picture of Other
- Figure 12. Global Plant Extract Oil-In-Water Emulsifier for Cosmetics Sales Market Share by Type in 2022
- Figure 13. Global Plant Extract Oil-In-Water Emulsifier for Cosmetics Revenue Market Share by Type (2018-2023)
- Figure 14. Plant Extract Oil-In-Water Emulsifier for Cosmetics Consumed in Cosmetic
- Figure 15. Global Plant Extract Oil-In-Water Emulsifier for Cosmetics Market: Cosmetic (2018-2023) & (Tons)
- Figure 16. Plant Extract Oil-In-Water Emulsifier for Cosmetics Consumed in Personal Care Products
- Figure 17. Global Plant Extract Oil-In-Water Emulsifier for Cosmetics Market: Personal Care Products (2018-2023) & (Tons)
- Figure 18. Plant Extract Oil-In-Water Emulsifier for Cosmetics Consumed in Other
- Figure 19. Global Plant Extract Oil-In-Water Emulsifier for Cosmetics Market: Other (2018-2023) & (Tons)
- Figure 20. Global Plant Extract Oil-In-Water Emulsifier for Cosmetics Sales Market Share by Application (2022)
- Figure 21. Global Plant Extract Oil-In-Water Emulsifier for Cosmetics Revenue Market Share by Application in 2022
- Figure 22. Plant Extract Oil-In-Water Emulsifier for Cosmetics Sales Market by Company in 2022 (Tons)
- Figure 23. Global Plant Extract Oil-In-Water Emulsifier for Cosmetics Sales Market



Share by Company in 2022

Figure 24. Plant Extract Oil-In-Water Emulsifier for Cosmetics Revenue Market by Company in 2022 (\$ Million)

Figure 25. Global Plant Extract Oil-In-Water Emulsifier for Cosmetics Revenue Market Share by Company in 2022

Figure 26. Global Plant Extract Oil-In-Water Emulsifier for Cosmetics Sales Market Share by Geographic Region (2018-2023)

Figure 27. Global Plant Extract Oil-In-Water Emulsifier for Cosmetics Revenue Market Share by Geographic Region in 2022

Figure 28. Americas Plant Extract Oil-In-Water Emulsifier for Cosmetics Sales 2018-2023 (Tons)

Figure 29. Americas Plant Extract Oil-In-Water Emulsifier for Cosmetics Revenue 2018-2023 (\$ Millions)

Figure 30. APAC Plant Extract Oil-In-Water Emulsifier for Cosmetics Sales 2018-2023 (Tons)

Figure 31. APAC Plant Extract Oil-In-Water Emulsifier for Cosmetics Revenue 2018-2023 (\$ Millions)

Figure 32. Europe Plant Extract Oil-In-Water Emulsifier for Cosmetics Sales 2018-2023 (Tons)

Figure 33. Europe Plant Extract Oil-In-Water Emulsifier for Cosmetics Revenue 2018-2023 (\$ Millions)

Figure 34. Middle East & Africa Plant Extract Oil-In-Water Emulsifier for Cosmetics Sales 2018-2023 (Tons)

Figure 35. Middle East & Africa Plant Extract Oil-In-Water Emulsifier for Cosmetics Revenue 2018-2023 (\$ Millions)

Figure 36. Americas Plant Extract Oil-In-Water Emulsifier for Cosmetics Sales Market Share by Country in 2022

Figure 37. Americas Plant Extract Oil-In-Water Emulsifier for Cosmetics Revenue Market Share by Country in 2022

Figure 38. Americas Plant Extract Oil-In-Water Emulsifier for Cosmetics Sales Market Share by Type (2018-2023)

Figure 39. Americas Plant Extract Oil-In-Water Emulsifier for Cosmetics Sales Market Share by Application (2018-2023)

Figure 40. United States Plant Extract Oil-In-Water Emulsifier for Cosmetics Revenue Growth 2018-2023 (\$ Millions)

Figure 41. Canada Plant Extract Oil-In-Water Emulsifier for Cosmetics Revenue Growth 2018-2023 (\$ Millions)

Figure 42. Mexico Plant Extract Oil-In-Water Emulsifier for Cosmetics Revenue Growth 2018-2023 (\$ Millions)



Figure 43. Brazil Plant Extract Oil-In-Water Emulsifier for Cosmetics Revenue Growth 2018-2023 (\$ Millions)

Figure 44. APAC Plant Extract Oil-In-Water Emulsifier for Cosmetics Sales Market Share by Region in 2022

Figure 45. APAC Plant Extract Oil-In-Water Emulsifier for Cosmetics Revenue Market Share by Regions in 2022

Figure 46. APAC Plant Extract Oil-In-Water Emulsifier for Cosmetics Sales Market Share by Type (2018-2023)

Figure 47. APAC Plant Extract Oil-In-Water Emulsifier for Cosmetics Sales Market Share by Application (2018-2023)

Figure 48. China Plant Extract Oil-In-Water Emulsifier for Cosmetics Revenue Growth 2018-2023 (\$ Millions)

Figure 49. Japan Plant Extract Oil-In-Water Emulsifier for Cosmetics Revenue Growth 2018-2023 (\$ Millions)

Figure 50. South Korea Plant Extract Oil-In-Water Emulsifier for Cosmetics Revenue Growth 2018-2023 (\$ Millions)

Figure 51. Southeast Asia Plant Extract Oil-In-Water Emulsifier for Cosmetics Revenue Growth 2018-2023 (\$ Millions)

Figure 52. India Plant Extract Oil-In-Water Emulsifier for Cosmetics Revenue Growth 2018-2023 (\$ Millions)

Figure 53. Australia Plant Extract Oil-In-Water Emulsifier for Cosmetics Revenue Growth 2018-2023 (\$ Millions)

Figure 54. China Taiwan Plant Extract Oil-In-Water Emulsifier for Cosmetics Revenue Growth 2018-2023 (\$ Millions)

Figure 55. Europe Plant Extract Oil-In-Water Emulsifier for Cosmetics Sales Market Share by Country in 2022

Figure 56. Europe Plant Extract Oil-In-Water Emulsifier for Cosmetics Revenue Market Share by Country in 2022

Figure 57. Europe Plant Extract Oil-In-Water Emulsifier for Cosmetics Sales Market Share by Type (2018-2023)

Figure 58. Europe Plant Extract Oil-In-Water Emulsifier for Cosmetics Sales Market Share by Application (2018-2023)

Figure 59. Germany Plant Extract Oil-In-Water Emulsifier for Cosmetics Revenue Growth 2018-2023 (\$ Millions)

Figure 60. France Plant Extract Oil-In-Water Emulsifier for Cosmetics Revenue Growth 2018-2023 (\$ Millions)

Figure 61. UK Plant Extract Oil-In-Water Emulsifier for Cosmetics Revenue Growth 2018-2023 (\$ Millions)

Figure 62. Italy Plant Extract Oil-In-Water Emulsifier for Cosmetics Revenue Growth



2018-2023 (\$ Millions)

Figure 63. Russia Plant Extract Oil-In-Water Emulsifier for Cosmetics Revenue Growth 2018-2023 (\$ Millions)

Figure 64. Middle East & Africa Plant Extract Oil-In-Water Emulsifier for Cosmetics Sales Market Share by Country in 2022

Figure 65. Middle East & Africa Plant Extract Oil-In-Water Emulsifier for Cosmetics Revenue Market Share by Country in 2022

Figure 66. Middle East & Africa Plant Extract Oil-In-Water Emulsifier for Cosmetics Sales Market Share by Type (2018-2023)

Figure 67. Middle East & Africa Plant Extract Oil-In-Water Emulsifier for Cosmetics Sales Market Share by Application (2018-2023)

Figure 68. Egypt Plant Extract Oil-In-Water Emulsifier for Cosmetics Revenue Growth 2018-2023 (\$ Millions)

Figure 69. South Africa Plant Extract Oil-In-Water Emulsifier for Cosmetics Revenue Growth 2018-2023 (\$ Millions)

Figure 70. Israel Plant Extract Oil-In-Water Emulsifier for Cosmetics Revenue Growth 2018-2023 (\$ Millions)

Figure 71. Turkey Plant Extract Oil-In-Water Emulsifier for Cosmetics Revenue Growth 2018-2023 (\$ Millions)

Figure 72. GCC Country Plant Extract Oil-In-Water Emulsifier for Cosmetics Revenue Growth 2018-2023 (\$ Millions)

Figure 73. Manufacturing Cost Structure Analysis of Plant Extract Oil-In-Water Emulsifier for Cosmetics in 2022

Figure 74. Manufacturing Process Analysis of Plant Extract Oil-In-Water Emulsifier for Cosmetics

Figure 75. Industry Chain Structure of Plant Extract Oil-In-Water Emulsifier for Cosmetics

Figure 76. Channels of Distribution

Figure 77. Global Plant Extract Oil-In-Water Emulsifier for Cosmetics Sales Market Forecast by Region (2024-2029)

Figure 78. Global Plant Extract Oil-In-Water Emulsifier for Cosmetics Revenue Market Share Forecast by Region (2024-2029)

Figure 79. Global Plant Extract Oil-In-Water Emulsifier for Cosmetics Sales Market Share Forecast by Type (2024-2029)

Figure 80. Global Plant Extract Oil-In-Water Emulsifier for Cosmetics Revenue Market Share Forecast by Type (2024-2029)

Figure 81. Global Plant Extract Oil-In-Water Emulsifier for Cosmetics Sales Market Share Forecast by Application (2024-2029)

Figure 82. Global Plant Extract Oil-In-Water Emulsifier for Cosmetics Revenue Market



Share Forecast by Application (2024-2029)



I would like to order

Product name: Global Plant Extract Oil-In-Water Emulsifier for Cosmetics Market Growth 2023-2029

Product link: https://marketpublishers.com/r/GC5A649FC2F8EN.html

Price: US\$ 3,660.00 (Single User License / Electronic Delivery)

If you want to order Corporate License or Hard Copy, please, contact our Customer

Service:

info@marketpublishers.com

Payment

To pay by Credit Card (Visa, MasterCard, American Express, PayPal), please, click button on product page https://marketpublishers.com/r/GC5A649FC2F8EN.html