

Global Plant Collagen Peptide Supplements Market Growth 2024-2030

https://marketpublishers.com/r/GF6589B7BC01EN.html

Date: May 2024

Pages: 110

Price: US\$ 3,660.00 (Single User License)

ID: GF6589B7BC01EN

Abstracts

The report requires updating with new data and is sent in 48 hours after order is placed.

Phytocollagen Peptide Supplement is an oral supplement designed to provide the collagen your body needs to help maintain the health of your skin, joints, bones, and other tissues. These supplements often contain collagen peptides derived from plant sources, making them suitable for vegetarians or those who are sensitive to animal-derived ingredients. Phytocollagen peptide supplements can be sold in oral capsule, powder, or liquid form and are generally recommended to be taken according to the product instructions for best results. However, further scientific research and clinical validation are needed on the efficacy and safety of collagen supplements.

The global Plant Collagen Peptide Supplements market size is projected to grow from US\$ million in 2024 to US\$ million in 2030; it is expected to grow at a CAGR of %from 2024 to 2030.

LP Information, Inc. (LPI) 'newest research report, the "Plant Collagen Peptide Supplements Industry Forecast" looks at past sales and reviews total world Plant Collagen Peptide Supplements sales in 2023, providing a comprehensive analysis by region and market sector of projected Plant Collagen Peptide Supplements sales for 2024 through 2030. With Plant Collagen Peptide Supplements sales broken down by region, market sector and sub-sector, this report provides a detailed analysis in US\$ millions of the world Plant Collagen Peptide Supplements industry.

This Insight Report provides a comprehensive analysis of the global Plant Collagen Peptide Supplements landscape and highlights key trends related to product segmentation, company formation, revenue, and market share, latest development, and



M&A activity. This report also analyzes the strategies of leading global companies with a focus on Plant Collagen Peptide Supplements portfolios and capabilities, market entry strategies, market positions, and geographic footprints, to better understand these firms' unique position in an accelerating global Plant Collagen Peptide Supplements market.

This Insight Report evaluates the key market trends, drivers, and affecting factors shaping the global outlook for Plant Collagen Peptide Supplements and breaks down the forecast by Type, by Application, geography, and market size to highlight emerging pockets of opportunity. With a transparent methodology based on hundreds of bottom-up qualitative and quantitative market inputs, this study forecast offers a highly nuanced view of the current state and future trajectory in the global Plant Collagen Peptide Supplements.

United States market for Plant Collagen Peptide Supplements is estimated to increase from US\$ million in 2023 to US\$ million by 2030, at a CAGR of % from 2024 through 2030.

China market for Plant Collagen Peptide Supplements is estimated to increase from US\$ million in 2023 to US\$ million by 2030, at a CAGR of % from 2024 through 2030.

Europe market for Plant Collagen Peptide Supplements is estimated to increase from US\$ million in 2023 to US\$ million by 2030, at a CAGR of % from 2024 through 2030.

Global key Plant Collagen Peptide Supplements players cover Amicogen, Asterism Healthcare, ATP Co. Ltd, BioCell Technology, Darling Ingredients, etc. In terms of revenue, the global two largest companies occupied for a share nearly

% in 2023.

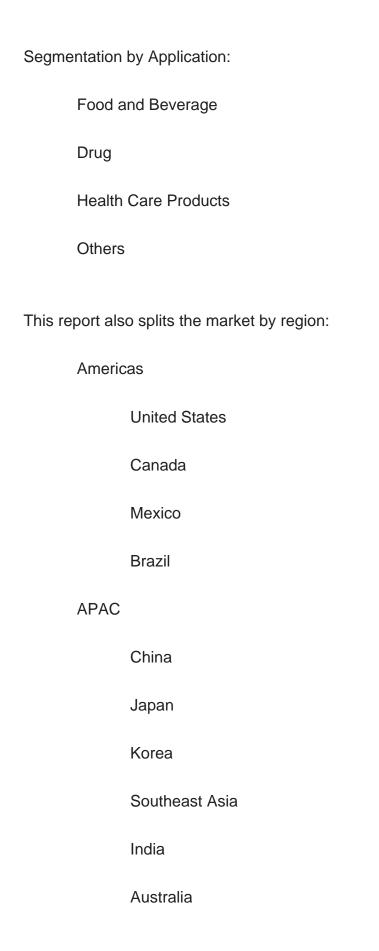
This report presents a comprehensive overview, market shares, and growth opportunities of Plant Collagen Peptide Supplements market by product type, application, key manufacturers and key regions and countries.

Segmentation by Type:

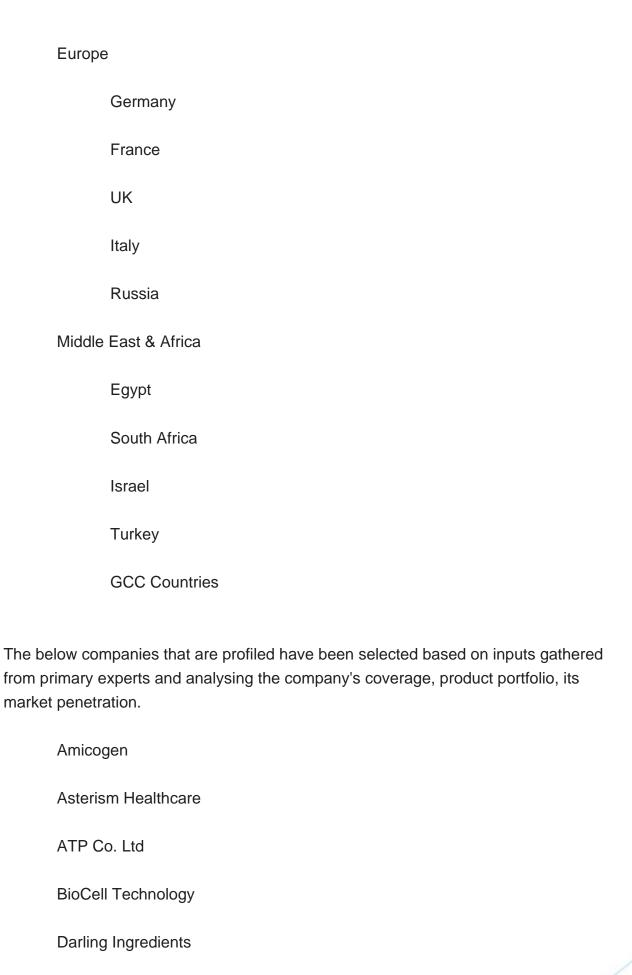
Solid

Liquid

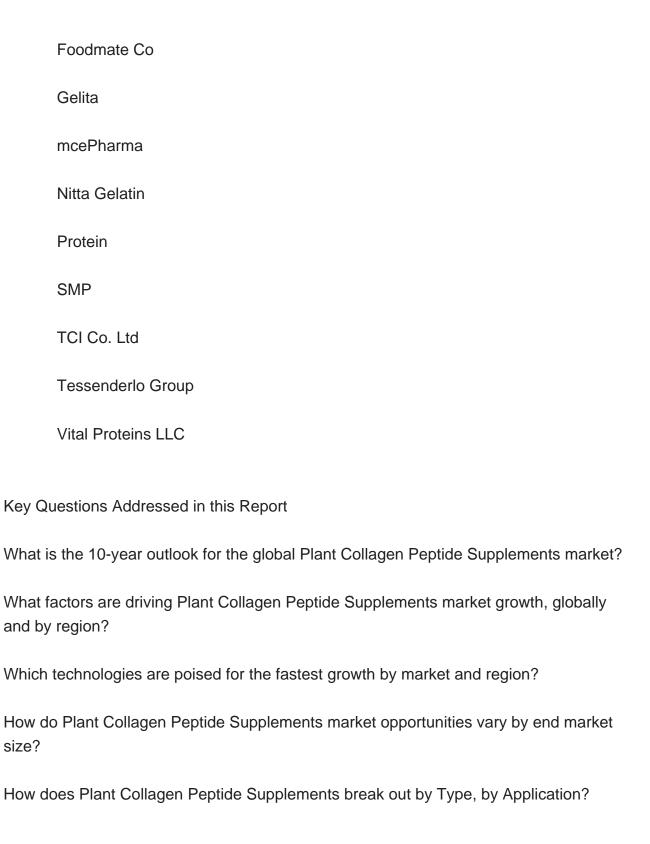














Contents

1 SCOPE OF THE REPORT

- 1.1 Market Introduction
- 1.2 Years Considered
- 1.3 Research Objectives
- 1.4 Market Research Methodology
- 1.5 Research Process and Data Source
- 1.6 Economic Indicators
- 1.7 Currency Considered
- 1.8 Market Estimation Caveats

2 EXECUTIVE SUMMARY

- 2.1 World Market Overview
 - 2.1.1 Global Plant Collagen Peptide Supplements Annual Sales 2019-2030
- 2.1.2 World Current & Future Analysis for Plant Collagen Peptide Supplements by Geographic Region, 2019, 2023 & 2030
- 2.1.3 World Current & Future Analysis for Plant Collagen Peptide Supplements by Country/Region, 2019, 2023 & 2030
- 2.2 Plant Collagen Peptide Supplements Segment by Type
 - 2.2.1 Solid
 - 2.2.2 Liquid
- 2.3 Plant Collagen Peptide Supplements Sales by Type
- 2.3.1 Global Plant Collagen Peptide Supplements Sales Market Share by Type (2019-2024)
- 2.3.2 Global Plant Collagen Peptide Supplements Revenue and Market Share by Type (2019-2024)
 - 2.3.3 Global Plant Collagen Peptide Supplements Sale Price by Type (2019-2024)
- 2.4 Plant Collagen Peptide Supplements Segment by Application
 - 2.4.1 Food and Beverage
 - 2.4.2 Drug
 - 2.4.3 Health Care Products
 - 2.4.4 Others
- 2.5 Plant Collagen Peptide Supplements Sales by Application
- 2.5.1 Global Plant Collagen Peptide Supplements Sale Market Share by Application (2019-2024)
- 2.5.2 Global Plant Collagen Peptide Supplements Revenue and Market Share by



Application (2019-2024)

2.5.3 Global Plant Collagen Peptide Supplements Sale Price by Application (2019-2024)

3 GLOBAL BY COMPANY

- 3.1 Global Plant Collagen Peptide Supplements Breakdown Data by Company
- 3.1.1 Global Plant Collagen Peptide Supplements Annual Sales by Company (2019-2024)
- 3.1.2 Global Plant Collagen Peptide Supplements Sales Market Share by Company (2019-2024)
- 3.2 Global Plant Collagen Peptide Supplements Annual Revenue by Company (2019-2024)
 - 3.2.1 Global Plant Collagen Peptide Supplements Revenue by Company (2019-2024)
- 3.2.2 Global Plant Collagen Peptide Supplements Revenue Market Share by Company (2019-2024)
- 3.3 Global Plant Collagen Peptide Supplements Sale Price by Company
- 3.4 Key Manufacturers Plant Collagen Peptide Supplements Producing Area Distribution, Sales Area, Product Type
- 3.4.1 Key Manufacturers Plant Collagen Peptide Supplements Product Location Distribution
- 3.4.2 Players Plant Collagen Peptide Supplements Products Offered
- 3.5 Market Concentration Rate Analysis
 - 3.5.1 Competition Landscape Analysis
 - 3.5.2 Concentration Ratio (CR3, CR5 and CR10) & (2019-2024)
- 3.6 New Products and Potential Entrants
- 3.7 Market M&A Activity & Strategy

4 WORLD HISTORIC REVIEW FOR PLANT COLLAGEN PEPTIDE SUPPLEMENTS BY GEOGRAPHIC REGION

- 4.1 World Historic Plant Collagen Peptide Supplements Market Size by Geographic Region (2019-2024)
- 4.1.1 Global Plant Collagen Peptide Supplements Annual Sales by Geographic Region (2019-2024)
- 4.1.2 Global Plant Collagen Peptide Supplements Annual Revenue by Geographic Region (2019-2024)
- 4.2 World Historic Plant Collagen Peptide Supplements Market Size by Country/Region (2019-2024)



- 4.2.1 Global Plant Collagen Peptide Supplements Annual Sales by Country/Region (2019-2024)
- 4.2.2 Global Plant Collagen Peptide Supplements Annual Revenue by Country/Region (2019-2024)
- 4.3 Americas Plant Collagen Peptide Supplements Sales Growth
- 4.4 APAC Plant Collagen Peptide Supplements Sales Growth
- 4.5 Europe Plant Collagen Peptide Supplements Sales Growth
- 4.6 Middle East & Africa Plant Collagen Peptide Supplements Sales Growth

5 AMERICAS

- 5.1 Americas Plant Collagen Peptide Supplements Sales by Country
- 5.1.1 Americas Plant Collagen Peptide Supplements Sales by Country (2019-2024)
- 5.1.2 Americas Plant Collagen Peptide Supplements Revenue by Country (2019-2024)
- 5.2 Americas Plant Collagen Peptide Supplements Sales by Type (2019-2024)
- 5.3 Americas Plant Collagen Peptide Supplements Sales by Application (2019-2024)
- 5.4 United States
- 5.5 Canada
- 5.6 Mexico
- 5.7 Brazil

6 APAC

- 6.1 APAC Plant Collagen Peptide Supplements Sales by Region
 - 6.1.1 APAC Plant Collagen Peptide Supplements Sales by Region (2019-2024)
 - 6.1.2 APAC Plant Collagen Peptide Supplements Revenue by Region (2019-2024)
- 6.2 APAC Plant Collagen Peptide Supplements Sales by Type (2019-2024)
- 6.3 APAC Plant Collagen Peptide Supplements Sales by Application (2019-2024)
- 6.4 China
- 6.5 Japan
- 6.6 South Korea
- 6.7 Southeast Asia
- 6.8 India
- 6.9 Australia
- 6.10 China Taiwan

7 EUROPE

7.1 Europe Plant Collagen Peptide Supplements by Country



- 7.1.1 Europe Plant Collagen Peptide Supplements Sales by Country (2019-2024)
- 7.1.2 Europe Plant Collagen Peptide Supplements Revenue by Country (2019-2024)
- 7.2 Europe Plant Collagen Peptide Supplements Sales by Type (2019-2024)
- 7.3 Europe Plant Collagen Peptide Supplements Sales by Application (2019-2024)
- 7.4 Germany
- 7.5 France
- 7.6 UK
- 7.7 Italy
- 7.8 Russia

8 MIDDLE EAST & AFRICA

- 8.1 Middle East & Africa Plant Collagen Peptide Supplements by Country
- 8.1.1 Middle East & Africa Plant Collagen Peptide Supplements Sales by Country (2019-2024)
- 8.1.2 Middle East & Africa Plant Collagen Peptide Supplements Revenue by Country (2019-2024)
- 8.2 Middle East & Africa Plant Collagen Peptide Supplements Sales by Type (2019-2024)
- 8.3 Middle East & Africa Plant Collagen Peptide Supplements Sales by Application (2019-2024)
- 8.4 Egypt
- 8.5 South Africa
- 8.6 Israel
- 8.7 Turkey
- 8.8 GCC Countries

9 MARKET DRIVERS, CHALLENGES AND TRENDS

- 9.1 Market Drivers & Growth Opportunities
- 9.2 Market Challenges & Risks
- 9.3 Industry Trends

10 MANUFACTURING COST STRUCTURE ANALYSIS

- 10.1 Raw Material and Suppliers
- 10.2 Manufacturing Cost Structure Analysis of Plant Collagen Peptide Supplements
- 10.3 Manufacturing Process Analysis of Plant Collagen Peptide Supplements
- 10.4 Industry Chain Structure of Plant Collagen Peptide Supplements



11 MARKETING, DISTRIBUTORS AND CUSTOMER

- 11.1 Sales Channel
 - 11.1.1 Direct Channels
 - 11.1.2 Indirect Channels
- 11.2 Plant Collagen Peptide Supplements Distributors
- 11.3 Plant Collagen Peptide Supplements Customer

12 WORLD FORECAST REVIEW FOR PLANT COLLAGEN PEPTIDE SUPPLEMENTS BY GEOGRAPHIC REGION

- 12.1 Global Plant Collagen Peptide Supplements Market Size Forecast by Region
 - 12.1.1 Global Plant Collagen Peptide Supplements Forecast by Region (2025-2030)
- 12.1.2 Global Plant Collagen Peptide Supplements Annual Revenue Forecast by Region (2025-2030)
- 12.2 Americas Forecast by Country (2025-2030)
- 12.3 APAC Forecast by Region (2025-2030)
- 12.4 Europe Forecast by Country (2025-2030)
- 12.5 Middle East & Africa Forecast by Country (2025-2030)
- 12.6 Global Plant Collagen Peptide Supplements Forecast by Type (2025-2030)
- 12.7 Global Plant Collagen Peptide Supplements Forecast by Application (2025-2030)

13 KEY PLAYERS ANALYSIS

- 13.1 Amicogen
 - 13.1.1 Amicogen Company Information
- 13.1.2 Amicogen Plant Collagen Peptide Supplements Product Portfolios and Specifications
- 13.1.3 Amicogen Plant Collagen Peptide Supplements Sales, Revenue, Price and Gross Margin (2019-2024)
 - 13.1.4 Amicogen Main Business Overview
 - 13.1.5 Amicogen Latest Developments
- 13.2 Asterism Healthcare
 - 13.2.1 Asterism Healthcare Company Information
- 13.2.2 Asterism Healthcare Plant Collagen Peptide Supplements Product Portfolios and Specifications
- 13.2.3 Asterism Healthcare Plant Collagen Peptide Supplements Sales, Revenue, Price and Gross Margin (2019-2024)



- 13.2.4 Asterism Healthcare Main Business Overview
- 13.2.5 Asterism Healthcare Latest Developments
- 13.3 ATP Co. Ltd
 - 13.3.1 ATP Co. Ltd Company Information
- 13.3.2 ATP Co. Ltd Plant Collagen Peptide Supplements Product Portfolios and Specifications
- 13.3.3 ATP Co. Ltd Plant Collagen Peptide Supplements Sales, Revenue, Price and Gross Margin (2019-2024)
 - 13.3.4 ATP Co. Ltd Main Business Overview
 - 13.3.5 ATP Co. Ltd Latest Developments
- 13.4 BioCell Technology
 - 13.4.1 BioCell Technology Company Information
- 13.4.2 BioCell Technology Plant Collagen Peptide Supplements Product Portfolios and Specifications
- 13.4.3 BioCell Technology Plant Collagen Peptide Supplements Sales, Revenue, Price and Gross Margin (2019-2024)
 - 13.4.4 BioCell Technology Main Business Overview
 - 13.4.5 BioCell Technology Latest Developments
- 13.5 Darling Ingredients
 - 13.5.1 Darling Ingredients Company Information
- 13.5.2 Darling Ingredients Plant Collagen Peptide Supplements Product Portfolios and Specifications
- 13.5.3 Darling Ingredients Plant Collagen Peptide Supplements Sales, Revenue, Price and Gross Margin (2019-2024)
 - 13.5.4 Darling Ingredients Main Business Overview
 - 13.5.5 Darling Ingredients Latest Developments
- 13.6 Foodmate Co
 - 13.6.1 Foodmate Co Company Information
- 13.6.2 Foodmate Co Plant Collagen Peptide Supplements Product Portfolios and Specifications
- 13.6.3 Foodmate Co Plant Collagen Peptide Supplements Sales, Revenue, Price and Gross Margin (2019-2024)
 - 13.6.4 Foodmate Co Main Business Overview
 - 13.6.5 Foodmate Co Latest Developments
- 13.7 Gelita
 - 13.7.1 Gelita Company Information
- 13.7.2 Gelita Plant Collagen Peptide Supplements Product Portfolios and Specifications
 - 13.7.3 Gelita Plant Collagen Peptide Supplements Sales, Revenue, Price and Gross



Margin (2019-2024)

- 13.7.4 Gelita Main Business Overview
- 13.7.5 Gelita Latest Developments
- 13.8 mcePharma
 - 13.8.1 mcePharma Company Information
- 13.8.2 mcePharma Plant Collagen Peptide Supplements Product Portfolios and Specifications
- 13.8.3 mcePharma Plant Collagen Peptide Supplements Sales, Revenue, Price and Gross Margin (2019-2024)
 - 13.8.4 mcePharma Main Business Overview
 - 13.8.5 mcePharma Latest Developments
- 13.9 Nitta Gelatin
- 13.9.1 Nitta Gelatin Company Information
- 13.9.2 Nitta Gelatin Plant Collagen Peptide Supplements Product Portfolios and Specifications
- 13.9.3 Nitta Gelatin Plant Collagen Peptide Supplements Sales, Revenue, Price and Gross Margin (2019-2024)
 - 13.9.4 Nitta Gelatin Main Business Overview
 - 13.9.5 Nitta Gelatin Latest Developments
- 13.10 Protein
 - 13.10.1 Protein Company Information
- 13.10.2 Protein Plant Collagen Peptide Supplements Product Portfolios and Specifications
- 13.10.3 Protein Plant Collagen Peptide Supplements Sales, Revenue, Price and Gross Margin (2019-2024)
 - 13.10.4 Protein Main Business Overview
 - 13.10.5 Protein Latest Developments
- 13.11 SMP
 - 13.11.1 SMP Company Information
- 13.11.2 SMP Plant Collagen Peptide Supplements Product Portfolios and Specifications
- 13.11.3 SMP Plant Collagen Peptide Supplements Sales, Revenue, Price and Gross Margin (2019-2024)
 - 13.11.4 SMP Main Business Overview
 - 13.11.5 SMP Latest Developments
- 13.12 TCI Co. Ltd
 - 13.12.1 TCI Co. Ltd Company Information
- 13.12.2 TCI Co. Ltd Plant Collagen Peptide Supplements Product Portfolios and Specifications



- 13.12.3 TCI Co. Ltd Plant Collagen Peptide Supplements Sales, Revenue, Price and Gross Margin (2019-2024)
 - 13.12.4 TCI Co. Ltd Main Business Overview
 - 13.12.5 TCI Co. Ltd Latest Developments
- 13.13 Tessenderlo Group
 - 13.13.1 Tessenderlo Group Company Information
- 13.13.2 Tessenderlo Group Plant Collagen Peptide Supplements Product Portfolios and Specifications
- 13.13.3 Tessenderlo Group Plant Collagen Peptide Supplements Sales, Revenue, Price and Gross Margin (2019-2024)
 - 13.13.4 Tessenderlo Group Main Business Overview
 - 13.13.5 Tessenderlo Group Latest Developments
- 13.14 Vital Proteins LLC
 - 13.14.1 Vital Proteins LLC Company Information
- 13.14.2 Vital Proteins LLC Plant Collagen Peptide Supplements Product Portfolios and Specifications
- 13.14.3 Vital Proteins LLC Plant Collagen Peptide Supplements Sales, Revenue, Price and Gross Margin (2019-2024)
 - 13.14.4 Vital Proteins LLC Main Business Overview
 - 13.14.5 Vital Proteins LLC Latest Developments

14 RESEARCH FINDINGS AND CONCLUSION



List Of Tables

LIST OF TABLES

Table 1. Plant Collagen Peptide Supplements Annual Sales CAGR by Geographic Region (2019, 2023 & 2030) & (\$ millions)

Table 2. Plant Collagen Peptide Supplements Annual Sales CAGR by Country/Region (2019, 2023 & 2030) & (\$ millions)

Table 3. Major Players of Solid

Table 4. Major Players of Liquid

Table 5. Global Plant Collagen Peptide Supplements Sales by Type (2019-2024) & (Tons)

Table 6. Global Plant Collagen Peptide Supplements Sales Market Share by Type (2019-2024)

Table 7. Global Plant Collagen Peptide Supplements Revenue by Type (2019-2024) & (\$ million)

Table 8. Global Plant Collagen Peptide Supplements Revenue Market Share by Type (2019-2024)

Table 9. Global Plant Collagen Peptide Supplements Sale Price by Type (2019-2024) & (US\$/Ton)

Table 10. Global Plant Collagen Peptide Supplements Sale by Application (2019-2024) & (Tons)

Table 11. Global Plant Collagen Peptide Supplements Sale Market Share by Application (2019-2024)

Table 12. Global Plant Collagen Peptide Supplements Revenue by Application (2019-2024) & (\$ million)

Table 13. Global Plant Collagen Peptide Supplements Revenue Market Share by Application (2019-2024)

Table 14. Global Plant Collagen Peptide Supplements Sale Price by Application (2019-2024) & (US\$/Ton)

Table 15. Global Plant Collagen Peptide Supplements Sales by Company (2019-2024) & (Tons)

Table 16. Global Plant Collagen Peptide Supplements Sales Market Share by Company (2019-2024)

Table 17. Global Plant Collagen Peptide Supplements Revenue by Company (2019-2024) & (\$ millions)

Table 18. Global Plant Collagen Peptide Supplements Revenue Market Share by Company (2019-2024)

Table 19. Global Plant Collagen Peptide Supplements Sale Price by Company



(2019-2024) & (US\$/Ton)

Table 20. Key Manufacturers Plant Collagen Peptide Supplements Producing Area Distribution and Sales Area

Table 21. Players Plant Collagen Peptide Supplements Products Offered

Table 22. Plant Collagen Peptide Supplements Concentration Ratio (CR3, CR5 and CR10) & (2019-2024)

Table 23. New Products and Potential Entrants

Table 24. Market M&A Activity & Strategy

Table 25. Global Plant Collagen Peptide Supplements Sales by Geographic Region (2019-2024) & (Tons)

Table 26. Global Plant Collagen Peptide Supplements Sales Market Share Geographic Region (2019-2024)

Table 27. Global Plant Collagen Peptide Supplements Revenue by Geographic Region (2019-2024) & (\$ millions)

Table 28. Global Plant Collagen Peptide Supplements Revenue Market Share by Geographic Region (2019-2024)

Table 29. Global Plant Collagen Peptide Supplements Sales by Country/Region (2019-2024) & (Tons)

Table 30. Global Plant Collagen Peptide Supplements Sales Market Share by Country/Region (2019-2024)

Table 31. Global Plant Collagen Peptide Supplements Revenue by Country/Region (2019-2024) & (\$ millions)

Table 32. Global Plant Collagen Peptide Supplements Revenue Market Share by Country/Region (2019-2024)

Table 33. Americas Plant Collagen Peptide Supplements Sales by Country (2019-2024) & (Tons)

Table 34. Americas Plant Collagen Peptide Supplements Sales Market Share by Country (2019-2024)

Table 35. Americas Plant Collagen Peptide Supplements Revenue by Country (2019-2024) & (\$ millions)

Table 36. Americas Plant Collagen Peptide Supplements Sales by Type (2019-2024) & (Tons)

Table 37. Americas Plant Collagen Peptide Supplements Sales by Application (2019-2024) & (Tons)

Table 38. APAC Plant Collagen Peptide Supplements Sales by Region (2019-2024) & (Tons)

Table 39. APAC Plant Collagen Peptide Supplements Sales Market Share by Region (2019-2024)

Table 40. APAC Plant Collagen Peptide Supplements Revenue by Region (2019-2024)



& (\$ millions)

Table 41. APAC Plant Collagen Peptide Supplements Sales by Type (2019-2024) & (Tons)

Table 42. APAC Plant Collagen Peptide Supplements Sales by Application (2019-2024) & (Tons)

Table 43. Europe Plant Collagen Peptide Supplements Sales by Country (2019-2024) & (Tons)

Table 44. Europe Plant Collagen Peptide Supplements Revenue by Country (2019-2024) & (\$ millions)

Table 45. Europe Plant Collagen Peptide Supplements Sales by Type (2019-2024) & (Tons)

Table 46. Europe Plant Collagen Peptide Supplements Sales by Application (2019-2024) & (Tons)

Table 47. Middle East & Africa Plant Collagen Peptide Supplements Sales by Country (2019-2024) & (Tons)

Table 48. Middle East & Africa Plant Collagen Peptide Supplements Revenue Market Share by Country (2019-2024)

Table 49. Middle East & Africa Plant Collagen Peptide Supplements Sales by Type (2019-2024) & (Tons)

Table 50. Middle East & Africa Plant Collagen Peptide Supplements Sales by Application (2019-2024) & (Tons)

Table 51. Key Market Drivers & Growth Opportunities of Plant Collagen Peptide Supplements

Table 52. Key Market Challenges & Risks of Plant Collagen Peptide Supplements

Table 53. Key Industry Trends of Plant Collagen Peptide Supplements

Table 54. Plant Collagen Peptide Supplements Raw Material

Table 55. Key Suppliers of Raw Materials

Table 56. Plant Collagen Peptide Supplements Distributors List

Table 57. Plant Collagen Peptide Supplements Customer List

Table 58. Global Plant Collagen Peptide Supplements Sales Forecast by Region (2025-2030) & (Tons)

Table 59. Global Plant Collagen Peptide Supplements Revenue Forecast by Region (2025-2030) & (\$ millions)

Table 60. Americas Plant Collagen Peptide Supplements Sales Forecast by Country (2025-2030) & (Tons)

Table 61. Americas Plant Collagen Peptide Supplements Annual Revenue Forecast by Country (2025-2030) & (\$ millions)

Table 62. APAC Plant Collagen Peptide Supplements Sales Forecast by Region (2025-2030) & (Tons)



Table 63. APAC Plant Collagen Peptide Supplements Annual Revenue Forecast by Region (2025-2030) & (\$ millions)

Table 64. Europe Plant Collagen Peptide Supplements Sales Forecast by Country (2025-2030) & (Tons)

Table 65. Europe Plant Collagen Peptide Supplements Revenue Forecast by Country (2025-2030) & (\$ millions)

Table 66. Middle East & Africa Plant Collagen Peptide Supplements Sales Forecast by Country (2025-2030) & (Tons)

Table 67. Middle East & Africa Plant Collagen Peptide Supplements Revenue Forecast by Country (2025-2030) & (\$ millions)

Table 68. Global Plant Collagen Peptide Supplements Sales Forecast by Type (2025-2030) & (Tons)

Table 69. Global Plant Collagen Peptide Supplements Revenue Forecast by Type (2025-2030) & (\$ millions)

Table 70. Global Plant Collagen Peptide Supplements Sales Forecast by Application (2025-2030) & (Tons)

Table 71. Global Plant Collagen Peptide Supplements Revenue Forecast by Application (2025-2030) & (\$ millions)

Table 72. Amicogen Basic Information, Plant Collagen Peptide Supplements Manufacturing Base, Sales Area and Its Competitors

Table 73. Amicogen Plant Collagen Peptide Supplements Product Portfolios and Specifications

Table 74. Amicogen Plant Collagen Peptide Supplements Sales (Tons), Revenue (\$ Million), Price (US\$/Ton) and Gross Margin (2019-2024)

Table 75. Amicogen Main Business

Table 76. Amicogen Latest Developments

Table 77. Asterism Healthcare Basic Information, Plant Collagen Peptide Supplements Manufacturing Base, Sales Area and Its Competitors

Table 78. Asterism Healthcare Plant Collagen Peptide Supplements Product Portfolios and Specifications

Table 79. Asterism Healthcare Plant Collagen Peptide Supplements Sales (Tons),

Revenue (\$ Million), Price (US\$/Ton) and Gross Margin (2019-2024)

Table 80. Asterism Healthcare Main Business

Table 81. Asterism Healthcare Latest Developments

Table 82. ATP Co. Ltd Basic Information, Plant Collagen Peptide Supplements Manufacturing Base, Sales Area and Its Competitors

Table 83. ATP Co. Ltd Plant Collagen Peptide Supplements Product Portfolios and Specifications

Table 84. ATP Co. Ltd Plant Collagen Peptide Supplements Sales (Tons), Revenue (\$



Million), Price (US\$/Ton) and Gross Margin (2019-2024)

Table 85. ATP Co. Ltd Main Business

Table 86. ATP Co. Ltd Latest Developments

Table 87. BioCell Technology Basic Information, Plant Collagen Peptide Supplements Manufacturing Base, Sales Area and Its Competitors

Table 88. BioCell Technology Plant Collagen Peptide Supplements Product Portfolios and Specifications

Table 89. BioCell Technology Plant Collagen Peptide Supplements Sales (Tons),

Revenue (\$ Million), Price (US\$/Ton) and Gross Margin (2019-2024)

Table 90. BioCell Technology Main Business

Table 91. BioCell Technology Latest Developments

Table 92. Darling Ingredients Basic Information, Plant Collagen Peptide Supplements Manufacturing Base, Sales Area and Its Competitors

Table 93. Darling Ingredients Plant Collagen Peptide Supplements Product Portfolios and Specifications

Table 94. Darling Ingredients Plant Collagen Peptide Supplements Sales (Tons),

Revenue (\$ Million), Price (US\$/Ton) and Gross Margin (2019-2024)

Table 95. Darling Ingredients Main Business

Table 96. Darling Ingredients Latest Developments

Table 97. Foodmate Co Basic Information, Plant Collagen Peptide Supplements

Manufacturing Base, Sales Area and Its Competitors

Table 98. Foodmate Co Plant Collagen Peptide Supplements Product Portfolios and Specifications

Table 99. Foodmate Co Plant Collagen Peptide Supplements Sales (Tons), Revenue (\$ Million), Price (US\$/Ton) and Gross Margin (2019-2024)

Table 100. Foodmate Co Main Business

Table 101. Foodmate Co Latest Developments

Table 102. Gelita Basic Information, Plant Collagen Peptide Supplements

Manufacturing Base, Sales Area and Its Competitors

Table 103. Gelita Plant Collagen Peptide Supplements Product Portfolios and Specifications

Table 104. Gelita Plant Collagen Peptide Supplements Sales (Tons), Revenue (\$

Million), Price (US\$/Ton) and Gross Margin (2019-2024)

Table 105. Gelita Main Business

Table 106. Gelita Latest Developments

Table 107. mcePharma Basic Information, Plant Collagen Peptide Supplements

Manufacturing Base, Sales Area and Its Competitors

Table 108. mcePharma Plant Collagen Peptide Supplements Product Portfolios and Specifications



Table 109. mcePharma Plant Collagen Peptide Supplements Sales (Tons), Revenue (\$ Million), Price (US\$/Ton) and Gross Margin (2019-2024)

Table 110. mcePharma Main Business

Table 111. mcePharma Latest Developments

Table 112. Nitta Gelatin Basic Information, Plant Collagen Peptide Supplements

Manufacturing Base, Sales Area and Its Competitors

Table 113. Nitta Gelatin Plant Collagen Peptide Supplements Product Portfolios and Specifications

Table 114. Nitta Gelatin Plant Collagen Peptide Supplements Sales (Tons), Revenue (\$ Million), Price (US\$/Ton) and Gross Margin (2019-2024)

Table 115. Nitta Gelatin Main Business

Table 116. Nitta Gelatin Latest Developments

Table 117. Protein Basic Information, Plant Collagen Peptide Supplements

Manufacturing Base, Sales Area and Its Competitors

Table 118. Protein Plant Collagen Peptide Supplements Product Portfolios and Specifications

Table 119. Protein Plant Collagen Peptide Supplements Sales (Tons), Revenue (\$ Million), Price (US\$/Ton) and Gross Margin (2019-2024)

Table 120. Protein Main Business

Table 121. Protein Latest Developments

Table 122. SMP Basic Information, Plant Collagen Peptide Supplements Manufacturing Base, Sales Area and Its Competitors

Table 123. SMP Plant Collagen Peptide Supplements Product Portfolios and Specifications

Table 124. SMP Plant Collagen Peptide Supplements Sales (Tons), Revenue (\$ Million), Price (US\$/Ton) and Gross Margin (2019-2024)

Table 125. SMP Main Business

Table 126. SMP Latest Developments

Table 127. TCI Co. Ltd Basic Information, Plant Collagen Peptide Supplements Manufacturing Base, Sales Area and Its Competitors

Table 128. TCI Co. Ltd Plant Collagen Peptide Supplements Product Portfolios and Specifications

Table 129. TCI Co. Ltd Plant Collagen Peptide Supplements Sales (Tons), Revenue (\$ Million), Price (US\$/Ton) and Gross Margin (2019-2024)

Table 130. TCI Co. Ltd Main Business

Table 131. TCI Co. Ltd Latest Developments

Table 132. Tessenderlo Group Basic Information, Plant Collagen Peptide Supplements Manufacturing Base, Sales Area and Its Competitors

Table 133. Tessenderlo Group Plant Collagen Peptide Supplements Product Portfolios



and Specifications

Table 134. Tessenderlo Group Plant Collagen Peptide Supplements Sales (Tons),

Revenue (\$ Million), Price (US\$/Ton) and Gross Margin (2019-2024)

Table 135. Tessenderlo Group Main Business

Table 136. Tessenderlo Group Latest Developments

Table 137. Vital Proteins LLC Basic Information, Plant Collagen Peptide Supplements Manufacturing Base, Sales Area and Its Competitors

Table 138. Vital Proteins LLC Plant Collagen Peptide Supplements Product Portfolios and Specifications

Table 139. Vital Proteins LLC Plant Collagen Peptide Supplements Sales (Tons),

Revenue (\$ Million), Price (US\$/Ton) and Gross Margin (2019-2024)

Table 140. Vital Proteins LLC Main Business

Table 141. Vital Proteins LLC Latest Developments



List Of Figures

LIST OF FIGURES

- Figure 1. Picture of Plant Collagen Peptide Supplements
- Figure 2. Plant Collagen Peptide Supplements Report Years Considered
- Figure 3. Research Objectives
- Figure 4. Research Methodology
- Figure 5. Research Process and Data Source
- Figure 6. Global Plant Collagen Peptide Supplements Sales Growth Rate 2019-2030 (Tons)
- Figure 7. Global Plant Collagen Peptide Supplements Revenue Growth Rate 2019-2030 (\$ millions)
- Figure 8. Plant Collagen Peptide Supplements Sales by Geographic Region (2019, 2023 & 2030) & (\$ millions)
- Figure 9. Plant Collagen Peptide Supplements Sales Market Share by Country/Region (2023)
- Figure 10. Plant Collagen Peptide Supplements Sales Market Share by Country/Region (2019, 2023 & 2030)
- Figure 11. Product Picture of Solid
- Figure 12. Product Picture of Liquid
- Figure 13. Global Plant Collagen Peptide Supplements Sales Market Share by Type in 2023
- Figure 14. Global Plant Collagen Peptide Supplements Revenue Market Share by Type (2019-2024)
- Figure 15. Plant Collagen Peptide Supplements Consumed in Food and Beverage
- Figure 16. Global Plant Collagen Peptide Supplements Market: Food and Beverage (2019-2024) & (Tons)
- Figure 17. Plant Collagen Peptide Supplements Consumed in Drug
- Figure 18. Global Plant Collagen Peptide Supplements Market: Drug (2019-2024) & (Tons)
- Figure 19. Plant Collagen Peptide Supplements Consumed in Health Care Products
- Figure 20. Global Plant Collagen Peptide Supplements Market: Health Care Products (2019-2024) & (Tons)
- Figure 21. Plant Collagen Peptide Supplements Consumed in Others
- Figure 22. Global Plant Collagen Peptide Supplements Market: Others (2019-2024) & (Tons)
- Figure 23. Global Plant Collagen Peptide Supplements Sale Market Share by Application (2023)



- Figure 24. Global Plant Collagen Peptide Supplements Revenue Market Share by Application in 2023
- Figure 25. Plant Collagen Peptide Supplements Sales by Company in 2023 (Tons)
- Figure 26. Global Plant Collagen Peptide Supplements Sales Market Share by Company in 2023
- Figure 27. Plant Collagen Peptide Supplements Revenue by Company in 2023 (\$ millions)
- Figure 28. Global Plant Collagen Peptide Supplements Revenue Market Share by Company in 2023
- Figure 29. Global Plant Collagen Peptide Supplements Sales Market Share by Geographic Region (2019-2024)
- Figure 30. Global Plant Collagen Peptide Supplements Revenue Market Share by Geographic Region in 2023
- Figure 31. Americas Plant Collagen Peptide Supplements Sales 2019-2024 (Tons)
- Figure 32. Americas Plant Collagen Peptide Supplements Revenue 2019-2024 (\$ millions)
- Figure 33. APAC Plant Collagen Peptide Supplements Sales 2019-2024 (Tons)
- Figure 34. APAC Plant Collagen Peptide Supplements Revenue 2019-2024 (\$ millions)
- Figure 35. Europe Plant Collagen Peptide Supplements Sales 2019-2024 (Tons)
- Figure 36. Europe Plant Collagen Peptide Supplements Revenue 2019-2024 (\$ millions)
- Figure 37. Middle East & Africa Plant Collagen Peptide Supplements Sales 2019-2024 (Tons)
- Figure 38. Middle East & Africa Plant Collagen Peptide Supplements Revenue 2019-2024 (\$ millions)
- Figure 39. Americas Plant Collagen Peptide Supplements Sales Market Share by Country in 2023
- Figure 40. Americas Plant Collagen Peptide Supplements Revenue Market Share by Country (2019-2024)
- Figure 41. Americas Plant Collagen Peptide Supplements Sales Market Share by Type (2019-2024)
- Figure 42. Americas Plant Collagen Peptide Supplements Sales Market Share by Application (2019-2024)
- Figure 43. United States Plant Collagen Peptide Supplements Revenue Growth 2019-2024 (\$ millions)
- Figure 44. Canada Plant Collagen Peptide Supplements Revenue Growth 2019-2024 (\$ millions)
- Figure 45. Mexico Plant Collagen Peptide Supplements Revenue Growth 2019-2024 (\$ millions)



Figure 46. Brazil Plant Collagen Peptide Supplements Revenue Growth 2019-2024 (\$ millions)

Figure 47. APAC Plant Collagen Peptide Supplements Sales Market Share by Region in 2023

Figure 48. APAC Plant Collagen Peptide Supplements Revenue Market Share by Region (2019-2024)

Figure 49. APAC Plant Collagen Peptide Supplements Sales Market Share by Type (2019-2024)

Figure 50. APAC Plant Collagen Peptide Supplements Sales Market Share by Application (2019-2024)

Figure 51. China Plant Collagen Peptide Supplements Revenue Growth 2019-2024 (\$ millions)

Figure 52. Japan Plant Collagen Peptide Supplements Revenue Growth 2019-2024 (\$ millions)

Figure 53. South Korea Plant Collagen Peptide Supplements Revenue Growth 2019-2024 (\$ millions)

Figure 54. Southeast Asia Plant Collagen Peptide Supplements Revenue Growth 2019-2024 (\$ millions)

Figure 55. India Plant Collagen Peptide Supplements Revenue Growth 2019-2024 (\$ millions)

Figure 56. Australia Plant Collagen Peptide Supplements Revenue Growth 2019-2024 (\$ millions)

Figure 57. China Taiwan Plant Collagen Peptide Supplements Revenue Growth 2019-2024 (\$ millions)

Figure 58. Europe Plant Collagen Peptide Supplements Sales Market Share by Country in 2023

Figure 59. Europe Plant Collagen Peptide Supplements Revenue Market Share by Country (2019-2024)

Figure 60. Europe Plant Collagen Peptide Supplements Sales Market Share by Type (2019-2024)

Figure 61. Europe Plant Collagen Peptide Supplements Sales Market Share by Application (2019-2024)

Figure 62. Germany Plant Collagen Peptide Supplements Revenue Growth 2019-2024 (\$ millions)

Figure 63. France Plant Collagen Peptide Supplements Revenue Growth 2019-2024 (\$ millions)

Figure 64. UK Plant Collagen Peptide Supplements Revenue Growth 2019-2024 (\$ millions)

Figure 65. Italy Plant Collagen Peptide Supplements Revenue Growth 2019-2024 (\$



millions)

Figure 66. Russia Plant Collagen Peptide Supplements Revenue Growth 2019-2024 (\$ millions)

Figure 67. Middle East & Africa Plant Collagen Peptide Supplements Sales Market Share by Country (2019-2024)

Figure 68. Middle East & Africa Plant Collagen Peptide Supplements Sales Market Share by Type (2019-2024)

Figure 69. Middle East & Africa Plant Collagen Peptide Supplements Sales Market Share by Application (2019-2024)

Figure 70. Egypt Plant Collagen Peptide Supplements Revenue Growth 2019-2024 (\$ millions)

Figure 71. South Africa Plant Collagen Peptide Supplements Revenue Growth 2019-2024 (\$ millions)

Figure 72. Israel Plant Collagen Peptide Supplements Revenue Growth 2019-2024 (\$ millions)

Figure 73. Turkey Plant Collagen Peptide Supplements Revenue Growth 2019-2024 (\$ millions)

Figure 74. GCC Countries Plant Collagen Peptide Supplements Revenue Growth 2019-2024 (\$ millions)

Figure 75. Manufacturing Cost Structure Analysis of Plant Collagen Peptide Supplements in 2023

Figure 76. Manufacturing Process Analysis of Plant Collagen Peptide Supplements

Figure 77. Industry Chain Structure of Plant Collagen Peptide Supplements

Figure 78. Channels of Distribution

Figure 79. Global Plant Collagen Peptide Supplements Sales Market Forecast by Region (2025-2030)

Figure 80. Global Plant Collagen Peptide Supplements Revenue Market Share Forecast by Region (2025-2030)

Figure 81. Global Plant Collagen Peptide Supplements Sales Market Share Forecast by Type (2025-2030)

Figure 82. Global Plant Collagen Peptide Supplements Revenue Market Share Forecast by Type (2025-2030)

Figure 83. Global Plant Collagen Peptide Supplements Sales Market Share Forecast by Application (2025-2030)

Figure 84. Global Plant Collagen Peptide Supplements Revenue Market Share Forecast by Application (2025-2030)



I would like to order

Product name: Global Plant Collagen Peptide Supplements Market Growth 2024-2030

Product link: https://marketpublishers.com/r/GF6589B7BC01EN.html

Price: US\$ 3,660.00 (Single User License / Electronic Delivery)

If you want to order Corporate License or Hard Copy, please, contact our Customer

Service:

info@marketpublishers.com

Payment

To pay by Credit Card (Visa, MasterCard, American Express, PayPal), please, click button on product page https://marketpublishers.com/r/GF6589B7BC01EN.html

To pay by Wire Transfer, please, fill in your contact details in the form below:

First name:	
Last name:	
Email:	
Company:	
Address:	
City:	
Zip code:	
Country:	
Tel:	
Fax:	
Your message:	
	**All fields are required
	Custumer signature

Please, note that by ordering from marketpublishers.com you are agreeing to our Terms & Conditions at https://marketpublishers.com/docs/terms.html

To place an order via fax simply print this form, fill in the information below and fax the completed form to +44 20 7900 3970