

Global Pipette Filler Market Growth 2023-2029

https://marketpublishers.com/r/G1A8F05BBE04EN.html

Date: December 2023

Pages: 141

Price: US\$ 3,660.00 (Single User License)

ID: G1A8F05BBE04EN

Abstracts

The report requires updating with new data and is sent in 48 hours after order is placed.

According to our LPI (LP Information) latest study, the global Pipette Filler market size was valued at US\$ million in 2022. With growing demand in downstream market, the Pipette Filler is forecast to a readjusted size of US\$ million by 2029 with a CAGR of % during review period.

The research report highlights the growth potential of the global Pipette Filler market. Pipette Filler are expected to show stable growth in the future market. However, product differentiation, reducing costs, and supply chain optimization remain crucial for the widespread adoption of Pipette Filler. Market players need to invest in research and development, forge strategic partnerships, and align their offerings with evolving consumer preferences to capitalize on the immense opportunities presented by the Pipette Filler market.

Key Features:

The report on Pipette Filler market reflects various aspects and provide valuable insights into the industry.

Market Size and Growth: The research report provide an overview of the current size and growth of the Pipette Filler market. It may include historical data, market segmentation by Type (e.g., Electronic Type, Machanical Type), and regional breakdowns.

Market Drivers and Challenges: The report can identify and analyse the factors driving the growth of the Pipette Filler market, such as government regulations, environmental concerns, technological advancements, and changing consumer preferences. It can



also highlight the challenges faced by the industry, including infrastructure limitations, range anxiety, and high upfront costs.

Competitive Landscape: The research report provides analysis of the competitive landscape within the Pipette Filler market. It includes profiles of key players, their market share, strategies, and product offerings. The report can also highlight emerging players and their potential impact on the market.

Technological Developments: The research report can delve into the latest technological developments in the Pipette Filler industry. This include advancements in Pipette Filler technology, Pipette Filler new entrants, Pipette Filler new investment, and other innovations that are shaping the future of Pipette Filler.

Downstream Procumbent Preference: The report can shed light on customer procumbent behaviour and adoption trends in the Pipette Filler market. It includes factors influencing customer 'purchasing decisions, preferences for Pipette Filler product.

Government Policies and Incentives: The research report analyse the impact of government policies and incentives on the Pipette Filler market. This may include an assessment of regulatory frameworks, subsidies, tax incentives, and other measures aimed at promoting Pipette Filler market. The report also evaluates the effectiveness of these policies in driving market growth.

Environmental Impact and Sustainability: The research report assess the environmental impact and sustainability aspects of the Pipette Filler market.

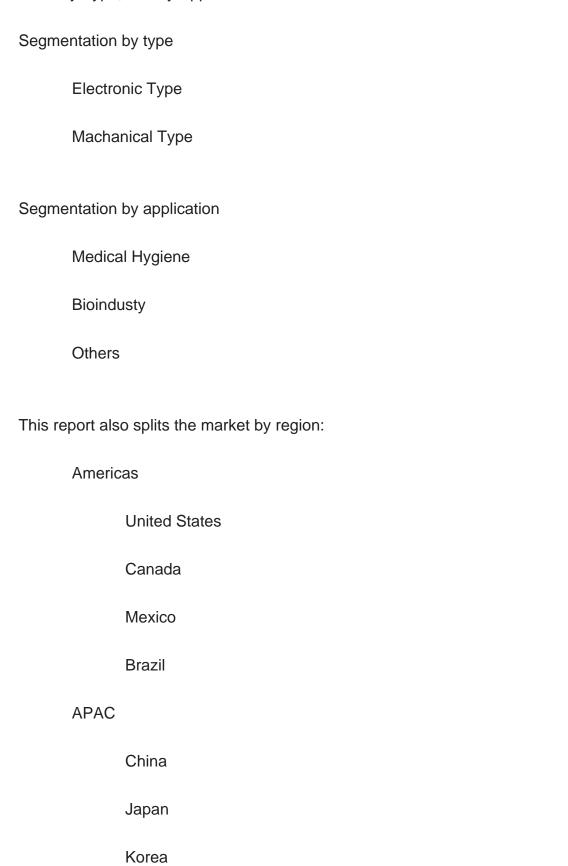
Market Forecasts and Future Outlook: Based on the analysis conducted, the research report provide market forecasts and outlook for the Pipette Filler industry. This includes projections of market size, growth rates, regional trends, and predictions on technological advancements and policy developments.

Recommendations and Opportunities: The report conclude with recommendations for industry stakeholders, policymakers, and investors. It highlights potential opportunities for market players to capitalize on emerging trends, overcome challenges, and contribute to the growth and development of the Pipette Filler market.


Market Segmentation:



Pipette Filler market is split by Type and by Application. For the period 2018-2029, the growth among segments provides accurate calculations and forecasts for consumption value by Type, and by Application in terms of volume and value.





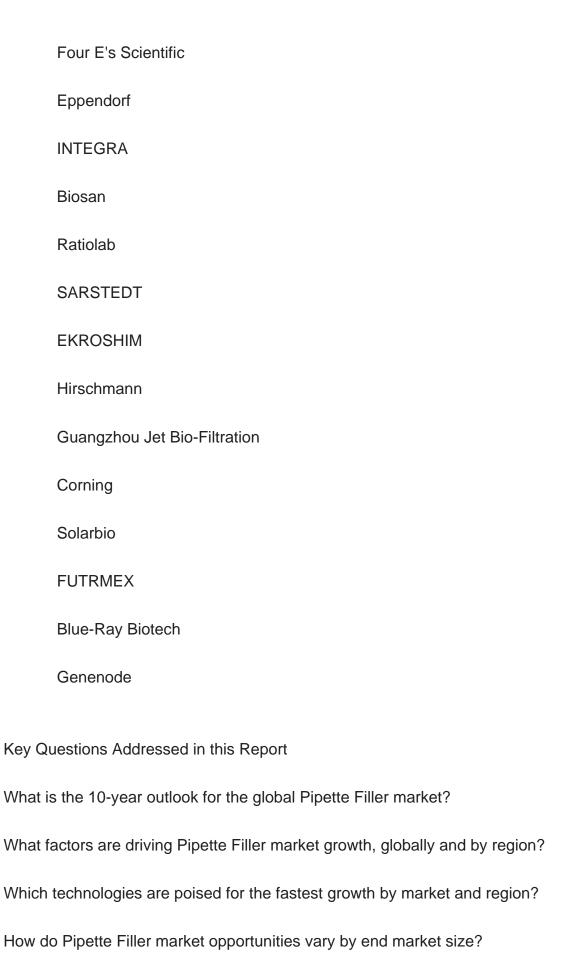


The below companies that are profiled have been selected based on inputs gathered from primary experts and analyzing the company's coverage, product portfolio, its market penetration.

Mettler Toledo

BIOBASE







How does Pipette Filler break out type, application?



Contents

1 SCOPE OF THE REPORT

- 1.1 Market Introduction
- 1.2 Years Considered
- 1.3 Research Objectives
- 1.4 Market Research Methodology
- 1.5 Research Process and Data Source
- 1.6 Economic Indicators
- 1.7 Currency Considered
- 1.8 Market Estimation Caveats

2 EXECUTIVE SUMMARY

- 2.1 World Market Overview
 - 2.1.1 Global Pipette Filler Annual Sales 2018-2029
- 2.1.2 World Current & Future Analysis for Pipette Filler by Geographic Region, 2018, 2022 & 2029
- 2.1.3 World Current & Future Analysis for Pipette Filler by Country/Region, 2018, 2022 & 2029
- 2.2 Pipette Filler Segment by Type
 - 2.2.1 Electronic Type
 - 2.2.2 Machanical Type
- 2.3 Pipette Filler Sales by Type
 - 2.3.1 Global Pipette Filler Sales Market Share by Type (2018-2023)
 - 2.3.2 Global Pipette Filler Revenue and Market Share by Type (2018-2023)
 - 2.3.3 Global Pipette Filler Sale Price by Type (2018-2023)
- 2.4 Pipette Filler Segment by Application
 - 2.4.1 Medical Hygiene
 - 2.4.2 Bioindusty
 - 2.4.3 Others
- 2.5 Pipette Filler Sales by Application
 - 2.5.1 Global Pipette Filler Sale Market Share by Application (2018-2023)
 - 2.5.2 Global Pipette Filler Revenue and Market Share by Application (2018-2023)
 - 2.5.3 Global Pipette Filler Sale Price by Application (2018-2023)

3 GLOBAL PIPETTE FILLER BY COMPANY



- 3.1 Global Pipette Filler Breakdown Data by Company
 - 3.1.1 Global Pipette Filler Annual Sales by Company (2018-2023)
 - 3.1.2 Global Pipette Filler Sales Market Share by Company (2018-2023)
- 3.2 Global Pipette Filler Annual Revenue by Company (2018-2023)
 - 3.2.1 Global Pipette Filler Revenue by Company (2018-2023)
 - 3.2.2 Global Pipette Filler Revenue Market Share by Company (2018-2023)
- 3.3 Global Pipette Filler Sale Price by Company
- 3.4 Key Manufacturers Pipette Filler Producing Area Distribution, Sales Area, Product Type
- 3.4.1 Key Manufacturers Pipette Filler Product Location Distribution
- 3.4.2 Players Pipette Filler Products Offered
- 3.5 Market Concentration Rate Analysis
 - 3.5.1 Competition Landscape Analysis
 - 3.5.2 Concentration Ratio (CR3, CR5 and CR10) & (2018-2023)
- 3.6 New Products and Potential Entrants
- 3.7 Mergers & Acquisitions, Expansion

4 WORLD HISTORIC REVIEW FOR PIPETTE FILLER BY GEOGRAPHIC REGION

- 4.1 World Historic Pipette Filler Market Size by Geographic Region (2018-2023)
- 4.1.1 Global Pipette Filler Annual Sales by Geographic Region (2018-2023)
- 4.1.2 Global Pipette Filler Annual Revenue by Geographic Region (2018-2023)
- 4.2 World Historic Pipette Filler Market Size by Country/Region (2018-2023)
- 4.2.1 Global Pipette Filler Annual Sales by Country/Region (2018-2023)
- 4.2.2 Global Pipette Filler Annual Revenue by Country/Region (2018-2023)
- 4.3 Americas Pipette Filler Sales Growth
- 4.4 APAC Pipette Filler Sales Growth
- 4.5 Europe Pipette Filler Sales Growth
- 4.6 Middle East & Africa Pipette Filler Sales Growth

5 AMERICAS

- 5.1 Americas Pipette Filler Sales by Country
 - 5.1.1 Americas Pipette Filler Sales by Country (2018-2023)
 - 5.1.2 Americas Pipette Filler Revenue by Country (2018-2023)
- 5.2 Americas Pipette Filler Sales by Type
- 5.3 Americas Pipette Filler Sales by Application
- 5.4 United States
- 5.5 Canada



- 5.6 Mexico
- 5.7 Brazil

6 APAC

- 6.1 APAC Pipette Filler Sales by Region
 - 6.1.1 APAC Pipette Filler Sales by Region (2018-2023)
 - 6.1.2 APAC Pipette Filler Revenue by Region (2018-2023)
- 6.2 APAC Pipette Filler Sales by Type
- 6.3 APAC Pipette Filler Sales by Application
- 6.4 China
- 6.5 Japan
- 6.6 South Korea
- 6.7 Southeast Asia
- 6.8 India
- 6.9 Australia
- 6.10 China Taiwan

7 EUROPE

- 7.1 Europe Pipette Filler by Country
 - 7.1.1 Europe Pipette Filler Sales by Country (2018-2023)
 - 7.1.2 Europe Pipette Filler Revenue by Country (2018-2023)
- 7.2 Europe Pipette Filler Sales by Type
- 7.3 Europe Pipette Filler Sales by Application
- 7.4 Germany
- 7.5 France
- 7.6 UK
- 7.7 Italy
- 7.8 Russia

8 MIDDLE EAST & AFRICA

- 8.1 Middle East & Africa Pipette Filler by Country
 - 8.1.1 Middle East & Africa Pipette Filler Sales by Country (2018-2023)
 - 8.1.2 Middle East & Africa Pipette Filler Revenue by Country (2018-2023)
- 8.2 Middle East & Africa Pipette Filler Sales by Type
- 8.3 Middle East & Africa Pipette Filler Sales by Application
- 8.4 Egypt



- 8.5 South Africa
- 8.6 Israel
- 8.7 Turkey
- 8.8 GCC Countries

9 MARKET DRIVERS, CHALLENGES AND TRENDS

- 9.1 Market Drivers & Growth Opportunities
- 9.2 Market Challenges & Risks
- 9.3 Industry Trends

10 MANUFACTURING COST STRUCTURE ANALYSIS

- 10.1 Raw Material and Suppliers
- 10.2 Manufacturing Cost Structure Analysis of Pipette Filler
- 10.3 Manufacturing Process Analysis of Pipette Filler
- 10.4 Industry Chain Structure of Pipette Filler

11 MARKETING, DISTRIBUTORS AND CUSTOMER

- 11.1 Sales Channel
 - 11.1.1 Direct Channels
 - 11.1.2 Indirect Channels
- 11.2 Pipette Filler Distributors
- 11.3 Pipette Filler Customer

12 WORLD FORECAST REVIEW FOR PIPETTE FILLER BY GEOGRAPHIC REGION

- 12.1 Global Pipette Filler Market Size Forecast by Region
 - 12.1.1 Global Pipette Filler Forecast by Region (2024-2029)
 - 12.1.2 Global Pipette Filler Annual Revenue Forecast by Region (2024-2029)
- 12.2 Americas Forecast by Country
- 12.3 APAC Forecast by Region
- 12.4 Europe Forecast by Country
- 12.5 Middle East & Africa Forecast by Country
- 12.6 Global Pipette Filler Forecast by Type
- 12.7 Global Pipette Filler Forecast by Application

13 KEY PLAYERS ANALYSIS



13.1 Mettler Toledo

- 13.1.1 Mettler Toledo Company Information
- 13.1.2 Mettler Toledo Pipette Filler Product Portfolios and Specifications
- 13.1.3 Mettler Toledo Pipette Filler Sales, Revenue, Price and Gross Margin (2018-2023)
 - 13.1.4 Mettler Toledo Main Business Overview
 - 13.1.5 Mettler Toledo Latest Developments

13.2 BIOBASE

- 13.2.1 BIOBASE Company Information
- 13.2.2 BIOBASE Pipette Filler Product Portfolios and Specifications
- 13.2.3 BIOBASE Pipette Filler Sales, Revenue, Price and Gross Margin (2018-2023)
- 13.2.4 BIOBASE Main Business Overview
- 13.2.5 BIOBASE Latest Developments

13.3 Four E's Scientific

- 13.3.1 Four E's Scientific Company Information
- 13.3.2 Four E's Scientific Pipette Filler Product Portfolios and Specifications
- 13.3.3 Four E's Scientific Pipette Filler Sales, Revenue, Price and Gross Margin (2018-2023)
 - 13.3.4 Four E's Scientific Main Business Overview
 - 13.3.5 Four E's Scientific Latest Developments

13.4 Eppendorf

- 13.4.1 Eppendorf Company Information
- 13.4.2 Eppendorf Pipette Filler Product Portfolios and Specifications
- 13.4.3 Eppendorf Pipette Filler Sales, Revenue, Price and Gross Margin (2018-2023)
- 13.4.4 Eppendorf Main Business Overview
- 13.4.5 Eppendorf Latest Developments

13.5 INTEGRA

- 13.5.1 INTEGRA Company Information
- 13.5.2 INTEGRA Pipette Filler Product Portfolios and Specifications
- 13.5.3 INTEGRA Pipette Filler Sales, Revenue, Price and Gross Margin (2018-2023)
- 13.5.4 INTEGRA Main Business Overview
- 13.5.5 INTEGRA Latest Developments

13.6 Biosan

- 13.6.1 Biosan Company Information
- 13.6.2 Biosan Pipette Filler Product Portfolios and Specifications
- 13.6.3 Biosan Pipette Filler Sales, Revenue, Price and Gross Margin (2018-2023)
- 13.6.4 Biosan Main Business Overview
- 13.6.5 Biosan Latest Developments



- 13.7 Ratiolab
 - 13.7.1 Ratiolab Company Information
 - 13.7.2 Ratiolab Pipette Filler Product Portfolios and Specifications
 - 13.7.3 Ratiolab Pipette Filler Sales, Revenue, Price and Gross Margin (2018-2023)
 - 13.7.4 Ratiolab Main Business Overview
 - 13.7.5 Ratiolab Latest Developments
- 13.8 SARSTEDT
 - 13.8.1 SARSTEDT Company Information
 - 13.8.2 SARSTEDT Pipette Filler Product Portfolios and Specifications
 - 13.8.3 SARSTEDT Pipette Filler Sales, Revenue, Price and Gross Margin (2018-2023)
 - 13.8.4 SARSTEDT Main Business Overview
 - 13.8.5 SARSTEDT Latest Developments
- 13.9 EKROSHIM
 - 13.9.1 EKROSHIM Company Information
 - 13.9.2 EKROSHIM Pipette Filler Product Portfolios and Specifications
 - 13.9.3 EKROSHIM Pipette Filler Sales, Revenue, Price and Gross Margin (2018-2023)
 - 13.9.4 EKROSHIM Main Business Overview
 - 13.9.5 EKROSHIM Latest Developments
- 13.10 Hirschmann
 - 13.10.1 Hirschmann Company Information
 - 13.10.2 Hirschmann Pipette Filler Product Portfolios and Specifications
- 13.10.3 Hirschmann Pipette Filler Sales, Revenue, Price and Gross Margin (2018-2023)
 - 13.10.4 Hirschmann Main Business Overview
 - 13.10.5 Hirschmann Latest Developments
- 13.11 Guangzhou Jet Bio-Filtration
 - 13.11.1 Guangzhou Jet Bio-Filtration Company Information
 - 13.11.2 Guangzhou Jet Bio-Filtration Pipette Filler Product Portfolios and

Specifications

- 13.11.3 Guangzhou Jet Bio-Filtration Pipette Filler Sales, Revenue, Price and Gross Margin (2018-2023)
 - 13.11.4 Guangzhou Jet Bio-Filtration Main Business Overview
 - 13.11.5 Guangzhou Jet Bio-Filtration Latest Developments
- 13.12 Corning
 - 13.12.1 Corning Company Information
 - 13.12.2 Corning Pipette Filler Product Portfolios and Specifications
 - 13.12.3 Corning Pipette Filler Sales, Revenue, Price and Gross Margin (2018-2023)
 - 13.12.4 Corning Main Business Overview
- 13.12.5 Corning Latest Developments



- 13.13 Solarbio
 - 13.13.1 Solarbio Company Information
 - 13.13.2 Solarbio Pipette Filler Product Portfolios and Specifications
 - 13.13.3 Solarbio Pipette Filler Sales, Revenue, Price and Gross Margin (2018-2023)
 - 13.13.4 Solarbio Main Business Overview
 - 13.13.5 Solarbio Latest Developments
- 13.14 FUTRMEX
 - 13.14.1 FUTRMEX Company Information
 - 13.14.2 FUTRMEX Pipette Filler Product Portfolios and Specifications
 - 13.14.3 FUTRMEX Pipette Filler Sales, Revenue, Price and Gross Margin (2018-2023)
- 13.14.4 FUTRMEX Main Business Overview
- 13.14.5 FUTRMEX Latest Developments
- 13.15 Blue-Ray Biotech
 - 13.15.1 Blue-Ray Biotech Company Information
 - 13.15.2 Blue-Ray Biotech Pipette Filler Product Portfolios and Specifications
- 13.15.3 Blue-Ray Biotech Pipette Filler Sales, Revenue, Price and Gross Margin (2018-2023)
 - 13.15.4 Blue-Ray Biotech Main Business Overview
 - 13.15.5 Blue-Ray Biotech Latest Developments
- 13.16 Genenode
 - 13.16.1 Genenode Company Information
 - 13.16.2 Genenode Pipette Filler Product Portfolios and Specifications
 - 13.16.3 Genenode Pipette Filler Sales, Revenue, Price and Gross Margin (2018-2023)
 - 13.16.4 Genenode Main Business Overview
 - 13.16.5 Genenode Latest Developments

14 RESEARCH FINDINGS AND CONCLUSION



List Of Tables

LIST OF TABLES

- Table 1. Pipette Filler Annual Sales CAGR by Geographic Region (2018, 2022 & 2029) & (\$ millions)
- Table 2. Pipette Filler Annual Sales CAGR by Country/Region (2018, 2022 & 2029) & (\$ millions)
- Table 3. Major Players of Electronic Type
- Table 4. Major Players of Machanical Type
- Table 5. Global Pipette Filler Sales by Type (2018-2023) & (K Units)
- Table 6. Global Pipette Filler Sales Market Share by Type (2018-2023)
- Table 7. Global Pipette Filler Revenue by Type (2018-2023) & (\$ million)
- Table 8. Global Pipette Filler Revenue Market Share by Type (2018-2023)
- Table 9. Global Pipette Filler Sale Price by Type (2018-2023) & (US\$/Unit)
- Table 10. Global Pipette Filler Sales by Application (2018-2023) & (K Units)
- Table 11. Global Pipette Filler Sales Market Share by Application (2018-2023)
- Table 12. Global Pipette Filler Revenue by Application (2018-2023)
- Table 13. Global Pipette Filler Revenue Market Share by Application (2018-2023)
- Table 14. Global Pipette Filler Sale Price by Application (2018-2023) & (US\$/Unit)
- Table 15. Global Pipette Filler Sales by Company (2018-2023) & (K Units)
- Table 16. Global Pipette Filler Sales Market Share by Company (2018-2023)
- Table 17. Global Pipette Filler Revenue by Company (2018-2023) (\$ Millions)
- Table 18. Global Pipette Filler Revenue Market Share by Company (2018-2023)
- Table 19. Global Pipette Filler Sale Price by Company (2018-2023) & (US\$/Unit)
- Table 20. Key Manufacturers Pipette Filler Producing Area Distribution and Sales Area
- Table 21. Players Pipette Filler Products Offered
- Table 22. Pipette Filler Concentration Ratio (CR3, CR5 and CR10) & (2018-2023)
- Table 23. New Products and Potential Entrants
- Table 24. Mergers & Acquisitions, Expansion
- Table 25. Global Pipette Filler Sales by Geographic Region (2018-2023) & (K Units)
- Table 26. Global Pipette Filler Sales Market Share Geographic Region (2018-2023)
- Table 27. Global Pipette Filler Revenue by Geographic Region (2018-2023) & (\$ millions)
- Table 28. Global Pipette Filler Revenue Market Share by Geographic Region (2018-2023)
- Table 29. Global Pipette Filler Sales by Country/Region (2018-2023) & (K Units)
- Table 30. Global Pipette Filler Sales Market Share by Country/Region (2018-2023)
- Table 31. Global Pipette Filler Revenue by Country/Region (2018-2023) & (\$ millions)



- Table 32. Global Pipette Filler Revenue Market Share by Country/Region (2018-2023)
- Table 33. Americas Pipette Filler Sales by Country (2018-2023) & (K Units)
- Table 34. Americas Pipette Filler Sales Market Share by Country (2018-2023)
- Table 35. Americas Pipette Filler Revenue by Country (2018-2023) & (\$ Millions)
- Table 36. Americas Pipette Filler Revenue Market Share by Country (2018-2023)
- Table 37. Americas Pipette Filler Sales by Type (2018-2023) & (K Units)
- Table 38. Americas Pipette Filler Sales by Application (2018-2023) & (K Units)
- Table 39. APAC Pipette Filler Sales by Region (2018-2023) & (K Units)
- Table 40. APAC Pipette Filler Sales Market Share by Region (2018-2023)
- Table 41. APAC Pipette Filler Revenue by Region (2018-2023) & (\$ Millions)
- Table 42. APAC Pipette Filler Revenue Market Share by Region (2018-2023)
- Table 43. APAC Pipette Filler Sales by Type (2018-2023) & (K Units)
- Table 44. APAC Pipette Filler Sales by Application (2018-2023) & (K Units)
- Table 45. Europe Pipette Filler Sales by Country (2018-2023) & (K Units)
- Table 46. Europe Pipette Filler Sales Market Share by Country (2018-2023)
- Table 47. Europe Pipette Filler Revenue by Country (2018-2023) & (\$ Millions)
- Table 48. Europe Pipette Filler Revenue Market Share by Country (2018-2023)
- Table 49. Europe Pipette Filler Sales by Type (2018-2023) & (K Units)
- Table 50. Europe Pipette Filler Sales by Application (2018-2023) & (K Units)
- Table 51. Middle East & Africa Pipette Filler Sales by Country (2018-2023) & (K Units)
- Table 52. Middle East & Africa Pipette Filler Sales Market Share by Country (2018-2023)
- Table 53. Middle East & Africa Pipette Filler Revenue by Country (2018-2023) & (\$ Millions)
- Table 54. Middle East & Africa Pipette Filler Revenue Market Share by Country (2018-2023)
- Table 55. Middle East & Africa Pipette Filler Sales by Type (2018-2023) & (K Units)
- Table 56. Middle East & Africa Pipette Filler Sales by Application (2018-2023) & (K Units)
- Table 57. Key Market Drivers & Growth Opportunities of Pipette Filler
- Table 58. Key Market Challenges & Risks of Pipette Filler
- Table 59. Key Industry Trends of Pipette Filler
- Table 60. Pipette Filler Raw Material
- Table 61. Key Suppliers of Raw Materials
- Table 62. Pipette Filler Distributors List
- Table 63. Pipette Filler Customer List
- Table 64. Global Pipette Filler Sales Forecast by Region (2024-2029) & (K Units)
- Table 65. Global Pipette Filler Revenue Forecast by Region (2024-2029) & (\$ millions)
- Table 66. Americas Pipette Filler Sales Forecast by Country (2024-2029) & (K Units)



- Table 67. Americas Pipette Filler Revenue Forecast by Country (2024-2029) & (\$ millions)
- Table 68. APAC Pipette Filler Sales Forecast by Region (2024-2029) & (K Units)
- Table 69. APAC Pipette Filler Revenue Forecast by Region (2024-2029) & (\$ millions)
- Table 70. Europe Pipette Filler Sales Forecast by Country (2024-2029) & (K Units)
- Table 71. Europe Pipette Filler Revenue Forecast by Country (2024-2029) & (\$ millions)
- Table 72. Middle East & Africa Pipette Filler Sales Forecast by Country (2024-2029) & (K Units)
- Table 73. Middle East & Africa Pipette Filler Revenue Forecast by Country (2024-2029) & (\$ millions)
- Table 74. Global Pipette Filler Sales Forecast by Type (2024-2029) & (K Units)
- Table 75. Global Pipette Filler Revenue Forecast by Type (2024-2029) & (\$ Millions)
- Table 76. Global Pipette Filler Sales Forecast by Application (2024-2029) & (K Units)
- Table 77. Global Pipette Filler Revenue Forecast by Application (2024-2029) & (\$ Millions)
- Table 78. Mettler Toledo Basic Information, Pipette Filler Manufacturing Base, Sales Area and Its Competitors
- Table 79. Mettler Toledo Pipette Filler Product Portfolios and Specifications
- Table 80. Mettler Toledo Pipette Filler Sales (K Units), Revenue (\$ Million), Price (US\$/Unit) and Gross Margin (2018-2023)
- Table 81. Mettler Toledo Main Business
- Table 82. Mettler Toledo Latest Developments
- Table 83. BIOBASE Basic Information, Pipette Filler Manufacturing Base, Sales Area and Its Competitors
- Table 84. BIOBASE Pipette Filler Product Portfolios and Specifications
- Table 85. BIOBASE Pipette Filler Sales (K Units), Revenue (\$ Million), Price (US\$/Unit) and Gross Margin (2018-2023)
- Table 86. BIOBASE Main Business
- Table 87. BIOBASE Latest Developments
- Table 88. Four E's Scientific Basic Information, Pipette Filler Manufacturing Base, Sales Area and Its Competitors
- Table 89. Four E's Scientific Pipette Filler Product Portfolios and Specifications
- Table 90. Four E's Scientific Pipette Filler Sales (K Units), Revenue (\$ Million), Price (US\$/Unit) and Gross Margin (2018-2023)
- Table 91. Four E's Scientific Main Business
- Table 92. Four E's Scientific Latest Developments
- Table 93. Eppendorf Basic Information, Pipette Filler Manufacturing Base, Sales Area and Its Competitors
- Table 94. Eppendorf Pipette Filler Product Portfolios and Specifications



Table 95. Eppendorf Pipette Filler Sales (K Units), Revenue (\$ Million), Price (US\$/Unit) and Gross Margin (2018-2023)

Table 96. Eppendorf Main Business

Table 97. Eppendorf Latest Developments

Table 98. INTEGRA Basic Information, Pipette Filler Manufacturing Base, Sales Area and Its Competitors

Table 99. INTEGRA Pipette Filler Product Portfolios and Specifications

Table 100. INTEGRA Pipette Filler Sales (K Units), Revenue (\$ Million), Price

(US\$/Unit) and Gross Margin (2018-2023)

Table 101. INTEGRA Main Business

Table 102. INTEGRA Latest Developments

Table 103. Biosan Basic Information, Pipette Filler Manufacturing Base, Sales Area and Its Competitors

Table 104. Biosan Pipette Filler Product Portfolios and Specifications

Table 105. Biosan Pipette Filler Sales (K Units), Revenue (\$ Million), Price (US\$/Unit) and Gross Margin (2018-2023)

Table 106. Biosan Main Business

Table 107. Biosan Latest Developments

Table 108. Ratiolab Basic Information, Pipette Filler Manufacturing Base, Sales Area and Its Competitors

Table 109. Ratiolab Pipette Filler Product Portfolios and Specifications

Table 110. Ratiolab Pipette Filler Sales (K Units), Revenue (\$ Million), Price (US\$/Unit) and Gross Margin (2018-2023)

Table 111. Ratiolab Main Business

Table 112. Ratiolab Latest Developments

Table 113. SARSTEDT Basic Information, Pipette Filler Manufacturing Base, Sales Area and Its Competitors

Table 114. SARSTEDT Pipette Filler Product Portfolios and Specifications

Table 115. SARSTEDT Pipette Filler Sales (K Units), Revenue (\$ Million), Price

(US\$/Unit) and Gross Margin (2018-2023)

Table 116. SARSTEDT Main Business

Table 117. SARSTEDT Latest Developments

Table 118. EKROSHIM Basic Information, Pipette Filler Manufacturing Base, Sales Area and Its Competitors

Table 119. EKROSHIM Pipette Filler Product Portfolios and Specifications

Table 120. EKROSHIM Pipette Filler Sales (K Units), Revenue (\$ Million), Price

(US\$/Unit) and Gross Margin (2018-2023)

Table 121. EKROSHIM Main Business

Table 122. EKROSHIM Latest Developments



Table 123. Hirschmann Basic Information, Pipette Filler Manufacturing Base, Sales Area and Its Competitors

Table 124. Hirschmann Pipette Filler Product Portfolios and Specifications

Table 125. Hirschmann Pipette Filler Sales (K Units), Revenue (\$ Million), Price

(US\$/Unit) and Gross Margin (2018-2023)

Table 126. Hirschmann Main Business

Table 127. Hirschmann Latest Developments

Table 128. Guangzhou Jet Bio-Filtration Basic Information, Pipette Filler Manufacturing

Base, Sales Area and Its Competitors

Table 129. Guangzhou Jet Bio-Filtration Pipette Filler Product Portfolios and Specifications

Table 130. Guangzhou Jet Bio-Filtration Pipette Filler Sales (K Units), Revenue (\$

Million), Price (US\$/Unit) and Gross Margin (2018-2023)

Table 131. Guangzhou Jet Bio-Filtration Main Business

Table 132. Guangzhou Jet Bio-Filtration Latest Developments

Table 133. Corning Basic Information, Pipette Filler Manufacturing Base, Sales Area and Its Competitors

Table 134. Corning Pipette Filler Product Portfolios and Specifications

Table 135. Corning Pipette Filler Sales (K Units), Revenue (\$ Million), Price (US\$/Unit) and Gross Margin (2018-2023)

Table 136. Corning Main Business

Table 137. Corning Latest Developments

Table 138. Solarbio Basic Information, Pipette Filler Manufacturing Base, Sales Area and Its Competitors

Table 139. Solarbio Pipette Filler Product Portfolios and Specifications

Table 140. Solarbio Pipette Filler Sales (K Units), Revenue (\$ Million), Price (US\$/Unit) and Gross Margin (2018-2023)

Table 141. Solarbio Main Business

Table 142. Solarbio Latest Developments

Table 143. FUTRMEX Basic Information, Pipette Filler Manufacturing Base, Sales Area and Its Competitors

Table 144. FUTRMEX Pipette Filler Product Portfolios and Specifications

Table 145. FUTRMEX Pipette Filler Sales (K Units), Revenue (\$ Million), Price

(US\$/Unit) and Gross Margin (2018-2023)

Table 146. FUTRMEX Main Business

Table 147. FUTRMEX Latest Developments

Table 148. Blue-Ray Biotech Basic Information, Pipette Filler Manufacturing Base,

Sales Area and Its Competitors

Table 149. Blue-Ray Biotech Pipette Filler Product Portfolios and Specifications



Table 150. Blue-Ray Biotech Pipette Filler Sales (K Units), Revenue (\$ Million), Price (US\$/Unit) and Gross Margin (2018-2023)

Table 151. Blue-Ray Biotech Main Business

Table 152. Blue-Ray Biotech Latest Developments

Table 153. Genenode Basic Information, Pipette Filler Manufacturing Base, Sales Area and Its Competitors

Table 154. Genenode Pipette Filler Product Portfolios and Specifications

Table 155. Genenode Pipette Filler Sales (K Units), Revenue (\$ Million), Price

(US\$/Unit) and Gross Margin (2018-2023)

Table 156. Genenode Main Business

Table 157. Genenode Latest Developments



List Of Figures

LIST OF FIGURES

- Figure 1. Picture of Pipette Filler
- Figure 2. Pipette Filler Report Years Considered
- Figure 3. Research Objectives
- Figure 4. Research Methodology
- Figure 5. Research Process and Data Source
- Figure 6. Global Pipette Filler Sales Growth Rate 2018-2029 (K Units)
- Figure 7. Global Pipette Filler Revenue Growth Rate 2018-2029 (\$ Millions)
- Figure 8. Pipette Filler Sales by Region (2018, 2022 & 2029) & (\$ Millions)
- Figure 9. Product Picture of Electronic Type
- Figure 10. Product Picture of Machanical Type
- Figure 11. Global Pipette Filler Sales Market Share by Type in 2022
- Figure 12. Global Pipette Filler Revenue Market Share by Type (2018-2023)
- Figure 13. Pipette Filler Consumed in Medical Hygiene
- Figure 14. Global Pipette Filler Market: Medical Hygiene (2018-2023) & (K Units)
- Figure 15. Pipette Filler Consumed in Bioindusty
- Figure 16. Global Pipette Filler Market: Bioindusty (2018-2023) & (K Units)
- Figure 17. Pipette Filler Consumed in Others
- Figure 18. Global Pipette Filler Market: Others (2018-2023) & (K Units)
- Figure 19. Global Pipette Filler Sales Market Share by Application (2022)
- Figure 20. Global Pipette Filler Revenue Market Share by Application in 2022
- Figure 21. Pipette Filler Sales Market by Company in 2022 (K Units)
- Figure 22. Global Pipette Filler Sales Market Share by Company in 2022
- Figure 23. Pipette Filler Revenue Market by Company in 2022 (\$ Million)
- Figure 24. Global Pipette Filler Revenue Market Share by Company in 2022
- Figure 25. Global Pipette Filler Sales Market Share by Geographic Region (2018-2023)
- Figure 26. Global Pipette Filler Revenue Market Share by Geographic Region in 2022
- Figure 27. Americas Pipette Filler Sales 2018-2023 (K Units)
- Figure 28. Americas Pipette Filler Revenue 2018-2023 (\$ Millions)
- Figure 29. APAC Pipette Filler Sales 2018-2023 (K Units)
- Figure 30. APAC Pipette Filler Revenue 2018-2023 (\$ Millions)
- Figure 31. Europe Pipette Filler Sales 2018-2023 (K Units)
- Figure 32. Europe Pipette Filler Revenue 2018-2023 (\$ Millions)
- Figure 33. Middle East & Africa Pipette Filler Sales 2018-2023 (K Units)
- Figure 34. Middle East & Africa Pipette Filler Revenue 2018-2023 (\$ Millions)
- Figure 35. Americas Pipette Filler Sales Market Share by Country in 2022



- Figure 36. Americas Pipette Filler Revenue Market Share by Country in 2022
- Figure 37. Americas Pipette Filler Sales Market Share by Type (2018-2023)
- Figure 38. Americas Pipette Filler Sales Market Share by Application (2018-2023)
- Figure 39. United States Pipette Filler Revenue Growth 2018-2023 (\$ Millions)
- Figure 40. Canada Pipette Filler Revenue Growth 2018-2023 (\$ Millions)
- Figure 41. Mexico Pipette Filler Revenue Growth 2018-2023 (\$ Millions)
- Figure 42. Brazil Pipette Filler Revenue Growth 2018-2023 (\$ Millions)
- Figure 43. APAC Pipette Filler Sales Market Share by Region in 2022
- Figure 44. APAC Pipette Filler Revenue Market Share by Regions in 2022
- Figure 45. APAC Pipette Filler Sales Market Share by Type (2018-2023)
- Figure 46. APAC Pipette Filler Sales Market Share by Application (2018-2023)
- Figure 47. China Pipette Filler Revenue Growth 2018-2023 (\$ Millions)
- Figure 48. Japan Pipette Filler Revenue Growth 2018-2023 (\$ Millions)
- Figure 49. South Korea Pipette Filler Revenue Growth 2018-2023 (\$ Millions)
- Figure 50. Southeast Asia Pipette Filler Revenue Growth 2018-2023 (\$ Millions)
- Figure 51. India Pipette Filler Revenue Growth 2018-2023 (\$ Millions)
- Figure 52. Australia Pipette Filler Revenue Growth 2018-2023 (\$ Millions)
- Figure 53. China Taiwan Pipette Filler Revenue Growth 2018-2023 (\$ Millions)
- Figure 54. Europe Pipette Filler Sales Market Share by Country in 2022
- Figure 55. Europe Pipette Filler Revenue Market Share by Country in 2022
- Figure 56. Europe Pipette Filler Sales Market Share by Type (2018-2023)
- Figure 57. Europe Pipette Filler Sales Market Share by Application (2018-2023)
- Figure 58. Germany Pipette Filler Revenue Growth 2018-2023 (\$ Millions)
- Figure 59. France Pipette Filler Revenue Growth 2018-2023 (\$ Millions)
- Figure 60. UK Pipette Filler Revenue Growth 2018-2023 (\$ Millions)
- Figure 61. Italy Pipette Filler Revenue Growth 2018-2023 (\$ Millions)
- Figure 62. Russia Pipette Filler Revenue Growth 2018-2023 (\$ Millions)
- Figure 63. Middle East & Africa Pipette Filler Sales Market Share by Country in 2022
- Figure 64. Middle East & Africa Pipette Filler Revenue Market Share by Country in 2022
- Figure 65. Middle East & Africa Pipette Filler Sales Market Share by Type (2018-2023)
- Figure 66. Middle East & Africa Pipette Filler Sales Market Share by Application (2018-2023)
- Figure 67. Egypt Pipette Filler Revenue Growth 2018-2023 (\$ Millions)
- Figure 68. South Africa Pipette Filler Revenue Growth 2018-2023 (\$ Millions)
- Figure 69. Israel Pipette Filler Revenue Growth 2018-2023 (\$ Millions)
- Figure 70. Turkey Pipette Filler Revenue Growth 2018-2023 (\$ Millions)
- Figure 71. GCC Country Pipette Filler Revenue Growth 2018-2023 (\$ Millions)
- Figure 72. Manufacturing Cost Structure Analysis of Pipette Filler in 2022
- Figure 73. Manufacturing Process Analysis of Pipette Filler



- Figure 74. Industry Chain Structure of Pipette Filler
- Figure 75. Channels of Distribution
- Figure 76. Global Pipette Filler Sales Market Forecast by Region (2024-2029)
- Figure 77. Global Pipette Filler Revenue Market Share Forecast by Region (2024-2029)
- Figure 78. Global Pipette Filler Sales Market Share Forecast by Type (2024-2029)
- Figure 79. Global Pipette Filler Revenue Market Share Forecast by Type (2024-2029)
- Figure 80. Global Pipette Filler Sales Market Share Forecast by Application (2024-2029)
- Figure 81. Global Pipette Filler Revenue Market Share Forecast by Application (2024-2029)



I would like to order

Product name: Global Pipette Filler Market Growth 2023-2029

Product link: https://marketpublishers.com/r/G1A8F05BBE04EN.html

Price: US\$ 3,660.00 (Single User License / Electronic Delivery)

If you want to order Corporate License or Hard Copy, please, contact our Customer

Service:

info@marketpublishers.com

Payment

First name: Last name:

To pay by Credit Card (Visa, MasterCard, American Express, PayPal), please, click button on product page https://marketpublishers.com/r/G1A8F05BBE04EN.html

To pay by Wire Transfer, please, fill in your contact details in the form below:

Email:	
Company:	
Address:	
City:	
Zip code:	
Country:	
Tel:	
Fax:	
Your message:	
	**All fields are required
	Custumer signature

Please, note that by ordering from marketpublishers.com you are agreeing to our Terms & Conditions at https://marketpublishers.com/docs/terms.html

To place an order via fax simply print this form, fill in the information below and fax the completed form to +44 20 7900 3970