

Global Pigmented Wrap Around Label Films Market Growth 2024-2030

https://marketpublishers.com/r/G2054FA5918CEN.html

Date: November 2024

Pages: 107

Price: US\$ 3,660.00 (Single User License)

ID: G2054FA5918CEN

Abstracts

The report requires updating with new data and is sent in 48 hours after order is placed.

Metalized Wrap Around Label Films are specialized packaging materials used in labeling products, particularly in the food and beverage industry. These films are designed to wrap around containers, providing a decorative and protective label with a metallic finish. They combine the functionality of labels with the aesthetic appeal of metallic surfaces. The metalized effect is achieved by applying a thin layer of metal (often aluminum) to a film base. This provides a shiny, reflective surface that enhances visual appeal and gives a premium look to the producPigmented Wrap Around Label Films are a type of packaging film that is used for labeling products, offering a variety of colors and finishes to enhance visual appeal and functionality. These films are designed to wrap around containers, providing a durable and attractive labeling solution for a wide range of products.

The global Pigmented Wrap Around Label Films market size is projected to grow from US\$ million in 2024 to US\$ million in 2030; it is expected to grow at a CAGR of %from 2024 to 2030.

LP Information, Inc. (LPI) 'newest research report, the "Pigmented Wrap Around Label Films Industry Forecast" looks at past sales and reviews total world Pigmented Wrap Around Label Films sales in 2023, providing a comprehensive analysis by region and market sector of projected Pigmented Wrap Around Label Films sales for 2024 through 2030. With Pigmented Wrap Around Label Films sales broken down by region, market sector and sub-sector, this report provides a detailed analysis in US\$ millions of the world Pigmented Wrap Around Label Films industry.



This Insight Report provides a comprehensive analysis of the global Pigmented Wrap Around Label Films landscape and highlights key trends related to product segmentation, company formation, revenue, and market share, latest development, and M&A activity. This report also analyzes the strategies of leading global companies with a focus on Pigmented Wrap Around Label Films portfolios and capabilities, market entry strategies, market positions, and geographic footprints, to better understand these firms' unique position in an accelerating global Pigmented Wrap Around Label Films market.

This Insight Report evaluates the key market trends, drivers, and affecting factors shaping the global outlook for Pigmented Wrap Around Label Films and breaks down the forecast by Type, by Application, geography, and market size to highlight emerging pockets of opportunity. With a transparent methodology based on hundreds of bottom-up qualitative and quantitative market inputs, this study forecast offers a highly nuanced view of the current state and future trajectory in the global Pigmented Wrap Around Label Films.

United States market for Pigmented Wrap Around Label Films is estimated to increase from US\$ million in 2023 to US\$ million by 2030, at a CAGR of % from 2024 through 2030.

China market for Pigmented Wrap Around Label Films is estimated to increase from US\$ million in 2023 to US\$ million by 2030, at a CAGR of % from 2024 through 2030.

Europe market for Pigmented Wrap Around Label Films is estimated to increase from US\$ million in 2023 to US\$ million by 2030, at a CAGR of % from 2024 through 2030.

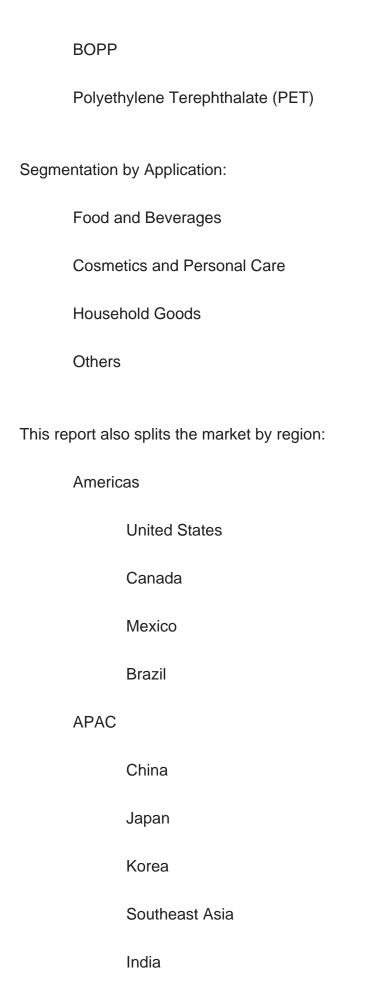
Global key Pigmented Wrap Around Label Films players cover Cosmo Films, Jindal Poly Films, Innovia Films, Mondi, Klockner Pentaplast, etc. In terms of revenue, the global two largest companies occupied for a share nearly

% in 2023.

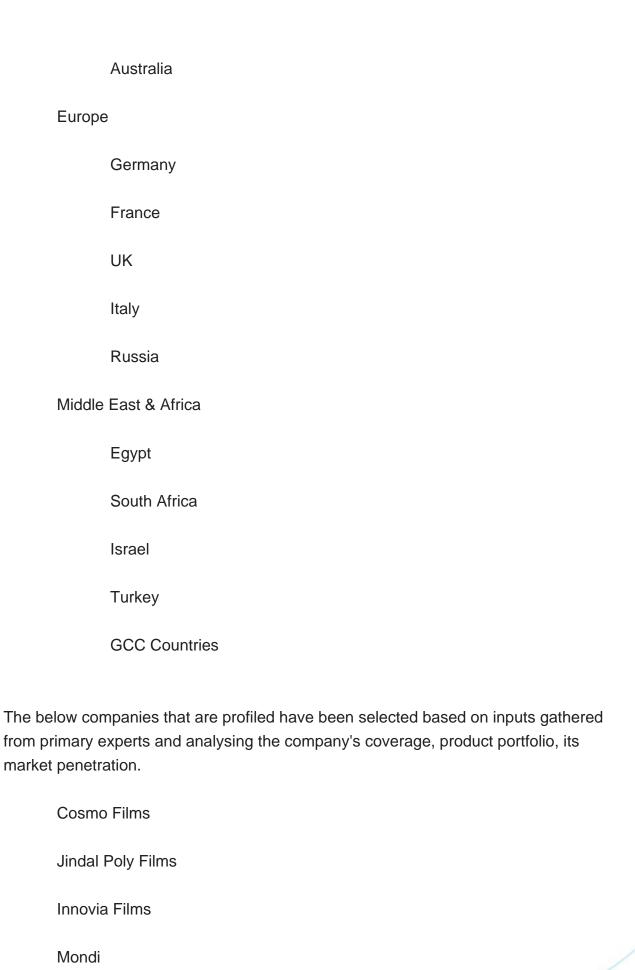
This report presents a comprehensive overview, market shares, and growth opportunities of Pigmented Wrap Around Label Films market by product type, application, key manufacturers and key regions and countries.

Segmentation by Type:

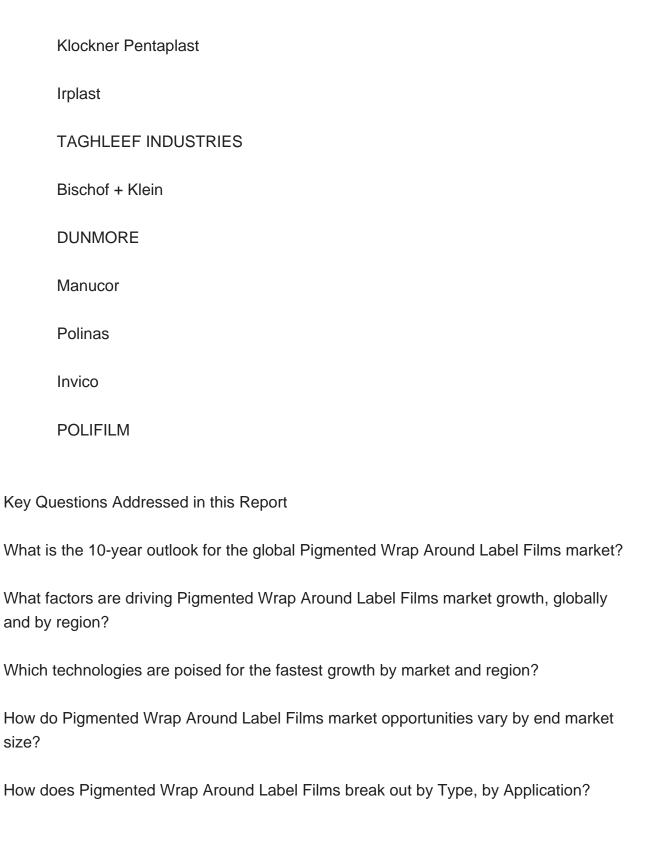














Contents

1 SCOPE OF THE REPORT

- 1.1 Market Introduction
- 1.2 Years Considered
- 1.3 Research Objectives
- 1.4 Market Research Methodology
- 1.5 Research Process and Data Source
- 1.6 Economic Indicators
- 1.7 Currency Considered
- 1.8 Market Estimation Caveats

2 EXECUTIVE SUMMARY

- 2.1 World Market Overview
 - 2.1.1 Global Pigmented Wrap Around Label Films Annual Sales 2019-2030
- 2.1.2 World Current & Future Analysis for Pigmented Wrap Around Label Films by Geographic Region, 2019, 2023 & 2030
- 2.1.3 World Current & Future Analysis for Pigmented Wrap Around Label Films by Country/Region, 2019, 2023 & 2030
- 2.2 Pigmented Wrap Around Label Films Segment by Type
 - 2.2.1 BOPP
 - 2.2.2 Polyethylene Terephthalate (PET)
- 2.3 Pigmented Wrap Around Label Films Sales by Type
- 2.3.1 Global Pigmented Wrap Around Label Films Sales Market Share by Type (2019-2024)
- 2.3.2 Global Pigmented Wrap Around Label Films Revenue and Market Share by Type (2019-2024)
 - 2.3.3 Global Pigmented Wrap Around Label Films Sale Price by Type (2019-2024)
- 2.4 Pigmented Wrap Around Label Films Segment by Application
 - 2.4.1 Food and Beverages
 - 2.4.2 Cosmetics and Personal Care
 - 2.4.3 Household Goods
 - 2.4.4 Others
- 2.5 Pigmented Wrap Around Label Films Sales by Application
- 2.5.1 Global Pigmented Wrap Around Label Films Sale Market Share by Application (2019-2024)
- 2.5.2 Global Pigmented Wrap Around Label Films Revenue and Market Share by



Application (2019-2024)

2.5.3 Global Pigmented Wrap Around Label Films Sale Price by Application (2019-2024)

3 GLOBAL BY COMPANY

- 3.1 Global Pigmented Wrap Around Label Films Breakdown Data by Company
- 3.1.1 Global Pigmented Wrap Around Label Films Annual Sales by Company (2019-2024)
- 3.1.2 Global Pigmented Wrap Around Label Films Sales Market Share by Company (2019-2024)
- 3.2 Global Pigmented Wrap Around Label Films Annual Revenue by Company (2019-2024)
 - 3.2.1 Global Pigmented Wrap Around Label Films Revenue by Company (2019-2024)
- 3.2.2 Global Pigmented Wrap Around Label Films Revenue Market Share by Company (2019-2024)
- 3.3 Global Pigmented Wrap Around Label Films Sale Price by Company
- 3.4 Key Manufacturers Pigmented Wrap Around Label Films Producing Area Distribution, Sales Area, Product Type
- 3.4.1 Key Manufacturers Pigmented Wrap Around Label Films Product Location Distribution
- 3.4.2 Players Pigmented Wrap Around Label Films Products Offered
- 3.5 Market Concentration Rate Analysis
 - 3.5.1 Competition Landscape Analysis
 - 3.5.2 Concentration Ratio (CR3, CR5 and CR10) & (2019-2024)
- 3.6 New Products and Potential Entrants
- 3.7 Market M&A Activity & Strategy

4 WORLD HISTORIC REVIEW FOR PIGMENTED WRAP AROUND LABEL FILMS BY GEOGRAPHIC REGION

- 4.1 World Historic Pigmented Wrap Around Label Films Market Size by Geographic Region (2019-2024)
- 4.1.1 Global Pigmented Wrap Around Label Films Annual Sales by Geographic Region (2019-2024)
- 4.1.2 Global Pigmented Wrap Around Label Films Annual Revenue by Geographic Region (2019-2024)
- 4.2 World Historic Pigmented Wrap Around Label Films Market Size by Country/Region (2019-2024)



- 4.2.1 Global Pigmented Wrap Around Label Films Annual Sales by Country/Region (2019-2024)
- 4.2.2 Global Pigmented Wrap Around Label Films Annual Revenue by Country/Region (2019-2024)
- 4.3 Americas Pigmented Wrap Around Label Films Sales Growth
- 4.4 APAC Pigmented Wrap Around Label Films Sales Growth
- 4.5 Europe Pigmented Wrap Around Label Films Sales Growth
- 4.6 Middle East & Africa Pigmented Wrap Around Label Films Sales Growth

5 AMERICAS

- 5.1 Americas Pigmented Wrap Around Label Films Sales by Country
 - 5.1.1 Americas Pigmented Wrap Around Label Films Sales by Country (2019-2024)
 - 5.1.2 Americas Pigmented Wrap Around Label Films Revenue by Country (2019-2024)
- 5.2 Americas Pigmented Wrap Around Label Films Sales by Type (2019-2024)
- 5.3 Americas Pigmented Wrap Around Label Films Sales by Application (2019-2024)
- 5.4 United States
- 5.5 Canada
- 5.6 Mexico
- 5.7 Brazil

6 APAC

- 6.1 APAC Pigmented Wrap Around Label Films Sales by Region
 - 6.1.1 APAC Pigmented Wrap Around Label Films Sales by Region (2019-2024)
 - 6.1.2 APAC Pigmented Wrap Around Label Films Revenue by Region (2019-2024)
- 6.2 APAC Pigmented Wrap Around Label Films Sales by Type (2019-2024)
- 6.3 APAC Pigmented Wrap Around Label Films Sales by Application (2019-2024)
- 6.4 China
- 6.5 Japan
- 6.6 South Korea
- 6.7 Southeast Asia
- 6.8 India
- 6.9 Australia
- 6.10 China Taiwan

7 EUROPE

7.1 Europe Pigmented Wrap Around Label Films by Country



- 7.1.1 Europe Pigmented Wrap Around Label Films Sales by Country (2019-2024)
- 7.1.2 Europe Pigmented Wrap Around Label Films Revenue by Country (2019-2024)
- 7.2 Europe Pigmented Wrap Around Label Films Sales by Type (2019-2024)
- 7.3 Europe Pigmented Wrap Around Label Films Sales by Application (2019-2024)
- 7.4 Germany
- 7.5 France
- 7.6 UK
- 7.7 Italy
- 7.8 Russia

8 MIDDLE EAST & AFRICA

- 8.1 Middle East & Africa Pigmented Wrap Around Label Films by Country
- 8.1.1 Middle East & Africa Pigmented Wrap Around Label Films Sales by Country (2019-2024)
- 8.1.2 Middle East & Africa Pigmented Wrap Around Label Films Revenue by Country (2019-2024)
- 8.2 Middle East & Africa Pigmented Wrap Around Label Films Sales by Type (2019-2024)
- 8.3 Middle East & Africa Pigmented Wrap Around Label Films Sales by Application (2019-2024)
- 8.4 Egypt
- 8.5 South Africa
- 8.6 Israel
- 8.7 Turkey
- 8.8 GCC Countries

9 MARKET DRIVERS, CHALLENGES AND TRENDS

- 9.1 Market Drivers & Growth Opportunities
- 9.2 Market Challenges & Risks
- 9.3 Industry Trends

10 MANUFACTURING COST STRUCTURE ANALYSIS

- 10.1 Raw Material and Suppliers
- 10.2 Manufacturing Cost Structure Analysis of Pigmented Wrap Around Label Films
- 10.3 Manufacturing Process Analysis of Pigmented Wrap Around Label Films
- 10.4 Industry Chain Structure of Pigmented Wrap Around Label Films



11 MARKETING, DISTRIBUTORS AND CUSTOMER

- 11.1 Sales Channel
 - 11.1.1 Direct Channels
 - 11.1.2 Indirect Channels
- 11.2 Pigmented Wrap Around Label Films Distributors
- 11.3 Pigmented Wrap Around Label Films Customer

12 WORLD FORECAST REVIEW FOR PIGMENTED WRAP AROUND LABEL FILMS BY GEOGRAPHIC REGION

- 12.1 Global Pigmented Wrap Around Label Films Market Size Forecast by Region
- 12.1.1 Global Pigmented Wrap Around Label Films Forecast by Region (2025-2030)
- 12.1.2 Global Pigmented Wrap Around Label Films Annual Revenue Forecast by Region (2025-2030)
- 12.2 Americas Forecast by Country (2025-2030)
- 12.3 APAC Forecast by Region (2025-2030)
- 12.4 Europe Forecast by Country (2025-2030)
- 12.5 Middle East & Africa Forecast by Country (2025-2030)
- 12.6 Global Pigmented Wrap Around Label Films Forecast by Type (2025-2030)
- 12.7 Global Pigmented Wrap Around Label Films Forecast by Application (2025-2030)

13 KEY PLAYERS ANALYSIS

- 13.1 Cosmo Films
 - 13.1.1 Cosmo Films Company Information
- 13.1.2 Cosmo Films Pigmented Wrap Around Label Films Product Portfolios and Specifications
- 13.1.3 Cosmo Films Pigmented Wrap Around Label Films Sales, Revenue, Price and Gross Margin (2019-2024)
 - 13.1.4 Cosmo Films Main Business Overview
 - 13.1.5 Cosmo Films Latest Developments
- 13.2 Jindal Poly Films
 - 13.2.1 Jindal Poly Films Company Information
- 13.2.2 Jindal Poly Films Pigmented Wrap Around Label Films Product Portfolios and Specifications
- 13.2.3 Jindal Poly Films Pigmented Wrap Around Label Films Sales, Revenue, Price and Gross Margin (2019-2024)



- 13.2.4 Jindal Poly Films Main Business Overview
- 13.2.5 Jindal Poly Films Latest Developments
- 13.3 Innovia Films
 - 13.3.1 Innovia Films Company Information
- 13.3.2 Innovia Films Pigmented Wrap Around Label Films Product Portfolios and Specifications
- 13.3.3 Innovia Films Pigmented Wrap Around Label Films Sales, Revenue, Price and Gross Margin (2019-2024)
 - 13.3.4 Innovia Films Main Business Overview
 - 13.3.5 Innovia Films Latest Developments
- 13.4 Mondi
 - 13.4.1 Mondi Company Information
- 13.4.2 Mondi Pigmented Wrap Around Label Films Product Portfolios and Specifications
- 13.4.3 Mondi Pigmented Wrap Around Label Films Sales, Revenue, Price and Gross Margin (2019-2024)
 - 13.4.4 Mondi Main Business Overview
 - 13.4.5 Mondi Latest Developments
- 13.5 Klockner Pentaplast
 - 13.5.1 Klockner Pentaplast Company Information
- 13.5.2 Klockner Pentaplast Pigmented Wrap Around Label Films Product Portfolios and Specifications
- 13.5.3 Klockner Pentaplast Pigmented Wrap Around Label Films Sales, Revenue, Price and Gross Margin (2019-2024)
 - 13.5.4 Klockner Pentaplast Main Business Overview
 - 13.5.5 Klockner Pentaplast Latest Developments
- 13.6 Irplast
 - 13.6.1 Irplast Company Information
- 13.6.2 Irplast Pigmented Wrap Around Label Films Product Portfolios and Specifications
- 13.6.3 Irplast Pigmented Wrap Around Label Films Sales, Revenue, Price and Gross Margin (2019-2024)
 - 13.6.4 Irplast Main Business Overview
 - 13.6.5 Irplast Latest Developments
- 13.7 TAGHLEEF INDUSTRIES
 - 13.7.1 TAGHLEEF INDUSTRIES Company Information
- 13.7.2 TAGHLEEF INDUSTRIES Pigmented Wrap Around Label Films Product Portfolios and Specifications
 - 13.7.3 TAGHLEEF INDUSTRIES Pigmented Wrap Around Label Films Sales,



Revenue, Price and Gross Margin (2019-2024)

13.7.4 TAGHLEEF INDUSTRIES Main Business Overview

13.7.5 TAGHLEEF INDUSTRIES Latest Developments

13.8 Bischof + Klein

13.8.1 Bischof + Klein Company Information

13.8.2 Bischof + Klein Pigmented Wrap Around Label Films Product Portfolios and Specifications

13.8.3 Bischof + Klein Pigmented Wrap Around Label Films Sales, Revenue, Price and Gross Margin (2019-2024)

13.8.4 Bischof + Klein Main Business Overview

13.8.5 Bischof + Klein Latest Developments

13.9 DUNMORE

13.9.1 DUNMORE Company Information

13.9.2 DUNMORE Pigmented Wrap Around Label Films Product Portfolios and Specifications

13.9.3 DUNMORE Pigmented Wrap Around Label Films Sales, Revenue, Price and Gross Margin (2019-2024)

13.9.4 DUNMORE Main Business Overview

13.9.5 DUNMORE Latest Developments

13.10 Manucor

13.10.1 Manucor Company Information

13.10.2 Manucor Pigmented Wrap Around Label Films Product Portfolios and Specifications

13.10.3 Manucor Pigmented Wrap Around Label Films Sales, Revenue, Price and Gross Margin (2019-2024)

13.10.4 Manucor Main Business Overview

13.10.5 Manucor Latest Developments

13.11 Polinas

13.11.1 Polinas Company Information

13.11.2 Polinas Pigmented Wrap Around Label Films Product Portfolios and Specifications

13.11.3 Polinas Pigmented Wrap Around Label Films Sales, Revenue, Price and Gross Margin (2019-2024)

13.11.4 Polinas Main Business Overview

13.11.5 Polinas Latest Developments

13.12 Invico

13.12.1 Invico Company Information

13.12.2 Invico Pigmented Wrap Around Label Films Product Portfolios and Specifications



- 13.12.3 Invico Pigmented Wrap Around Label Films Sales, Revenue, Price and Gross Margin (2019-2024)
 - 13.12.4 Invico Main Business Overview
 - 13.12.5 Invico Latest Developments
- 13.13 POLIFILM
 - 13.13.1 POLIFILM Company Information
- 13.13.2 POLIFILM Pigmented Wrap Around Label Films Product Portfolios and Specifications
- 13.13.3 POLIFILM Pigmented Wrap Around Label Films Sales, Revenue, Price and Gross Margin (2019-2024)
 - 13.13.4 POLIFILM Main Business Overview
 - 13.13.5 POLIFILM Latest Developments

14 RESEARCH FINDINGS AND CONCLUSION

LIST OFTABLES

- Table 1. Pigmented Wrap Around LabelFilms Annual Sales CAGR by Geographic Region (2019, 2023 & 2030) & (\$ millions)
- Table 2. Pigmented Wrap Around LabelFilms Annual Sales CAGR by Country/Region (2019, 2023 & 2030) & (\$ millions)
- Table 3. Major Players of BOPP
- Table 4. Major Players of PolyethyleneTerephthalate (PET)
- Table 5. Global Pigmented Wrap Around LabelFilms Sales byType (2019-2024) & (Tons)
- Table 6. Global Pigmented Wrap Around LabelFilms Sales Market Share byType (2019-2024)
- Table 7. Global Pigmented Wrap Around LabelFilms Revenue byType (2019-2024) & (\$ million)
- Table 8. Global Pigmented Wrap Around LabelFilms Revenue Market Share byType (2019-2024)
- Table 9. Global Pigmented Wrap Around LabelFilms Sale Price byType (2019-2024) & (US\$/Ton)
- Table 10. Global Pigmented Wrap Around LabelFilms Sale by Application (2019-2024) & (Tons)
- Table 11. Global Pigmented Wrap Around LabelFilms Sale Market Share by Application (2019-2024)
- Table 12. Global Pigmented Wrap Around LabelFilms Revenue by Application



(2019-2024) & (\$ million)

Table 13. Global Pigmented Wrap Around LabelFilms Revenue Market Share by Application (2019-2024)

Table 14. Global Pigmented Wrap Around LabelFilms Sale Price by Application (2019-2024) & (US\$/Ton)

Table 15. Global Pigmented Wrap Around LabelFilms Sales by Company (2019-2024) & (Tons)

Table 16. Global Pigmented Wrap Around LabelFilms Sales Market Share by Company (2019-2024)

Table 17. Global Pigmented Wrap Around LabelFilms Revenue by Company (2019-2024) & (\$ millions)

Table 18. Global Pigmented Wrap Around LabelFilms Revenue Market Share by Company (2019-2024)

Table 19. Global Pigmented Wrap Around LabelFilms Sale Price by Company (2019-2024) & (US\$/Ton)

Table 20. Key Manufacturers Pigmented Wrap Around LabelFilms Producing Area Distribution and Sales Area

Table 21. Players Pigmented Wrap Around LabelFilms Products Offered

Table 22. Pigmented Wrap Around LabelFilms Concentration Ratio (CR3, CR5 and CR10) & (2019-2024)

Table 23. New Products and Potential Entrants

Table 24. Market M&A Activity & Strategy

Table 25. Global Pigmented Wrap Around LabelFilms Sales by Geographic Region (2019-2024) & (Tons)

Table 26. Global Pigmented Wrap Around LabelFilms Sales Market Share Geographic Region (2019-2024)

Table 27. Global Pigmented Wrap Around LabelFilms Revenue by Geographic Region (2019-2024) & (\$ millions)

Table 28. Global Pigmented Wrap Around LabelFilms Revenue Market Share by Geographic Region (2019-2024)

Table 29. Global Pigmented Wrap Around LabelFilms Sales by Country/Region (2019-2024) & (Tons)

Table 30. Global Pigmented Wrap Around LabelFilms Sales Market Share by Country/Region (2019-2024)

Table 31. Global Pigmented Wrap Around LabelFilms Revenue by Country/Region (2019-2024) & (\$ millions)

Table 32. Global Pigmented Wrap Around LabelFilms Revenue Market Share by Country/Region (2019-2024)

Table 33. Americas Pigmented Wrap Around LabelFilms Sales by Country (2019-2024)



& (Tons)

Table 34. Americas Pigmented Wrap Around LabelFilms Sales Market Share by Country (2019-2024)

Table 35. Americas Pigmented Wrap Around LabelFilms Revenue by Country (2019-2024) & (\$ millions)

Table 36. Americas Pigmented Wrap Around LabelFilms Sales byType (2019-2024) & (Tons)

Table 37. Americas Pigmented Wrap Around LabelFilms Sales by Application (2019-2024) & (Tons)

Table 38. APAC Pigmented Wrap Around LabelFilms Sales by Region (2019-2024) & (Tons)

Table 39. APAC Pigmented Wrap Around LabelFilms Sales Market Share by Region (2019-2024)

Table 40. APAC Pigmented Wrap Around LabelFilms Revenue by Region (2019-2024) & (\$ millions)

Table 41. APAC Pigmented Wrap Around LabelFilms Sales byType (2019-2024) & (Tons)

Table 42. APAC Pigmented Wrap Around LabelFilms Sales by Application (2019-2024) & (Tons)

Table 43. Europe Pigmented Wrap Around LabelFilms Sales by Country (2019-2024) & (Tons)

Table 44. Europe Pigmented Wrap Around LabelFilms Revenue by Country (2019-2024) & (\$ millions)

Table 45. Europe Pigmented Wrap Around LabelFilms Sales byType (2019-2024) & (Tons)

Table 46. Europe Pigmented Wrap Around LabelFilms Sales by Application (2019-2024) & (Tons)

Table 47. Middle East & Africa Pigmented Wrap Around LabelFilms Sales by Country (2019-2024) & (Tons)

Table 48. Middle East & Africa Pigmented Wrap Around LabelFilms Revenue Market Share by Country (2019-2024)

Table 49. Middle East & Africa Pigmented Wrap Around LabelFilms Sales byType (2019-2024) & (Tons)

Table 50. Middle East & Africa Pigmented Wrap Around LabelFilms Sales by Application (2019-2024) & (Tons)

Table 51. Key Market Drivers & Growth Opportunities of Pigmented Wrap Around LabelFilms

Table 52. Key Market Challenges & Risks of Pigmented Wrap Around LabelFilms

Table 53. Key IndustryTrends of Pigmented Wrap Around LabelFilms



- Table 54. Pigmented Wrap Around LabelFilms Raw Material
- Table 55. Key Suppliers of Raw Materials
- Table 56. Pigmented Wrap Around LabelFilms Distributors List
- Table 57. Pigmented Wrap Around LabelFilms Customer List
- Table 58. Global Pigmented Wrap Around LabelFilms SalesForecast by Region (2025-2030) & (Tons)
- Table 59. Global Pigmented Wrap Around LabelFilms RevenueForecast by Region (2025-2030) & (\$ millions)
- Table 60. Americas Pigmented Wrap Around LabelFilms SalesForecast by Country (2025-2030) & (Tons)
- Table 61. Americas Pigmented Wrap Around LabelFilms Annual RevenueForecast by Country (2025-2030) & (\$ millions)
- Table 62. APAC Pigmented Wrap Around LabelFilms SalesForecast by Region (2025-2030) & (Tons)
- Table 63. APAC Pigmented Wrap Around LabelFilms Annual RevenueForecast by Region (2025-2030) & (\$ millions)
- Table 64. Europe Pigmented Wrap Around LabelFilms SalesForecast by Country (2025-2030) & (Tons)
- Table 65. Europe Pigmented Wrap Around LabelFilms RevenueForecast by Country (2025-2030) & (\$ millions)
- Table 66. Middle East & Africa Pigmented Wrap Around LabelFilms SalesForecast by Country (2025-2030) & (Tons)
- Table 67. Middle East & Africa Pigmented Wrap Around LabelFilms RevenueForecast by Country (2025-2030) & (\$ millions)
- Table 68. Global Pigmented Wrap Around LabelFilms SalesForecast byType (2025-2030) & (Tons)
- Table 69. Global Pigmented Wrap Around LabelFilms RevenueForecast byType (2025-2030) & (\$ millions)
- Table 70. Global Pigmented Wrap Around LabelFilms SalesForecast by Application (2025-2030) & (Tons)
- Table 71. Global Pigmented Wrap Around LabelFilms RevenueForecast by Application (2025-2030) & (\$ millions)
- Table 72. CosmoFilms Basic Information, Pigmented Wrap Around LabelFilms Manufacturing Base, Sales Area and Its Competitors
- Table 73. CosmoFilms Pigmented Wrap Around LabelFilms Product Portfolios and Specifications
- Table 74. CosmoFilms Pigmented Wrap Around LabelFilms Sales (Tons), Revenue (\$ Million), Price (US\$/Ton) and Gross Margin (2019-2024)
- Table 75. CosmoFilms Main Business



Table 76. CosmoFilms Latest Developments

Table 77. Jindal PolyFilms Basic Information, Pigmented Wrap Around LabelFilms Manufacturing Base, Sales Area and Its Competitors

Table 78. Jindal PolyFilms Pigmented Wrap Around LabelFilms Product Portfolios and Specifications

Table 79. Jindal PolyFilms Pigmented Wrap Around LabelFilms Sales (Tons), Revenue (\$ Million), Price (US\$/Ton) and Gross Margin (2019-2024)

Table 80. Jindal PolyFilms Main Business

Table 81. Jindal PolyFilms Latest Developments

Table 82. InnoviaFilms Basic Information, Pigmented Wrap Around LabelFilms

Manufacturing Base, Sales Area and Its Competitors

Table 83. InnoviaFilms Pigmented Wrap Around LabelFilms Product Portfolios and Specifications

Table 84. InnoviaFilms Pigmented Wrap Around LabelFilms Sales (Tons), Revenue (\$ Million), Price (US\$/Ton) and Gross Margin (2019-2024)

Table 85. InnoviaFilms Main Business

Table 86. InnoviaFilms Latest Developments

Table 87. Mondi Basic Information, Pigmented Wrap Around LabelFilms Manufacturing Base, Sales Area and Its Competitors

Table 88. Mondi Pigmented Wrap Around LabelFilms Product Portfolios and Specifications

Table 89. Mondi Pigmented Wrap Around LabelFilms Sales (Tons), Revenue (\$ Million), Price (US\$/Ton) and Gross Margin (2019-2024)

Table 90. Mondi Main Business

Table 91. Mondi Latest Developments

Table 92. Klockner Pentaplast Basic Information, Pigmented Wrap Around LabelFilms Manufacturing Base, Sales Area and Its Competitors

Table 93. Klockner Pentaplast Pigmented Wrap Around LabelFilms Product Portfolios and Specifications

Table 94. Klockner Pentaplast Pigmented Wrap Around LabelFilms Sales (Tons),

Revenue (\$ Million), Price (US\$/Ton) and Gross Margin (2019-2024)

Table 95. Klockner Pentaplast Main Business

Table 96. Klockner Pentaplast Latest Developments

Table 97. Irplast Basic Information, Pigmented Wrap Around LabelFilms Manufacturing Base, Sales Area and Its Competitors

Table 98. Irplast Pigmented Wrap Around LabelFilms Product Portfolios and Specifications

Table 99. Irplast Pigmented Wrap Around LabelFilms Sales (Tons), Revenue (\$ Million), Price (US\$/Ton) and Gross Margin (2019-2024)



Table 100. Irplast Main Business

Table 101. Irplast Latest Developments

Table 102.TAGHLEEF INDUSTRIES Basic Information, Pigmented Wrap Around

LabelFilms Manufacturing Base, Sales Area and Its Competitors

Table 103.TAGHLEEF INDUSTRIES Pigmented Wrap Around LabelFilms Product Portfolios and Specifications

Table 104.TAGHLEEF INDUSTRIES Pigmented Wrap Around LabelFilms Sales (Tons),

Revenue (\$ Million), Price (US\$/Ton) and Gross Margin (2019-2024)

Table 105.TAGHLEEF INDUSTRIES Main Business

Table 106.TAGHLEEF INDUSTRIES Latest Developments

Table 107. Bischof + Klein Basic Information, Pigmented Wrap Around LabelFilms

Manufacturing Base, Sales Area and Its Competitors

Table 108. Bischof + Klein Pigmented Wrap Around LabelFilms Product Portfolios and Specifications

Table 109. Bischof + Klein Pigmented Wrap Around LabelFilms Sales (Tons), Revenue

(\$ Million), Price (US\$/Ton) and Gross Margin (2019-2024)

Table 110. Bischof + Klein Main Business

Table 111. Bischof + Klein Latest Developments

Table 112. DUNMORE Basic Information, Pigmented Wrap Around LabelFilms

Manufacturing Base, Sales Area and Its Competitors

Table 113. DUNMORE Pigmented Wrap Around LabelFilms Product Portfolios and Specifications

Table 114. DUNMORE Pigmented Wrap Around LabelFilms Sales (Tons), Revenue (\$

Million), Price (US\$/Ton) and Gross Margin (2019-2024)

Table 115. DUNMORE Main Business

Table 116. DUNMORE Latest Developments

Table 117. Manucor Basic Information, Pigmented Wrap Around LabelFilms

Manufacturing Base, Sales Area and Its Competitors

Table 118. Manucor Pigmented Wrap Around LabelFilms Product Portfolios and Specifications

Table 119. Manucor Pigmented Wrap Around LabelFilms Sales (Tons), Revenue (\$

Million), Price (US\$/Ton) and Gross Margin (2019-2024)

Table 120. Manucor Main Business

Table 121. Manucor Latest Developments

Table 122. Polinas Basic Information, Pigmented Wrap Around LabelFilms

Manufacturing Base, Sales Area and Its Competitors

Table 123. Polinas Pigmented Wrap Around LabelFilms Product Portfolios and Specifications

Table 124. Polinas Pigmented Wrap Around LabelFilms Sales (Tons), Revenue (\$



Million), Price (US\$/Ton) and Gross Margin (2019-2024)

Table 125. Polinas Main Business

Table 126. Polinas Latest Developments

Table 127. Invico Basic Information, Pigmented Wrap Around LabelFilms Manufacturing

Base, Sales Area and Its Competitors

Table 128. Invico Pigmented Wrap Around LabelFilms Product Portfolios and Specifications

Table 129. Invico Pigmented Wrap Around LabelFilms Sales (Tons), Revenue (\$

Million), Price (US\$/Ton) and Gross Margin (2019-2024)

Table 130. Invico Main Business

Table 131. Invico Latest Developments

Table 132. POLIFILM Basic Information, Pigmented Wrap Around LabelFilms

Manufacturing Base, Sales Area and Its Competitors

Table 133. POLIFILM Pigmented Wrap Around LabelFilms Product Portfolios and Specifications

Table 134. POLIFILM Pigmented Wrap Around LabelFilms Sales (Tons), Revenue (\$

Million), Price (US\$/Ton) and Gross Margin (2019-2024)

Table 135. POLIFILM Main Business

Table 136. POLIFILM Latest Developments

LIST OFFIGURES

- Figure 1. Picture of Pigmented Wrap Around LabelFilms
- Figure 2. Pigmented Wrap Around LabelFilms Report Years Considered
- Figure 3. Research Objectives
- Figure 4. Research Methodology
- Figure 5. Research Process and Data Source
- Figure 6. Global Pigmented Wrap Around LabelFilms Sales Growth Rate 2019-2030 (Tons)
- Figure 7. Global Pigmented Wrap Around LabelFilms Revenue Growth Rate 2019-2030 (\$ millions)
- Figure 8. Pigmented Wrap Around LabelFilms Sales by Geographic Region (2019, 2023 & 2030) & (\$ millions)
- Figure 9. Pigmented Wrap Around LabelFilms Sales Market Share by Country/Region (2023)
- Figure 10. Pigmented Wrap Around LabelFilms Sales Market Share by Country/Region (2019, 2023 & 2030)



- Figure 11. Product Picture of BOPP
- Figure 12. Product Picture of PolyethyleneTerephthalate (PET)
- Figure 13. Global Pigmented Wrap Around LabelFilms Sales Market Share byType in 2023
- Figure 14. Global Pigmented Wrap Around LabelFilms Revenue Market Share byType (2019-2024)
- Figure 15. Pigmented Wrap Around LabelFilms Consumed inFood and Beverages
- Figure 16. Global Pigmented Wrap Around LabelFilms Market:Food and Beverages (2019-2024) & (Tons)
- Figure 17. Pigmented Wrap Around LabelFilms Consumed in Cosmetics and Personal Care
- Figure 18. Global Pigmented Wrap Around LabelFilms Market: Cosmetics and Personal Care (2019-2024) & (Tons)
- Figure 19. Pigmented Wrap Around LabelFilms Consumed in Household Goods
- Figure 20. Global Pigmented Wrap Around LabelFilms Market: Household Goods (2019-2024) & (Tons)
- Figure 21. Pigmented Wrap Around LabelFilms Consumed in Others
- Figure 22. Global Pigmented Wrap Around LabelFilms Market: Others (2019-2024) & (Tons)
- Figure 23. Global Pigmented Wrap Around LabelFilms Sale Market Share by Application (2023)
- Figure 24. Global Pigmented Wrap Around LabelFilms Revenue Market Share by Application in 2023
- Figure 25. Pigmented Wrap Around LabelFilms Sales by Company in 2023 (Tons)
- Figure 26. Global Pigmented Wrap Around LabelFilms Sales Market Share by Company in 2023
- Figure 27. Pigmented Wrap Around LabelFilms Revenue by Company in 2023 (\$ millions)
- Figure 28. Global Pigmented Wrap Around LabelFilms Revenue Market Share by Company in 2023
- Figure 29. Global Pigmented Wrap Around LabelFilms Sales Market Share by Geographic Region (2019-2024)
- Figure 30. Global Pigmented Wrap Around LabelFilms Revenue Market Share by Geographic Region in 2023
- Figure 31. Americas Pigmented Wrap Around LabelFilms Sales 2019-2024 (Tons)
- Figure 32. Americas Pigmented Wrap Around LabelFilms Revenue 2019-2024 (\$ millions)
- Figure 33. APAC Pigmented Wrap Around LabelFilms Sales 2019-2024 (Tons)
- Figure 34. APAC Pigmented Wrap Around LabelFilms Revenue 2019-2024 (\$ millions)



- Figure 35. Europe Pigmented Wrap Around LabelFilms Sales 2019-2024 (Tons)
- Figure 36. Europe Pigmented Wrap Around LabelFilms Revenue 2019-2024 (\$ millions)
- Figure 37. Middle East & Africa Pigmented Wrap Around LabelFilms Sales 2019-2024 (Tons)
- Figure 38. Middle East & Africa Pigmented Wrap Around LabelFilms Revenue 2019-2024 (\$ millions)
- Figure 39. Americas Pigmented Wrap Around LabelFilms Sales Market Share by Country in 2023
- Figure 40. Americas Pigmented Wrap Around LabelFilms Revenue Market Share by Country (2019-2024)
- Figure 41. Americas Pigmented Wrap Around LabelFilms Sales Market Share byType (2019-2024)
- Figure 42. Americas Pigmented Wrap Around LabelFilms Sales Market Share by Application (2019-2024)
- Figure 43. United States Pigmented Wrap Around LabelFilms Revenue Growth 2019-2024 (\$ millions)
- Figure 44. Canada Pigmented Wrap Around LabelFilms Revenue Growth 2019-2024 (\$ millions)
- Figure 45. Mexico Pigmented Wrap Around LabelFilms Revenue Growth 2019-2024 (\$ millions)
- Figure 46. Brazil Pigmented Wrap Around LabelFilms Revenue Growth 2019-2024 (\$ millions)
- Figure 47. APAC Pigmented Wrap Around LabelFilms Sales Market Share by Region in 2023
- Figure 48. APAC Pigmented Wrap Around LabelFilms Revenue Market Share by Region (2019-2024)
- Figure 49. APAC Pigmented Wrap Around LabelFilms Sales Market Share byType (2019-2024)
- Figure 50. APAC Pigmented Wrap Around LabelFilms Sales Market Share by Application (2019-2024)
- Figure 51. China Pigmented Wrap Around LabelFilms Revenue Growth 2019-2024 (\$ millions)
- Figure 52. Japan Pigmented Wrap Around LabelFilms Revenue Growth 2019-2024 (\$ millions)
- Figure 53. South Korea Pigmented Wrap Around LabelFilms Revenue Growth 2019-2024 (\$ millions)
- Figure 54. Southeast Asia Pigmented Wrap Around LabelFilms Revenue Growth 2019-2024 (\$ millions)
- Figure 55. India Pigmented Wrap Around LabelFilms Revenue Growth 2019-2024 (\$



millions)

Figure 56. Australia Pigmented Wrap Around LabelFilms Revenue Growth 2019-2024 (\$ millions)

Figure 57. ChinaTaiwan Pigmented Wrap Around LabelFilms Revenue Growth 2019-2024 (\$ millions)

Figure 58. Europe Pigmented Wrap Around LabelFilms Sales Market Share by Country in 2023

Figure 59. Europe Pigmented Wrap Around LabelFilms Revenue Market Share by Country (2019-2024)

Figure 60. Europe Pigmented Wrap Around LabelFilms Sales Market Share byType (2019-2024)

Figure 61. Europe Pigmented Wrap Around LabelFilms Sales Market Share by Application (2019-2024)

Figure 62. Germany Pigmented Wrap Around LabelFilms Revenue Growth 2019-2024 (\$ millions)

Figure 63.France Pigmented Wrap Around LabelFilms Revenue Growth 2019-2024 (\$ millions)

Figure 64. UK Pigmented Wrap Around LabelFilms Revenue Growth 2019-2024 (\$ millions)

Figure 65. Italy Pigmented Wrap Around LabelFilms Revenue Growth 2019-2024 (\$ millions)

Figure 66. Russia Pigmented Wrap Around LabelFilms Revenue Growth 2019-2024 (\$ millions)

Figure 67. Middle East & Africa Pigmented Wrap Around LabelFilms Sales Market Share by Country (2019-2024)

Figure 68. Middle East & Africa Pigmented Wrap Around LabelFilms Sales Market Share byType (2019-2024)

Figure 69. Middle East & Africa Pigmented Wrap Around LabelFilms Sales Market Share by Application (2019-2024)

Figure 70. Egypt Pigmented Wrap Around LabelFilms Revenue Growth 2019-2024 (\$ millions)

Figure 71. South Africa Pigmented Wrap Around LabelFilms Revenue Growth 2019-2024 (\$ millions)

Figure 72. Israel Pigmented Wrap Around LabelFilms Revenue Growth 2019-2024 (\$ millions)

Figure 73. Turkey Pigmented Wrap Around LabelFilms Revenue Growth 2019-2024 (\$ millions)

Figure 74. GCC Countries Pigmented Wrap Around LabelFilms Revenue Growth 2019-2024 (\$ millions)



Figure 75. Manufacturing Cost Structure Analysis of Pigmented Wrap Around LabelFilms in 2023

Figure 76. Manufacturing Process Analysis of Pigmented Wrap Around LabelFilms

Figure 77. Industry Chain Structure of Pigmented Wrap Around LabelFilms

Figure 78. Channels of Distribution

Figure 79. Global Pigmented Wrap Around LabelFilms Sales MarketForecast by Region (2025-2030)

Figure 80. Global Pigmented Wrap Around LabelFilms Revenue Market ShareForecast by Region (2025-2030)

Figure 81. Global Pigmented Wrap Around LabelFilms Sales Market ShareForecast byType (2025-2030)

Figure 82. Global Pigmented Wrap Around LabelFilms Revenue Market ShareForecast byType (2025-2030)

Figure 83. Global Pigmented Wrap Around LabelFilms Sales Market ShareForecast by Application (2025-2030)

Figure 84. Global Pigmented Wrap Around LabelFilms Revenue Market ShareForecast by Application (2025-2030)



I would like to order

Product name: Global Pigmented Wrap Around Label Films Market Growth 2024-2030

Product link: https://marketpublishers.com/r/G2054FA5918CEN.html

Price: US\$ 3,660.00 (Single User License / Electronic Delivery)

If you want to order Corporate License or Hard Copy, please, contact our Customer

Service:

info@marketpublishers.com

Payment

First name: Last name: Email:

To pay by Credit Card (Visa, MasterCard, American Express, PayPal), please, click button on product page https://marketpublishers.com/r/G2054FA5918CEN.html

To pay by Wire Transfer, please, fill in your contact details in the form below:

Company:	
Address:	
City:	
Zip code:	
Country:	
Tel:	
Fax:	
Your message:	
	**All fields are required
	Custumer signature

To place an order via fax simply print this form, fill in the information below and fax the completed form to +44 20 7900 3970

& Conditions at https://marketpublishers.com/docs/terms.html

Please, note that by ordering from marketpublishers.com you are agreeing to our Terms