

# Global Photosensor Amplifier Market Growth 2024-2030

https://marketpublishers.com/r/G03DEE1A7186EN.html

Date: June 2024

Pages: 118

Price: US\$ 3,660.00 (Single User License)

ID: G03DEE1A7186EN

# **Abstracts**

The report requires updating with new data and is sent in 48 hours after order is placed.

According to our LPI (LP Information) latest study, the global Photosensor Amplifier market size was valued at US\$ million in 2023. With growing demand in downstream market, the Photosensor Amplifier is forecast to a readjusted size of US\$ million by 2030 with a CAGR of % during review period.

The research report highlights the growth potential of the global Photosensor Amplifier market. Photosensor Amplifier are expected to show stable growth in the future market. However, product differentiation, reducing costs, and supply chain optimization remain crucial for the widespread adoption of Photosensor Amplifier. Market players need to invest in research and development, forge strategic partnerships, and align their offerings with evolving consumer preferences to capitalize on the immense opportunities presented by the Photosensor Amplifier market.

#### Key Features:

The report on Photosensor Amplifier market reflects various aspects and provide valuable insights into the industry.

Market Size and Growth: The research report provide an overview of the current size and growth of the Photosensor Amplifier market. It may include historical data, market segmentation by Type (e.g., Digital, Analog), and regional breakdowns.

Market Drivers and Challenges: The report can identify and analyse the factors driving the growth of the Photosensor Amplifier market, such as government regulations,



environmental concerns, technological advancements, and changing consumer preferences. It can also highlight the challenges faced by the industry, including infrastructure limitations, range anxiety, and high upfront costs.

Competitive Landscape: The research report provides analysis of the competitive landscape within the Photosensor Amplifier market. It includes profiles of key players, their market share, strategies, and product offerings. The report can also highlight emerging players and their potential impact on the market.

Technological Developments: The research report can delve into the latest technological developments in the Photosensor Amplifier industry. This include advancements in Photosensor Amplifier technology, Photosensor Amplifier new entrants, Photosensor Amplifier new investment, and other innovations that are shaping the future of Photosensor Amplifier.

Downstream Procumbent Preference: The report can shed light on customer procumbent behaviour and adoption trends in the Photosensor Amplifier market. It includes factors influencing customer 'purchasing decisions, preferences for Photosensor Amplifier product.

Government Policies and Incentives: The research report analyse the impact of government policies and incentives on the Photosensor Amplifier market. This may include an assessment of regulatory frameworks, subsidies, tax incentives, and other measures aimed at promoting Photosensor Amplifier market. The report also evaluates the effectiveness of these policies in driving market growth.

Environmental Impact and Sustainability: The research report assess the environmental impact and sustainability aspects of the Photosensor Amplifier market.

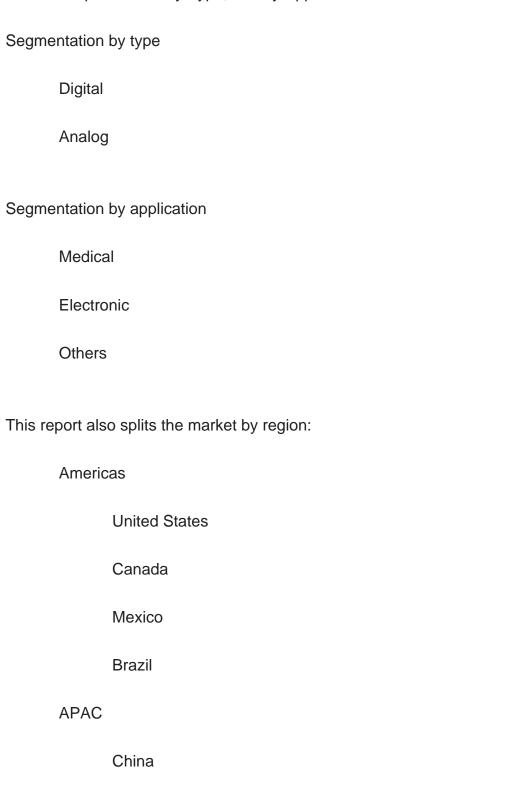
Market Forecasts and Future Outlook: Based on the analysis conducted, the research report provide market forecasts and outlook for the Photosensor Amplifier industry. This includes projections of market size, growth rates, regional trends, and predictions on technological advancements and policy developments.

Recommendations and Opportunities: The report conclude with recommendations for industry stakeholders, policymakers, and investors. It highlights potential opportunities for market players to capitalize on emerging trends, overcome challenges, and contribute to the growth and development of the Photosensor Amplifier market.



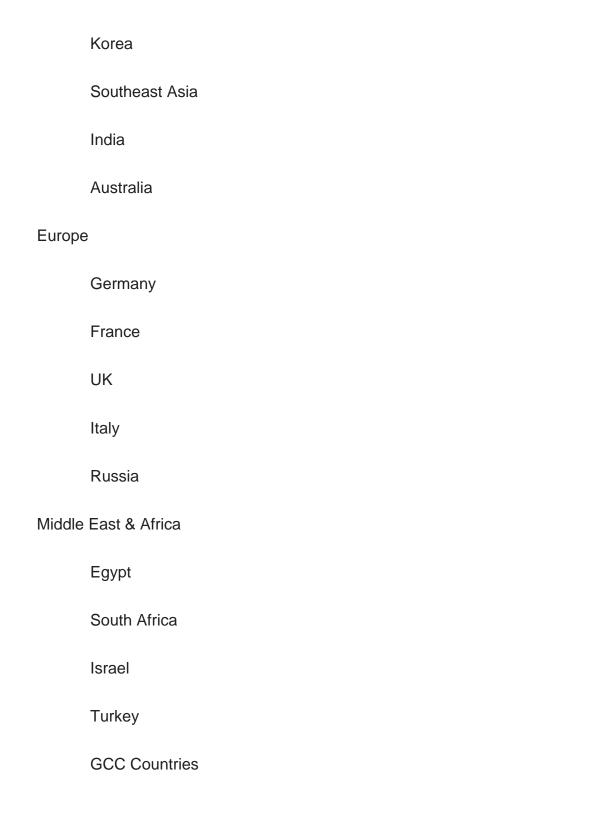
# Market Segmentation:

Photosensor Amplifier market is split by Type and by Application. For the period 2019-2030, the growth among segments provides accurate calculations and forecasts for consumption value by Type, and by Application in terms of volume and value.



Japan

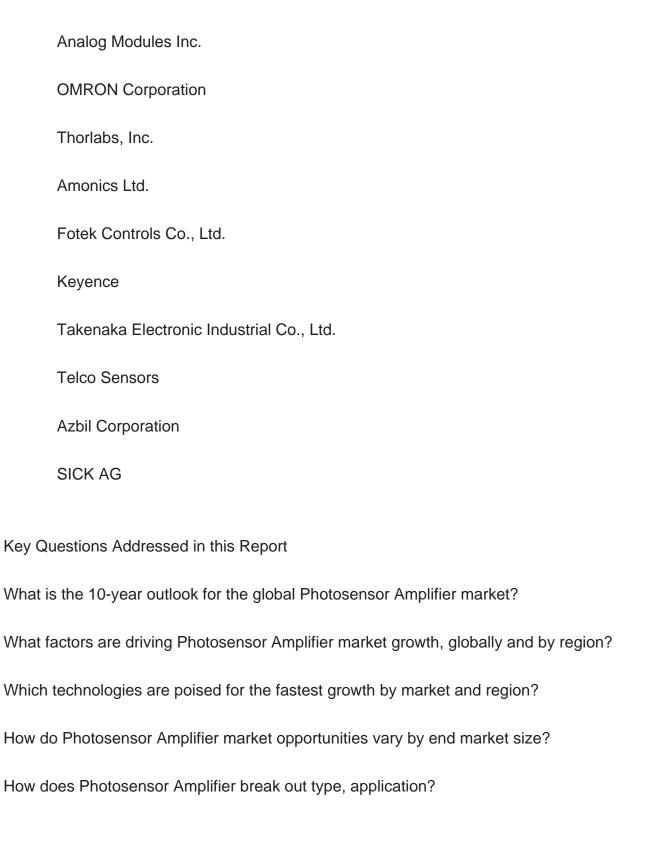




The below companies that are profiled have been selected based on inputs gathered from primary experts and analyzing the company's coverage, product portfolio, its market penetration.

Hamamatsu Photonics







### **Contents**

#### 1 SCOPE OF THE REPORT

- 1.1 Market Introduction
- 1.2 Years Considered
- 1.3 Research Objectives
- 1.4 Market Research Methodology
- 1.5 Research Process and Data Source
- 1.6 Economic Indicators
- 1.7 Currency Considered
- 1.8 Market Estimation Caveats

#### **2 EXECUTIVE SUMMARY**

- 2.1 World Market Overview
  - 2.1.1 Global Photosensor Amplifier Annual Sales 2019-2030
- 2.1.2 World Current & Future Analysis for Photosensor Amplifier by Geographic Region, 2019, 2023 & 2030
- 2.1.3 World Current & Future Analysis for Photosensor Amplifier by Country/Region, 2019, 2023 & 2030
- 2.2 Photosensor Amplifier Segment by Type
  - 2.2.1 Digital
  - 2.2.2 Analog
- 2.3 Photosensor Amplifier Sales by Type
  - 2.3.1 Global Photosensor Amplifier Sales Market Share by Type (2019-2024)
  - 2.3.2 Global Photosensor Amplifier Revenue and Market Share by Type (2019-2024)
  - 2.3.3 Global Photosensor Amplifier Sale Price by Type (2019-2024)
- 2.4 Photosensor Amplifier Segment by Application
  - 2.4.1 Medical
  - 2.4.2 Electronic
  - 2.4.3 Others
- 2.5 Photosensor Amplifier Sales by Application
  - 2.5.1 Global Photosensor Amplifier Sale Market Share by Application (2019-2024)
- 2.5.2 Global Photosensor Amplifier Revenue and Market Share by Application (2019-2024)
  - 2.5.3 Global Photosensor Amplifier Sale Price by Application (2019-2024)

#### **3 GLOBAL PHOTOSENSOR AMPLIFIER BY COMPANY**



- 3.1 Global Photosensor Amplifier Breakdown Data by Company
  - 3.1.1 Global Photosensor Amplifier Annual Sales by Company (2019-2024)
  - 3.1.2 Global Photosensor Amplifier Sales Market Share by Company (2019-2024)
- 3.2 Global Photosensor Amplifier Annual Revenue by Company (2019-2024)
  - 3.2.1 Global Photosensor Amplifier Revenue by Company (2019-2024)
  - 3.2.2 Global Photosensor Amplifier Revenue Market Share by Company (2019-2024)
- 3.3 Global Photosensor Amplifier Sale Price by Company
- 3.4 Key Manufacturers Photosensor Amplifier Producing Area Distribution, Sales Area, Product Type
  - 3.4.1 Key Manufacturers Photosensor Amplifier Product Location Distribution
  - 3.4.2 Players Photosensor Amplifier Products Offered
- 3.5 Market Concentration Rate Analysis
  - 3.5.1 Competition Landscape Analysis
  - 3.5.2 Concentration Ratio (CR3, CR5 and CR10) & (2019-2024)
- 3.6 New Products and Potential Entrants
- 3.7 Mergers & Acquisitions, Expansion

# 4 WORLD HISTORIC REVIEW FOR PHOTOSENSOR AMPLIFIER BY GEOGRAPHIC REGION

- 4.1 World Historic Photosensor Amplifier Market Size by Geographic Region (2019-2024)
  - 4.1.1 Global Photosensor Amplifier Annual Sales by Geographic Region (2019-2024)
- 4.1.2 Global Photosensor Amplifier Annual Revenue by Geographic Region (2019-2024)
- 4.2 World Historic Photosensor Amplifier Market Size by Country/Region (2019-2024)
  - 4.2.1 Global Photosensor Amplifier Annual Sales by Country/Region (2019-2024)
  - 4.2.2 Global Photosensor Amplifier Annual Revenue by Country/Region (2019-2024)
- 4.3 Americas Photosensor Amplifier Sales Growth
- 4.4 APAC Photosensor Amplifier Sales Growth
- 4.5 Europe Photosensor Amplifier Sales Growth
- 4.6 Middle East & Africa Photosensor Amplifier Sales Growth

#### **5 AMERICAS**

- 5.1 Americas Photosensor Amplifier Sales by Country
- 5.1.1 Americas Photosensor Amplifier Sales by Country (2019-2024)
- 5.1.2 Americas Photosensor Amplifier Revenue by Country (2019-2024)



- 5.2 Americas Photosensor Amplifier Sales by Type
- 5.3 Americas Photosensor Amplifier Sales by Application
- 5.4 United States
- 5.5 Canada
- 5.6 Mexico
- 5.7 Brazil

#### 6 APAC

- 6.1 APAC Photosensor Amplifier Sales by Region
- 6.1.1 APAC Photosensor Amplifier Sales by Region (2019-2024)
- 6.1.2 APAC Photosensor Amplifier Revenue by Region (2019-2024)
- 6.2 APAC Photosensor Amplifier Sales by Type
- 6.3 APAC Photosensor Amplifier Sales by Application
- 6.4 China
- 6.5 Japan
- 6.6 South Korea
- 6.7 Southeast Asia
- 6.8 India
- 6.9 Australia
- 6.10 China Taiwan

#### **7 EUROPE**

- 7.1 Europe Photosensor Amplifier by Country
- 7.1.1 Europe Photosensor Amplifier Sales by Country (2019-2024)
- 7.1.2 Europe Photosensor Amplifier Revenue by Country (2019-2024)
- 7.2 Europe Photosensor Amplifier Sales by Type
- 7.3 Europe Photosensor Amplifier Sales by Application
- 7.4 Germany
- 7.5 France
- 7.6 UK
- 7.7 Italy
- 7.8 Russia

#### **8 MIDDLE EAST & AFRICA**

- 8.1 Middle East & Africa Photosensor Amplifier by Country
  - 8.1.1 Middle East & Africa Photosensor Amplifier Sales by Country (2019-2024)



- 8.1.2 Middle East & Africa Photosensor Amplifier Revenue by Country (2019-2024)
- 8.2 Middle East & Africa Photosensor Amplifier Sales by Type
- 8.3 Middle East & Africa Photosensor Amplifier Sales by Application
- 8.4 Egypt
- 8.5 South Africa
- 8.6 Israel
- 8.7 Turkey
- 8.8 GCC Countries

#### 9 MARKET DRIVERS, CHALLENGES AND TRENDS

- 9.1 Market Drivers & Growth Opportunities
- 9.2 Market Challenges & Risks
- 9.3 Industry Trends

#### 10 MANUFACTURING COST STRUCTURE ANALYSIS

- 10.1 Raw Material and Suppliers
- 10.2 Manufacturing Cost Structure Analysis of Photosensor Amplifier
- 10.3 Manufacturing Process Analysis of Photosensor Amplifier
- 10.4 Industry Chain Structure of Photosensor Amplifier

# 11 MARKETING, DISTRIBUTORS AND CUSTOMER

- 11.1 Sales Channel
  - 11.1.1 Direct Channels
  - 11.1.2 Indirect Channels
- 11.2 Photosensor Amplifier Distributors
- 11.3 Photosensor Amplifier Customer

# 12 WORLD FORECAST REVIEW FOR PHOTOSENSOR AMPLIFIER BY GEOGRAPHIC REGION

- 12.1 Global Photosensor Amplifier Market Size Forecast by Region
  - 12.1.1 Global Photosensor Amplifier Forecast by Region (2025-2030)
  - 12.1.2 Global Photosensor Amplifier Annual Revenue Forecast by Region (2025-2030)
- 12.2 Americas Forecast by Country
- 12.3 APAC Forecast by Region
- 12.4 Europe Forecast by Country



- 12.5 Middle East & Africa Forecast by Country
- 12.6 Global Photosensor Amplifier Forecast by Type
- 12.7 Global Photosensor Amplifier Forecast by Application

#### 13 KEY PLAYERS ANALYSIS

- 13.1 Hamamatsu Photonics
  - 13.1.1 Hamamatsu Photonics Company Information
- 13.1.2 Hamamatsu Photonics Photosensor Amplifier Product Portfolios and Specifications
- 13.1.3 Hamamatsu Photonics Photosensor Amplifier Sales, Revenue, Price and Gross Margin (2019-2024)
  - 13.1.4 Hamamatsu Photonics Main Business Overview
  - 13.1.5 Hamamatsu Photonics Latest Developments
- 13.2 Analog Modules Inc.
  - 13.2.1 Analog Modules Inc. Company Information
- 13.2.2 Analog Modules Inc. Photosensor Amplifier Product Portfolios and Specifications
- 13.2.3 Analog Modules Inc. Photosensor Amplifier Sales, Revenue, Price and Gross Margin (2019-2024)
  - 13.2.4 Analog Modules Inc. Main Business Overview
  - 13.2.5 Analog Modules Inc. Latest Developments
- 13.3 OMRON Corporation
  - 13.3.1 OMRON Corporation Company Information
- 13.3.2 OMRON Corporation Photosensor Amplifier Product Portfolios and Specifications
- 13.3.3 OMRON Corporation Photosensor Amplifier Sales, Revenue, Price and Gross Margin (2019-2024)
  - 13.3.4 OMRON Corporation Main Business Overview
  - 13.3.5 OMRON Corporation Latest Developments
- 13.4 Thorlabs, Inc.
  - 13.4.1 Thorlabs, Inc. Company Information
  - 13.4.2 Thorlabs, Inc. Photosensor Amplifier Product Portfolios and Specifications
- 13.4.3 Thorlabs, Inc. Photosensor Amplifier Sales, Revenue, Price and Gross Margin (2019-2024)
  - 13.4.4 Thorlabs, Inc. Main Business Overview
  - 13.4.5 Thorlabs, Inc. Latest Developments
- 13.5 Amonics Ltd.
- 13.5.1 Amonics Ltd. Company Information



- 13.5.2 Amonics Ltd. Photosensor Amplifier Product Portfolios and Specifications
- 13.5.3 Amonics Ltd. Photosensor Amplifier Sales, Revenue, Price and Gross Margin (2019-2024)
  - 13.5.4 Amonics Ltd. Main Business Overview
  - 13.5.5 Amonics Ltd. Latest Developments
- 13.6 Fotek Controls Co., Ltd.
  - 13.6.1 Fotek Controls Co., Ltd. Company Information
- 13.6.2 Fotek Controls Co., Ltd. Photosensor Amplifier Product Portfolios and Specifications
- 13.6.3 Fotek Controls Co., Ltd. Photosensor Amplifier Sales, Revenue, Price and Gross Margin (2019-2024)
  - 13.6.4 Fotek Controls Co., Ltd. Main Business Overview
  - 13.6.5 Fotek Controls Co., Ltd. Latest Developments
- 13.7 Keyence
  - 13.7.1 Keyence Company Information
  - 13.7.2 Keyence Photosensor Amplifier Product Portfolios and Specifications
- 13.7.3 Keyence Photosensor Amplifier Sales, Revenue, Price and Gross Margin (2019-2024)
  - 13.7.4 Keyence Main Business Overview
  - 13.7.5 Keyence Latest Developments
- 13.8 Takenaka Electronic Industrial Co., Ltd.
- 13.8.1 Takenaka Electronic Industrial Co., Ltd. Company Information
- 13.8.2 Takenaka Electronic Industrial Co., Ltd. Photosensor Amplifier Product

### Portfolios and Specifications

- 13.8.3 Takenaka Electronic Industrial Co., Ltd. Photosensor Amplifier Sales, Revenue, Price and Gross Margin (2019-2024)
  - 13.8.4 Takenaka Electronic Industrial Co., Ltd. Main Business Overview
  - 13.8.5 Takenaka Electronic Industrial Co., Ltd. Latest Developments
- 13.9 Telco Sensors
  - 13.9.1 Telco Sensors Company Information
- 13.9.2 Telco Sensors Photosensor Amplifier Product Portfolios and Specifications
- 13.9.3 Telco Sensors Photosensor Amplifier Sales, Revenue, Price and Gross Margin (2019-2024)
  - 13.9.4 Telco Sensors Main Business Overview
  - 13.9.5 Telco Sensors Latest Developments
- 13.10 Azbil Corporation
  - 13.10.1 Azbil Corporation Company Information
  - 13.10.2 Azbil Corporation Photosensor Amplifier Product Portfolios and Specifications
  - 13.10.3 Azbil Corporation Photosensor Amplifier Sales, Revenue, Price and Gross



# Margin (2019-2024)

- 13.10.4 Azbil Corporation Main Business Overview
- 13.10.5 Azbil Corporation Latest Developments
- 13.11 SICK AG
  - 13.11.1 SICK AG Company Information
- 13.11.2 SICK AG Photosensor Amplifier Product Portfolios and Specifications
- 13.11.3 SICK AG Photosensor Amplifier Sales, Revenue, Price and Gross Margin (2019-2024)
  - 13.11.4 SICK AG Main Business Overview
  - 13.11.5 SICK AG Latest Developments

#### 14 RESEARCH FINDINGS AND CONCLUSION



# **List Of Tables**

#### LIST OF TABLES

- Table 1. Photosensor Amplifier Annual Sales CAGR by Geographic Region (2019, 2023
- & 2030) & (\$ millions)
- Table 2. Photosensor Amplifier Annual Sales CAGR by Country/Region (2019, 2023 &
- 2030) & (\$ millions)
- Table 3. Major Players of Digital
- Table 4. Major Players of Analog
- Table 5. Global Photosensor Amplifier Sales by Type (2019-2024) & (K Units)
- Table 6. Global Photosensor Amplifier Sales Market Share by Type (2019-2024)
- Table 7. Global Photosensor Amplifier Revenue by Type (2019-2024) & (\$ million)
- Table 8. Global Photosensor Amplifier Revenue Market Share by Type (2019-2024)
- Table 9. Global Photosensor Amplifier Sale Price by Type (2019-2024) & (USD/Unit)
- Table 10. Global Photosensor Amplifier Sales by Application (2019-2024) & (K Units)
- Table 11. Global Photosensor Amplifier Sales Market Share by Application (2019-2024)
- Table 12. Global Photosensor Amplifier Revenue by Application (2019-2024)
- Table 13. Global Photosensor Amplifier Revenue Market Share by Application (2019-2024)
- Table 14. Global Photosensor Amplifier Sale Price by Application (2019-2024) & (USD/Unit)
- Table 15. Global Photosensor Amplifier Sales by Company (2019-2024) & (K Units)
- Table 16. Global Photosensor Amplifier Sales Market Share by Company (2019-2024)
- Table 17. Global Photosensor Amplifier Revenue by Company (2019-2024) (\$ Millions)
- Table 18. Global Photosensor Amplifier Revenue Market Share by Company (2019-2024)
- Table 19. Global Photosensor Amplifier Sale Price by Company (2019-2024) & (USD/Unit)
- Table 20. Key Manufacturers Photosensor Amplifier Producing Area Distribution and Sales Area
- Table 21. Players Photosensor Amplifier Products Offered
- Table 22. Photosensor Amplifier Concentration Ratio (CR3, CR5 and CR10) & (2019-2024)
- Table 23. New Products and Potential Entrants
- Table 24. Mergers & Acquisitions, Expansion
- Table 25. Global Photosensor Amplifier Sales by Geographic Region (2019-2024) & (K Units)
- Table 26. Global Photosensor Amplifier Sales Market Share Geographic Region



(2019-2024)

- Table 27. Global Photosensor Amplifier Revenue by Geographic Region (2019-2024) & (\$ millions)
- Table 28. Global Photosensor Amplifier Revenue Market Share by Geographic Region (2019-2024)
- Table 29. Global Photosensor Amplifier Sales by Country/Region (2019-2024) & (K Units)
- Table 30. Global Photosensor Amplifier Sales Market Share by Country/Region (2019-2024)
- Table 31. Global Photosensor Amplifier Revenue by Country/Region (2019-2024) & (\$ millions)
- Table 32. Global Photosensor Amplifier Revenue Market Share by Country/Region (2019-2024)
- Table 33. Americas Photosensor Amplifier Sales by Country (2019-2024) & (K Units)
- Table 34. Americas Photosensor Amplifier Sales Market Share by Country (2019-2024)
- Table 35. Americas Photosensor Amplifier Revenue by Country (2019-2024) & (\$ Millions)
- Table 36. Americas Photosensor Amplifier Revenue Market Share by Country (2019-2024)
- Table 37. Americas Photosensor Amplifier Sales by Type (2019-2024) & (K Units)
- Table 38. Americas Photosensor Amplifier Sales by Application (2019-2024) & (K Units)
- Table 39. APAC Photosensor Amplifier Sales by Region (2019-2024) & (K Units)
- Table 40. APAC Photosensor Amplifier Sales Market Share by Region (2019-2024)
- Table 41. APAC Photosensor Amplifier Revenue by Region (2019-2024) & (\$ Millions)
- Table 42. APAC Photosensor Amplifier Revenue Market Share by Region (2019-2024)
- Table 43. APAC Photosensor Amplifier Sales by Type (2019-2024) & (K Units)
- Table 44. APAC Photosensor Amplifier Sales by Application (2019-2024) & (K Units)
- Table 45. Europe Photosensor Amplifier Sales by Country (2019-2024) & (K Units)
- Table 46. Europe Photosensor Amplifier Sales Market Share by Country (2019-2024)
- Table 47. Europe Photosensor Amplifier Revenue by Country (2019-2024) & (\$ Millions)
- Table 48. Europe Photosensor Amplifier Revenue Market Share by Country (2019-2024)
- Table 49. Europe Photosensor Amplifier Sales by Type (2019-2024) & (K Units)
- Table 50. Europe Photosensor Amplifier Sales by Application (2019-2024) & (K Units)
- Table 51. Middle East & Africa Photosensor Amplifier Sales by Country (2019-2024) & (K Units)
- Table 52. Middle East & Africa Photosensor Amplifier Sales Market Share by Country (2019-2024)
- Table 53. Middle East & Africa Photosensor Amplifier Revenue by Country (2019-2024)



- & (\$ Millions)
- Table 54. Middle East & Africa Photosensor Amplifier Revenue Market Share by Country (2019-2024)
- Table 55. Middle East & Africa Photosensor Amplifier Sales by Type (2019-2024) & (K Units)
- Table 56. Middle East & Africa Photosensor Amplifier Sales by Application (2019-2024) & (K Units)
- Table 57. Key Market Drivers & Growth Opportunities of Photosensor Amplifier
- Table 58. Key Market Challenges & Risks of Photosensor Amplifier
- Table 59. Key Industry Trends of Photosensor Amplifier
- Table 60. Photosensor Amplifier Raw Material
- Table 61. Key Suppliers of Raw Materials
- Table 62. Photosensor Amplifier Distributors List
- Table 63. Photosensor Amplifier Customer List
- Table 64. Global Photosensor Amplifier Sales Forecast by Region (2025-2030) & (K Units)
- Table 65. Global Photosensor Amplifier Revenue Forecast by Region (2025-2030) & (\$ millions)
- Table 66. Americas Photosensor Amplifier Sales Forecast by Country (2025-2030) & (K Units)
- Table 67. Americas Photosensor Amplifier Revenue Forecast by Country (2025-2030) & (\$ millions)
- Table 68. APAC Photosensor Amplifier Sales Forecast by Region (2025-2030) & (K Units)
- Table 69. APAC Photosensor Amplifier Revenue Forecast by Region (2025-2030) & (\$ millions)
- Table 70. Europe Photosensor Amplifier Sales Forecast by Country (2025-2030) & (K Units)
- Table 71. Europe Photosensor Amplifier Revenue Forecast by Country (2025-2030) & (\$ millions)
- Table 72. Middle East & Africa Photosensor Amplifier Sales Forecast by Country (2025-2030) & (K Units)
- Table 73. Middle East & Africa Photosensor Amplifier Revenue Forecast by Country (2025-2030) & (\$ millions)
- Table 74. Global Photosensor Amplifier Sales Forecast by Type (2025-2030) & (K Units)
- Table 75. Global Photosensor Amplifier Revenue Forecast by Type (2025-2030) & (\$ Millions)
- Table 76. Global Photosensor Amplifier Sales Forecast by Application (2025-2030) & (K



Units)

Table 77. Global Photosensor Amplifier Revenue Forecast by Application (2025-2030) & (\$ Millions)

Table 78. Hamamatsu Photonics Basic Information, Photosensor Amplifier Manufacturing Base, Sales Area and Its Competitors

Table 79. Hamamatsu Photonics Photosensor Amplifier Product Portfolios and Specifications

Table 80. Hamamatsu Photonics Photosensor Amplifier Sales (K Units), Revenue (\$ Million), Price (USD/Unit) and Gross Margin (2019-2024)

Table 81. Hamamatsu Photonics Main Business

Table 82. Hamamatsu Photonics Latest Developments

Table 83. Analog Modules Inc. Basic Information, Photosensor Amplifier Manufacturing Base, Sales Area and Its Competitors

Table 84. Analog Modules Inc. Photosensor Amplifier Product Portfolios and Specifications

Table 85. Analog Modules Inc. Photosensor Amplifier Sales (K Units), Revenue (\$ Million), Price (USD/Unit) and Gross Margin (2019-2024)

Table 86. Analog Modules Inc. Main Business

Table 87. Analog Modules Inc. Latest Developments

Table 88. OMRON Corporation Basic Information, Photosensor Amplifier Manufacturing Base, Sales Area and Its Competitors

Table 89. OMRON Corporation Photosensor Amplifier Product Portfolios and Specifications

Table 90. OMRON Corporation Photosensor Amplifier Sales (K Units), Revenue (\$ Million), Price (USD/Unit) and Gross Margin (2019-2024)

Table 91. OMRON Corporation Main Business

Table 92. OMRON Corporation Latest Developments

Table 93. Thorlabs, Inc. Basic Information, Photosensor Amplifier Manufacturing Base, Sales Area and Its Competitors

Table 94. Thorlabs, Inc. Photosensor Amplifier Product Portfolios and Specifications

Table 95. Thorlabs, Inc. Photosensor Amplifier Sales (K Units), Revenue (\$ Million),

Price (USD/Unit) and Gross Margin (2019-2024)

Table 96. Thorlabs, Inc. Main Business

Table 97. Thorlabs, Inc. Latest Developments

Table 98. Amonics Ltd. Basic Information, Photosensor Amplifier Manufacturing Base, Sales Area and Its Competitors

Table 99. Amonics Ltd. Photosensor Amplifier Product Portfolios and Specifications

Table 100. Amonics Ltd. Photosensor Amplifier Sales (K Units), Revenue (\$ Million),

Price (USD/Unit) and Gross Margin (2019-2024)



Table 101. Amonics Ltd. Main Business

Table 102. Amonics Ltd. Latest Developments

Table 103. Fotek Controls Co., Ltd. Basic Information, Photosensor Amplifier

Manufacturing Base, Sales Area and Its Competitors

Table 104. Fotek Controls Co., Ltd. Photosensor Amplifier Product Portfolios and Specifications

Table 105. Fotek Controls Co., Ltd. Photosensor Amplifier Sales (K Units), Revenue (\$ Million), Price (USD/Unit) and Gross Margin (2019-2024)

Table 106. Fotek Controls Co., Ltd. Main Business

Table 107. Fotek Controls Co., Ltd. Latest Developments

Table 108. Keyence Basic Information, Photosensor Amplifier Manufacturing Base,

Sales Area and Its Competitors

Table 109. Keyence Photosensor Amplifier Product Portfolios and Specifications

Table 110. Keyence Photosensor Amplifier Sales (K Units), Revenue (\$ Million), Price (USD/Unit) and Gross Margin (2019-2024)

Table 111. Keyence Main Business

Table 112. Keyence Latest Developments

Table 113. Takenaka Electronic Industrial Co., Ltd. Basic Information, Photosensor Amplifier Manufacturing Base, Sales Area and Its Competitors

Table 114. Takenaka Electronic Industrial Co., Ltd. Photosensor Amplifier Product Portfolios and Specifications

Table 115. Takenaka Electronic Industrial Co., Ltd. Photosensor Amplifier Sales (K.

Units), Revenue (\$ Million), Price (USD/Unit) and Gross Margin (2019-2024)

Table 116. Takenaka Electronic Industrial Co., Ltd. Main Business

Table 117. Takenaka Electronic Industrial Co., Ltd. Latest Developments

Table 118. Telco Sensors Basic Information, Photosensor Amplifier Manufacturing

Base, Sales Area and Its Competitors

Table 119. Telco Sensors Photosensor Amplifier Product Portfolios and Specifications

Table 120. Telco Sensors Photosensor Amplifier Sales (K Units), Revenue (\$ Million),

Price (USD/Unit) and Gross Margin (2019-2024)

Table 121. Telco Sensors Main Business

Table 122. Telco Sensors Latest Developments

Table 123. Azbil Corporation Basic Information, Photosensor Amplifier Manufacturing

Base, Sales Area and Its Competitors

Table 124. Azbil Corporation Photosensor Amplifier Product Portfolios and Specifications

Table 125. Azbil Corporation Photosensor Amplifier Sales (K Units), Revenue (\$

Million), Price (USD/Unit) and Gross Margin (2019-2024)

Table 126. Azbil Corporation Main Business



Table 127. Azbil Corporation Latest Developments

Table 128. SICK AG Basic Information, Photosensor Amplifier Manufacturing Base,

Sales Area and Its Competitors

Table 129. SICK AG Photosensor Amplifier Product Portfolios and Specifications

Table 130. SICK AG Photosensor Amplifier Sales (K Units), Revenue (\$ Million), Price

(USD/Unit) and Gross Margin (2019-2024)

Table 131. SICK AG Main Business

Table 132. SICK AG Latest Developments



# **List Of Figures**

#### LIST OF FIGURES

- Figure 1. Picture of Photosensor Amplifier
- Figure 2. Photosensor Amplifier Report Years Considered
- Figure 3. Research Objectives
- Figure 4. Research Methodology
- Figure 5. Research Process and Data Source
- Figure 6. Global Photosensor Amplifier Sales Growth Rate 2019-2030 (K Units)
- Figure 7. Global Photosensor Amplifier Revenue Growth Rate 2019-2030 (\$ Millions)
- Figure 8. Photosensor Amplifier Sales by Region (2019, 2023 & 2030) & (\$ Millions)
- Figure 9. Product Picture of Digital
- Figure 10. Product Picture of Analog
- Figure 11. Global Photosensor Amplifier Sales Market Share by Type in 2023
- Figure 12. Global Photosensor Amplifier Revenue Market Share by Type (2019-2024)
- Figure 13. Photosensor Amplifier Consumed in Medical
- Figure 14. Global Photosensor Amplifier Market: Medical (2019-2024) & (K Units)
- Figure 15. Photosensor Amplifier Consumed in Electronic
- Figure 16. Global Photosensor Amplifier Market: Electronic (2019-2024) & (K Units)
- Figure 17. Photosensor Amplifier Consumed in Others
- Figure 18. Global Photosensor Amplifier Market: Others (2019-2024) & (K Units)
- Figure 19. Global Photosensor Amplifier Sales Market Share by Application (2023)
- Figure 20. Global Photosensor Amplifier Revenue Market Share by Application in 2023
- Figure 21. Photosensor Amplifier Sales Market by Company in 2023 (K Units)
- Figure 22. Global Photosensor Amplifier Sales Market Share by Company in 2023
- Figure 23. Photosensor Amplifier Revenue Market by Company in 2023 (\$ Million)
- Figure 24. Global Photosensor Amplifier Revenue Market Share by Company in 2023
- Figure 25. Global Photosensor Amplifier Sales Market Share by Geographic Region (2019-2024)
- Figure 26. Global Photosensor Amplifier Revenue Market Share by Geographic Region in 2023
- Figure 27. Americas Photosensor Amplifier Sales 2019-2024 (K Units)
- Figure 28. Americas Photosensor Amplifier Revenue 2019-2024 (\$ Millions)
- Figure 29. APAC Photosensor Amplifier Sales 2019-2024 (K Units)
- Figure 30. APAC Photosensor Amplifier Revenue 2019-2024 (\$ Millions)
- Figure 31. Europe Photosensor Amplifier Sales 2019-2024 (K Units)
- Figure 32. Europe Photosensor Amplifier Revenue 2019-2024 (\$ Millions)
- Figure 33. Middle East & Africa Photosensor Amplifier Sales 2019-2024 (K Units)



- Figure 34. Middle East & Africa Photosensor Amplifier Revenue 2019-2024 (\$ Millions)
- Figure 35. Americas Photosensor Amplifier Sales Market Share by Country in 2023
- Figure 36. Americas Photosensor Amplifier Revenue Market Share by Country in 2023
- Figure 37. Americas Photosensor Amplifier Sales Market Share by Type (2019-2024)
- Figure 38. Americas Photosensor Amplifier Sales Market Share by Application (2019-2024)
- Figure 39. United States Photosensor Amplifier Revenue Growth 2019-2024 (\$ Millions)
- Figure 40. Canada Photosensor Amplifier Revenue Growth 2019-2024 (\$ Millions)
- Figure 41. Mexico Photosensor Amplifier Revenue Growth 2019-2024 (\$ Millions)
- Figure 42. Brazil Photosensor Amplifier Revenue Growth 2019-2024 (\$ Millions)
- Figure 43. APAC Photosensor Amplifier Sales Market Share by Region in 2023
- Figure 44. APAC Photosensor Amplifier Revenue Market Share by Regions in 2023
- Figure 45. APAC Photosensor Amplifier Sales Market Share by Type (2019-2024)
- Figure 46. APAC Photosensor Amplifier Sales Market Share by Application (2019-2024)
- Figure 47. China Photosensor Amplifier Revenue Growth 2019-2024 (\$ Millions)
- Figure 48. Japan Photosensor Amplifier Revenue Growth 2019-2024 (\$ Millions)
- Figure 49. South Korea Photosensor Amplifier Revenue Growth 2019-2024 (\$ Millions)
- Figure 50. Southeast Asia Photosensor Amplifier Revenue Growth 2019-2024 (\$ Millions)
- Figure 51. India Photosensor Amplifier Revenue Growth 2019-2024 (\$ Millions)
- Figure 52. Australia Photosensor Amplifier Revenue Growth 2019-2024 (\$ Millions)
- Figure 53. China Taiwan Photosensor Amplifier Revenue Growth 2019-2024 (\$ Millions)
- Figure 54. Europe Photosensor Amplifier Sales Market Share by Country in 2023
- Figure 55. Europe Photosensor Amplifier Revenue Market Share by Country in 2023
- Figure 56. Europe Photosensor Amplifier Sales Market Share by Type (2019-2024)
- Figure 57. Europe Photosensor Amplifier Sales Market Share by Application (2019-2024)
- Figure 58. Germany Photosensor Amplifier Revenue Growth 2019-2024 (\$ Millions)
- Figure 59. France Photosensor Amplifier Revenue Growth 2019-2024 (\$ Millions)
- Figure 60. UK Photosensor Amplifier Revenue Growth 2019-2024 (\$ Millions)
- Figure 61. Italy Photosensor Amplifier Revenue Growth 2019-2024 (\$ Millions)
- Figure 62. Russia Photosensor Amplifier Revenue Growth 2019-2024 (\$ Millions)
- Figure 63. Middle East & Africa Photosensor Amplifier Sales Market Share by Country in 2023
- Figure 64. Middle East & Africa Photosensor Amplifier Revenue Market Share by Country in 2023
- Figure 65. Middle East & Africa Photosensor Amplifier Sales Market Share by Type (2019-2024)
- Figure 66. Middle East & Africa Photosensor Amplifier Sales Market Share by



Application (2019-2024)

Figure 67. Egypt Photosensor Amplifier Revenue Growth 2019-2024 (\$ Millions)

Figure 68. South Africa Photosensor Amplifier Revenue Growth 2019-2024 (\$ Millions)

Figure 69. Israel Photosensor Amplifier Revenue Growth 2019-2024 (\$ Millions)

Figure 70. Turkey Photosensor Amplifier Revenue Growth 2019-2024 (\$ Millions)

Figure 71. GCC Country Photosensor Amplifier Revenue Growth 2019-2024 (\$ Millions)

Figure 72. Manufacturing Cost Structure Analysis of Photosensor Amplifier in 2023

Figure 73. Manufacturing Process Analysis of Photosensor Amplifier

Figure 74. Industry Chain Structure of Photosensor Amplifier

Figure 75. Channels of Distribution

Figure 76. Global Photosensor Amplifier Sales Market Forecast by Region (2025-2030)

Figure 77. Global Photosensor Amplifier Revenue Market Share Forecast by Region (2025-2030)

Figure 78. Global Photosensor Amplifier Sales Market Share Forecast by Type (2025-2030)

Figure 79. Global Photosensor Amplifier Revenue Market Share Forecast by Type (2025-2030)

Figure 80. Global Photosensor Amplifier Sales Market Share Forecast by Application (2025-2030)

Figure 81. Global Photosensor Amplifier Revenue Market Share Forecast by Application (2025-2030)



#### I would like to order

Product name: Global Photosensor Amplifier Market Growth 2024-2030 Product link: <a href="https://marketpublishers.com/r/G03DEE1A7186EN.html">https://marketpublishers.com/r/G03DEE1A7186EN.html</a>

Price: US\$ 3,660.00 (Single User License / Electronic Delivery)

If you want to order Corporate License or Hard Copy, please, contact our Customer

Service:

info@marketpublishers.com

# **Payment**

First name:

To pay by Credit Card (Visa, MasterCard, American Express, PayPal), please, click button on product page <a href="https://marketpublishers.com/r/G03DEE1A7186EN.html">https://marketpublishers.com/r/G03DEE1A7186EN.html</a>

To pay by Wire Transfer, please, fill in your contact details in the form below:

Last name:	
Email:	
Company:	
Address:	
City:	
Zip code:	
Country:	
Tel:	
Fax:	
Your message:	
	**All fields are required
	Custumer signature

Please, note that by ordering from marketpublishers.com you are agreeing to our Terms & Conditions at <a href="https://marketpublishers.com/docs/terms.html">https://marketpublishers.com/docs/terms.html</a>

To place an order via fax simply print this form, fill in the information below and fax the completed form to +44 20 7900 3970