

Global Phalloidin Market Growth 2024-2030

https://marketpublishers.com/r/G88639FCBCD0EN.html

Date: June 2024

Pages: 131

Price: US\$ 3,660.00 (Single User License)

ID: G88639FCBCD0EN

Abstracts

The report requires updating with new data and is sent in 48 hours after order is placed.

According to our LPI (LP Information) latest study, the global Phalloidin market size was valued at US\$ million in 2023. With growing demand in downstream market, the Phalloidin is forecast to a readjusted size of US\$ million by 2030 with a CAGR of % during review period.

The research report highlights the growth potential of the global Phalloidin market. Phalloidin are expected to show stable growth in the future market. However, product differentiation, reducing costs, and supply chain optimization remain crucial for the widespread adoption of Phalloidin. Market players need to invest in research and development, forge strategic partnerships, and align their offerings with evolving consumer preferences to capitalize on the immense opportunities presented by the Phalloidin market.

Phalloidin is a member of the group of phallotoxins produced by the mushroom Amanita phalloides, which binds to F-actin and prevents it depolymerisation, resulting in cytotoxicity. It's widely used in cell lysis.

Key Features:

The report on Phalloidin market reflects various aspects and provide valuable insights into the industry.

Market Size and Growth: The research report provide an overview of the current size and growth of the Phalloidin market. It may include historical data, market segmentation by Type (e.g., Fluorescent, Non-fluorescent), and regional breakdowns.



Market Drivers and Challenges: The report can identify and analyse the factors driving the growth of the Phalloidin market, such as government regulations, environmental concerns, technological advancements, and changing consumer preferences. It can also highlight the challenges faced by the industry, including infrastructure limitations, range anxiety, and high upfront costs.

Competitive Landscape: The research report provides analysis of the competitive landscape within the Phalloidin market. It includes profiles of key players, their market share, strategies, and product offerings. The report can also highlight emerging players and their potential impact on the market.

Technological Developments: The research report can delve into the latest technological developments in the Phalloidin industry. This include advancements in Phalloidin technology, Phalloidin new entrants, Phalloidin new investment, and other innovations that are shaping the future of Phalloidin.

Downstream Procumbent Preference: The report can shed light on customer procumbent behaviour and adoption trends in the Phalloidin market. It includes factors influencing customer ' purchasing decisions, preferences for Phalloidin product.

Government Policies and Incentives: The research report analyse the impact of government policies and incentives on the Phalloidin market. This may include an assessment of regulatory frameworks, subsidies, tax incentives, and other measures aimed at promoting Phalloidin market. The report also evaluates the effectiveness of these policies in driving market growth.

Environmental Impact and Sustainability: The research report assess the environmental impact and sustainability aspects of the Phalloidin market.

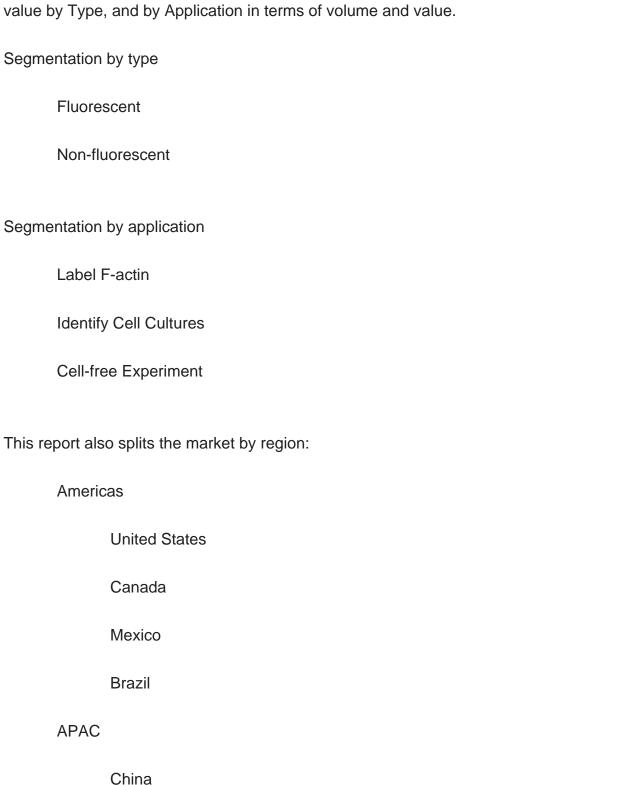
Market Forecasts and Future Outlook: Based on the analysis conducted, the research report provide market forecasts and outlook for the Phalloidin industry. This includes projections of market size, growth rates, regional trends, and predictions on technological advancements and policy developments.

Recommendations and Opportunities: The report conclude with recommendations for industry stakeholders, policymakers, and investors. It highlights potential opportunities for market players to capitalize on emerging trends, overcome challenges, and contribute to the growth and development of the Phalloidin market.



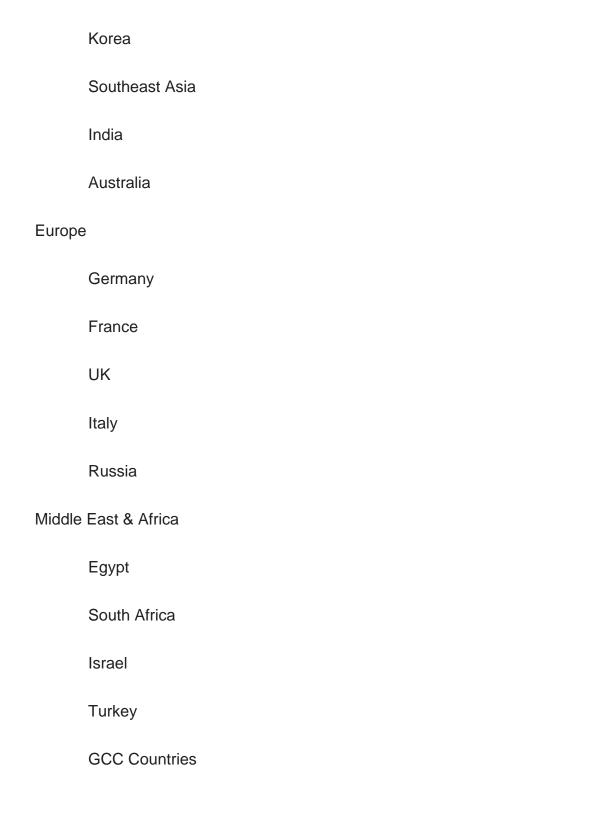
Market Segmentation:

Phalloidin market is split by Type and by Application. For the period 2019-2030, the growth among segments provides accurate calculations and forecasts for consumption value by Type, and by Application in terms of volume and value.



Japan

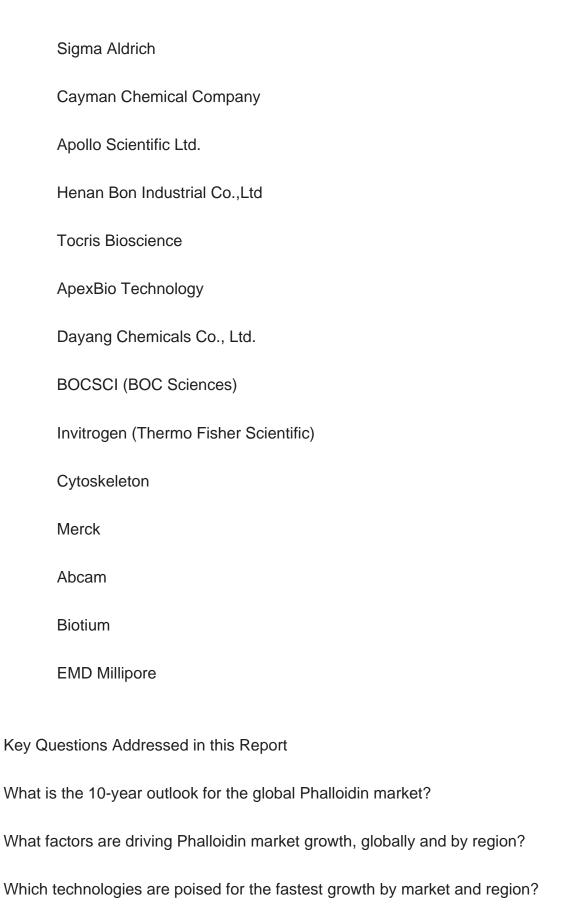




The below companies that are profiled have been selected based on inputs gathered from primary experts and analyzing the company's coverage, product portfolio, its market penetration.

Thermo Fisher





How do Phalloidin market opportunities vary by end market size?



How does Phalloidin break out type, application?



Contents

1 SCOPE OF THE REPORT

- 1.1 Market Introduction
- 1.2 Years Considered
- 1.3 Research Objectives
- 1.4 Market Research Methodology
- 1.5 Research Process and Data Source
- 1.6 Economic Indicators
- 1.7 Currency Considered
- 1.8 Market Estimation Caveats

2 EXECUTIVE SUMMARY

- 2.1 World Market Overview
 - 2.1.1 Global Phalloidin Annual Sales 2019-2030
- 2.1.2 World Current & Future Analysis for Phalloidin by Geographic Region, 2019, 2023 & 2030
- 2.1.3 World Current & Future Analysis for Phalloidin by Country/Region, 2019, 2023 & 2030
- 2.2 Phalloidin Segment by Type
 - 2.2.1 Fluorescent
 - 2.2.2 Non-fluorescent
- 2.3 Phalloidin Sales by Type
 - 2.3.1 Global Phalloidin Sales Market Share by Type (2019-2024)
 - 2.3.2 Global Phalloidin Revenue and Market Share by Type (2019-2024)
 - 2.3.3 Global Phalloidin Sale Price by Type (2019-2024)
- 2.4 Phalloidin Segment by Application
 - 2.4.1 Label F-actin
 - 2.4.2 Identify Cell Cultures
 - 2.4.3 Cell-free Experiment
- 2.5 Phalloidin Sales by Application
 - 2.5.1 Global Phalloidin Sale Market Share by Application (2019-2024)
 - 2.5.2 Global Phalloidin Revenue and Market Share by Application (2019-2024)
 - 2.5.3 Global Phalloidin Sale Price by Application (2019-2024)

3 GLOBAL PHALLOIDIN BY COMPANY



- 3.1 Global Phalloidin Breakdown Data by Company
 - 3.1.1 Global Phalloidin Annual Sales by Company (2019-2024)
 - 3.1.2 Global Phalloidin Sales Market Share by Company (2019-2024)
- 3.2 Global Phalloidin Annual Revenue by Company (2019-2024)
 - 3.2.1 Global Phalloidin Revenue by Company (2019-2024)
 - 3.2.2 Global Phalloidin Revenue Market Share by Company (2019-2024)
- 3.3 Global Phalloidin Sale Price by Company
- 3.4 Key Manufacturers Phalloidin Producing Area Distribution, Sales Area, Product Type
 - 3.4.1 Key Manufacturers Phalloidin Product Location Distribution
 - 3.4.2 Players Phalloidin Products Offered
- 3.5 Market Concentration Rate Analysis
 - 3.5.1 Competition Landscape Analysis
 - 3.5.2 Concentration Ratio (CR3, CR5 and CR10) & (2019-2024)
- 3.6 New Products and Potential Entrants
- 3.7 Mergers & Acquisitions, Expansion

4 WORLD HISTORIC REVIEW FOR PHALLOIDIN BY GEOGRAPHIC REGION

- 4.1 World Historic Phalloidin Market Size by Geographic Region (2019-2024)
- 4.1.1 Global Phalloidin Annual Sales by Geographic Region (2019-2024)
- 4.1.2 Global Phalloidin Annual Revenue by Geographic Region (2019-2024)
- 4.2 World Historic Phalloidin Market Size by Country/Region (2019-2024)
- 4.2.1 Global Phalloidin Annual Sales by Country/Region (2019-2024)
- 4.2.2 Global Phalloidin Annual Revenue by Country/Region (2019-2024)
- 4.3 Americas Phalloidin Sales Growth
- 4.4 APAC Phalloidin Sales Growth
- 4.5 Europe Phalloidin Sales Growth
- 4.6 Middle East & Africa Phalloidin Sales Growth

5 AMERICAS

- 5.1 Americas Phalloidin Sales by Country
 - 5.1.1 Americas Phalloidin Sales by Country (2019-2024)
 - 5.1.2 Americas Phalloidin Revenue by Country (2019-2024)
- 5.2 Americas Phalloidin Sales by Type
- 5.3 Americas Phalloidin Sales by Application
- 5.4 United States
- 5.5 Canada



- 5.6 Mexico
- 5.7 Brazil

6 APAC

- 6.1 APAC Phalloidin Sales by Region
 - 6.1.1 APAC Phalloidin Sales by Region (2019-2024)
 - 6.1.2 APAC Phalloidin Revenue by Region (2019-2024)
- 6.2 APAC Phalloidin Sales by Type
- 6.3 APAC Phalloidin Sales by Application
- 6.4 China
- 6.5 Japan
- 6.6 South Korea
- 6.7 Southeast Asia
- 6.8 India
- 6.9 Australia
- 6.10 China Taiwan

7 EUROPE

- 7.1 Europe Phalloidin by Country
 - 7.1.1 Europe Phalloidin Sales by Country (2019-2024)
 - 7.1.2 Europe Phalloidin Revenue by Country (2019-2024)
- 7.2 Europe Phalloidin Sales by Type
- 7.3 Europe Phalloidin Sales by Application
- 7.4 Germany
- 7.5 France
- 7.6 UK
- 7.7 Italy
- 7.8 Russia

8 MIDDLE EAST & AFRICA

- 8.1 Middle East & Africa Phalloidin by Country
 - 8.1.1 Middle East & Africa Phalloidin Sales by Country (2019-2024)
 - 8.1.2 Middle East & Africa Phalloidin Revenue by Country (2019-2024)
- 8.2 Middle East & Africa Phalloidin Sales by Type
- 8.3 Middle East & Africa Phalloidin Sales by Application
- 8.4 Egypt



- 8.5 South Africa
- 8.6 Israel
- 8.7 Turkey
- 8.8 GCC Countries

9 MARKET DRIVERS, CHALLENGES AND TRENDS

- 9.1 Market Drivers & Growth Opportunities
- 9.2 Market Challenges & Risks
- 9.3 Industry Trends

10 MANUFACTURING COST STRUCTURE ANALYSIS

- 10.1 Raw Material and Suppliers
- 10.2 Manufacturing Cost Structure Analysis of Phalloidin
- 10.3 Manufacturing Process Analysis of Phalloidin
- 10.4 Industry Chain Structure of Phalloidin

11 MARKETING, DISTRIBUTORS AND CUSTOMER

- 11.1 Sales Channel
 - 11.1.1 Direct Channels
 - 11.1.2 Indirect Channels
- 11.2 Phalloidin Distributors
- 11.3 Phalloidin Customer

12 WORLD FORECAST REVIEW FOR PHALLOIDIN BY GEOGRAPHIC REGION

- 12.1 Global Phalloidin Market Size Forecast by Region
 - 12.1.1 Global Phalloidin Forecast by Region (2025-2030)
 - 12.1.2 Global Phalloidin Annual Revenue Forecast by Region (2025-2030)
- 12.2 Americas Forecast by Country
- 12.3 APAC Forecast by Region
- 12.4 Europe Forecast by Country
- 12.5 Middle East & Africa Forecast by Country
- 12.6 Global Phalloidin Forecast by Type
- 12.7 Global Phalloidin Forecast by Application

13 KEY PLAYERS ANALYSIS



- 13.1 Thermo Fisher
 - 13.1.1 Thermo Fisher Company Information
 - 13.1.2 Thermo Fisher Phalloidin Product Portfolios and Specifications
 - 13.1.3 Thermo Fisher Phalloidin Sales, Revenue, Price and Gross Margin (2019-2024)
- 13.1.4 Thermo Fisher Main Business Overview
- 13.1.5 Thermo Fisher Latest Developments
- 13.2 Sigma Aldrich
 - 13.2.1 Sigma Aldrich Company Information
 - 13.2.2 Sigma Aldrich Phalloidin Product Portfolios and Specifications
 - 13.2.3 Sigma Aldrich Phalloidin Sales, Revenue, Price and Gross Margin (2019-2024)
 - 13.2.4 Sigma Aldrich Main Business Overview
- 13.2.5 Sigma Aldrich Latest Developments
- 13.3 Cayman Chemical Company
 - 13.3.1 Cayman Chemical Company Company Information
 - 13.3.2 Cayman Chemical Company Phalloidin Product Portfolios and Specifications
- 13.3.3 Cayman Chemical Company Phalloidin Sales, Revenue, Price and Gross Margin (2019-2024)
 - 13.3.4 Cayman Chemical Company Main Business Overview
 - 13.3.5 Cayman Chemical Company Latest Developments
- 13.4 Apollo Scientific Ltd.
 - 13.4.1 Apollo Scientific Ltd. Company Information
 - 13.4.2 Apollo Scientific Ltd. Phalloidin Product Portfolios and Specifications
- 13.4.3 Apollo Scientific Ltd. Phalloidin Sales, Revenue, Price and Gross Margin (2019-2024)
 - 13.4.4 Apollo Scientific Ltd. Main Business Overview
 - 13.4.5 Apollo Scientific Ltd. Latest Developments
- 13.5 Henan Bon Industrial Co.,Ltd
 - 13.5.1 Henan Bon Industrial Co., Ltd Company Information
 - 13.5.2 Henan Bon Industrial Co., Ltd Phalloidin Product Portfolios and Specifications
- 13.5.3 Henan Bon Industrial Co.,Ltd Phalloidin Sales, Revenue, Price and Gross Margin (2019-2024)
 - 13.5.4 Henan Bon Industrial Co., Ltd Main Business Overview
 - 13.5.5 Henan Bon Industrial Co.,Ltd Latest Developments
- 13.6 Tocris Bioscience
 - 13.6.1 Tocris Bioscience Company Information
 - 13.6.2 Tocris Bioscience Phalloidin Product Portfolios and Specifications
- 13.6.3 Tocris Bioscience Phalloidin Sales, Revenue, Price and Gross Margin (2019-2024)



- 13.6.4 Tocris Bioscience Main Business Overview
- 13.6.5 Tocris Bioscience Latest Developments
- 13.7 ApexBio Technology
- 13.7.1 ApexBio Technology Company Information
- 13.7.2 ApexBio Technology Phalloidin Product Portfolios and Specifications
- 13.7.3 ApexBio Technology Phalloidin Sales, Revenue, Price and Gross Margin (2019-2024)
 - 13.7.4 ApexBio Technology Main Business Overview
 - 13.7.5 ApexBio Technology Latest Developments
- 13.8 Dayang Chemicals Co., Ltd.
 - 13.8.1 Dayang Chemicals Co., Ltd. Company Information
 - 13.8.2 Dayang Chemicals Co., Ltd. Phalloidin Product Portfolios and Specifications
- 13.8.3 Dayang Chemicals Co., Ltd. Phalloidin Sales, Revenue, Price and Gross Margin (2019-2024)
 - 13.8.4 Dayang Chemicals Co., Ltd. Main Business Overview
 - 13.8.5 Dayang Chemicals Co., Ltd. Latest Developments
- 13.9 BOCSCI (BOC Sciences)
 - 13.9.1 BOCSCI (BOC Sciences) Company Information
 - 13.9.2 BOCSCI (BOC Sciences) Phalloidin Product Portfolios and Specifications
- 13.9.3 BOCSCI (BOC Sciences) Phalloidin Sales, Revenue, Price and Gross Margin (2019-2024)
 - 13.9.4 BOCSCI (BOC Sciences) Main Business Overview
 - 13.9.5 BOCSCI (BOC Sciences) Latest Developments
- 13.10 Invitrogen (Thermo Fisher Scientific)
 - 13.10.1 Invitrogen (Thermo Fisher Scientific) Company Information
- 13.10.2 Invitrogen (Thermo Fisher Scientific) Phalloidin Product Portfolios and Specifications
- 13.10.3 Invitrogen (Thermo Fisher Scientific) Phalloidin Sales, Revenue, Price and Gross Margin (2019-2024)
 - 13.10.4 Invitrogen (Thermo Fisher Scientific) Main Business Overview
 - 13.10.5 Invitrogen (Thermo Fisher Scientific) Latest Developments
- 13.11 Cytoskeleton
 - 13.11.1 Cytoskeleton Company Information
 - 13.11.2 Cytoskeleton Phalloidin Product Portfolios and Specifications
- 13.11.3 Cytoskeleton Phalloidin Sales, Revenue, Price and Gross Margin (2019-2024)
- 13.11.4 Cytoskeleton Main Business Overview
- 13.11.5 Cytoskeleton Latest Developments
- 13.12 Merck
- 13.12.1 Merck Company Information



- 13.12.2 Merck Phalloidin Product Portfolios and Specifications
- 13.12.3 Merck Phalloidin Sales, Revenue, Price and Gross Margin (2019-2024)
- 13.12.4 Merck Main Business Overview
- 13.12.5 Merck Latest Developments
- 13.13 Abcam
 - 13.13.1 Abcam Company Information
 - 13.13.2 Abcam Phalloidin Product Portfolios and Specifications
 - 13.13.3 Abcam Phalloidin Sales, Revenue, Price and Gross Margin (2019-2024)
 - 13.13.4 Abcam Main Business Overview
 - 13.13.5 Abcam Latest Developments
- 13.14 Biotium
 - 13.14.1 Biotium Company Information
- 13.14.2 Biotium Phalloidin Product Portfolios and Specifications
- 13.14.3 Biotium Phalloidin Sales, Revenue, Price and Gross Margin (2019-2024)
- 13.14.4 Biotium Main Business Overview
- 13.14.5 Biotium Latest Developments
- 13.15 EMD Millipore
 - 13.15.1 EMD Millipore Company Information
 - 13.15.2 EMD Millipore Phalloidin Product Portfolios and Specifications
- 13.15.3 EMD Millipore Phalloidin Sales, Revenue, Price and Gross Margin (2019-2024)
 - 13.15.4 EMD Millipore Main Business Overview
 - 13.15.5 EMD Millipore Latest Developments

14 RESEARCH FINDINGS AND CONCLUSION



List Of Tables

LIST OF TABLES

- Table 1. Phalloidin Annual Sales CAGR by Geographic Region (2019, 2023 & 2030) & (\$ millions)
- Table 2. Phalloidin Annual Sales CAGR by Country/Region (2019, 2023 & 2030) & (\$ millions)
- Table 3. Major Players of Fluorescent
- Table 4. Major Players of Non-fluorescent
- Table 5. Global Phalloidin Sales by Type (2019-2024) & (Tons)
- Table 6. Global Phalloidin Sales Market Share by Type (2019-2024)
- Table 7. Global Phalloidin Revenue by Type (2019-2024) & (\$ million)
- Table 8. Global Phalloidin Revenue Market Share by Type (2019-2024)
- Table 9. Global Phalloidin Sale Price by Type (2019-2024) & (US\$/Kg)
- Table 10. Global Phalloidin Sales by Application (2019-2024) & (Tons)
- Table 11. Global Phalloidin Sales Market Share by Application (2019-2024)
- Table 12. Global Phalloidin Revenue by Application (2019-2024)
- Table 13. Global Phalloidin Revenue Market Share by Application (2019-2024)
- Table 14. Global Phalloidin Sale Price by Application (2019-2024) & (US\$/Kg)
- Table 15. Global Phalloidin Sales by Company (2019-2024) & (Tons)
- Table 16. Global Phalloidin Sales Market Share by Company (2019-2024)
- Table 17. Global Phalloidin Revenue by Company (2019-2024) (\$ Millions)
- Table 18. Global Phalloidin Revenue Market Share by Company (2019-2024)
- Table 19. Global Phalloidin Sale Price by Company (2019-2024) & (US\$/Kg)
- Table 20. Key Manufacturers Phalloidin Producing Area Distribution and Sales Area
- Table 21. Players Phalloidin Products Offered
- Table 22. Phalloidin Concentration Ratio (CR3, CR5 and CR10) & (2019-2024)
- Table 23. New Products and Potential Entrants
- Table 24. Mergers & Acquisitions, Expansion
- Table 25. Global Phalloidin Sales by Geographic Region (2019-2024) & (Tons)
- Table 26. Global Phalloidin Sales Market Share Geographic Region (2019-2024)
- Table 27. Global Phalloidin Revenue by Geographic Region (2019-2024) & (\$ millions)
- Table 28. Global Phalloidin Revenue Market Share by Geographic Region (2019-2024)
- Table 29. Global Phalloidin Sales by Country/Region (2019-2024) & (Tons)
- Table 30. Global Phalloidin Sales Market Share by Country/Region (2019-2024)
- Table 31. Global Phalloidin Revenue by Country/Region (2019-2024) & (\$ millions)
- Table 32. Global Phalloidin Revenue Market Share by Country/Region (2019-2024)
- Table 33. Americas Phalloidin Sales by Country (2019-2024) & (Tons)



- Table 34. Americas Phalloidin Sales Market Share by Country (2019-2024)
- Table 35. Americas Phalloidin Revenue by Country (2019-2024) & (\$ Millions)
- Table 36. Americas Phalloidin Revenue Market Share by Country (2019-2024)
- Table 37. Americas Phalloidin Sales by Type (2019-2024) & (Tons)
- Table 38. Americas Phalloidin Sales by Application (2019-2024) & (Tons)
- Table 39. APAC Phalloidin Sales by Region (2019-2024) & (Tons)
- Table 40. APAC Phalloidin Sales Market Share by Region (2019-2024)
- Table 41. APAC Phalloidin Revenue by Region (2019-2024) & (\$ Millions)
- Table 42. APAC Phalloidin Revenue Market Share by Region (2019-2024)
- Table 43. APAC Phalloidin Sales by Type (2019-2024) & (Tons)
- Table 44. APAC Phalloidin Sales by Application (2019-2024) & (Tons)
- Table 45. Europe Phalloidin Sales by Country (2019-2024) & (Tons)
- Table 46. Europe Phalloidin Sales Market Share by Country (2019-2024)
- Table 47. Europe Phalloidin Revenue by Country (2019-2024) & (\$ Millions)
- Table 48. Europe Phalloidin Revenue Market Share by Country (2019-2024)
- Table 49. Europe Phalloidin Sales by Type (2019-2024) & (Tons)
- Table 50. Europe Phalloidin Sales by Application (2019-2024) & (Tons)
- Table 51. Middle East & Africa Phalloidin Sales by Country (2019-2024) & (Tons)
- Table 52. Middle East & Africa Phalloidin Sales Market Share by Country (2019-2024)
- Table 53. Middle East & Africa Phalloidin Revenue by Country (2019-2024) & (\$ Millions)
- Table 54. Middle East & Africa Phalloidin Revenue Market Share by Country (2019-2024)
- Table 55. Middle East & Africa Phalloidin Sales by Type (2019-2024) & (Tons)
- Table 56. Middle East & Africa Phalloidin Sales by Application (2019-2024) & (Tons)
- Table 57. Key Market Drivers & Growth Opportunities of Phalloidin
- Table 58. Key Market Challenges & Risks of Phalloidin
- Table 59. Key Industry Trends of Phalloidin
- Table 60. Phalloidin Raw Material
- Table 61. Key Suppliers of Raw Materials
- Table 62. Phalloidin Distributors List
- Table 63. Phalloidin Customer List
- Table 64. Global Phalloidin Sales Forecast by Region (2025-2030) & (Tons)
- Table 65. Global Phalloidin Revenue Forecast by Region (2025-2030) & (\$ millions)
- Table 66. Americas Phalloidin Sales Forecast by Country (2025-2030) & (Tons)
- Table 67. Americas Phalloidin Revenue Forecast by Country (2025-2030) & (\$ millions)
- Table 68. APAC Phalloidin Sales Forecast by Region (2025-2030) & (Tons)
- Table 69. APAC Phalloidin Revenue Forecast by Region (2025-2030) & (\$ millions)
- Table 70. Europe Phalloidin Sales Forecast by Country (2025-2030) & (Tons)



- Table 71. Europe Phalloidin Revenue Forecast by Country (2025-2030) & (\$ millions)
- Table 72. Middle East & Africa Phalloidin Sales Forecast by Country (2025-2030) & (Tons)
- Table 73. Middle East & Africa Phalloidin Revenue Forecast by Country (2025-2030) & (\$ millions)
- Table 74. Global Phalloidin Sales Forecast by Type (2025-2030) & (Tons)
- Table 75. Global Phalloidin Revenue Forecast by Type (2025-2030) & (\$ Millions)
- Table 76. Global Phalloidin Sales Forecast by Application (2025-2030) & (Tons)
- Table 77. Global Phalloidin Revenue Forecast by Application (2025-2030) & (\$ Millions)
- Table 78. Thermo Fisher Basic Information, Phalloidin Manufacturing Base, Sales Area and Its Competitors
- Table 79. Thermo Fisher Phalloidin Product Portfolios and Specifications
- Table 80. Thermo Fisher Phalloidin Sales (Tons), Revenue (\$ Million), Price (US\$/Kg) and Gross Margin (2019-2024)
- Table 81. Thermo Fisher Main Business
- Table 82. Thermo Fisher Latest Developments
- Table 83. Sigma Aldrich Basic Information, Phalloidin Manufacturing Base, Sales Area and Its Competitors
- Table 84. Sigma Aldrich Phalloidin Product Portfolios and Specifications
- Table 85. Sigma Aldrich Phalloidin Sales (Tons), Revenue (\$ Million), Price (US\$/Kg) and Gross Margin (2019-2024)
- Table 86. Sigma Aldrich Main Business
- Table 87. Sigma Aldrich Latest Developments
- Table 88. Cayman Chemical Company Basic Information, Phalloidin Manufacturing
- Base, Sales Area and Its Competitors
- Table 89. Cayman Chemical Company Phalloidin Product Portfolios and Specifications
- Table 90. Cayman Chemical Company Phalloidin Sales (Tons), Revenue (\$ Million),
- Price (US\$/Kg) and Gross Margin (2019-2024)
- Table 91. Cayman Chemical Company Main Business
- Table 92. Cayman Chemical Company Latest Developments
- Table 93. Apollo Scientific Ltd. Basic Information, Phalloidin Manufacturing Base, Sales Area and Its Competitors
- Table 94. Apollo Scientific Ltd. Phalloidin Product Portfolios and Specifications
- Table 95. Apollo Scientific Ltd. Phalloidin Sales (Tons), Revenue (\$ Million), Price
- (US\$/Kg) and Gross Margin (2019-2024)
- Table 96. Apollo Scientific Ltd. Main Business
- Table 97. Apollo Scientific Ltd. Latest Developments
- Table 98. Henan Bon Industrial Co., Ltd Basic Information, Phalloidin Manufacturing
- Base, Sales Area and Its Competitors



Table 99. Henan Bon Industrial Co., Ltd Phalloidin Product Portfolios and Specifications

Table 100. Henan Bon Industrial Co., Ltd Phalloidin Sales (Tons), Revenue (\$ Million),

Price (US\$/Kg) and Gross Margin (2019-2024)

Table 101. Henan Bon Industrial Co.,Ltd Main Business

Table 102. Henan Bon Industrial Co., Ltd Latest Developments

Table 103. Tocris Bioscience Basic Information, Phalloidin Manufacturing Base, Sales Area and Its Competitors

Table 104. Tocris Bioscience Phalloidin Product Portfolios and Specifications

Table 105. Tocris Bioscience Phalloidin Sales (Tons), Revenue (\$ Million), Price

(US\$/Kg) and Gross Margin (2019-2024)

Table 106. Tocris Bioscience Main Business

Table 107. Tocris Bioscience Latest Developments

Table 108. ApexBio Technology Basic Information, Phalloidin Manufacturing Base,

Sales Area and Its Competitors

Table 109. ApexBio Technology Phalloidin Product Portfolios and Specifications

Table 110. ApexBio Technology Phalloidin Sales (Tons), Revenue (\$ Million), Price (US\$/Kg) and Gross Margin (2019-2024)

Table 111. ApexBio Technology Main Business

Table 112. ApexBio Technology Latest Developments

Table 113. Dayang Chemicals Co., Ltd. Basic Information, Phalloidin Manufacturing

Base, Sales Area and Its Competitors

Table 114. Dayang Chemicals Co., Ltd. Phalloidin Product Portfolios and Specifications

Table 115. Dayang Chemicals Co., Ltd. Phalloidin Sales (Tons), Revenue (\$ Million),

Price (US\$/Kg) and Gross Margin (2019-2024)

Table 116. Dayang Chemicals Co., Ltd. Main Business

Table 117. Dayang Chemicals Co., Ltd. Latest Developments

Table 118. BOCSCI (BOC Sciences) Basic Information, Phalloidin Manufacturing Base,

Sales Area and Its Competitors

Table 119. BOCSCI (BOC Sciences) Phalloidin Product Portfolios and Specifications

Table 120. BOCSCI (BOC Sciences) Phalloidin Sales (Tons), Revenue (\$ Million), Price

(US\$/Kg) and Gross Margin (2019-2024)

Table 121. BOCSCI (BOC Sciences) Main Business

Table 122. BOCSCI (BOC Sciences) Latest Developments

Table 123. Invitrogen (Thermo Fisher Scientific) Basic Information, Phalloidin

Manufacturing Base, Sales Area and Its Competitors

Table 124. Invitrogen (Thermo Fisher Scientific) Phalloidin Product Portfolios and

Specifications

Table 125. Invitrogen (Thermo Fisher Scientific) Phalloidin Sales (Tons), Revenue (\$

Million), Price (US\$/Kg) and Gross Margin (2019-2024)



- Table 126. Invitrogen (Thermo Fisher Scientific) Main Business
- Table 127. Invitrogen (Thermo Fisher Scientific) Latest Developments
- Table 128. Cytoskeleton Basic Information, Phalloidin Manufacturing Base, Sales Area and Its Competitors
- Table 129. Cytoskeleton Phalloidin Product Portfolios and Specifications
- Table 130. Cytoskeleton Phalloidin Sales (Tons), Revenue (\$ Million), Price (US\$/Kg) and Gross Margin (2019-2024)
- Table 131. Cytoskeleton Main Business
- Table 132. Cytoskeleton Latest Developments
- Table 133. Merck Basic Information, Phalloidin Manufacturing Base, Sales Area and Its Competitors
- Table 134. Merck Phalloidin Product Portfolios and Specifications
- Table 135. Merck Phalloidin Sales (Tons), Revenue (\$ Million), Price (US\$/Kg) and Gross Margin (2019-2024)
- Table 136. Merck Main Business
- Table 137. Merck Latest Developments
- Table 138. Abcam Basic Information, Phalloidin Manufacturing Base, Sales Area and Its Competitors
- Table 139. Abcam Phalloidin Product Portfolios and Specifications
- Table 140. Abcam Phalloidin Sales (Tons), Revenue (\$ Million), Price (US\$/Kg) and Gross Margin (2019-2024)
- Table 141. Abcam Main Business
- Table 142. Abcam Latest Developments
- Table 143. Biotium Basic Information, Phalloidin Manufacturing Base, Sales Area and Its Competitors
- Table 144. Biotium Phalloidin Product Portfolios and Specifications
- Table 145. Biotium Phalloidin Sales (Tons), Revenue (\$ Million), Price (US\$/Kg) and Gross Margin (2019-2024)
- Table 146. Biotium Main Business
- Table 147. Biotium Latest Developments
- Table 148. EMD Millipore Basic Information, Phalloidin Manufacturing Base, Sales Area and Its Competitors
- Table 149. EMD Millipore Phalloidin Product Portfolios and Specifications
- Table 150. EMD Millipore Phalloidin Sales (Tons), Revenue (\$ Million), Price (US\$/Kg) and Gross Margin (2019-2024)
- Table 151. EMD Millipore Main Business
- Table 152. EMD Millipore Latest Developments



List Of Figures

LIST OF FIGURES

- Figure 1. Picture of Phalloidin
- Figure 2. Phalloidin Report Years Considered
- Figure 3. Research Objectives
- Figure 4. Research Methodology
- Figure 5. Research Process and Data Source
- Figure 6. Global Phalloidin Sales Growth Rate 2019-2030 (Tons)
- Figure 7. Global Phalloidin Revenue Growth Rate 2019-2030 (\$ Millions)
- Figure 8. Phalloidin Sales by Region (2019, 2023 & 2030) & (\$ Millions)
- Figure 9. Product Picture of Fluorescent
- Figure 10. Product Picture of Non-fluorescent
- Figure 11. Global Phalloidin Sales Market Share by Type in 2023
- Figure 12. Global Phalloidin Revenue Market Share by Type (2019-2024)
- Figure 13. Phalloidin Consumed in Label F-actin
- Figure 14. Global Phalloidin Market: Label F-actin (2019-2024) & (Tons)
- Figure 15. Phalloidin Consumed in Identify Cell Cultures
- Figure 16. Global Phalloidin Market: Identify Cell Cultures (2019-2024) & (Tons)
- Figure 17. Phalloidin Consumed in Cell-free Experiment
- Figure 18. Global Phalloidin Market: Cell-free Experiment (2019-2024) & (Tons)
- Figure 19. Global Phalloidin Sales Market Share by Application (2023)
- Figure 20. Global Phalloidin Revenue Market Share by Application in 2023
- Figure 21. Phalloidin Sales Market by Company in 2023 (Tons)
- Figure 22. Global Phalloidin Sales Market Share by Company in 2023
- Figure 23. Phalloidin Revenue Market by Company in 2023 (\$ Million)
- Figure 24. Global Phalloidin Revenue Market Share by Company in 2023
- Figure 25. Global Phalloidin Sales Market Share by Geographic Region (2019-2024)
- Figure 26. Global Phalloidin Revenue Market Share by Geographic Region in 2023
- Figure 27. Americas Phalloidin Sales 2019-2024 (Tons)
- Figure 28. Americas Phalloidin Revenue 2019-2024 (\$ Millions)
- Figure 29. APAC Phalloidin Sales 2019-2024 (Tons)
- Figure 30. APAC Phalloidin Revenue 2019-2024 (\$ Millions)
- Figure 31. Europe Phalloidin Sales 2019-2024 (Tons)
- Figure 32. Europe Phalloidin Revenue 2019-2024 (\$ Millions)
- Figure 33. Middle East & Africa Phalloidin Sales 2019-2024 (Tons)
- Figure 34. Middle East & Africa Phalloidin Revenue 2019-2024 (\$ Millions)
- Figure 35. Americas Phalloidin Sales Market Share by Country in 2023



- Figure 36. Americas Phalloidin Revenue Market Share by Country in 2023
- Figure 37. Americas Phalloidin Sales Market Share by Type (2019-2024)
- Figure 38. Americas Phalloidin Sales Market Share by Application (2019-2024)
- Figure 39. United States Phalloidin Revenue Growth 2019-2024 (\$ Millions)
- Figure 40. Canada Phalloidin Revenue Growth 2019-2024 (\$ Millions)
- Figure 41. Mexico Phalloidin Revenue Growth 2019-2024 (\$ Millions)
- Figure 42. Brazil Phalloidin Revenue Growth 2019-2024 (\$ Millions)
- Figure 43. APAC Phalloidin Sales Market Share by Region in 2023
- Figure 44. APAC Phalloidin Revenue Market Share by Regions in 2023
- Figure 45. APAC Phalloidin Sales Market Share by Type (2019-2024)
- Figure 46. APAC Phalloidin Sales Market Share by Application (2019-2024)
- Figure 47. China Phalloidin Revenue Growth 2019-2024 (\$ Millions)
- Figure 48. Japan Phalloidin Revenue Growth 2019-2024 (\$ Millions)
- Figure 49. South Korea Phalloidin Revenue Growth 2019-2024 (\$ Millions)
- Figure 50. Southeast Asia Phalloidin Revenue Growth 2019-2024 (\$ Millions)
- Figure 51. India Phalloidin Revenue Growth 2019-2024 (\$ Millions)
- Figure 52. Australia Phalloidin Revenue Growth 2019-2024 (\$ Millions)
- Figure 53. China Taiwan Phalloidin Revenue Growth 2019-2024 (\$ Millions)
- Figure 54. Europe Phalloidin Sales Market Share by Country in 2023
- Figure 55. Europe Phalloidin Revenue Market Share by Country in 2023
- Figure 56. Europe Phalloidin Sales Market Share by Type (2019-2024)
- Figure 57. Europe Phalloidin Sales Market Share by Application (2019-2024)
- Figure 58. Germany Phalloidin Revenue Growth 2019-2024 (\$ Millions)
- Figure 59. France Phalloidin Revenue Growth 2019-2024 (\$ Millions)
- Figure 60. UK Phalloidin Revenue Growth 2019-2024 (\$ Millions)
- Figure 61. Italy Phalloidin Revenue Growth 2019-2024 (\$ Millions)
- Figure 62. Russia Phalloidin Revenue Growth 2019-2024 (\$ Millions)
- Figure 63. Middle East & Africa Phalloidin Sales Market Share by Country in 2023
- Figure 64. Middle East & Africa Phalloidin Revenue Market Share by Country in 2023
- Figure 65. Middle East & Africa Phalloidin Sales Market Share by Type (2019-2024)
- Figure 66. Middle East & Africa Phalloidin Sales Market Share by Application (2019-2024)
- Figure 67. Egypt Phalloidin Revenue Growth 2019-2024 (\$ Millions)
- Figure 68. South Africa Phalloidin Revenue Growth 2019-2024 (\$ Millions)
- Figure 69. Israel Phalloidin Revenue Growth 2019-2024 (\$ Millions)
- Figure 70. Turkey Phalloidin Revenue Growth 2019-2024 (\$ Millions)
- Figure 71. GCC Country Phalloidin Revenue Growth 2019-2024 (\$ Millions)
- Figure 72. Manufacturing Cost Structure Analysis of Phalloidin in 2023
- Figure 73. Manufacturing Process Analysis of Phalloidin



- Figure 74. Industry Chain Structure of Phalloidin
- Figure 75. Channels of Distribution
- Figure 76. Global Phalloidin Sales Market Forecast by Region (2025-2030)
- Figure 77. Global Phalloidin Revenue Market Share Forecast by Region (2025-2030)
- Figure 78. Global Phalloidin Sales Market Share Forecast by Type (2025-2030)
- Figure 79. Global Phalloidin Revenue Market Share Forecast by Type (2025-2030)
- Figure 80. Global Phalloidin Sales Market Share Forecast by Application (2025-2030)
- Figure 81. Global Phalloidin Revenue Market Share Forecast by Application (2025-2030)



I would like to order

Product name: Global Phalloidin Market Growth 2024-2030

Product link: https://marketpublishers.com/r/G88639FCBCD0EN.html

Price: US\$ 3,660.00 (Single User License / Electronic Delivery)

If you want to order Corporate License or Hard Copy, please, contact our Customer

Service:

info@marketpublishers.com

Payment

To pay by Credit Card (Visa, MasterCard, American Express, PayPal), please, click button on product page https://marketpublishers.com/r/G88639FCBCD0EN.html

To pay by Wire Transfer, please, fill in your contact details in the form below:

First name:		
Last name:		
Email:		
Company:		
Address:		
City:		
Zip code:		
Country:		
Tel:		
Fax:		
Your message:		
	**All fields are required	
	Custumer signature	

Please, note that by ordering from marketpublishers.com you are agreeing to our Terms & Conditions at https://marketpublishers.com/docs/terms.html

To place an order via fax simply print this form, fill in the information below and fax the completed form to +44 20 7900 3970