

Global Petrol Kart Market Growth 2023-2029

https://marketpublishers.com/r/GD710FCE8D2FEN.html

Date: October 2023

Pages: 106

Price: US\$ 3,660.00 (Single User License)

ID: GD710FCE8D2FEN

Abstracts

The report requires updating with new data and is sent in 48 hours after order is placed.

According to our LPI (LP Information) latest study, the global Petrol Kart market size was valued at US\$ million in 2022. With growing demand in downstream market, the Petrol Kart is forecast to a readjusted size of US\$ million by 2029 with a CAGR of % during review period.

The research report highlights the growth potential of the global Petrol Kart market. Petrol Kart are expected to show stable growth in the future market. However, product differentiation, reducing costs, and supply chain optimization remain crucial for the widespread adoption of Petrol Kart. Market players need to invest in research and development, forge strategic partnerships, and align their offerings with evolving consumer preferences to capitalize on the immense opportunities presented by the Petrol Kart market.

Petrol Kart refers to go-karts that use gasoline as fuel. These karts are usually equipped with an internal combustion engine and use gasoline as an energy source to provide power. Petrol Kart typically feature lightweight construction and streamlined designs for high speed and agile handling.

Key Features:

The report on Petrol Kart market reflects various aspects and provide valuable insights into the industry.

Market Size and Growth: The research report provide an overview of the current size and growth of the Petrol Kart market. It may include historical data, market segmentation by Type (e.g., Outdoor Petrol Kart, Indoor Petrol Kart), and regional



breakdowns.

Market Drivers and Challenges: The report can identify and analyse the factors driving the growth of the Petrol Kart market, such as government regulations, environmental concerns, technological advancements, and changing consumer preferences. It can also highlight the challenges faced by the industry, including infrastructure limitations, range anxiety, and high upfront costs.

Competitive Landscape: The research report provides analysis of the competitive landscape within the Petrol Kart market. It includes profiles of key players, their market share, strategies, and product offerings. The report can also highlight emerging players and their potential impact on the market.

Technological Developments: The research report can delve into the latest technological developments in the Petrol Kart industry. This include advancements in Petrol Kart technology, Petrol Kart new entrants, Petrol Kart new investment, and other innovations that are shaping the future of Petrol Kart.

Downstream Procumbent Preference: The report can shed light on customer procumbent behaviour and adoption trends in the Petrol Kart market. It includes factors influencing customer 'purchasing decisions, preferences for Petrol Kart product.

Government Policies and Incentives: The research report analyse the impact of government policies and incentives on the Petrol Kart market. This may include an assessment of regulatory frameworks, subsidies, tax incentives, and other measures aimed at promoting Petrol Kart market. The report also evaluates the effectiveness of these policies in driving market growth.

Environmental Impact and Sustainability: The research report assess the environmental impact and sustainability aspects of the Petrol Kart market.

Market Forecasts and Future Outlook: Based on the analysis conducted, the research report provide market forecasts and outlook for the Petrol Kart industry. This includes projections of market size, growth rates, regional trends, and predictions on technological advancements and policy developments.

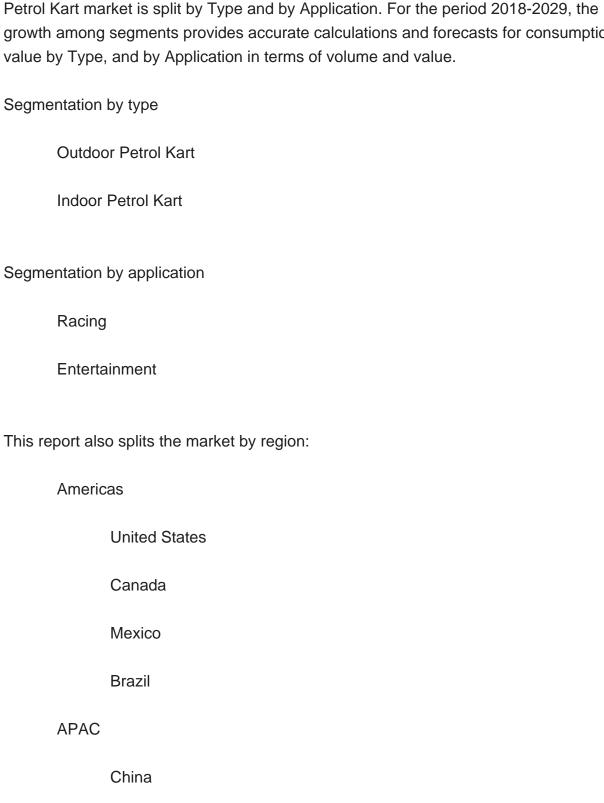
Recommendations and Opportunities: The report conclude with recommendations for industry stakeholders, policymakers, and investors. It highlights potential opportunities for market players to capitalize on emerging trends, overcome challenges, and



contribute to the growth and development of the Petrol Kart market.

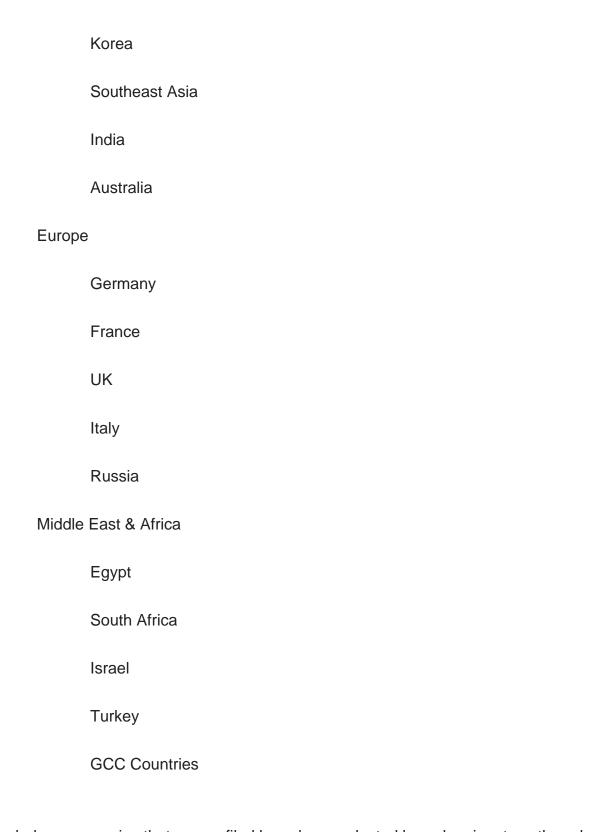
Market Segmentation:

growth among segments provides accurate calculations and forecasts for consumption



Japan

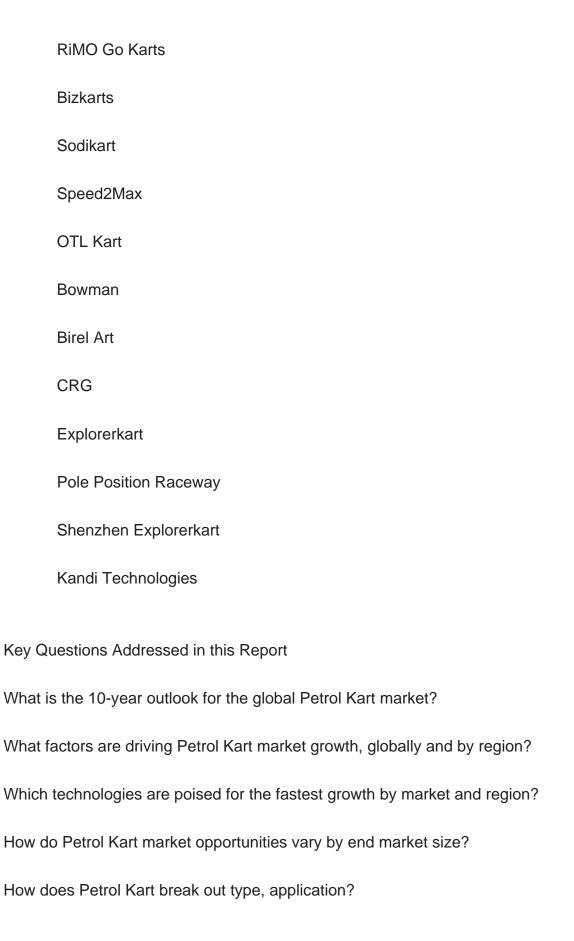




The below companies that are profiled have been selected based on inputs gathered from primary experts and analyzing the company's coverage, product portfolio, its market penetration.

Praga Kart







Contents

1 SCOPE OF THE REPORT

- 1.1 Market Introduction
- 1.2 Years Considered
- 1.3 Research Objectives
- 1.4 Market Research Methodology
- 1.5 Research Process and Data Source
- 1.6 Economic Indicators
- 1.7 Currency Considered
- 1.8 Market Estimation Caveats

2 EXECUTIVE SUMMARY

- 2.1 World Market Overview
 - 2.1.1 Global Petrol Kart Annual Sales 2018-2029
- 2.1.2 World Current & Future Analysis for Petrol Kart by Geographic Region, 2018, 2022 & 2029
- 2.1.3 World Current & Future Analysis for Petrol Kart by Country/Region, 2018, 2022 & 2029
- 2.2 Petrol Kart Segment by Type
 - 2.2.1 Outdoor Petrol Kart
 - 2.2.2 Indoor Petrol Kart
- 2.3 Petrol Kart Sales by Type
 - 2.3.1 Global Petrol Kart Sales Market Share by Type (2018-2023)
 - 2.3.2 Global Petrol Kart Revenue and Market Share by Type (2018-2023)
 - 2.3.3 Global Petrol Kart Sale Price by Type (2018-2023)
- 2.4 Petrol Kart Segment by Application
 - 2.4.1 Racing
 - 2.4.2 Entertainment
- 2.5 Petrol Kart Sales by Application
 - 2.5.1 Global Petrol Kart Sale Market Share by Application (2018-2023)
 - 2.5.2 Global Petrol Kart Revenue and Market Share by Application (2018-2023)
 - 2.5.3 Global Petrol Kart Sale Price by Application (2018-2023)

3 GLOBAL PETROL KART BY COMPANY

3.1 Global Petrol Kart Breakdown Data by Company



- 3.1.1 Global Petrol Kart Annual Sales by Company (2018-2023)
- 3.1.2 Global Petrol Kart Sales Market Share by Company (2018-2023)
- 3.2 Global Petrol Kart Annual Revenue by Company (2018-2023)
 - 3.2.1 Global Petrol Kart Revenue by Company (2018-2023)
 - 3.2.2 Global Petrol Kart Revenue Market Share by Company (2018-2023)
- 3.3 Global Petrol Kart Sale Price by Company
- 3.4 Key Manufacturers Petrol Kart Producing Area Distribution, Sales Area, Product Type
 - 3.4.1 Key Manufacturers Petrol Kart Product Location Distribution
 - 3.4.2 Players Petrol Kart Products Offered
- 3.5 Market Concentration Rate Analysis
 - 3.5.1 Competition Landscape Analysis
 - 3.5.2 Concentration Ratio (CR3, CR5 and CR10) & (2018-2023)
- 3.6 New Products and Potential Entrants
- 3.7 Mergers & Acquisitions, Expansion

4 WORLD HISTORIC REVIEW FOR PETROL KART BY GEOGRAPHIC REGION

- 4.1 World Historic Petrol Kart Market Size by Geographic Region (2018-2023)
- 4.1.1 Global Petrol Kart Annual Sales by Geographic Region (2018-2023)
- 4.1.2 Global Petrol Kart Annual Revenue by Geographic Region (2018-2023)
- 4.2 World Historic Petrol Kart Market Size by Country/Region (2018-2023)
- 4.2.1 Global Petrol Kart Annual Sales by Country/Region (2018-2023)
- 4.2.2 Global Petrol Kart Annual Revenue by Country/Region (2018-2023)
- 4.3 Americas Petrol Kart Sales Growth
- 4.4 APAC Petrol Kart Sales Growth
- 4.5 Europe Petrol Kart Sales Growth
- 4.6 Middle East & Africa Petrol Kart Sales Growth

5 AMERICAS

- 5.1 Americas Petrol Kart Sales by Country
 - 5.1.1 Americas Petrol Kart Sales by Country (2018-2023)
 - 5.1.2 Americas Petrol Kart Revenue by Country (2018-2023)
- 5.2 Americas Petrol Kart Sales by Type
- 5.3 Americas Petrol Kart Sales by Application
- 5.4 United States
- 5.5 Canada
- 5.6 Mexico



5.7 Brazil

6 APAC

- 6.1 APAC Petrol Kart Sales by Region
 - 6.1.1 APAC Petrol Kart Sales by Region (2018-2023)
 - 6.1.2 APAC Petrol Kart Revenue by Region (2018-2023)
- 6.2 APAC Petrol Kart Sales by Type
- 6.3 APAC Petrol Kart Sales by Application
- 6.4 China
- 6.5 Japan
- 6.6 South Korea
- 6.7 Southeast Asia
- 6.8 India
- 6.9 Australia
- 6.10 China Taiwan

7 EUROPE

- 7.1 Europe Petrol Kart by Country
 - 7.1.1 Europe Petrol Kart Sales by Country (2018-2023)
 - 7.1.2 Europe Petrol Kart Revenue by Country (2018-2023)
- 7.2 Europe Petrol Kart Sales by Type
- 7.3 Europe Petrol Kart Sales by Application
- 7.4 Germany
- 7.5 France
- 7.6 UK
- 7.7 Italy
- 7.8 Russia

8 MIDDLE EAST & AFRICA

- 8.1 Middle East & Africa Petrol Kart by Country
 - 8.1.1 Middle East & Africa Petrol Kart Sales by Country (2018-2023)
 - 8.1.2 Middle East & Africa Petrol Kart Revenue by Country (2018-2023)
- 8.2 Middle East & Africa Petrol Kart Sales by Type
- 8.3 Middle East & Africa Petrol Kart Sales by Application
- 8.4 Egypt
- 8.5 South Africa



- 8.6 Israel
- 8.7 Turkey
- 8.8 GCC Countries

9 MARKET DRIVERS, CHALLENGES AND TRENDS

- 9.1 Market Drivers & Growth Opportunities
- 9.2 Market Challenges & Risks
- 9.3 Industry Trends

10 MANUFACTURING COST STRUCTURE ANALYSIS

- 10.1 Raw Material and Suppliers
- 10.2 Manufacturing Cost Structure Analysis of Petrol Kart
- 10.3 Manufacturing Process Analysis of Petrol Kart
- 10.4 Industry Chain Structure of Petrol Kart

11 MARKETING, DISTRIBUTORS AND CUSTOMER

- 11.1 Sales Channel
 - 11.1.1 Direct Channels
 - 11.1.2 Indirect Channels
- 11.2 Petrol Kart Distributors
- 11.3 Petrol Kart Customer

12 WORLD FORECAST REVIEW FOR PETROL KART BY GEOGRAPHIC REGION

- 12.1 Global Petrol Kart Market Size Forecast by Region
 - 12.1.1 Global Petrol Kart Forecast by Region (2024-2029)
- 12.1.2 Global Petrol Kart Annual Revenue Forecast by Region (2024-2029)
- 12.2 Americas Forecast by Country
- 12.3 APAC Forecast by Region
- 12.4 Europe Forecast by Country
- 12.5 Middle East & Africa Forecast by Country
- 12.6 Global Petrol Kart Forecast by Type
- 12.7 Global Petrol Kart Forecast by Application

13 KEY PLAYERS ANALYSIS



- 13.1 Praga Kart
 - 13.1.1 Praga Kart Company Information
 - 13.1.2 Praga Kart Petrol Kart Product Portfolios and Specifications
 - 13.1.3 Praga Kart Petrol Kart Sales, Revenue, Price and Gross Margin (2018-2023)
 - 13.1.4 Praga Kart Main Business Overview
 - 13.1.5 Praga Kart Latest Developments
- 13.2 RiMO Go Karts
 - 13.2.1 RiMO Go Karts Company Information
 - 13.2.2 RiMO Go Karts Petrol Kart Product Portfolios and Specifications
 - 13.2.3 RiMO Go Karts Petrol Kart Sales, Revenue, Price and Gross Margin

(2018-2023)

- 13.2.4 RiMO Go Karts Main Business Overview
- 13.2.5 RiMO Go Karts Latest Developments
- 13.3 Bizkarts
 - 13.3.1 Bizkarts Company Information
 - 13.3.2 Bizkarts Petrol Kart Product Portfolios and Specifications
 - 13.3.3 Bizkarts Petrol Kart Sales, Revenue, Price and Gross Margin (2018-2023)
 - 13.3.4 Bizkarts Main Business Overview
 - 13.3.5 Bizkarts Latest Developments
- 13.4 Sodikart
 - 13.4.1 Sodikart Company Information
 - 13.4.2 Sodikart Petrol Kart Product Portfolios and Specifications
 - 13.4.3 Sodikart Petrol Kart Sales, Revenue, Price and Gross Margin (2018-2023)
 - 13.4.4 Sodikart Main Business Overview
 - 13.4.5 Sodikart Latest Developments
- 13.5 Speed2Max
 - 13.5.1 Speed2Max Company Information
 - 13.5.2 Speed2Max Petrol Kart Product Portfolios and Specifications
 - 13.5.3 Speed2Max Petrol Kart Sales, Revenue, Price and Gross Margin (2018-2023)
 - 13.5.4 Speed2Max Main Business Overview
 - 13.5.5 Speed2Max Latest Developments
- 13.6 OTL Kart
 - 13.6.1 OTL Kart Company Information
 - 13.6.2 OTL Kart Petrol Kart Product Portfolios and Specifications
 - 13.6.3 OTL Kart Petrol Kart Sales, Revenue, Price and Gross Margin (2018-2023)
 - 13.6.4 OTL Kart Main Business Overview
 - 13.6.5 OTL Kart Latest Developments
- 13.7 Bowman
- 13.7.1 Bowman Company Information



- 13.7.2 Bowman Petrol Kart Product Portfolios and Specifications
- 13.7.3 Bowman Petrol Kart Sales, Revenue, Price and Gross Margin (2018-2023)
- 13.7.4 Bowman Main Business Overview
- 13.7.5 Bowman Latest Developments
- 13.8 Birel Art
- 13.8.1 Birel Art Company Information
- 13.8.2 Birel Art Petrol Kart Product Portfolios and Specifications
- 13.8.3 Birel Art Petrol Kart Sales, Revenue, Price and Gross Margin (2018-2023)
- 13.8.4 Birel Art Main Business Overview
- 13.8.5 Birel Art Latest Developments
- 13.9 CRG
 - 13.9.1 CRG Company Information
- 13.9.2 CRG Petrol Kart Product Portfolios and Specifications
- 13.9.3 CRG Petrol Kart Sales, Revenue, Price and Gross Margin (2018-2023)
- 13.9.4 CRG Main Business Overview
- 13.9.5 CRG Latest Developments
- 13.10 Explorerkart
 - 13.10.1 Explorerkart Company Information
 - 13.10.2 Explorerkart Petrol Kart Product Portfolios and Specifications
 - 13.10.3 Explorerkart Petrol Kart Sales, Revenue, Price and Gross Margin (2018-2023)
 - 13.10.4 Explorerkart Main Business Overview
 - 13.10.5 Explorerkart Latest Developments
- 13.11 Pole Position Raceway
 - 13.11.1 Pole Position Raceway Company Information
 - 13.11.2 Pole Position Raceway Petrol Kart Product Portfolios and Specifications
- 13.11.3 Pole Position Raceway Petrol Kart Sales, Revenue, Price and Gross Margin (2018-2023)
 - 13.11.4 Pole Position Raceway Main Business Overview
 - 13.11.5 Pole Position Raceway Latest Developments
- 13.12 Shenzhen Explorerkart
 - 13.12.1 Shenzhen Explorerkart Company Information
 - 13.12.2 Shenzhen Explorerkart Petrol Kart Product Portfolios and Specifications
- 13.12.3 Shenzhen Explorerkart Petrol Kart Sales, Revenue, Price and Gross Margin (2018-2023)
 - 13.12.4 Shenzhen Explorerkart Main Business Overview
 - 13.12.5 Shenzhen Explorerkart Latest Developments
- 13.13 Kandi Technologies
- 13.13.1 Kandi Technologies Company Information
- 13.13.2 Kandi Technologies Petrol Kart Product Portfolios and Specifications



- 13.13.3 Kandi Technologies Petrol Kart Sales, Revenue, Price and Gross Margin (2018-2023)
 - 13.13.4 Kandi Technologies Main Business Overview
 - 13.13.5 Kandi Technologies Latest Developments

14 RESEARCH FINDINGS AND CONCLUSION



List Of Tables

LIST OF TABLES

- Table 1. Petrol Kart Annual Sales CAGR by Geographic Region (2018, 2022 & 2029) & (\$ millions)
- Table 2. Petrol Kart Annual Sales CAGR by Country/Region (2018, 2022 & 2029) & (\$ millions)
- Table 3. Major Players of Outdoor Petrol Kart
- Table 4. Major Players of Indoor Petrol Kart
- Table 5. Global Petrol Kart Sales by Type (2018-2023) & (K Units)
- Table 6. Global Petrol Kart Sales Market Share by Type (2018-2023)
- Table 7. Global Petrol Kart Revenue by Type (2018-2023) & (\$ million)
- Table 8. Global Petrol Kart Revenue Market Share by Type (2018-2023)
- Table 9. Global Petrol Kart Sale Price by Type (2018-2023) & (US\$/Unit)
- Table 10. Global Petrol Kart Sales by Application (2018-2023) & (K Units)
- Table 11. Global Petrol Kart Sales Market Share by Application (2018-2023)
- Table 12. Global Petrol Kart Revenue by Application (2018-2023)
- Table 13. Global Petrol Kart Revenue Market Share by Application (2018-2023)
- Table 14. Global Petrol Kart Sale Price by Application (2018-2023) & (US\$/Unit)
- Table 15. Global Petrol Kart Sales by Company (2018-2023) & (K Units)
- Table 16. Global Petrol Kart Sales Market Share by Company (2018-2023)
- Table 17. Global Petrol Kart Revenue by Company (2018-2023) (\$ Millions)
- Table 18. Global Petrol Kart Revenue Market Share by Company (2018-2023)
- Table 19. Global Petrol Kart Sale Price by Company (2018-2023) & (US\$/Unit)
- Table 20. Key Manufacturers Petrol Kart Producing Area Distribution and Sales Area
- Table 21. Players Petrol Kart Products Offered
- Table 22. Petrol Kart Concentration Ratio (CR3, CR5 and CR10) & (2018-2023)
- Table 23. New Products and Potential Entrants
- Table 24. Mergers & Acquisitions, Expansion
- Table 25. Global Petrol Kart Sales by Geographic Region (2018-2023) & (K Units)
- Table 26. Global Petrol Kart Sales Market Share Geographic Region (2018-2023)
- Table 27. Global Petrol Kart Revenue by Geographic Region (2018-2023) & (\$ millions)
- Table 28. Global Petrol Kart Revenue Market Share by Geographic Region (2018-2023)
- Table 29. Global Petrol Kart Sales by Country/Region (2018-2023) & (K Units)
- Table 30. Global Petrol Kart Sales Market Share by Country/Region (2018-2023)
- Table 31. Global Petrol Kart Revenue by Country/Region (2018-2023) & (\$ millions)
- Table 32. Global Petrol Kart Revenue Market Share by Country/Region (2018-2023)
- Table 33. Americas Petrol Kart Sales by Country (2018-2023) & (K Units)



- Table 34. Americas Petrol Kart Sales Market Share by Country (2018-2023)
- Table 35. Americas Petrol Kart Revenue by Country (2018-2023) & (\$ Millions)
- Table 36. Americas Petrol Kart Revenue Market Share by Country (2018-2023)
- Table 37. Americas Petrol Kart Sales by Type (2018-2023) & (K Units)
- Table 38. Americas Petrol Kart Sales by Application (2018-2023) & (K Units)
- Table 39. APAC Petrol Kart Sales by Region (2018-2023) & (K Units)
- Table 40. APAC Petrol Kart Sales Market Share by Region (2018-2023)
- Table 41. APAC Petrol Kart Revenue by Region (2018-2023) & (\$ Millions)
- Table 42. APAC Petrol Kart Revenue Market Share by Region (2018-2023)
- Table 43. APAC Petrol Kart Sales by Type (2018-2023) & (K Units)
- Table 44. APAC Petrol Kart Sales by Application (2018-2023) & (K Units)
- Table 45. Europe Petrol Kart Sales by Country (2018-2023) & (K Units)
- Table 46. Europe Petrol Kart Sales Market Share by Country (2018-2023)
- Table 47. Europe Petrol Kart Revenue by Country (2018-2023) & (\$ Millions)
- Table 48. Europe Petrol Kart Revenue Market Share by Country (2018-2023)
- Table 49. Europe Petrol Kart Sales by Type (2018-2023) & (K Units)
- Table 50. Europe Petrol Kart Sales by Application (2018-2023) & (K Units)
- Table 51. Middle East & Africa Petrol Kart Sales by Country (2018-2023) & (K Units)
- Table 52. Middle East & Africa Petrol Kart Sales Market Share by Country (2018-2023)
- Table 53. Middle East & Africa Petrol Kart Revenue by Country (2018-2023) & (\$ Millions)
- Table 54. Middle East & Africa Petrol Kart Revenue Market Share by Country (2018-2023)
- Table 55. Middle East & Africa Petrol Kart Sales by Type (2018-2023) & (K Units)
- Table 56. Middle East & Africa Petrol Kart Sales by Application (2018-2023) & (K Units)
- Table 57. Key Market Drivers & Growth Opportunities of Petrol Kart
- Table 58. Key Market Challenges & Risks of Petrol Kart
- Table 59. Key Industry Trends of Petrol Kart
- Table 60. Petrol Kart Raw Material
- Table 61. Key Suppliers of Raw Materials
- Table 62. Petrol Kart Distributors List
- Table 63. Petrol Kart Customer List
- Table 64. Global Petrol Kart Sales Forecast by Region (2024-2029) & (K Units)
- Table 65. Global Petrol Kart Revenue Forecast by Region (2024-2029) & (\$ millions)
- Table 66. Americas Petrol Kart Sales Forecast by Country (2024-2029) & (K Units)
- Table 67. Americas Petrol Kart Revenue Forecast by Country (2024-2029) & (\$ millions)
- Table 68. APAC Petrol Kart Sales Forecast by Region (2024-2029) & (K Units)
- Table 69. APAC Petrol Kart Revenue Forecast by Region (2024-2029) & (\$ millions)
- Table 70. Europe Petrol Kart Sales Forecast by Country (2024-2029) & (K Units)



- Table 71. Europe Petrol Kart Revenue Forecast by Country (2024-2029) & (\$ millions)
- Table 72. Middle East & Africa Petrol Kart Sales Forecast by Country (2024-2029) & (K Units)
- Table 73. Middle East & Africa Petrol Kart Revenue Forecast by Country (2024-2029) & (\$ millions)
- Table 74. Global Petrol Kart Sales Forecast by Type (2024-2029) & (K Units)
- Table 75. Global Petrol Kart Revenue Forecast by Type (2024-2029) & (\$ Millions)
- Table 76. Global Petrol Kart Sales Forecast by Application (2024-2029) & (K Units)
- Table 77. Global Petrol Kart Revenue Forecast by Application (2024-2029) & (\$ Millions)
- Table 78. Praga Kart Basic Information, Petrol Kart Manufacturing Base, Sales Area and Its Competitors
- Table 79. Praga Kart Petrol Kart Product Portfolios and Specifications
- Table 80. Praga Kart Petrol Kart Sales (K Units), Revenue (\$ Million), Price (US\$/Unit) and Gross Margin (2018-2023)
- Table 81. Praga Kart Main Business
- Table 82. Praga Kart Latest Developments
- Table 83. RiMO Go Karts Basic Information, Petrol Kart Manufacturing Base, Sales Area and Its Competitors
- Table 84. RiMO Go Karts Petrol Kart Product Portfolios and Specifications
- Table 85. RiMO Go Karts Petrol Kart Sales (K Units), Revenue (\$ Million), Price (US\$/Unit) and Gross Margin (2018-2023)
- Table 86. RiMO Go Karts Main Business
- Table 87. RiMO Go Karts Latest Developments
- Table 88. Bizkarts Basic Information, Petrol Kart Manufacturing Base, Sales Area and Its Competitors
- Table 89. Bizkarts Petrol Kart Product Portfolios and Specifications
- Table 90. Bizkarts Petrol Kart Sales (K Units), Revenue (\$ Million), Price (US\$/Unit) and Gross Margin (2018-2023)
- Table 91. Bizkarts Main Business
- Table 92. Bizkarts Latest Developments
- Table 93. Sodikart Basic Information, Petrol Kart Manufacturing Base, Sales Area and Its Competitors
- Table 94. Sodikart Petrol Kart Product Portfolios and Specifications
- Table 95. Sodikart Petrol Kart Sales (K Units), Revenue (\$ Million), Price (US\$/Unit) and Gross Margin (2018-2023)
- Table 96. Sodikart Main Business
- Table 97. Sodikart Latest Developments
- Table 98. Speed2Max Basic Information, Petrol Kart Manufacturing Base, Sales Area



and Its Competitors

Table 99. Speed2Max Petrol Kart Product Portfolios and Specifications

Table 100. Speed2Max Petrol Kart Sales (K Units), Revenue (\$ Million), Price

(US\$/Unit) and Gross Margin (2018-2023)

Table 101. Speed2Max Main Business

Table 102. Speed2Max Latest Developments

Table 103. OTL Kart Basic Information, Petrol Kart Manufacturing Base, Sales Area and Its Competitors

Table 104. OTL Kart Petrol Kart Product Portfolios and Specifications

Table 105. OTL Kart Petrol Kart Sales (K Units), Revenue (\$ Million), Price (US\$/Unit)

and Gross Margin (2018-2023)

Table 106. OTL Kart Main Business

Table 107. OTL Kart Latest Developments

Table 108. Bowman Basic Information, Petrol Kart Manufacturing Base, Sales Area and Its Competitors

Table 109. Bowman Petrol Kart Product Portfolios and Specifications

Table 110. Bowman Petrol Kart Sales (K Units), Revenue (\$ Million), Price (US\$/Unit) and Gross Margin (2018-2023)

Table 111. Bowman Main Business

Table 112. Bowman Latest Developments

Table 113. Birel Art Basic Information, Petrol Kart Manufacturing Base, Sales Area and Its Competitors

Table 114. Birel Art Petrol Kart Product Portfolios and Specifications

Table 115. Birel Art Petrol Kart Sales (K Units), Revenue (\$ Million), Price (US\$/Unit) and Gross Margin (2018-2023)

Table 116. Birel Art Main Business

Table 117. Birel Art Latest Developments

Table 118. CRG Basic Information, Petrol Kart Manufacturing Base, Sales Area and Its Competitors

Table 119. CRG Petrol Kart Product Portfolios and Specifications

Table 120. CRG Petrol Kart Sales (K Units), Revenue (\$ Million), Price (US\$/Unit) and Gross Margin (2018-2023)

Table 121. CRG Main Business

Table 122. CRG Latest Developments

Table 123. Explorerkart Basic Information, Petrol Kart Manufacturing Base, Sales Area and Its Competitors

Table 124. Explorerkart Petrol Kart Product Portfolios and Specifications

Table 125. Explorerkart Petrol Kart Sales (K Units), Revenue (\$ Million), Price

(US\$/Unit) and Gross Margin (2018-2023)



- Table 126. Explorerkart Main Business
- Table 127. Explorerkart Latest Developments
- Table 128. Pole Position Raceway Basic Information, Petrol Kart Manufacturing Base,
- Sales Area and Its Competitors
- Table 129. Pole Position Raceway Petrol Kart Product Portfolios and Specifications
- Table 130. Pole Position Raceway Petrol Kart Sales (K Units), Revenue (\$ Million),
- Price (US\$/Unit) and Gross Margin (2018-2023)
- Table 131. Pole Position Raceway Main Business
- Table 132. Pole Position Raceway Latest Developments
- Table 133. Shenzhen Explorerkart Basic Information, Petrol Kart Manufacturing Base,
- Sales Area and Its Competitors
- Table 134. Shenzhen Explorerkart Petrol Kart Product Portfolios and Specifications
- Table 135. Shenzhen Explorerkart Petrol Kart Sales (K Units), Revenue (\$ Million),
- Price (US\$/Unit) and Gross Margin (2018-2023)
- Table 136. Shenzhen Explorerkart Main Business
- Table 137. Shenzhen Explorerkart Latest Developments
- Table 138. Kandi Technologies Basic Information, Petrol Kart Manufacturing Base,
- Sales Area and Its Competitors
- Table 139. Kandi Technologies Petrol Kart Product Portfolios and Specifications
- Table 140. Kandi Technologies Petrol Kart Sales (K Units), Revenue (\$ Million), Price
- (US\$/Unit) and Gross Margin (2018-2023)
- Table 141. Kandi Technologies Main Business
- Table 142. Kandi Technologies Latest Developments



List Of Figures

LIST OF FIGURES

- Figure 1. Picture of Petrol Kart
- Figure 2. Petrol Kart Report Years Considered
- Figure 3. Research Objectives
- Figure 4. Research Methodology
- Figure 5. Research Process and Data Source
- Figure 6. Global Petrol Kart Sales Growth Rate 2018-2029 (K Units)
- Figure 7. Global Petrol Kart Revenue Growth Rate 2018-2029 (\$ Millions)
- Figure 8. Petrol Kart Sales by Region (2018, 2022 & 2029) & (\$ Millions)
- Figure 9. Product Picture of Outdoor Petrol Kart
- Figure 10. Product Picture of Indoor Petrol Kart
- Figure 11. Global Petrol Kart Sales Market Share by Type in 2022
- Figure 12. Global Petrol Kart Revenue Market Share by Type (2018-2023)
- Figure 13. Petrol Kart Consumed in Racing
- Figure 14. Global Petrol Kart Market: Racing (2018-2023) & (K Units)
- Figure 15. Petrol Kart Consumed in Entertainment
- Figure 16. Global Petrol Kart Market: Entertainment (2018-2023) & (K Units)
- Figure 17. Global Petrol Kart Sales Market Share by Application (2022)
- Figure 18. Global Petrol Kart Revenue Market Share by Application in 2022
- Figure 19. Petrol Kart Sales Market by Company in 2022 (K Units)
- Figure 20. Global Petrol Kart Sales Market Share by Company in 2022
- Figure 21. Petrol Kart Revenue Market by Company in 2022 (\$ Million)
- Figure 22. Global Petrol Kart Revenue Market Share by Company in 2022
- Figure 23. Global Petrol Kart Sales Market Share by Geographic Region (2018-2023)
- Figure 24. Global Petrol Kart Revenue Market Share by Geographic Region in 2022
- Figure 25. Americas Petrol Kart Sales 2018-2023 (K Units)
- Figure 26. Americas Petrol Kart Revenue 2018-2023 (\$ Millions)
- Figure 27. APAC Petrol Kart Sales 2018-2023 (K Units)
- Figure 28. APAC Petrol Kart Revenue 2018-2023 (\$ Millions)
- Figure 29. Europe Petrol Kart Sales 2018-2023 (K Units)
- Figure 30. Europe Petrol Kart Revenue 2018-2023 (\$ Millions)
- Figure 31. Middle East & Africa Petrol Kart Sales 2018-2023 (K Units)
- Figure 32. Middle East & Africa Petrol Kart Revenue 2018-2023 (\$ Millions)
- Figure 33. Americas Petrol Kart Sales Market Share by Country in 2022
- Figure 34. Americas Petrol Kart Revenue Market Share by Country in 2022
- Figure 35. Americas Petrol Kart Sales Market Share by Type (2018-2023)



- Figure 36. Americas Petrol Kart Sales Market Share by Application (2018-2023)
- Figure 37. United States Petrol Kart Revenue Growth 2018-2023 (\$ Millions)
- Figure 38. Canada Petrol Kart Revenue Growth 2018-2023 (\$ Millions)
- Figure 39. Mexico Petrol Kart Revenue Growth 2018-2023 (\$ Millions)
- Figure 40. Brazil Petrol Kart Revenue Growth 2018-2023 (\$ Millions)
- Figure 41. APAC Petrol Kart Sales Market Share by Region in 2022
- Figure 42. APAC Petrol Kart Revenue Market Share by Regions in 2022
- Figure 43. APAC Petrol Kart Sales Market Share by Type (2018-2023)
- Figure 44. APAC Petrol Kart Sales Market Share by Application (2018-2023)
- Figure 45. China Petrol Kart Revenue Growth 2018-2023 (\$ Millions)
- Figure 46. Japan Petrol Kart Revenue Growth 2018-2023 (\$ Millions)
- Figure 47. South Korea Petrol Kart Revenue Growth 2018-2023 (\$ Millions)
- Figure 48. Southeast Asia Petrol Kart Revenue Growth 2018-2023 (\$ Millions)
- Figure 49. India Petrol Kart Revenue Growth 2018-2023 (\$ Millions)
- Figure 50. Australia Petrol Kart Revenue Growth 2018-2023 (\$ Millions)
- Figure 51. China Taiwan Petrol Kart Revenue Growth 2018-2023 (\$ Millions)
- Figure 52. Europe Petrol Kart Sales Market Share by Country in 2022
- Figure 53. Europe Petrol Kart Revenue Market Share by Country in 2022
- Figure 54. Europe Petrol Kart Sales Market Share by Type (2018-2023)
- Figure 55. Europe Petrol Kart Sales Market Share by Application (2018-2023)
- Figure 56. Germany Petrol Kart Revenue Growth 2018-2023 (\$ Millions)
- Figure 57. France Petrol Kart Revenue Growth 2018-2023 (\$ Millions)
- Figure 58. UK Petrol Kart Revenue Growth 2018-2023 (\$ Millions)
- Figure 59. Italy Petrol Kart Revenue Growth 2018-2023 (\$ Millions)
- Figure 60. Russia Petrol Kart Revenue Growth 2018-2023 (\$ Millions)
- Figure 61. Middle East & Africa Petrol Kart Sales Market Share by Country in 2022
- Figure 62. Middle East & Africa Petrol Kart Revenue Market Share by Country in 2022
- Figure 63. Middle East & Africa Petrol Kart Sales Market Share by Type (2018-2023)
- Figure 64. Middle East & Africa Petrol Kart Sales Market Share by Application (2018-2023)
- Figure 65. Egypt Petrol Kart Revenue Growth 2018-2023 (\$ Millions)
- Figure 66. South Africa Petrol Kart Revenue Growth 2018-2023 (\$ Millions)
- Figure 67. Israel Petrol Kart Revenue Growth 2018-2023 (\$ Millions)
- Figure 68. Turkey Petrol Kart Revenue Growth 2018-2023 (\$ Millions)
- Figure 69. GCC Country Petrol Kart Revenue Growth 2018-2023 (\$ Millions)
- Figure 70. Manufacturing Cost Structure Analysis of Petrol Kart in 2022
- Figure 71. Manufacturing Process Analysis of Petrol Kart
- Figure 72. Industry Chain Structure of Petrol Kart
- Figure 73. Channels of Distribution



- Figure 74. Global Petrol Kart Sales Market Forecast by Region (2024-2029)
- Figure 75. Global Petrol Kart Revenue Market Share Forecast by Region (2024-2029)
- Figure 76. Global Petrol Kart Sales Market Share Forecast by Type (2024-2029)
- Figure 77. Global Petrol Kart Revenue Market Share Forecast by Type (2024-2029)
- Figure 78. Global Petrol Kart Sales Market Share Forecast by Application (2024-2029)
- Figure 79. Global Petrol Kart Revenue Market Share Forecast by Application (2024-2029)



I would like to order

Product name: Global Petrol Kart Market Growth 2023-2029

Product link: https://marketpublishers.com/r/GD710FCE8D2FEN.html

Price: US\$ 3,660.00 (Single User License / Electronic Delivery)

If you want to order Corporate License or Hard Copy, please, contact our Customer

Service:

info@marketpublishers.com

Payment

To pay by Credit Card (Visa, MasterCard, American Express, PayPal), please, click button on product page https://marketpublishers.com/r/GD710FCE8D2FEN.html

To pay by Wire Transfer, please, fill in your contact details in the form below:

First name:	
Last name:	
Email:	
Company:	
Address:	
City:	
Zip code:	
Country:	
Tel:	
Fax:	
Your message:	
	**All fields are required
	Custumer signature

Please, note that by ordering from marketpublishers.com you are agreeing to our Terms & Conditions at https://marketpublishers.com/docs/terms.html

To place an order via fax simply print this form, fill in the information below and fax the completed form to +44 20 7900 3970