

Global Pet Friendly Artificial Grass Market Growth 2023-2029

https://marketpublishers.com/r/G6291208F39AEN.html

Date: November 2023

Pages: 162

Price: US\$ 3,660.00 (Single User License)

ID: G6291208F39AEN

Abstracts

The report requires updating with new data and is sent in 48 hours after order is placed.

According to our LPI (LP Information) latest study, the global Pet Friendly Artificial Grass market size was valued at US\$ million in 2022. With growing demand in downstream market, the Pet Friendly Artificial Grass is forecast to a readjusted size of US\$ million by 2029 with a CAGR of % during review period.

The research report highlights the growth potential of the global Pet Friendly Artificial Grass market. Pet Friendly Artificial Grass are expected to show stable growth in the future market. However, product differentiation, reducing costs, and supply chain optimization remain crucial for the widespread adoption of Pet Friendly Artificial Grass. Market players need to invest in research and development, forge strategic partnerships, and align their offerings with evolving consumer preferences to capitalize on the immense opportunities presented by the Pet Friendly Artificial Grass market.

Pet Friendly Artificial Grass is a specially designed artificial lawn whose main feature is that it is pet-friendly. Generally, pet-friendly artificial turf is made of special materials and technologies, with the advantages of UV and abrasion resistance, easy to clean, antibacterial and anti-odor, soft and comfortable, to provide pets with a better experience and protection.

Key Features:

The report on Pet Friendly Artificial Grass market reflects various aspects and provide valuable insights into the industry.



Market Size and Growth: The research report provide an overview of the current size and growth of the Pet Friendly Artificial Grass market. It may include historical data, market segmentation by Type (e.g., PP, PE), and regional breakdowns.

Market Drivers and Challenges: The report can identify and analyse the factors driving the growth of the Pet Friendly Artificial Grass market, such as government regulations, environmental concerns, technological advancements, and changing consumer preferences. It can also highlight the challenges faced by the industry, including infrastructure limitations, range anxiety, and high upfront costs.

Competitive Landscape: The research report provides analysis of the competitive landscape within the Pet Friendly Artificial Grass market. It includes profiles of key players, their market share, strategies, and product offerings. The report can also highlight emerging players and their potential impact on the market.

Technological Developments: The research report can delve into the latest technological developments in the Pet Friendly Artificial Grass industry. This include advancements in Pet Friendly Artificial Grass technology, Pet Friendly Artificial Grass new entrants, Pet Friendly Artificial Grass new investment, and other innovations that are shaping the future of Pet Friendly Artificial Grass.

Downstream Procumbent Preference: The report can shed light on customer procumbent behaviour and adoption trends in the Pet Friendly Artificial Grass market. It includes factors influencing customer 'purchasing decisions, preferences for Pet Friendly Artificial Grass product.

Government Policies and Incentives: The research report analyse the impact of government policies and incentives on the Pet Friendly Artificial Grass market. This may include an assessment of regulatory frameworks, subsidies, tax incentives, and other measures aimed at promoting Pet Friendly Artificial Grass market. The report also evaluates the effectiveness of these policies in driving market growth.

Environmental Impact and Sustainability: The research report assess the environmental impact and sustainability aspects of the Pet Friendly Artificial Grass market.

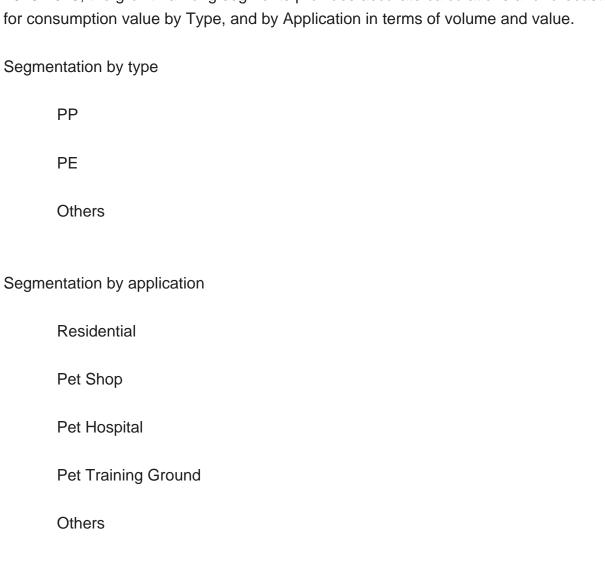
Market Forecasts and Future Outlook: Based on the analysis conducted, the research report provide market forecasts and outlook for the Pet Friendly Artificial Grass industry. This includes projections of market size, growth rates, regional trends, and predictions on technological advancements and policy developments.



Recommendations and Opportunities: The report conclude with recommendations for industry stakeholders, policymakers, and investors. It highlights potential opportunities for market players to capitalize on emerging trends, overcome challenges, and contribute to the growth and development of the Pet Friendly Artificial Grass market.

Market Segmentation:

Pet Friendly Artificial Grass market is split by Type and by Application. For the period 2018-2029, the growth among segments provides accurate calculations and forecasts for consumption value by Type, and by Application in terms of volume and value.



This report also splits the market by region:

Americas

United States



	Canada	
	Mexico	
	Brazil	
APAC		
	China	
	Japan	
	Korea	
	Southeast Asia	
	India	
	Australia	
Europe		
	Germany	
	France	
	UK	
	Italy	
	Russia	
Middle	East & Africa	
	Egypt	

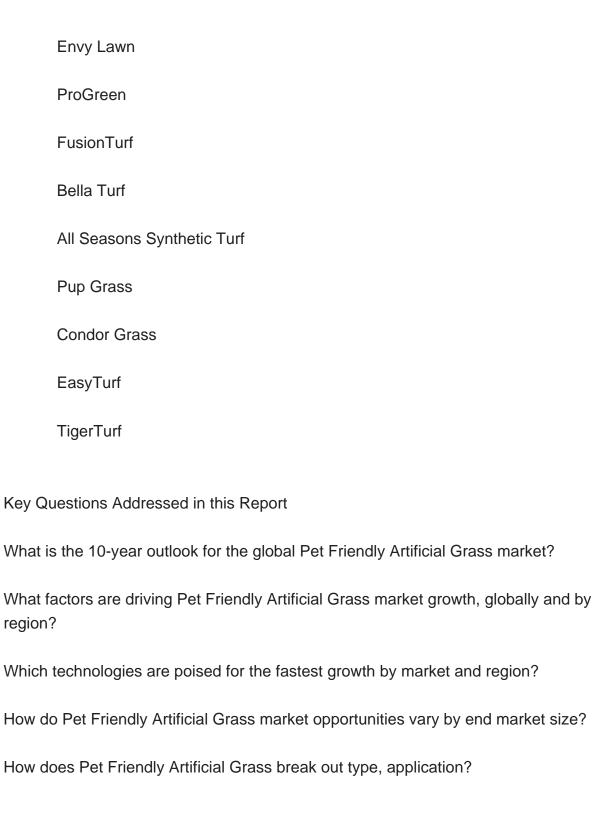
South Africa



Israel

Turkey
GCC Countries
The below companies that are profiled have been selected based on inputs gathered from primary experts and analyzing the company's coverage, product portfolio, its market penetration.
Field Turf
ForeverLawn
SYNLawn
Easigrass
Namgrass
LazyLawn
DFW Turf Solutions
AGL Grass
Florida Turf
XGrass
Ideal Turf
Waterloo Turf
SGW
Astroturf







Contents

The report requires updating with new data and is sent in 48 hours after order is placed.

According to our LPI (LP Information) latest study, the global Pet Friendly Artificial Grass market size was valued at US\$ million in 2022. With growing demand in downstream market, the Pet Friendly Artificial Grass is forecast to a readjusted size of US\$ million by 2029 with a CAGR of % during review period.

The research report highlights the growth potential of the global Pet Friendly Artificial Grass market. Pet Friendly Artificial Grass are expected to show stable growth in the future market. However, product differentiation, reducing costs, and supply chain optimization remain crucial for the widespread adoption of Pet Friendly Artificial Grass. Market players need to invest in research and development, forge strategic partnerships, and align their offerings with evolving consumer preferences to capitalize on the immense opportunities presented by the Pet Friendly Artificial Grass market.

Pet Friendly Artificial Grass is a specially designed artificial lawn whose main feature is that it is pet-friendly. Generally, pet-friendly artificial turf is made of special materials and technologies, with the advantages of UV and abrasion resistance, easy to clean, antibacterial and anti-odor, soft and comfortable, to provide pets with a better experience and protection.

Key Features:

The report on Pet Friendly Artificial Grass market reflects various aspects and provide valuable insights into the industry.

Market Size and Growth: The research report provide an overview of the current size and growth of the Pet Friendly Artificial Grass market. It may include historical data, market segmentation by Type (e.g., PP, PE), and regional breakdowns.

Market Drivers and Challenges: The report can identify and analyse the factors driving the growth of the Pet Friendly Artificial Grass market, such as government regulations, environmental concerns, technological advancements, and changing consumer preferences. It can also highlight the challenges faced by the industry, including infrastructure limitations, range anxiety, and high upfront costs.



Competitive Landscape: The research report provides analysis of the competitive landscape within the Pet Friendly Artificial Grass market. It includes profiles of key players, their market share, strategies, and product offerings. The report can also highlight emerging players and their potential impact on the market.

Technological Developments: The research report can delve into the latest technological developments in the Pet Friendly Artificial Grass industry. This include advancements in Pet Friendly Artificial Grass technology, Pet Friendly Artificial Grass new entrants, Pet Friendly Artificial Grass new investment, and other innovations that are shaping the future of Pet Friendly Artificial Grass.

Downstream Procumbent Preference: The report can shed light on customer procumbent behaviour and adoption trends in the Pet Friendly Artificial Grass market. It includes factors influencing customer 'purchasing decisions, preferences for Pet Friendly Artificial Grass product.

Government Policies and Incentives: The research report analyse the impact of government policies and incentives on the Pet Friendly Artificial Grass market. This may include an assessment of regulatory frameworks, subsidies, tax incentives, and other measures aimed at promoting Pet Friendly Artificial Grass market. The report also evaluates the effectiveness of these policies in driving market growth.

Environmental Impact and Sustainability: The research report assess the environmental impact and sustainability aspects of the Pet Friendly Artificial Grass market.

Market Forecasts and Future Outlook: Based on the analysis conducted, the research report provide market forecasts and outlook for the Pet Friendly Artificial Grass industry. This includes projections of market size, growth rates, regional trends, and predictions on technological advancements and policy developments.

Recommendations and Opportunities: The report conclude with recommendations for industry stakeholders, policymakers, and investors. It highlights potential opportunities for market players to capitalize on emerging trends, overcome challenges, and contribute to the growth and development of the Pet Friendly Artificial Grass market.

Market Segmentation:

Pet Friendly Artificial Grass market is split by Type and by Application. For the period 2018-2029, the growth among segments provides accurate calculations and forecasts

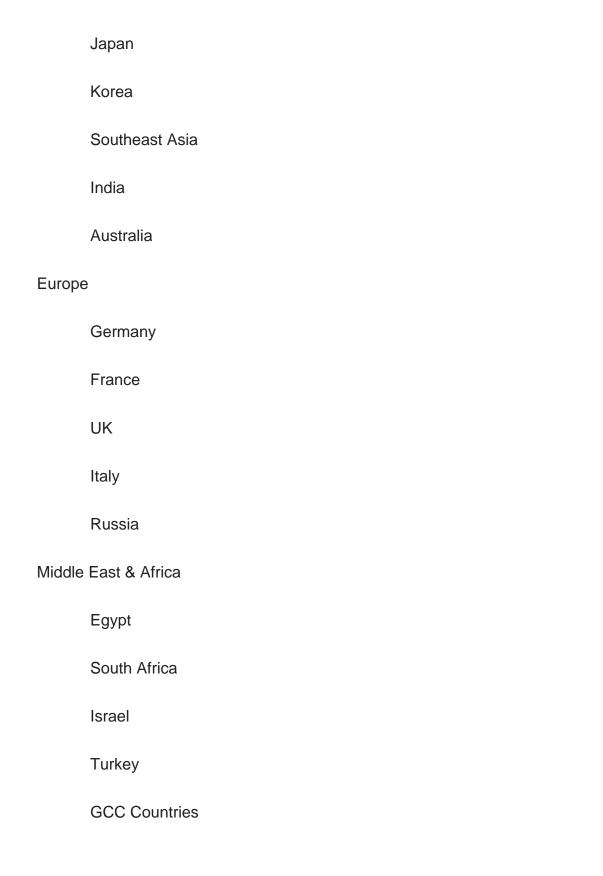


for consumption value by Type, and by Application in terms of volume and value.

Segmentation	by type
PP	
PE	
Others	3
Segmentation	by application
Reside	ential
Pet Sh	пор
Pet Ho	ospital
Pet Tr	aining Ground
Others	S
This report als	so splits the market by region:
Ameri	cas
	United States
	Canada
	Mexico
	Brazil
APAC	

China





The below companies that are profiled have been selected based on inputs gathered from primary experts and analyzing the company's coverage, product portfolio, its market penetration.



Field Turf	
ForeverLawn	
SYNLawn	
Easigrass	
Namgrass	
LazyLawn	
DFW Turf Solutions	
AGL Grass	
Florida Turf	
XGrass	
Ideal Turf	
Waterloo Turf	
SGW	
Astroturf	
Envy Lawn	
ProGreen	
FusionTurf	
Bella Turf	
All Seasons Synthetic Turf	
Pup Grass	



Condor Grass

EasyTurf
TigerTurf
Key Questions Addressed in this Report
What is the 10-year outlook for the global Pet Friendly Artificial Grass market?
What factors are driving Pet Friendly Artificial Grass market growth, globally and b region?
Which technologies are poised for the fastest growth by market and region?
How do Pet Friendly Artificial Grass market opportunities vary by end market size?
How does Pet Friendly Artificial Grass break out type, application?



List Of Tables

LIST OF TABLES

- Table 1. Pet Friendly Artificial Grass Annual Sales CAGR by Geographic Region (2018, 2022 & 2029) & (\$ millions)
- Table 2. Pet Friendly Artificial Grass Annual Sales CAGR by Country/Region (2018, 2022 & 2029) & (\$ millions)
- Table 3. Major Players of PP
- Table 4. Major Players of PE
- Table 5. Major Players of Others
- Table 6. Global Pet Friendly Artificial Grass Sales by Type (2018-2023) & (Sqm)
- Table 7. Global Pet Friendly Artificial Grass Sales Market Share by Type (2018-2023)
- Table 8. Global Pet Friendly Artificial Grass Revenue by Type (2018-2023) & (\$ million)
- Table 9. Global Pet Friendly Artificial Grass Revenue Market Share by Type (2018-2023)
- Table 10. Global Pet Friendly Artificial Grass Sale Price by Type (2018-2023) & (US\$/Sqm)
- Table 11. Global Pet Friendly Artificial Grass Sales by Application (2018-2023) & (Sqm)
- Table 12. Global Pet Friendly Artificial Grass Sales Market Share by Application (2018-2023)
- Table 13. Global Pet Friendly Artificial Grass Revenue by Application (2018-2023)
- Table 14. Global Pet Friendly Artificial Grass Revenue Market Share by Application (2018-2023)
- Table 15. Global Pet Friendly Artificial Grass Sale Price by Application (2018-2023) & (US\$/Sqm)
- Table 16. Global Pet Friendly Artificial Grass Sales by Company (2018-2023) & (Sqm)
- Table 17. Global Pet Friendly Artificial Grass Sales Market Share by Company (2018-2023)
- Table 18. Global Pet Friendly Artificial Grass Revenue by Company (2018-2023) (\$ Millions)
- Table 19. Global Pet Friendly Artificial Grass Revenue Market Share by Company (2018-2023)
- Table 20. Global Pet Friendly Artificial Grass Sale Price by Company (2018-2023) & (US\$/Sqm)
- Table 21. Key Manufacturers Pet Friendly Artificial Grass Producing Area Distribution and Sales Area
- Table 22. Players Pet Friendly Artificial Grass Products Offered
- Table 23. Pet Friendly Artificial Grass Concentration Ratio (CR3, CR5 and CR10) &



(2018-2023)

Table 24. New Products and Potential Entrants

Table 25. Mergers & Acquisitions, Expansion

Table 26. Global Pet Friendly Artificial Grass Sales by Geographic Region (2018-2023) & (Sqm)

Table 27. Global Pet Friendly Artificial Grass Sales Market Share Geographic Region (2018-2023)

Table 28. Global Pet Friendly Artificial Grass Revenue by Geographic Region (2018-2023) & (\$ millions)

Table 29. Global Pet Friendly Artificial Grass Revenue Market Share by Geographic Region (2018-2023)

Table 30. Global Pet Friendly Artificial Grass Sales by Country/Region (2018-2023) & (Sqm)

Table 31. Global Pet Friendly Artificial Grass Sales Market Share by Country/Region (2018-2023)

Table 32. Global Pet Friendly Artificial Grass Revenue by Country/Region (2018-2023) & (\$ millions)

Table 33. Global Pet Friendly Artificial Grass Revenue Market Share by Country/Region (2018-2023)

Table 34. Americas Pet Friendly Artificial Grass Sales by Country (2018-2023) & (Sqm)

Table 35. Americas Pet Friendly Artificial Grass Sales Market Share by Country (2018-2023)

Table 36. Americas Pet Friendly Artificial Grass Revenue by Country (2018-2023) & (\$ Millions)

Table 37. Americas Pet Friendly Artificial Grass Revenue Market Share by Country (2018-2023)

Table 38. Americas Pet Friendly Artificial Grass Sales by Type (2018-2023) & (Sqm)

Table 39. Americas Pet Friendly Artificial Grass Sales by Application (2018-2023) & (Sqm)

Table 40. APAC Pet Friendly Artificial Grass Sales by Region (2018-2023) & (Sqm)

Table 41. APAC Pet Friendly Artificial Grass Sales Market Share by Region (2018-2023)

Table 42. APAC Pet Friendly Artificial Grass Revenue by Region (2018-2023) & (\$ Millions)

Table 43. APAC Pet Friendly Artificial Grass Revenue Market Share by Region (2018-2023)

Table 44. APAC Pet Friendly Artificial Grass Sales by Type (2018-2023) & (Sqm)

Table 45. APAC Pet Friendly Artificial Grass Sales by Application (2018-2023) & (Sqm)

Table 46. Europe Pet Friendly Artificial Grass Sales by Country (2018-2023) & (Sqm)



- Table 47. Europe Pet Friendly Artificial Grass Sales Market Share by Country (2018-2023)
- Table 48. Europe Pet Friendly Artificial Grass Revenue by Country (2018-2023) & (\$ Millions)
- Table 49. Europe Pet Friendly Artificial Grass Revenue Market Share by Country (2018-2023)
- Table 50. Europe Pet Friendly Artificial Grass Sales by Type (2018-2023) & (Sqm)
- Table 51. Europe Pet Friendly Artificial Grass Sales by Application (2018-2023) & (Sqm)
- Table 52. Middle East & Africa Pet Friendly Artificial Grass Sales by Country (2018-2023) & (Sqm)
- Table 53. Middle East & Africa Pet Friendly Artificial Grass Sales Market Share by Country (2018-2023)
- Table 54. Middle East & Africa Pet Friendly Artificial Grass Revenue by Country (2018-2023) & (\$ Millions)
- Table 55. Middle East & Africa Pet Friendly Artificial Grass Revenue Market Share by Country (2018-2023)
- Table 56. Middle East & Africa Pet Friendly Artificial Grass Sales by Type (2018-2023) & (Sqm)
- Table 57. Middle East & Africa Pet Friendly Artificial Grass Sales by Application (2018-2023) & (Sqm)
- Table 58. Key Market Drivers & Growth Opportunities of Pet Friendly Artificial Grass
- Table 59. Key Market Challenges & Risks of Pet Friendly Artificial Grass
- Table 60. Key Industry Trends of Pet Friendly Artificial Grass
- Table 61. Pet Friendly Artificial Grass Raw Material
- Table 62. Key Suppliers of Raw Materials
- Table 63. Pet Friendly Artificial Grass Distributors List
- Table 64. Pet Friendly Artificial Grass Customer List
- Table 65. Global Pet Friendly Artificial Grass Sales Forecast by Region (2024-2029) & (Sgm)
- Table 66. Global Pet Friendly Artificial Grass Revenue Forecast by Region (2024-2029) & (\$ millions)
- Table 67. Americas Pet Friendly Artificial Grass Sales Forecast by Country (2024-2029) & (Sqm)
- Table 68. Americas Pet Friendly Artificial Grass Revenue Forecast by Country (2024-2029) & (\$ millions)
- Table 69. APAC Pet Friendly Artificial Grass Sales Forecast by Region (2024-2029) & (Sqm)
- Table 70. APAC Pet Friendly Artificial Grass Revenue Forecast by Region (2024-2029) & (\$ millions)



Table 71. Europe Pet Friendly Artificial Grass Sales Forecast by Country (2024-2029) & (Sqm)

Table 72. Europe Pet Friendly Artificial Grass Revenue Forecast by Country (2024-2029) & (\$ millions)

Table 73. Middle East & Africa Pet Friendly Artificial Grass Sales Forecast by Country (2024-2029) & (Sqm)

Table 74. Middle East & Africa Pet Friendly Artificial Grass Revenue Forecast by Country (2024-2029) & (\$ millions)

Table 75. Global Pet Friendly Artificial Grass Sales Forecast by Type (2024-2029) & (Sqm)

Table 76. Global Pet Friendly Artificial Grass Revenue Forecast by Type (2024-2029) & (\$ Millions)

Table 77. Global Pet Friendly Artificial Grass Sales Forecast by Application (2024-2029) & (Sqm)

Table 78. Global Pet Friendly Artificial Grass Revenue Forecast by Application (2024-2029) & (\$ Millions)

Table 79. Field Turf Basic Information, Pet Friendly Artificial Grass Manufacturing Base, Sales Area and Its Competitors

Table 80. Field Turf Pet Friendly Artificial Grass Product Portfolios and Specifications

Table 81. Field Turf Pet Friendly Artificial Grass Sales (Sqm), Revenue (\$ Million), Price (US\$/Sqm) and Gross Margin (2018-2023)

Table 82. Field Turf Main Business

Table 83. Field Turf Latest Developments

Table 84. ForeverLawn Basic Information, Pet Friendly Artificial Grass Manufacturing

Base, Sales Area and Its Competitors

Table 85. ForeverLawn Pet Friendly Artificial Grass Product Portfolios and Specifications

Table 86. ForeverLawn Pet Friendly Artificial Grass Sales (Sqm), Revenue (\$ Million),

Price (US\$/Sqm) and Gross Margin (2018-2023)

Table 87. ForeverLawn Main Business

Table 88. ForeverLawn Latest Developments

Table 89. SYNLawn Basic Information, Pet Friendly Artificial Grass Manufacturing Base,

Sales Area and Its Competitors

Table 90. SYNLawn Pet Friendly Artificial Grass Product Portfolios and Specifications

Table 91. SYNLawn Pet Friendly Artificial Grass Sales (Sqm), Revenue (\$ Million),

Price (US\$/Sqm) and Gross Margin (2018-2023)

Table 92. SYNLawn Main Business

Table 93. SYNLawn Latest Developments

Table 94. Easigrass Basic Information, Pet Friendly Artificial Grass Manufacturing Base,



Sales Area and Its Competitors

Table 95. Easigrass Pet Friendly Artificial Grass Product Portfolios and Specifications

Table 96. Easigrass Pet Friendly Artificial Grass Sales (Sqm), Revenue (\$ Million), Price (US\$/Sqm) and Gross Margin (2018-2023)

Table 97. Easigrass Main Business

Table 98. Easigrass Latest Developments

Table 99. Namgrass Basic Information, Pet Friendly Artificial Grass Manufacturing

Base, Sales Area and Its Competitors

Table 100. Namgrass Pet Friendly Artificial Grass Product Portfolios and Specifications

Table 101. Namgrass Pet Friendly Artificial Grass Sales (Sqm), Revenue (\$ Million),

Price (US\$/Sqm) and Gross Margin (2018-2023)

Table 102. Namgrass Main Business

Table 103. Namgrass Latest Developments

Table 104. LazyLawn Basic Information, Pet Friendly Artificial Grass Manufacturing

Base, Sales Area and Its Competitors

Table 105. LazyLawn Pet Friendly Artificial Grass Product Portfolios and Specifications

Table 106. LazyLawn Pet Friendly Artificial Grass Sales (Sqm), Revenue (\$ Million),

Price (US\$/Sgm) and Gross Margin (2018-2023)

Table 107. LazyLawn Main Business

Table 108. LazyLawn Latest Developments

Table 109. DFW Turf Solutions Basic Information, Pet Friendly Artificial Grass

Manufacturing Base, Sales Area and Its Competitors

Table 110. DFW Turf Solutions Pet Friendly Artificial Grass Product Portfolios and Specifications

Table 111. DFW Turf Solutions Pet Friendly Artificial Grass Sales (Sqm), Revenue (\$

Million), Price (US\$/Sqm) and Gross Margin (2018-2023)

Table 112. DFW Turf Solutions Main Business

Table 113. DFW Turf Solutions Latest Developments

Table 114. AGL Grass Basic Information, Pet Friendly Artificial Grass Manufacturing

Base, Sales Area and Its Competitors

Table 115. AGL Grass Pet Friendly Artificial Grass Product Portfolios and Specifications

Table 116. AGL Grass Pet Friendly Artificial Grass Sales (Sqm), Revenue (\$ Million),

Price (US\$/Sqm) and Gross Margin (2018-2023)

Table 117. AGL Grass Main Business

Table 118. AGL Grass Latest Developments

Table 119. Florida Turf Basic Information, Pet Friendly Artificial Grass Manufacturing

Base, Sales Area and Its Competitors

Table 120. Florida Turf Pet Friendly Artificial Grass Product Portfolios and

Specifications



Table 121. Florida Turf Pet Friendly Artificial Grass Sales (Sqm), Revenue (\$ Million),

Price (US\$/Sqm) and Gross Margin (2018-2023)

Table 122. Florida Turf Main Business

Table 123. Florida Turf Latest Developments

Table 124. XGrass Basic Information, Pet Friendly Artificial Grass Manufacturing Base,

Sales Area and Its Competitors

Table 125. XGrass Pet Friendly Artificial Grass Product Portfolios and Specifications

Table 126. XGrass Pet Friendly Artificial Grass Sales (Sqm), Revenue (\$ Million), Price

(US\$/Sqm) and Gross Margin (2018-2023)

Table 127. XGrass Main Business

Table 128. XGrass Latest Developments

Table 129. Ideal Turf Basic Information, Pet Friendly Artificial Grass Manufacturing

Base, Sales Area and Its Competitors

Table 130. Ideal Turf Pet Friendly Artificial Grass Product Portfolios and Specifications

Table 131. Ideal Turf Pet Friendly Artificial Grass Sales (Sqm), Revenue (\$ Million),

Price (US\$/Sqm) and Gross Margin (2018-2023)

Table 132. Ideal Turf Main Business

Table 133. Ideal Turf Latest Developments

Table 134. Waterloo Turf Basic Information, Pet Friendly Artificial Grass Manufacturing

Base, Sales Area and Its Competitors

Table 135. Waterloo Turf Pet Friendly Artificial Grass Product Portfolios and

Specifications

Table 136. Waterloo Turf Pet Friendly Artificial Grass Sales (Sqm), Revenue (\$ Million),

Price (US\$/Sqm) and Gross Margin (2018-2023)

Table 137. Waterloo Turf Main Business

Table 138. Waterloo Turf Latest Developments

Table 139. SGW Basic Information, Pet Friendly Artificial Grass Manufacturing Base,

Sales Area and Its Competitors

Table 140. SGW Pet Friendly Artificial Grass Product Portfolios and Specifications

Table 141. SGW Pet Friendly Artificial Grass Sales (Sqm), Revenue (\$ Million), Price

(US\$/Sqm) and Gross Margin (2018-2023)

Table 142. SGW Main Business

Table 143. SGW Latest Developments

Table 144. Astroturf Basic Information, Pet Friendly Artificial Grass Manufacturing Base,

Sales Area and Its Competitors

Table 145. Astroturf Pet Friendly Artificial Grass Product Portfolios and Specifications

Table 146. Astroturf Pet Friendly Artificial Grass Sales (Sqm), Revenue (\$ Million), Price

(US\$/Sqm) and Gross Margin (2018-2023)

Table 147. Astroturf Main Business



Table 148. Astroturf Latest Developments

Table 149. Envy Lawn Basic Information, Pet Friendly Artificial Grass Manufacturing

Base, Sales Area and Its Competitors

Table 150. Envy Lawn Pet Friendly Artificial Grass Product Portfolios and Specifications

Table 151. Envy Lawn Pet Friendly Artificial Grass Sales (Sqm), Revenue (\$ Million),

Price (US\$/Sqm) and Gross Margin (2018-2023)

Table 152. Envy Lawn Main Business

Table 153. Envy Lawn Latest Developments

Table 154. ProGreen Basic Information, Pet Friendly Artificial Grass Manufacturing

Base, Sales Area and Its Competitors

Table 155. ProGreen Pet Friendly Artificial Grass Product Portfolios and Specifications

Table 156. ProGreen Pet Friendly Artificial Grass Sales (Sqm), Revenue (\$ Million),

Price (US\$/Sqm) and Gross Margin (2018-2023)

Table 157. ProGreen Main Business

Table 158. ProGreen Latest Developments

Table 159. FusionTurf Basic Information, Pet Friendly Artificial Grass Manufacturing

Base, Sales Area and Its Competitors

Table 160. FusionTurf Pet Friendly Artificial Grass Product Portfolios and Specifications

Table 161. FusionTurf Pet Friendly Artificial Grass Sales (Sqm), Revenue (\$ Million),

Price (US\$/Sqm) and Gross Margin (2018-2023)

Table 162. FusionTurf Main Business

Table 163. FusionTurf Latest Developments

Table 164. Bella Turf Basic Information, Pet Friendly Artificial Grass Manufacturing

Base, Sales Area and Its Competitors

Table 165. Bella Turf Pet Friendly Artificial Grass Product Portfolios and Specifications

Table 166. Bella Turf Pet Friendly Artificial Grass Sales (Sqm), Revenue (\$ Million),

Price (US\$/Sqm) and Gross Margin (2018-2023)

Table 167. Bella Turf Main Business

Table 168. Bella Turf Latest Developments

Table 169. All Seasons Synthetic Turf Basic Information, Pet Friendly Artificial Grass

Manufacturing Base, Sales Area and Its Competitors

Table 170. All Seasons Synthetic Turf Pet Friendly Artificial Grass Product Portfolios

and Specifications

Table 171. All Seasons Synthetic Turf Pet Friendly Artificial Grass Sales (Sqm),

Revenue (\$ Million), Price (US\$/Sqm) and Gross Margin (2018-2023)

Table 172. All Seasons Synthetic Turf Main Business

Table 173. All Seasons Synthetic Turf Latest Developments

Table 174. Pup Grass Basic Information, Pet Friendly Artificial Grass Manufacturing

Base, Sales Area and Its Competitors



Table 175. Pup Grass Pet Friendly Artificial Grass Product Portfolios and Specifications

Table 176. Pup Grass Pet Friendly Artificial Grass Sales (Sqm), Revenue (\$ Million),

Price (US\$/Sqm) and Gross Margin (2018-2023)

Table 177. Pup Grass Main Business

Table 178. Pup Grass Latest Developments

Table 179. Condor Grass Basic Information, Pet Friendly Artificial Grass Manufacturing

Base, Sales Area and Its Competitors

Table 180. Condor Grass Pet Friendly Artificial Grass Product Portfolios and

Specifications

Table 181. Condor Grass Pet Friendly Artificial Grass Sales (Sqm), Revenue (\$ Million),

Price (US\$/Sqm) and Gross Margin (2018-2023)

Table 182. Condor Grass Main Business

Table 183. Condor Grass Latest Developments

Table 184. EasyTurf Basic Information, Pet Friendly Artificial Grass Manufacturing

Base, Sales Area and Its Competitors

Table 185. EasyTurf Pet Friendly Artificial Grass Product Portfolios and Specifications

Table 186. EasyTurf Pet Friendly Artificial Grass Sales (Sgm), Revenue (\$ Million),

Price (US\$/Sqm) and Gross Margin (2018-2023)

Table 187. EasyTurf Main Business

Table 188. EasyTurf Latest Developments

Table 189. TigerTurf Basic Information, Pet Friendly Artificial Grass Manufacturing

Base, Sales Area and Its Competitors

Table 190. TigerTurf Pet Friendly Artificial Grass Product Portfolios and Specifications

Table 191. TigerTurf Pet Friendly Artificial Grass Sales (Sqm), Revenue (\$ Million),

Price (US\$/Sqm) and Gross Margin (2018-2023)

Table 192. TigerTurf Main Business

Table 193. TigerTurf Latest Developments



List Of Figures

LIST OF FIGURES

- Figure 1. Picture of Pet Friendly Artificial Grass
- Figure 2. Pet Friendly Artificial Grass Report Years Considered
- Figure 3. Research Objectives
- Figure 4. Research Methodology
- Figure 5. Research Process and Data Source
- Figure 6. Global Pet Friendly Artificial Grass Sales Growth Rate 2018-2029 (Sqm)
- Figure 7. Global Pet Friendly Artificial Grass Revenue Growth Rate 2018-2029 (\$
- Millions)
- Figure 8. Pet Friendly Artificial Grass Sales by Region (2018, 2022 & 2029) & (\$ Millians)
- Figure 9. Product Picture of PP
- Figure 10. Product Picture of PE
- Figure 11. Product Picture of Others
- Figure 12. Global Pet Friendly Artificial Grass Sales Market Share by Type in 2022
- Figure 13. Global Pet Friendly Artificial Grass Revenue Market Share by Type (2018-2023)
- Figure 14. Pet Friendly Artificial Grass Consumed in Residential
- Figure 15. Global Pet Friendly Artificial Grass Market: Residential (2018-2023) & (Sqm)
- Figure 16. Pet Friendly Artificial Grass Consumed in Pet Shop
- Figure 17. Global Pet Friendly Artificial Grass Market: Pet Shop (2018-2023) & (Sqm)
- Figure 18. Pet Friendly Artificial Grass Consumed in Pet Hospital
- Figure 19. Global Pet Friendly Artificial Grass Market: Pet Hospital (2018-2023) & (Sqm)
- Figure 20. Pet Friendly Artificial Grass Consumed in Pet Training Ground
- Figure 21. Global Pet Friendly Artificial Grass Market: Pet Training Ground (2018-2023) & (Sqm)
- Figure 22. Pet Friendly Artificial Grass Consumed in Others
- Figure 23. Global Pet Friendly Artificial Grass Market: Others (2018-2023) & (Sqm)
- Figure 24. Global Pet Friendly Artificial Grass Sales Market Share by Application (2022)
- Figure 25. Global Pet Friendly Artificial Grass Revenue Market Share by Application in 2022
- Figure 26. Pet Friendly Artificial Grass Sales Market by Company in 2022 (Sqm)
- Figure 27. Global Pet Friendly Artificial Grass Sales Market Share by Company in 2022
- Figure 28. Pet Friendly Artificial Grass Revenue Market by Company in 2022 (\$ Million)
- Figure 29. Global Pet Friendly Artificial Grass Revenue Market Share by Company in 2022



- Figure 30. Global Pet Friendly Artificial Grass Sales Market Share by Geographic Region (2018-2023)
- Figure 31. Global Pet Friendly Artificial Grass Revenue Market Share by Geographic Region in 2022
- Figure 32. Americas Pet Friendly Artificial Grass Sales 2018-2023 (Sqm)
- Figure 33. Americas Pet Friendly Artificial Grass Revenue 2018-2023 (\$ Millions)
- Figure 34. APAC Pet Friendly Artificial Grass Sales 2018-2023 (Sqm)
- Figure 35. APAC Pet Friendly Artificial Grass Revenue 2018-2023 (\$ Millions)
- Figure 36. Europe Pet Friendly Artificial Grass Sales 2018-2023 (Sqm)
- Figure 37. Europe Pet Friendly Artificial Grass Revenue 2018-2023 (\$ Millions)
- Figure 38. Middle East & Africa Pet Friendly Artificial Grass Sales 2018-2023 (Sqm)
- Figure 39. Middle East & Africa Pet Friendly Artificial Grass Revenue 2018-2023 (\$ Millions)
- Figure 40. Americas Pet Friendly Artificial Grass Sales Market Share by Country in 2022
- Figure 41. Americas Pet Friendly Artificial Grass Revenue Market Share by Country in 2022
- Figure 42. Americas Pet Friendly Artificial Grass Sales Market Share by Type (2018-2023)
- Figure 43. Americas Pet Friendly Artificial Grass Sales Market Share by Application (2018-2023)
- Figure 44. United States Pet Friendly Artificial Grass Revenue Growth 2018-2023 (\$ Millions)
- Figure 45. Canada Pet Friendly Artificial Grass Revenue Growth 2018-2023 (\$ Millions)
- Figure 46. Mexico Pet Friendly Artificial Grass Revenue Growth 2018-2023 (\$ Millions)
- Figure 47. Brazil Pet Friendly Artificial Grass Revenue Growth 2018-2023 (\$ Millions)
- Figure 48. APAC Pet Friendly Artificial Grass Sales Market Share by Region in 2022
- Figure 49. APAC Pet Friendly Artificial Grass Revenue Market Share by Regions in 2022
- Figure 50. APAC Pet Friendly Artificial Grass Sales Market Share by Type (2018-2023)
- Figure 51. APAC Pet Friendly Artificial Grass Sales Market Share by Application (2018-2023)
- Figure 52. China Pet Friendly Artificial Grass Revenue Growth 2018-2023 (\$ Millions)
- Figure 53. Japan Pet Friendly Artificial Grass Revenue Growth 2018-2023 (\$ Millions)
- Figure 54. South Korea Pet Friendly Artificial Grass Revenue Growth 2018-2023 (\$ Millions)
- Figure 55. Southeast Asia Pet Friendly Artificial Grass Revenue Growth 2018-2023 (\$ Millions)
- Figure 56. India Pet Friendly Artificial Grass Revenue Growth 2018-2023 (\$ Millions)



- Figure 57. Australia Pet Friendly Artificial Grass Revenue Growth 2018-2023 (\$ Millions)
- Figure 58. China Taiwan Pet Friendly Artificial Grass Revenue Growth 2018-2023 (\$ Millions)
- Figure 59. Europe Pet Friendly Artificial Grass Sales Market Share by Country in 2022
- Figure 60. Europe Pet Friendly Artificial Grass Revenue Market Share by Country in 2022
- Figure 61. Europe Pet Friendly Artificial Grass Sales Market Share by Type (2018-2023)
- Figure 62. Europe Pet Friendly Artificial Grass Sales Market Share by Application (2018-2023)
- Figure 63. Germany Pet Friendly Artificial Grass Revenue Growth 2018-2023 (\$ Millions)
- Figure 64. France Pet Friendly Artificial Grass Revenue Growth 2018-2023 (\$ Millions)
- Figure 65. UK Pet Friendly Artificial Grass Revenue Growth 2018-2023 (\$ Millions)
- Figure 66. Italy Pet Friendly Artificial Grass Revenue Growth 2018-2023 (\$ Millions)
- Figure 67. Russia Pet Friendly Artificial Grass Revenue Growth 2018-2023 (\$ Millions)
- Figure 68. Middle East & Africa Pet Friendly Artificial Grass Sales Market Share by Country in 2022
- Figure 69. Middle East & Africa Pet Friendly Artificial Grass Revenue Market Share by Country in 2022
- Figure 70. Middle East & Africa Pet Friendly Artificial Grass Sales Market Share by Type (2018-2023)
- Figure 71. Middle East & Africa Pet Friendly Artificial Grass Sales Market Share by Application (2018-2023)
- Figure 72. Egypt Pet Friendly Artificial Grass Revenue Growth 2018-2023 (\$ Millions)
- Figure 73. South Africa Pet Friendly Artificial Grass Revenue Growth 2018-2023 (\$ Millions)
- Figure 74. Israel Pet Friendly Artificial Grass Revenue Growth 2018-2023 (\$ Millions)
- Figure 75. Turkey Pet Friendly Artificial Grass Revenue Growth 2018-2023 (\$ Millions)
- Figure 76. GCC Country Pet Friendly Artificial Grass Revenue Growth 2018-2023 (\$ Millions)
- Figure 77. Manufacturing Cost Structure Analysis of Pet Friendly Artificial Grass in 2022
- Figure 78. Manufacturing Process Analysis of Pet Friendly Artificial Grass
- Figure 79. Industry Chain Structure of Pet Friendly Artificial Grass
- Figure 80. Channels of Distribution
- Figure 81. Global Pet Friendly Artificial Grass Sales Market Forecast by Region (2024-2029)
- Figure 82. Global Pet Friendly Artificial Grass Revenue Market Share Forecast by Region (2024-2029)
- Figure 83. Global Pet Friendly Artificial Grass Sales Market Share Forecast by Type



(2024-2029)

Figure 84. Global Pet Friendly Artificial Grass Revenue Market Share Forecast by Type (2024-2029)

Figure 85. Global Pet Friendly Artificial Grass Sales Market Share Forecast by Application (2024-2029)

Figure 86. Global Pet Friendly Artificial Grass Revenue Market Share Forecast by Application (2024-2029)



I would like to order

Product name: Global Pet Friendly Artificial Grass Market Growth 2023-2029

Product link: https://marketpublishers.com/r/G6291208F39AEN.html

Price: US\$ 3,660.00 (Single User License / Electronic Delivery)

If you want to order Corporate License or Hard Copy, please, contact our Customer

Service:

info@marketpublishers.com

Payment

To pay by Credit Card (Visa, MasterCard, American Express, PayPal), please, click button on product page https://marketpublishers.com/r/G6291208F39AEN.html

To pay by Wire Transfer, please, fill in your contact details in the form below:

First name:	
Last name:	
Email:	
Company:	
Address:	
City:	
Zip code:	
Country:	
Tel:	
Fax:	
Your message:	
	**All fields are required
	Custumer signature

Please, note that by ordering from marketpublishers.com you are agreeing to our Terms & Conditions at https://marketpublishers.com/docs/terms.html

To place an order via fax simply print this form, fill in the information below and fax the completed form to +44 20 7900 3970