

Global PET Film Market Growth 2022-2028

https://marketpublishers.com/r/G4D2D313217AEN.html

Date: January 2022

Pages: 125

Price: US\$ 3,660.00 (Single User License)

ID: G4D2D313217AEN

Abstracts

The report requires updating with new data and is sent in 48 hours after order is placed.

As the global economy mends, the 2021 growth of PET Film will have significant change from previous year. According to our (LP Information) latest study, the global PET Film market size is USD million in 2022 from USD million in 2021, with a change of % between 2021 and 2022. The global PET Film market size will reach USD million in 2028, growing at a CAGR of % over the analysis period.

The United States PET Film market is expected at value of US\$ million in 2021 and grow at approximately % CAGR during review period. China constitutes a % market for the global PET Film market, reaching US\$ million by the year 2028. As for the Europe PET Film landscape, Germany is projected to reach US\$ million by 2028 trailing a CAGR of % over the forecast period. In APAC, the growth rates of other notable markets (Japan and South Korea) are projected to be at % and % respectively for the next 5-year period.

Global main PET Film players cover DuPont, Mitsubishi, SKC, and KOLON Industries, etc. In terms of revenue, the global largest two companies occupy a share nearly % in 2021.

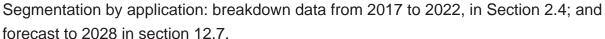
This report presents a comprehensive overview, market shares, and growth opportunities of PET Film market by product type, application, key manufacturers and key regions and countries.

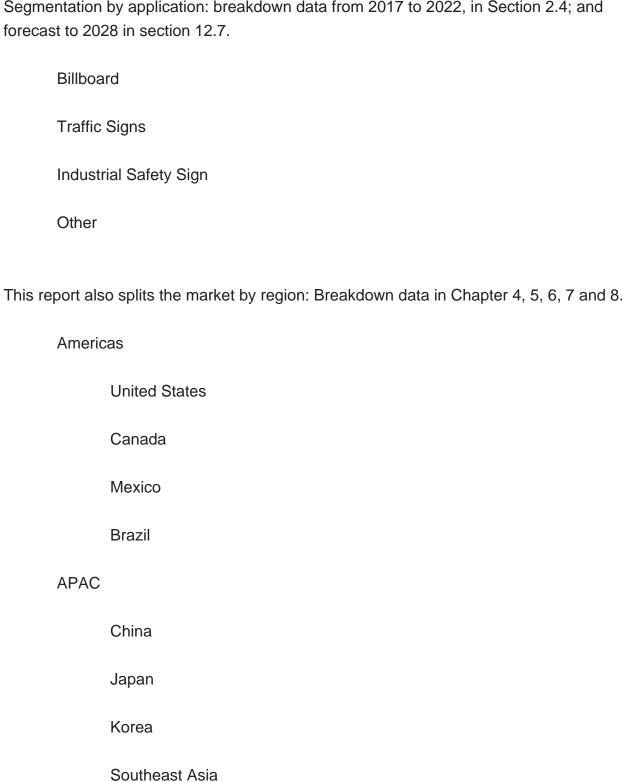
Segmentation by type: breakdown data from 2017 to 2022, in Section 2.3; and forecast to 2028 in section 12.6

BoPET



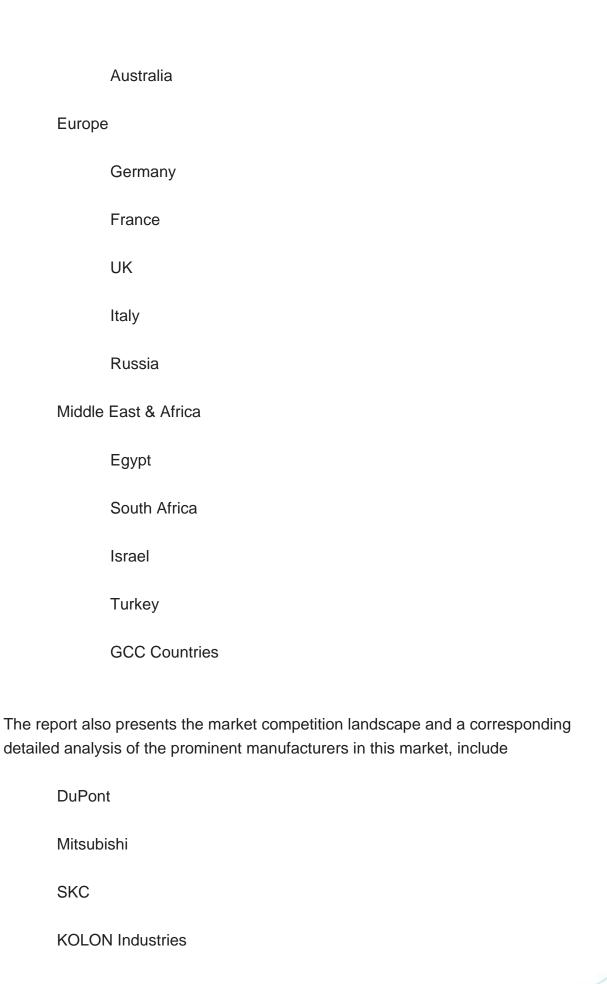
CPET





India







Toray
ТОУОВО
Ester
Ningbo Sun plastics
Coveme
Jiangsu Shuangxing
Sichuan em technology
Zhejiang great southeast
Jiangsu yuxing
Jiangsu zhongda
ZheJiang CiFu
Shaoxing Xiangyu
Shaoxing Weiming
FFHL
ZiDong
Hefei Lucky
Tianjing Wanhua
Nanjing Lanpucheng
Yihua Toray
Zhejiang Zhongfa







Contents

1 SCOPE OF THE REPORT

- 1.1 Market Introduction
- 1.2 Years Considered
- 1.3 Research Objectives
- 1.4 Market Research Methodology
- 1.5 Research Process and Data Source
- 1.6 Economic Indicators
- 1.7 Currency Considered

2 EXECUTIVE SUMMARY

- 2.1 World Market Overview
 - 2.1.1 Global PET Film Annual Sales 2017-2028
- 2.1.2 World Current & Future Analysis for PET Film by Geographic Region, 2017,

2022 & 2028

- 2.1.3 World Current & Future Analysis for PET Film by Country/Region, 2017, 2022 & 2028
- 2.2 PET Film Segment by Type
 - 2.2.1 BoPET
 - 2.2.2 CPET
- 2.3 PET Film Sales by Type
 - 2.3.1 Global PET Film Sales Market Share by Type (2017-2022)
 - 2.3.2 Global PET Film Revenue and Market Share by Type (2017-2022)
 - 2.3.3 Global PET Film Sale Price by Type (2017-2022)
- 2.4 PET Film Segment by Application
 - 2.4.1 Billboard
 - 2.4.2 Traffic Signs
 - 2.4.3 Industrial Safety Sign
 - 2.4.4 Other
- 2.5 PET Film Sales by Application
 - 2.5.1 Global PET Film Sale Market Share by Application (2017-2022)
 - 2.5.2 Global PET Film Revenue and Market Share by Application (2017-2022)
 - 2.5.3 Global PET Film Sale Price by Application (2017-2022)

3 GLOBAL PET FILM BY COMPANY



- 3.1 Global PET Film Breakdown Data by Company
 - 3.1.1 Global PET Film Annual Sales by Company (2020-2022)
 - 3.1.2 Global PET Film Sales Market Share by Company (2020-2022)
- 3.2 Global PET Film Annual Revenue by Company (2020-2022)
 - 3.2.1 Global PET Film Revenue by Company (2020-2022)
 - 3.2.2 Global PET Film Revenue Market Share by Company (2020-2022)
- 3.3 Global PET Film Sale Price by Company
- 3.4 Key Manufacturers PET Film Producing Area Distribution, Sales Area, Product Type
 - 3.4.1 Key Manufacturers PET Film Product Location Distribution
 - 3.4.2 Players PET Film Products Offered
- 3.5 Market Concentration Rate Analysis
 - 3.5.1 Competition Landscape Analysis
 - 3.5.2 Concentration Ratio (CR3, CR5 and CR10) & (2020-2022)
- 3.6 New Products and Potential Entrants
- 3.7 Mergers & Acquisitions, Expansion

4 WORLD HISTORIC REVIEW FOR PET FILM BY GEOGRAPHIC REGION

- 4.1 World Historic PET Film Market Size by Geographic Region (2017-2022)
 - 4.1.1 Global PET Film Annual Sales by Geographic Region (2017-2022)
 - 4.1.2 Global PET Film Annual Revenue by Geographic Region
- 4.2 World Historic PET Film Market Size by Country/Region (2017-2022)
 - 4.2.1 Global PET Film Annual Sales by Country/Region (2017-2022)
- 4.2.2 Global PET Film Annual Revenue by Country/Region
- 4.3 Americas PET Film Sales Growth
- 4.4 APAC PET Film Sales Growth
- 4.5 Europe PET Film Sales Growth
- 4.6 Middle East & Africa PET Film Sales Growth

5 AMERICAS

- 5.1 Americas PET Film Sales by Country
 - 5.1.1 Americas PET Film Sales by Country (2017-2022)
 - 5.1.2 Americas PET Film Revenue by Country (2017-2022)
- 5.2 Americas PET Film Sales by Type
- 5.3 Americas PET Film Sales by Application
- 5.4 United States
- 5.5 Canada
- 5.6 Mexico



5.7 Brazil

6 APAC

- 6.1 APAC PET Film Sales by Region
 - 6.1.1 APAC PET Film Sales by Region (2017-2022)
 - 6.1.2 APAC PET Film Revenue by Region (2017-2022)
- 6.2 APAC PET Film Sales by Type
- 6.3 APAC PET Film Sales by Application
- 6.4 China
- 6.5 Japan
- 6.6 South Korea
- 6.7 Southeast Asia
- 6.8 India
- 6.9 Australia
- 6.10 China Taiwan

7 EUROPE

- 7.1 Europe PET Film by Country
 - 7.1.1 Europe PET Film Sales by Country (2017-2022)
 - 7.1.2 Europe PET Film Revenue by Country (2017-2022)
- 7.2 Europe PET Film Sales by Type
- 7.3 Europe PET Film Sales by Application
- 7.4 Germany
- 7.5 France
- 7.6 UK
- 7.7 Italy
- 7.8 Russia

8 MIDDLE EAST & AFRICA

- 8.1 Middle East & Africa PET Film by Country
 - 8.1.1 Middle East & Africa PET Film Sales by Country (2017-2022)
 - 8.1.2 Middle East & Africa PET Film Revenue by Country (2017-2022)
- 8.2 Middle East & Africa PET Film Sales by Type
- 8.3 Middle East & Africa PET Film Sales by Application
- 8.4 Egypt
- 8.5 South Africa



- 8.6 Israel
- 8.7 Turkey
- 8.8 GCC Countries

9 MARKET DRIVERS, CHALLENGES AND TRENDS

- 9.1 Market Drivers & Growth Opportunities
- 9.2 Market Challenges & Risks
- 9.3 Industry Trends

10 MANUFACTURING COST STRUCTURE ANALYSIS

- 10.1 Raw Material and Suppliers
- 10.2 Manufacturing Cost Structure Analysis of PET Film
- 10.3 Manufacturing Process Analysis of PET Film
- 10.4 Industry Chain Structure of PET Film

11 MARKETING, DISTRIBUTORS AND CUSTOMER

- 11.1 Sales Channel
 - 11.1.1 Direct Channels
 - 11.1.2 Indirect Channels
- 11.2 PET Film Distributors
- 11.3 PET Film Customer

12 WORLD FORECAST REVIEW FOR PET FILM BY GEOGRAPHIC REGION

- 12.1 Global PET Film Market Size Forecast by Region
 - 12.1.1 Global PET Film Forecast by Region (2023-2028)
- 12.1.2 Global PET Film Annual Revenue Forecast by Region (2023-2028)
- 12.2 Americas Forecast by Country
- 12.3 APAC Forecast by Region
- 12.4 Europe Forecast by Country
- 12.5 Middle East & Africa Forecast by Country
- 12.6 Global PET Film Forecast by Type
- 12.7 Global PET Film Forecast by Application

13 KEY PLAYERS ANALYSIS



- 13.1 DuPont
 - 13.1.1 DuPont Company Information
 - 13.1.2 DuPont PET Film Product Offered
 - 13.1.3 DuPont PET Film Sales, Revenue, Price and Gross Margin (2020-2022)
 - 13.1.4 DuPont Main Business Overview
 - 13.1.5 DuPont Latest Developments
- 13.2 Mitsubishi
 - 13.2.1 Mitsubishi Company Information
 - 13.2.2 Mitsubishi PET Film Product Offered
 - 13.2.3 Mitsubishi PET Film Sales, Revenue, Price and Gross Margin (2020-2022)
 - 13.2.4 Mitsubishi Main Business Overview
 - 13.2.5 Mitsubishi Latest Developments
- 13.3 SKC
 - 13.3.1 SKC Company Information
 - 13.3.2 SKC PET Film Product Offered
 - 13.3.3 SKC PET Film Sales, Revenue, Price and Gross Margin (2020-2022)
 - 13.3.4 SKC Main Business Overview
 - 13.3.5 SKC Latest Developments
- 13.4 KOLON Industries
 - 13.4.1 KOLON Industries Company Information
- 13.4.2 KOLON Industries PET Film Product Offered
- 13.4.3 KOLON Industries PET Film Sales, Revenue, Price and Gross Margin (2020-2022)
 - 13.4.4 KOLON Industries Main Business Overview
 - 13.4.5 KOLON Industries Latest Developments
- 13.5 Toray
 - 13.5.1 Toray Company Information
 - 13.5.2 Toray PET Film Product Offered
 - 13.5.3 Toray PET Film Sales, Revenue, Price and Gross Margin (2020-2022)
 - 13.5.4 Toray Main Business Overview
 - 13.5.5 Toray Latest Developments
- **13.6 TOYOBO**
 - 13.6.1 TOYOBO Company Information
 - 13.6.2 TOYOBO PET Film Product Offered
 - 13.6.3 TOYOBO PET Film Sales, Revenue, Price and Gross Margin (2020-2022)
 - 13.6.4 TOYOBO Main Business Overview
 - 13.6.5 TOYOBO Latest Developments
- 13.7 Ester
- 13.7.1 Ester Company Information



- 13.7.2 Ester PET Film Product Offered
- 13.7.3 Ester PET Film Sales, Revenue, Price and Gross Margin (2020-2022)
- 13.7.4 Ester Main Business Overview
- 13.7.5 Ester Latest Developments
- 13.8 Ningbo Sun plastics
 - 13.8.1 Ningbo Sun plastics Company Information
 - 13.8.2 Ningbo Sun plastics PET Film Product Offered
- 13.8.3 Ningbo Sun plastics PET Film Sales, Revenue, Price and Gross Margin (2020-2022)
- 13.8.4 Ningbo Sun plastics Main Business Overview
- 13.8.5 Ningbo Sun plastics Latest Developments
- 13.9 Coveme
- 13.9.1 Coveme Company Information
- 13.9.2 Coveme PET Film Product Offered
- 13.9.3 Coveme PET Film Sales, Revenue, Price and Gross Margin (2020-2022)
- 13.9.4 Coveme Main Business Overview
- 13.9.5 Coveme Latest Developments
- 13.10 Jiangsu Shuangxing
 - 13.10.1 Jiangsu Shuangxing Company Information
 - 13.10.2 Jiangsu Shuangxing PET Film Product Offered
- 13.10.3 Jiangsu Shuangxing PET Film Sales, Revenue, Price and Gross Margin (2020-2022)
 - 13.10.4 Jiangsu Shuangxing Main Business Overview
 - 13.10.5 Jiangsu Shuangxing Latest Developments
- 13.11 Sichuan em technology
 - 13.11.1 Sichuan em technology Company Information
 - 13.11.2 Sichuan em technology PET Film Product Offered
- 13.11.3 Sichuan em technology PET Film Sales, Revenue, Price and Gross Margin (2020-2022)
 - 13.11.4 Sichuan em technology Main Business Overview
 - 13.11.5 Sichuan em technology Latest Developments
- 13.12 Zhejiang great southeast
 - 13.12.1 Zhejiang great southeast Company Information
 - 13.12.2 Zhejiang great southeast PET Film Product Offered
- 13.12.3 Zhejiang great southeast PET Film Sales, Revenue, Price and Gross Margin (2020-2022)
 - 13.12.4 Zhejiang great southeast Main Business Overview
 - 13.12.5 Zhejiang great southeast Latest Developments
- 13.13 Jiangsu yuxing



- 13.13.1 Jiangsu yuxing Company Information
- 13.13.2 Jiangsu yuxing PET Film Product Offered
- 13.13.3 Jiangsu yuxing PET Film Sales, Revenue, Price and Gross Margin (2020-2022)
 - 13.13.4 Jiangsu yuxing Main Business Overview
 - 13.13.5 Jiangsu yuxing Latest Developments
- 13.14 Jiangsu zhongda
 - 13.14.1 Jiangsu zhongda Company Information
 - 13.14.2 Jiangsu zhongda PET Film Product Offered
- 13.14.3 Jiangsu zhongda PET Film Sales, Revenue, Price and Gross Margin (2020-2022)
 - 13.14.4 Jiangsu zhongda Main Business Overview
 - 13.14.5 Jiangsu zhongda Latest Developments
- 13.15 ZheJiang CiFu
 - 13.15.1 ZheJiang CiFu Company Information
 - 13.15.2 ZheJiang CiFu PET Film Product Offered
- 13.15.3 ZheJiang CiFu PET Film Sales, Revenue, Price and Gross Margin (2020-2022)
 - 13.15.4 ZheJiang CiFu Main Business Overview
 - 13.15.5 ZheJiang CiFu Latest Developments
- 13.16 Shaoxing Xiangyu
 - 13.16.1 Shaoxing Xiangyu Company Information
 - 13.16.2 Shaoxing Xiangyu PET Film Product Offered
- 13.16.3 Shaoxing Xiangyu PET Film Sales, Revenue, Price and Gross Margin (2020-2022)
 - 13.16.4 Shaoxing Xiangyu Main Business Overview
 - 13.16.5 Shaoxing Xiangyu Latest Developments
- 13.17 Shaoxing Weiming
- 13.17.1 Shaoxing Weiming Company Information
- 13.17.2 Shaoxing Weiming PET Film Product Offered
- 13.17.3 Shaoxing Weiming PET Film Sales, Revenue, Price and Gross Margin (2020-2022)
 - 13.17.4 Shaoxing Weiming Main Business Overview
 - 13.17.5 Shaoxing Weiming Latest Developments
- 13.18 FFHL
 - 13.18.1 FFHL Company Information
 - 13.18.2 FFHL PET Film Product Offered
 - 13.18.3 FFHL PET Film Sales, Revenue, Price and Gross Margin (2020-2022)
 - 13.18.4 FFHL Main Business Overview



- 13.18.5 FFHL Latest Developments
- 13.19 ZiDong
 - 13.19.1 ZiDong Company Information
 - 13.19.2 ZiDong PET Film Product Offered
 - 13.19.3 ZiDong PET Film Sales, Revenue, Price and Gross Margin (2020-2022)
 - 13.19.4 ZiDong Main Business Overview
- 13.19.5 ZiDong Latest Developments
- 13.20 Hefei Lucky
 - 13.20.1 Hefei Lucky Company Information
 - 13.20.2 Hefei Lucky PET Film Product Offered
 - 13.20.3 Hefei Lucky PET Film Sales, Revenue, Price and Gross Margin (2020-2022)
 - 13.20.4 Hefei Lucky Main Business Overview
 - 13.20.5 Hefei Lucky Latest Developments
- 13.21 Tianjing Wanhua
 - 13.21.1 Tianjing Wanhua Company Information
 - 13.21.2 Tianjing Wanhua PET Film Product Offered
- 13.21.3 Tianjing Wanhua PET Film Sales, Revenue, Price and Gross Margin (2020-2022)
 - 13.21.4 Tianjing Wanhua Main Business Overview
 - 13.21.5 Tianjing Wanhua Latest Developments
- 13.22 Nanjing Lanpucheng
 - 13.22.1 Nanjing Lanpucheng Company Information
 - 13.22.2 Nanjing Lanpucheng PET Film Product Offered
- 13.22.3 Nanjing Lanpucheng PET Film Sales, Revenue, Price and Gross Margin (2020-2022)
 - 13.22.4 Nanjing Lanpucheng Main Business Overview
 - 13.22.5 Nanjing Lanpucheng Latest Developments
- 13.23 Yihua Toray
 - 13.23.1 Yihua Toray Company Information
 - 13.23.2 Yihua Toray PET Film Product Offered
 - 13.23.3 Yihua Toray PET Film Sales, Revenue, Price and Gross Margin (2020-2022)
 - 13.23.4 Yihua Toray Main Business Overview
 - 13.23.5 Yihua Toray Latest Developments
- 13.24 Zhejiang Zhongfa
- 13.24.1 Zhejiang Zhongfa Company Information
- 13.24.2 Zhejiang Zhongfa PET Film Product Offered
- 13.24.3 Zhejiang Zhongfa PET Film Sales, Revenue, Price and Gross Margin (2020-2022)
 - 13.24.4 Zhejiang Zhongfa Main Business Overview



13.24.5 Zhejiang Zhongfa Latest Developments

14 RESEARCH FINDINGS AND CONCLUSION



List Of Tables

LIST OF TABLES

- Table 1. PET Film Annual Sales CAGR by Geographic Region (2017, 2022 & 2028) & (\$ millions)
- Table 2. PET Film Annual Sales CAGR by Country/Region (2017, 2022 & 2028) & (\$ millions)
- Table 3. Major Players of BoPET
- Table 4. Major Players of CPET
- Table 5. Global PET Film Sales by Type (2017-2022) & (K MT)
- Table 6. Global PET Film Sales Market Share by Type (2017-2022)
- Table 7. Global PET Film Revenue by Type (2017-2022) & (\$ million)
- Table 8. Global PET Film Revenue Market Share by Type (2017-2022)
- Table 9. Global PET Film Sale Price by Type (2017-2022) & (USD/MT)
- Table 10. Global PET Film Sales by Application (2017-2022) & (K MT)
- Table 11. Global PET Film Sales Market Share by Application (2017-2022)
- Table 12. Global PET Film Revenue by Application (2017-2022)
- Table 13. Global PET Film Revenue Market Share by Application (2017-2022)
- Table 14. Global PET Film Sale Price by Application (2017-2022) & (USD/MT)
- Table 15. Global PET Film Sales by Company (2020-2022) & (K MT)
- Table 16. Global PET Film Sales Market Share by Company (2020-2022)
- Table 17. Global PET Film Revenue by Company (2020-2022) (\$ Millions)
- Table 18. Global PET Film Revenue Market Share by Company (2020-2022)
- Table 19. Global PET Film Sale Price by Company (2020-2022) & (USD/MT)
- Table 20. Key Manufacturers PET Film Producing Area Distribution and Sales Area
- Table 21. Players PET Film Products Offered
- Table 22. PET Film Concentration Ratio (CR3, CR5 and CR10) & (2020-2022)
- Table 23. New Products and Potential Entrants
- Table 24. Mergers & Acquisitions, Expansion
- Table 25. Global PET Film Sales by Geographic Region (2017-2022) & (K MT)
- Table 26. Global PET Film Sales Market Share Geographic Region (2017-2022)
- Table 27. Global PET Film Revenue by Geographic Region (2017-2022) & (\$ millions)
- Table 28. Global PET Film Revenue Market Share by Geographic Region (2017-2022)
- Table 29. Global PET Film Sales by Country/Region (2017-2022) & (K MT)
- Table 30. Global PET Film Sales Market Share by Country/Region (2017-2022)
- Table 31. Global PET Film Revenue by Country/Region (2017-2022) & (\$ millions)
- Table 32. Global PET Film Revenue Market Share by Country/Region (2017-2022)
- Table 33. Americas PET Film Sales by Country (2017-2022) & (K MT)



- Table 34. Americas PET Film Sales Market Share by Country (2017-2022)
- Table 35. Americas PET Film Revenue by Country (2017-2022) & (\$ Millions)
- Table 36. Americas PET Film Revenue Market Share by Country (2017-2022)
- Table 37. Americas PET Film Sales by Type (2017-2022) & (K MT)
- Table 38. Americas PET Film Sales Market Share by Type (2017-2022)
- Table 39. Americas PET Film Sales by Application (2017-2022) & (K MT)
- Table 40. Americas PET Film Sales Market Share by Application (2017-2022)
- Table 41. APAC PET Film Sales by Region (2017-2022) & (K MT)
- Table 42. APAC PET Film Sales Market Share by Region (2017-2022)
- Table 43. APAC PET Film Revenue by Region (2017-2022) & (\$ Millions)
- Table 44. APAC PET Film Revenue Market Share by Region (2017-2022)
- Table 45. APAC PET Film Sales by Type (2017-2022) & (K MT)
- Table 46. APAC PET Film Sales Market Share by Type (2017-2022)
- Table 47. APAC PET Film Sales by Application (2017-2022) & (K MT)
- Table 48. APAC PET Film Sales Market Share by Application (2017-2022)
- Table 49. Europe PET Film Sales by Country (2017-2022) & (K MT)
- Table 50. Europe PET Film Sales Market Share by Country (2017-2022)
- Table 51. Europe PET Film Revenue by Country (2017-2022) & (\$ Millions)
- Table 52. Europe PET Film Revenue Market Share by Country (2017-2022)
- Table 53. Europe PET Film Sales by Type (2017-2022) & (K MT)
- Table 54. Europe PET Film Sales Market Share by Type (2017-2022)
- Table 55. Europe PET Film Sales by Application (2017-2022) & (K MT)
- Table 56. Europe PET Film Sales Market Share by Application (2017-2022)
- Table 57. Middle East & Africa PET Film Sales by Country (2017-2022) & (K MT)
- Table 58. Middle East & Africa PET Film Sales Market Share by Country (2017-2022)
- Table 59. Middle East & Africa PET Film Revenue by Country (2017-2022) & (\$ Millions)
- Table 60. Middle East & Africa PET Film Revenue Market Share by Country (2017-2022)
- Table 61. Middle East & Africa PET Film Sales by Type (2017-2022) & (K MT)
- Table 62. Middle East & Africa PET Film Sales Market Share by Type (2017-2022)
- Table 63. Middle East & Africa PET Film Sales by Application (2017-2022) & (K MT)
- Table 64. Middle East & Africa PET Film Sales Market Share by Application (2017-2022)
- Table 65. Key Market Drivers & Growth Opportunities of PET Film
- Table 66. Key Market Challenges & Risks of PET Film
- Table 67. Key Industry Trends of PET Film
- Table 68. PET Film Raw Material
- Table 69. Key Suppliers of Raw Materials



- Table 70. PET Film Distributors List
- Table 71. PET Film Customer List
- Table 72. Global PET Film Sales Forecast by Region (2023-2028) & (K MT)
- Table 73. Global PET Film Sales Market Forecast by Region
- Table 74. Global PET Film Revenue Forecast by Region (2023-2028) & (\$ millions)
- Table 75. Global PET Film Revenue Market Share Forecast by Region (2023-2028)
- Table 76. Americas PET Film Sales Forecast by Country (2023-2028) & (K MT)
- Table 77. Americas PET Film Revenue Forecast by Country (2023-2028) & (\$ millions)
- Table 78. APAC PET Film Sales Forecast by Region (2023-2028) & (K MT)
- Table 79. APAC PET Film Revenue Forecast by Region (2023-2028) & (\$ millions)
- Table 80. Europe PET Film Sales Forecast by Country (2023-2028) & (K MT)
- Table 81. Europe PET Film Revenue Forecast by Country (2023-2028) & (\$ millions)
- Table 82. Middle East & Africa PET Film Sales Forecast by Country (2023-2028) & (K MT)
- Table 83. Middle East & Africa PET Film Revenue Forecast by Country (2023-2028) & (\$ millions)
- Table 84. Global PET Film Sales Forecast by Type (2023-2028) & (K MT)
- Table 85. Global PET Film Sales Market Share Forecast by Type (2023-2028)
- Table 86. Global PET Film Revenue Forecast by Type (2023-2028) & (\$ Millions)
- Table 87. Global PET Film Revenue Market Share Forecast by Type (2023-2028)
- Table 88. Global PET Film Sales Forecast by Application (2023-2028) & (K MT)
- Table 89. Global PET Film Sales Market Share Forecast by Application (2023-2028)
- Table 90. Global PET Film Revenue Forecast by Application (2023-2028) & (\$ Millions)
- Table 91. Global PET Film Revenue Market Share Forecast by Application (2023-2028)
- Table 92. DuPont Basic Information, PET Film Manufacturing Base, Sales Area and Its Competitors
- Table 93. DuPont PET Film Product Offered
- Table 94. DuPont PET Film Sales (K MT), Revenue (\$ Million), Price (USD/MT) and Gross Margin (2020-2022)
- Table 95. DuPont Main Business
- Table 96. DuPont Latest Developments
- Table 97. Mitsubishi Basic Information, PET Film Manufacturing Base, Sales Area and Its Competitors
- Table 98. Mitsubishi PET Film Product Offered
- Table 99. Mitsubishi PET Film Sales (K MT), Revenue (\$ Million), Price (USD/MT) and Gross Margin (2020-2022)
- Table 100. Mitsubishi Main Business
- Table 101. Mitsubishi Latest Developments
- Table 102. SKC Basic Information, PET Film Manufacturing Base, Sales Area and Its



Competitors

Table 103. SKC PET Film Product Offered

Table 104. SKC PET Film Sales (K MT), Revenue (\$ Million), Price (USD/MT) and

Gross Margin (2020-2022)

Table 105. SKC Main Business

Table 106. SKC Latest Developments

Table 107. KOLON Industries Basic Information, PET Film Manufacturing Base, Sales

Area and Its Competitors

Table 108. KOLON Industries PET Film Product Offered

Table 109. KOLON Industries PET Film Sales (K MT), Revenue (\$ Million), Price

(USD/MT) and Gross Margin (2020-2022)

Table 110. KOLON Industries Main Business

Table 111. KOLON Industries Latest Developments

Table 112. Toray Basic Information, PET Film Manufacturing Base, Sales Area and Its Competitors

Table 113. Toray PET Film Product Offered

Table 114. Toray PET Film Sales (K MT), Revenue (\$ Million), Price (USD/MT) and

Gross Margin (2020-2022)

Table 115. Toray Main Business

Table 116. Toray Latest Developments

Table 117. TOYOBO Basic Information, PET Film Manufacturing Base, Sales Area and Its Competitors

Table 118. TOYOBO PET Film Product Offered

Table 119. TOYOBO PET Film Sales (K MT), Revenue (\$ Million), Price (USD/MT) and

Gross Margin (2020-2022)

Table 120. TOYOBO Main Business

Table 121. TOYOBO Latest Developments

Table 122. Ester Basic Information, PET Film Manufacturing Base, Sales Area and Its

Competitors

Table 123. Ester PET Film Product Offered

Table 124. Ester PET Film Sales (K MT), Revenue (\$ Million), Price (USD/MT) and

Gross Margin (2020-2022)

Table 125. Ester Main Business

Table 126. Ester Latest Developments

Table 127. Ningbo Sun plastics Basic Information, PET Film Manufacturing Base, Sales

Area and Its Competitors

Table 128. Ningbo Sun plastics PET Film Product Offered

Table 129. Ningbo Sun plastics PET Film Sales (K MT), Revenue (\$ Million), Price

(USD/MT) and Gross Margin (2020-2022)



- Table 130. Ningbo Sun plastics Main Business
- Table 131. Ningbo Sun plastics Latest Developments
- Table 132. Coverne Basic Information, PET Film Manufacturing Base, Sales Area and Its Competitors
- Table 133. Coveme PET Film Product Offered
- Table 134. Coveme PET Film Sales (K MT), Revenue (\$ Million), Price (USD/MT) and Gross Margin (2020-2022)
- Table 135. Coveme Main Business
- Table 136. Coveme Latest Developments
- Table 137. Jiangsu Shuangxing Basic Information, PET Film Manufacturing Base, Sales Area and Its Competitors
- Table 138. Jiangsu Shuangxing PET Film Product Offered
- Table 139. Jiangsu Shuangxing PET Film Sales (K MT), Revenue (\$ Million), Price (USD/MT) and Gross Margin (2020-2022)
- Table 140. Jiangsu Shuangxing Main Business
- Table 141. Jiangsu Shuangxing Latest Developments
- Table 142. Sichuan em technology Basic Information, PET Film Manufacturing Base,
- Sales Area and Its Competitors
- Table 143. Sichuan em technology PET Film Product Offered
- Table 144. Sichuan em technology PET Film Sales (K MT), Revenue (\$ Million), Price (USD/MT) and Gross Margin (2020-2022)
- Table 145. Sichuan em technology Main Business
- Table 146. Sichuan em technology Latest Developments
- Table 147. Zhejiang great southeast Basic Information, PET Film Manufacturing Base,
- Sales Area and Its Competitors
- Table 148. Zhejiang great southeast PET Film Product Offered
- Table 149. Zhejiang great southeast PET Film Sales (K MT), Revenue (\$ Million), Price (USD/MT) and Gross Margin (2020-2022)
- Table 150. Zhejiang great southeast Main Business
- Table 151. Zhejiang great southeast Latest Developments
- Table 152. Jiangsu yuxing Basic Information, PET Film Manufacturing Base, Sales Area and Its Competitors
- Table 153. Jiangsu yuxing PET Film Product Offered
- Table 154. Jiangsu yuxing PET Film Sales (K MT), Revenue (\$ Million), Price (USD/MT) and Gross Margin (2020-2022)
- Table 155. Jiangsu yuxing Main Business
- Table 156. Jiangsu yuxing Latest Developments
- Table 157. Jiangsu zhongda Basic Information, PET Film Manufacturing Base, Sales Area and Its Competitors



Table 158. Jiangsu zhongda PET Film Product Offered

Table 159. Jiangsu zhongda PET Film Sales (K MT), Revenue (\$ Million), Price

(USD/MT) and Gross Margin (2020-2022)

Table 160. Jiangsu zhongda Main Business

Table 161. Jiangsu zhongda Latest Developments

Table 162. ZheJiang CiFu Basic Information, PET Film Manufacturing Base, Sales Area and Its Competitors

Table 163. ZheJiang CiFu PET Film Product Offered

Table 164. ZheJiang CiFu PET Film Sales (K MT), Revenue (\$ Million), Price (USD/MT) and Gross Margin (2020-2022)

Table 165. ZheJiang CiFu Main Business

Table 166. ZheJiang CiFu Latest Developments

Table 167. Shaoxing Xiangyu Basic Information, PET Film Manufacturing Base, Sales Area and Its Competitors

Table 168. Shaoxing Xiangyu PET Film Product Offered

Table 169. Shaoxing Xiangyu PET Film Sales (K MT), Revenue (\$ Million), Price

(USD/MT) and Gross Margin (2020-2022)

Table 170. Shaoxing Xiangyu Main Business

Table 171. Shaoxing Xiangyu Latest Developments

Table 172. Shaoxing Weiming Basic Information, PET Film Manufacturing Base, Sales Area and Its Competitors

Table 173. Shaoxing Weiming PET Film Product Offered

Table 174. Shaoxing Weiming PET Film Sales (K MT), Revenue (\$ Million), Price

(USD/MT) and Gross Margin (2020-2022)

Table 175. Shaoxing Weiming Main Business

Table 176. Shaoxing Weiming Latest Developments

Table 177. FFHL Basic Information, PET Film Manufacturing Base, Sales Area and Its Competitors

Table 178. FFHL PET Film Product Offered

Table 179. FFHL PET Film Sales (K MT), Revenue (\$ Million), Price (USD/MT) and

Gross Margin (2020-2022)

Table 180. FFHL Main Business

Table 181. FFHL Latest Developments

Table 182. ZiDong Basic Information, PET Film Manufacturing Base, Sales Area and Its Competitors

Table 183. ZiDong PET Film Product Offered

Table 184. ZiDong PET Film Sales (K MT), Revenue (\$ Million), Price (USD/MT) and

Gross Margin (2020-2022)

Table 185. ZiDong Main Business



Table 186. ZiDong Latest Developments

Table 187. Hefei Lucky Basic Information, PET Film Manufacturing Base, Sales Area and Its Competitors

Table 188. Hefei Lucky PET Film Product Offered

Table 189. Hefei Lucky PET Film Sales (K MT), Revenue (\$ Million), Price (USD/MT) and Gross Margin (2020-2022)

Table 190. Hefei Lucky Main Business

Table 191. Hefei Lucky Latest Developments

Table 192. Tianjing Wanhua Basic Information, PET Film Manufacturing Base, Sales Area and Its Competitors

Table 193. Tianjing Wanhua PET Film Product Offered

Table 194. Tianjing Wanhua PET Film Sales (K MT), Revenue (\$ Million), Price

(USD/MT) and Gross Margin (2020-2022)

Table 195. Tianjing Wanhua Main Business

Table 196. Tianjing Wanhua Latest Developments

Table 197. Nanjing Lanpucheng Basic Information, PET Film Manufacturing Base,

Sales Area and Its Competitors

Table 198. Nanjing Lanpucheng PET Film Product Offered

Table 199. Nanjing Lanpucheng PET Film Sales (K MT), Revenue (\$ Million), Price (USD/MT) and Gross Margin (2020-2022)

Table 200. Nanjing Lanpucheng Main Business

Table 201. Nanjing Lanpucheng Latest Developments

Table 202. Yihua Toray Basic Information, PET Film Manufacturing Base, Sales Area and Its Competitors

Table 203. Yihua Toray PET Film Product Offered

Table 204. Yihua Toray PET Film Sales (K MT), Revenue (\$ Million), Price (USD/MT) and Gross Margin (2020-2022)

Table 205. Yihua Toray Main Business

Table 206. Yihua Toray Latest Developments

Table 207. Zhejiang Zhongfa Basic Information, PET Film Manufacturing Base, Sales Area and Its Competitors

Table 208. Zhejiang Zhongfa PET Film Product Offered

Table 209. Zhejiang Zhongfa PET Film Sales (K MT), Revenue (\$ Million), Price

(USD/MT) and Gross Margin (2020-2022)

Table 210. Zhejiang Zhongfa Main Business

Table 211. Zhejiang Zhongfa Latest Developments



List Of Figures

LIST OF FIGURES

- Figure 1. Picture of PET Film
- Figure 2. PET Film Report Years Considered
- Figure 3. Research Objectives
- Figure 4. Research Methodology
- Figure 5. Research Process and Data Source
- Figure 6. Global PET Film Sales Growth Rate 2017-2028 (K MT)
- Figure 7. Global PET Film Revenue Growth Rate 2017-2028 (\$ Millions)
- Figure 8. PET Film Sales by Region (2021 & 2028) & (\$ millions)
- Figure 9. Product Picture of BoPET
- Figure 10. Product Picture of CPET
- Figure 11. Global PET Film Sales Market Share by Type in 2021
- Figure 12. Global PET Film Revenue Market Share by Type (2017-2022)
- Figure 13. PET Film Consumed in Billboard
- Figure 14. Global PET Film Market: Billboard (2017-2022) & (K MT)
- Figure 15. PET Film Consumed in Traffic Signs
- Figure 16. Global PET Film Market: Traffic Signs (2017-2022) & (K MT)
- Figure 17. PET Film Consumed in Industrial Safety Sign
- Figure 18. Global PET Film Market: Industrial Safety Sign (2017-2022) & (K MT)
- Figure 19. PET Film Consumed in Other
- Figure 20. Global PET Film Market: Other (2017-2022) & (K MT)
- Figure 21. Global PET Film Sales Market Share by Application (2017-2022)
- Figure 22. Global PET Film Revenue Market Share by Application in 2021
- Figure 23. PET Film Revenue Market by Company in 2021 (\$ Million)
- Figure 24. Global PET Film Revenue Market Share by Company in 2021
- Figure 25. Global PET Film Sales Market Share by Geographic Region (2017-2022)
- Figure 26. Global PET Film Revenue Market Share by Geographic Region in 2021
- Figure 27. Global PET Film Sales Market Share by Region (2017-2022)
- Figure 28. Global PET Film Revenue Market Share by Country/Region in 2021
- Figure 29. Americas PET Film Sales 2017-2022 (K MT)
- Figure 30. Americas PET Film Revenue 2017-2022 (\$ Millions)
- Figure 31. APAC PET Film Sales 2017-2022 (K MT)
- Figure 32. APAC PET Film Revenue 2017-2022 (\$ Millions)
- Figure 33. Europe PET Film Sales 2017-2022 (K MT)
- Figure 34. Europe PET Film Revenue 2017-2022 (\$ Millions)
- Figure 35. Middle East & Africa PET Film Sales 2017-2022 (K MT)



- Figure 36. Middle East & Africa PET Film Revenue 2017-2022 (\$ Millions)
- Figure 37. Americas PET Film Sales Market Share by Country in 2021
- Figure 38. Americas PET Film Revenue Market Share by Country in 2021
- Figure 39. United States PET Film Revenue Growth 2017-2022 (\$ Millions)
- Figure 40. Canada PET Film Revenue Growth 2017-2022 (\$ Millions)
- Figure 41. Mexico PET Film Revenue Growth 2017-2022 (\$ Millions)
- Figure 42. Brazil PET Film Revenue Growth 2017-2022 (\$ Millions)
- Figure 43. APAC PET Film Sales Market Share by Region in 2021
- Figure 44. APAC PET Film Revenue Market Share by Regions in 2021
- Figure 45. China PET Film Revenue Growth 2017-2022 (\$ Millions)
- Figure 46. Japan PET Film Revenue Growth 2017-2022 (\$ Millions)
- Figure 47. South Korea PET Film Revenue Growth 2017-2022 (\$ Millions)
- Figure 48. Southeast Asia PET Film Revenue Growth 2017-2022 (\$ Millions)
- Figure 49. India PET Film Revenue Growth 2017-2022 (\$ Millions)
- Figure 50. Australia PET Film Revenue Growth 2017-2022 (\$ Millions)
- Figure 51. Europe PET Film Sales Market Share by Country in 2021
- Figure 52. Europe PET Film Revenue Market Share by Country in 2021
- Figure 53. Germany PET Film Revenue Growth 2017-2022 (\$ Millions)
- Figure 54. France PET Film Revenue Growth 2017-2022 (\$ Millions)
- Figure 55. UK PET Film Revenue Growth 2017-2022 (\$ Millions)
- Figure 56. Italy PET Film Revenue Growth 2017-2022 (\$ Millions)
- Figure 57. Russia PET Film Revenue Growth 2017-2022 (\$ Millions)
- Figure 58. Middle East & Africa PET Film Sales Market Share by Country in 2021
- Figure 59. Middle East & Africa PET Film Revenue Market Share by Country in 2021
- Figure 60. Egypt PET Film Revenue Growth 2017-2022 (\$ Millions)
- Figure 61. South Africa PET Film Revenue Growth 2017-2022 (\$ Millions)
- Figure 62. Israel PET Film Revenue Growth 2017-2022 (\$ Millions)
- Figure 63. Turkey PET Film Revenue Growth 2017-2022 (\$ Millions)
- Figure 64. GCC Country PET Film Revenue Growth 2017-2022 (\$ Millions)
- Figure 65. Manufacturing Cost Structure Analysis of PET Film in 2021
- Figure 66. Manufacturing Process Analysis of PET Film
- Figure 67. Industry Chain Structure of PET Film
- Figure 68. Channels of Distribution
- Figure 69. Distributors Profiles



I would like to order

Product name: Global PET Film Market Growth 2022-2028

Product link: https://marketpublishers.com/r/G4D2D313217AEN.html

Price: US\$ 3,660.00 (Single User License / Electronic Delivery)

If you want to order Corporate License or Hard Copy, please, contact our Customer

Service:

info@marketpublishers.com

Payment

To pay by Credit Card (Visa, MasterCard, American Express, PayPal), please, click button on product page https://marketpublishers.com/r/G4D2D313217AEN.html

To pay by Wire Transfer, please, fill in your contact details in the form below:

First name:		
Last name:		
Email:		
Company:		
Address:		
City:		
Zip code:		
Country:		
Tel:		
Fax:		
Your message:		
	**All fields are required	
	Custumer signature	

Please, note that by ordering from marketpublishers.com you are agreeing to our Terms & Conditions at https://marketpublishers.com/docs/terms.html

To place an order via fax simply print this form, fill in the information below and fax the completed form to +44 20 7900 3970