

Global PET Bottle Piece Cleaning Equipment Market Growth 2023-2029

https://marketpublishers.com/r/GE602A9EC703EN.html

Date: February 2023

Pages: 112

Price: US\$ 3,660.00 (Single User License)

ID: GE602A9EC703EN

Abstracts

The report requires updating with new data and is sent in 48 hours after order is placed.

LPI (LP Information)' newest research report, the "PET Bottle Piece Cleaning Equipment Industry Forecast" looks at past sales and reviews total world PET Bottle Piece Cleaning Equipment sales in 2022, providing a comprehensive analysis by region and market sector of projected PET Bottle Piece Cleaning Equipment sales for 2023 through 2029. With PET Bottle Piece Cleaning Equipment sales broken down by region, market sector and sub-sector, this report provides a detailed analysis in US\$ millions of the world PET Bottle Piece Cleaning Equipment industry.

This Insight Report provides a comprehensive analysis of the global PET Bottle Piece Cleaning Equipment landscape and highlights key trends related to product segmentation, company formation, revenue, and market share, latest development, and M&A activity. This report also analyzes the strategies of leading global companies with a focus on PET Bottle Piece Cleaning Equipment portfolios and capabilities, market entry strategies, market positions, and geographic footprints, to better understand these firms' unique position in an accelerating global PET Bottle Piece Cleaning Equipment market.

This Insight Report evaluates the key market trends, drivers, and affecting factors shaping the global outlook for PET Bottle Piece Cleaning Equipment and breaks down the forecast by type, by application, geography, and market size to highlight emerging pockets of opportunity. With a transparent methodology based on hundreds of bottom-up qualitative and quantitative market inputs, this study forecast offers a highly nuanced view of the current state and future trajectory in the global PET Bottle Piece Cleaning Equipment.



The global PET Bottle Piece Cleaning Equipment market size is projected to grow from US\$ million in 2022 to US\$ million in 2029; it is expected to grow at a CAGR of % from 2023 to 2029.

United States market for PET Bottle Piece Cleaning Equipment is estimated to increase from US\$ million in 2022 to US\$ million by 2029, at a CAGR of % from 2023 through 2029.

China market for PET Bottle Piece Cleaning Equipment is estimated to increase from US\$ million in 2022 to US\$ million by 2029, at a CAGR of % from 2023 through 2029.

Europe market for PET Bottle Piece Cleaning Equipment is estimated to increase from US\$ million in 2022 to US\$ million by 2029, at a CAGR of % from 2023 through 2029.

Global key PET Bottle Piece Cleaning Equipment players cover Newell Rubbermaid, Nilfisk, Tennant, SCREEN, Tokyo Electron, PNC Process Systems, NAURA Technology Group, ACM Research and Ferrotec, etc. In terms of revenue, the global two largest companies occupied for a share nearly % in 2022.

This report presents a comprehensive overview, market shares, and growth opportunities of PET Bottle Piece Cleaning Equipment market by product type, application, key manufacturers and key regions and countries.

Market Segmentation:

Segmentation by type

by Product Type

PET Bottle De-labeling Machine

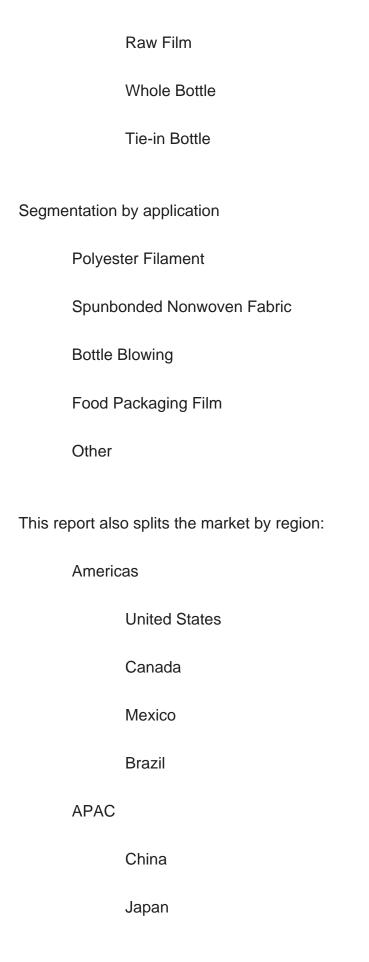
PET Bottle Crusher

PET Rinse Tank

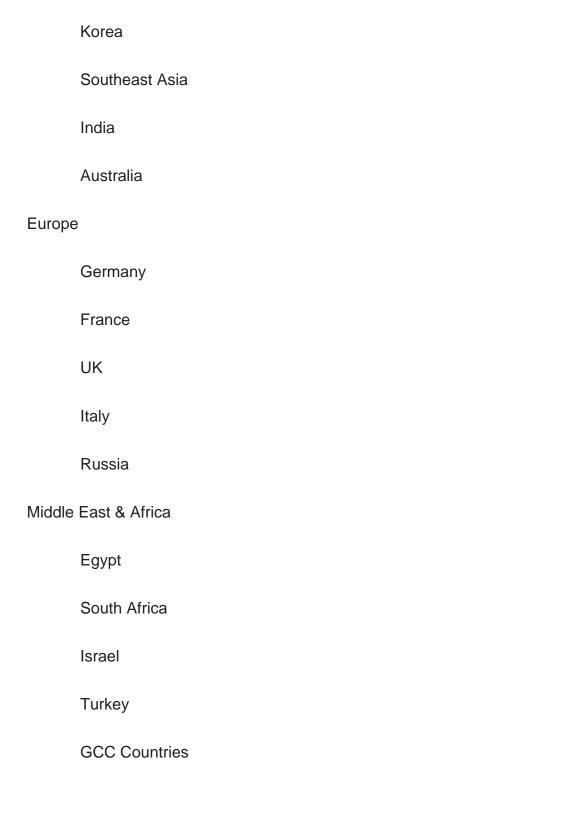
PET Horizontal Dehydrator

by PET Bottle





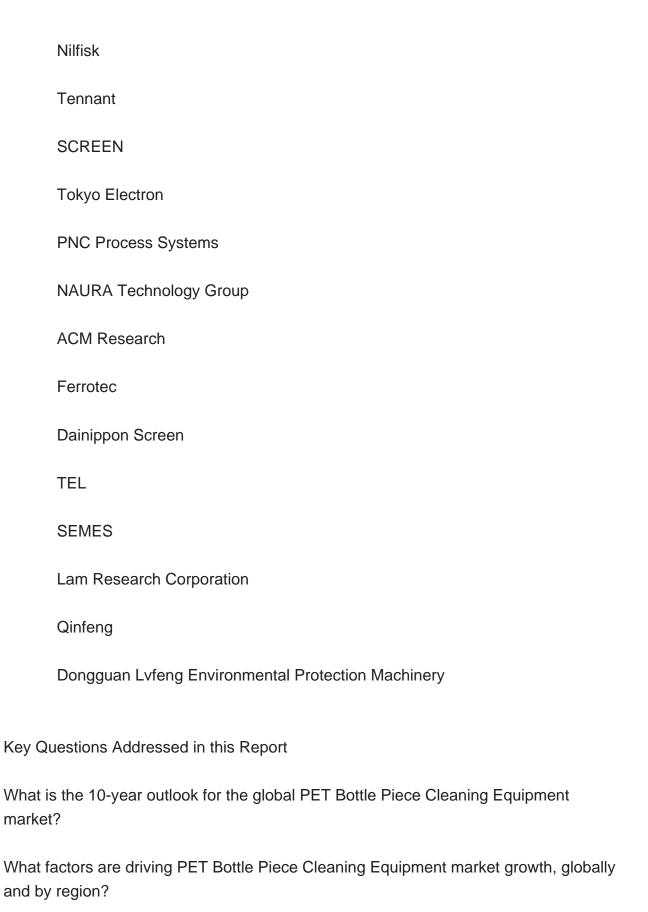




The below companies that are profiled have been selected based on inputs gathered from primary experts and analyzing the company's coverage, product portfolio, its market penetration.

Newell Rubbermaid





Which technologies are poised for the fastest growth by market and region?



How do PET Bottle Piece Cleaning Equipment market opportunities vary by end market size?

How does PET Bottle Piece Cleaning Equipment break out type, application?

What are the influences of COVID-19 and Russia-Ukraine war?



Contents

1 SCOPE OF THE REPORT

- 1.1 Market Introduction
- 1.2 Years Considered
- 1.3 Research Objectives
- 1.4 Market Research Methodology
- 1.5 Research Process and Data Source
- 1.6 Economic Indicators
- 1.7 Currency Considered
- 1.8 Market Estimation Caveats

2 EXECUTIVE SUMMARY

- 2.1 World Market Overview
 - 2.1.1 Global PET Bottle Piece Cleaning Equipment Annual Sales 2018-2029
- 2.1.2 World Current & Future Analysis for PET Bottle Piece Cleaning Equipment by Geographic Region, 2018, 2022 & 2029
- 2.1.3 World Current & Future Analysis for PET Bottle Piece Cleaning Equipment by Country/Region, 2018, 2022 & 2029
- 2.2 PET Bottle Piece Cleaning Equipment Segment by Type
 - 2.2.1 PET Bottle De-labeling Machine
 - 2.2.2 PET Bottle Crusher
 - 2.2.3 PET Rinse Tank
 - 2.2.4 PET Horizontal Dehydrator
- 2.3 PET Bottle Piece Cleaning Equipment Sales by Type
- 2.3.1 Global PET Bottle Piece Cleaning Equipment Sales Market Share by Type (2018-2023)
- 2.3.2 Global PET Bottle Piece Cleaning Equipment Revenue and Market Share by Type (2018-2023)
 - 2.3.3 Global PET Bottle Piece Cleaning Equipment Sale Price by Type (2018-2023)
- 2.4 PET Bottle Piece Cleaning Equipment Segment by Application
 - 2.4.1 Polyester Filament
 - 2.4.2 Spunbonded Nonwoven Fabric
 - 2.4.3 Bottle Blowing
 - 2.4.4 Food Packaging Film
 - 2.4.5 Other
- 2.5 PET Bottle Piece Cleaning Equipment Sales by Application



- 2.5.1 Global PET Bottle Piece Cleaning Equipment Sale Market Share by Application (2018-2023)
- 2.5.2 Global PET Bottle Piece Cleaning Equipment Revenue and Market Share by Application (2018-2023)
- 2.5.3 Global PET Bottle Piece Cleaning Equipment Sale Price by Application (2018-2023)

3 GLOBAL PET BOTTLE PIECE CLEANING EQUIPMENT BY COMPANY

- 3.1 Global PET Bottle Piece Cleaning Equipment Breakdown Data by Company
- 3.1.1 Global PET Bottle Piece Cleaning Equipment Annual Sales by Company (2018-2023)
- 3.1.2 Global PET Bottle Piece Cleaning Equipment Sales Market Share by Company (2018-2023)
- 3.2 Global PET Bottle Piece Cleaning Equipment Annual Revenue by Company (2018-2023)
 - 3.2.1 Global PET Bottle Piece Cleaning Equipment Revenue by Company (2018-2023)
- 3.2.2 Global PET Bottle Piece Cleaning Equipment Revenue Market Share by Company (2018-2023)
- 3.3 Global PET Bottle Piece Cleaning Equipment Sale Price by Company
- 3.4 Key Manufacturers PET Bottle Piece Cleaning Equipment Producing Area Distribution, Sales Area, Product Type
- 3.4.1 Key Manufacturers PET Bottle Piece Cleaning Equipment Product Location Distribution
- 3.4.2 Players PET Bottle Piece Cleaning Equipment Products Offered
- 3.5 Market Concentration Rate Analysis
 - 3.5.1 Competition Landscape Analysis
 - 3.5.2 Concentration Ratio (CR3, CR5 and CR10) & (2018-2023)
- 3.6 New Products and Potential Entrants
- 3.7 Mergers & Acquisitions, Expansion

4 WORLD HISTORIC REVIEW FOR PET BOTTLE PIECE CLEANING EQUIPMENT BY GEOGRAPHIC REGION

- 4.1 World Historic PET Bottle Piece Cleaning Equipment Market Size by Geographic Region (2018-2023)
- 4.1.1 Global PET Bottle Piece Cleaning Equipment Annual Sales by Geographic Region (2018-2023)
- 4.1.2 Global PET Bottle Piece Cleaning Equipment Annual Revenue by Geographic



Region (2018-2023)

- 4.2 World Historic PET Bottle Piece Cleaning Equipment Market Size by Country/Region (2018-2023)
- 4.2.1 Global PET Bottle Piece Cleaning Equipment Annual Sales by Country/Region (2018-2023)
- 4.2.2 Global PET Bottle Piece Cleaning Equipment Annual Revenue by Country/Region (2018-2023)
- 4.3 Americas PET Bottle Piece Cleaning Equipment Sales Growth
- 4.4 APAC PET Bottle Piece Cleaning Equipment Sales Growth
- 4.5 Europe PET Bottle Piece Cleaning Equipment Sales Growth
- 4.6 Middle East & Africa PET Bottle Piece Cleaning Equipment Sales Growth

5 AMERICAS

- 5.1 Americas PET Bottle Piece Cleaning Equipment Sales by Country
- 5.1.1 Americas PET Bottle Piece Cleaning Equipment Sales by Country (2018-2023)
- 5.1.2 Americas PET Bottle Piece Cleaning Equipment Revenue by Country (2018-2023)
- 5.2 Americas PET Bottle Piece Cleaning Equipment Sales by Type
- 5.3 Americas PET Bottle Piece Cleaning Equipment Sales by Application
- 5.4 United States
- 5.5 Canada
- 5.6 Mexico
- 5.7 Brazil

6 APAC

- 6.1 APAC PET Bottle Piece Cleaning Equipment Sales by Region
 - 6.1.1 APAC PET Bottle Piece Cleaning Equipment Sales by Region (2018-2023)
- 6.1.2 APAC PET Bottle Piece Cleaning Equipment Revenue by Region (2018-2023)
- 6.2 APAC PET Bottle Piece Cleaning Equipment Sales by Type
- 6.3 APAC PET Bottle Piece Cleaning Equipment Sales by Application
- 6.4 China
- 6.5 Japan
- 6.6 South Korea
- 6.7 Southeast Asia
- 6.8 India
- 6.9 Australia
- 6.10 China Taiwan



7 EUROPE

- 7.1 Europe PET Bottle Piece Cleaning Equipment by Country
 - 7.1.1 Europe PET Bottle Piece Cleaning Equipment Sales by Country (2018-2023)
- 7.1.2 Europe PET Bottle Piece Cleaning Equipment Revenue by Country (2018-2023)
- 7.2 Europe PET Bottle Piece Cleaning Equipment Sales by Type
- 7.3 Europe PET Bottle Piece Cleaning Equipment Sales by Application
- 7.4 Germany
- 7.5 France
- 7.6 UK
- 7.7 Italy
- 7.8 Russia

8 MIDDLE EAST & AFRICA

- 8.1 Middle East & Africa PET Bottle Piece Cleaning Equipment by Country
- 8.1.1 Middle East & Africa PET Bottle Piece Cleaning Equipment Sales by Country (2018-2023)
- 8.1.2 Middle East & Africa PET Bottle Piece Cleaning Equipment Revenue by Country (2018-2023)
- 8.2 Middle East & Africa PET Bottle Piece Cleaning Equipment Sales by Type
- 8.3 Middle East & Africa PET Bottle Piece Cleaning Equipment Sales by Application
- 8.4 Egypt
- 8.5 South Africa
- 8.6 Israel
- 8.7 Turkey
- 8.8 GCC Countries

9 MARKET DRIVERS, CHALLENGES AND TRENDS

- 9.1 Market Drivers & Growth Opportunities
- 9.2 Market Challenges & Risks
- 9.3 Industry Trends

10 MANUFACTURING COST STRUCTURE ANALYSIS

- 10.1 Raw Material and Suppliers
- 10.2 Manufacturing Cost Structure Analysis of PET Bottle Piece Cleaning Equipment



- 10.3 Manufacturing Process Analysis of PET Bottle Piece Cleaning Equipment
- 10.4 Industry Chain Structure of PET Bottle Piece Cleaning Equipment

11 MARKETING, DISTRIBUTORS AND CUSTOMER

- 11.1 Sales Channel
 - 11.1.1 Direct Channels
 - 11.1.2 Indirect Channels
- 11.2 PET Bottle Piece Cleaning Equipment Distributors
- 11.3 PET Bottle Piece Cleaning Equipment Customer

12 WORLD FORECAST REVIEW FOR PET BOTTLE PIECE CLEANING EQUIPMENT BY GEOGRAPHIC REGION

- 12.1 Global PET Bottle Piece Cleaning Equipment Market Size Forecast by Region
- 12.1.1 Global PET Bottle Piece Cleaning Equipment Forecast by Region (2024-2029)
- 12.1.2 Global PET Bottle Piece Cleaning Equipment Annual Revenue Forecast by Region (2024-2029)
- 12.2 Americas Forecast by Country
- 12.3 APAC Forecast by Region
- 12.4 Europe Forecast by Country
- 12.5 Middle East & Africa Forecast by Country
- 12.6 Global PET Bottle Piece Cleaning Equipment Forecast by Type
- 12.7 Global PET Bottle Piece Cleaning Equipment Forecast by Application

13 KEY PLAYERS ANALYSIS

- 13.1 Newell Rubbermaid
 - 13.1.1 Newell Rubbermaid Company Information
- 13.1.2 Newell Rubbermaid PET Bottle Piece Cleaning Equipment Product Portfolios and Specifications
- 13.1.3 Newell Rubbermaid PET Bottle Piece Cleaning Equipment Sales, Revenue, Price and Gross Margin (2018-2023)
 - 13.1.4 Newell Rubbermaid Main Business Overview
 - 13.1.5 Newell Rubbermaid Latest Developments
- 13.2 Nilfisk
 - 13.2.1 Nilfisk Company Information
- 13.2.2 Nilfisk PET Bottle Piece Cleaning Equipment Product Portfolios and Specifications



- 13.2.3 Nilfisk PET Bottle Piece Cleaning Equipment Sales, Revenue, Price and Gross Margin (2018-2023)
 - 13.2.4 Nilfisk Main Business Overview
 - 13.2.5 Nilfisk Latest Developments
- 13.3 Tennant
 - 13.3.1 Tennant Company Information
- 13.3.2 Tennant PET Bottle Piece Cleaning Equipment Product Portfolios and Specifications
- 13.3.3 Tennant PET Bottle Piece Cleaning Equipment Sales, Revenue, Price and Gross Margin (2018-2023)
 - 13.3.4 Tennant Main Business Overview
 - 13.3.5 Tennant Latest Developments
- 13.4 SCREEN
 - 13.4.1 SCREEN Company Information
- 13.4.2 SCREEN PET Bottle Piece Cleaning Equipment Product Portfolios and Specifications
- 13.4.3 SCREEN PET Bottle Piece Cleaning Equipment Sales, Revenue, Price and Gross Margin (2018-2023)
 - 13.4.4 SCREEN Main Business Overview
 - 13.4.5 SCREEN Latest Developments
- 13.5 Tokyo Electron
 - 13.5.1 Tokyo Electron Company Information
- 13.5.2 Tokyo Electron PET Bottle Piece Cleaning Equipment Product Portfolios and Specifications
- 13.5.3 Tokyo Electron PET Bottle Piece Cleaning Equipment Sales, Revenue, Price and Gross Margin (2018-2023)
 - 13.5.4 Tokyo Electron Main Business Overview
 - 13.5.5 Tokyo Electron Latest Developments
- 13.6 PNC Process Systems
 - 13.6.1 PNC Process Systems Company Information
- 13.6.2 PNC Process Systems PET Bottle Piece Cleaning Equipment Product
- Portfolios and Specifications
- 13.6.3 PNC Process Systems PET Bottle Piece Cleaning Equipment Sales, Revenue, Price and Gross Margin (2018-2023)
 - 13.6.4 PNC Process Systems Main Business Overview
 - 13.6.5 PNC Process Systems Latest Developments
- 13.7 NAURA Technology Group
 - 13.7.1 NAURA Technology Group Company Information
- 13.7.2 NAURA Technology Group PET Bottle Piece Cleaning Equipment Product



Portfolios and Specifications

13.7.3 NAURA Technology Group PET Bottle Piece Cleaning Equipment Sales,

Revenue, Price and Gross Margin (2018-2023)

13.7.4 NAURA Technology Group Main Business Overview

13.7.5 NAURA Technology Group Latest Developments

13.8 ACM Research

13.8.1 ACM Research Company Information

13.8.2 ACM Research PET Bottle Piece Cleaning Equipment Product Portfolios and Specifications

13.8.3 ACM Research PET Bottle Piece Cleaning Equipment Sales, Revenue, Price and Gross Margin (2018-2023)

13.8.4 ACM Research Main Business Overview

13.8.5 ACM Research Latest Developments

13.9 Ferrotec

13.9.1 Ferrotec Company Information

13.9.2 Ferrotec PET Bottle Piece Cleaning Equipment Product Portfolios and Specifications

13.9.3 Ferrotec PET Bottle Piece Cleaning Equipment Sales, Revenue, Price and Gross Margin (2018-2023)

13.9.4 Ferrotec Main Business Overview

13.9.5 Ferrotec Latest Developments

13.10 Dainippon Screen

13.10.1 Dainippon Screen Company Information

13.10.2 Dainippon Screen PET Bottle Piece Cleaning Equipment Product Portfolios and Specifications

13.10.3 Dainippon Screen PET Bottle Piece Cleaning Equipment Sales, Revenue, Price and Gross Margin (2018-2023)

13.10.4 Dainippon Screen Main Business Overview

13.10.5 Dainippon Screen Latest Developments

13.11 TEL

13.11.1 TEL Company Information

13.11.2 TEL PET Bottle Piece Cleaning Equipment Product Portfolios and Specifications

13.11.3 TEL PET Bottle Piece Cleaning Equipment Sales, Revenue, Price and Gross Margin (2018-2023)

13.11.4 TEL Main Business Overview

13.11.5 TEL Latest Developments

13.12 **SEMES**

13.12.1 SEMES Company Information



- 13.12.2 SEMES PET Bottle Piece Cleaning Equipment Product Portfolios and Specifications
- 13.12.3 SEMES PET Bottle Piece Cleaning Equipment Sales, Revenue, Price and Gross Margin (2018-2023)
 - 13.12.4 SEMES Main Business Overview
 - 13.12.5 SEMES Latest Developments
- 13.13 Lam Research Corporation
 - 13.13.1 Lam Research Corporation Company Information
- 13.13.2 Lam Research Corporation PET Bottle Piece Cleaning Equipment Product Portfolios and Specifications
- 13.13.3 Lam Research Corporation PET Bottle Piece Cleaning Equipment Sales, Revenue, Price and Gross Margin (2018-2023)
- 13.13.4 Lam Research Corporation Main Business Overview
- 13.13.5 Lam Research Corporation Latest Developments
- 13.14 Qinfeng
 - 13.14.1 Qinfeng Company Information
- 13.14.2 Qinfeng PET Bottle Piece Cleaning Equipment Product Portfolios and Specifications
- 13.14.3 Qinfeng PET Bottle Piece Cleaning Equipment Sales, Revenue, Price and Gross Margin (2018-2023)
 - 13.14.4 Qinfeng Main Business Overview
 - 13.14.5 Qinfeng Latest Developments
- 13.15 Dongguan Lyfeng Environmental Protection Machinery
- 13.15.1 Dongguan Lyfeng Environmental Protection Machinery Company Information
- 13.15.2 Dongguan Lvfeng Environmental Protection Machinery PET Bottle Piece
- Cleaning Equipment Product Portfolios and Specifications
- 13.15.3 Dongguan Lvfeng Environmental Protection Machinery PET Bottle Piece Cleaning Equipment Sales, Revenue, Price and Gross Margin (2018-2023)
- 13.15.4 Dongguan Lvfeng Environmental Protection Machinery Main Business Overview
 - 13.15.5 Dongguan Lyfeng Environmental Protection Machinery Latest Developments

14 RESEARCH FINDINGS AND CONCLUSION



List Of Tables

LIST OF TABLES

Table 1. PET Bottle Piece Cleaning Equipment Annual Sales CAGR by Geographic Region (2018, 2022 & 2029) & (\$ millions)

Table 2. PET Bottle Piece Cleaning Equipment Annual Sales CAGR by Country/Region (2018, 2022 & 2029) & (\$ millions)

Table 3. Major Players of PET Bottle De-labeling Machine

Table 4. Major Players of PET Bottle Crusher

Table 5. Major Players of PET Rinse Tank

Table 6. Major Players of PET Horizontal Dehydrator

Table 7. Global PET Bottle Piece Cleaning Equipment Sales by Type (2018-2023) & (K Units)

Table 8. Global PET Bottle Piece Cleaning Equipment Sales Market Share by Type (2018-2023)

Table 9. Global PET Bottle Piece Cleaning Equipment Revenue by Type (2018-2023) & (\$ million)

Table 10. Global PET Bottle Piece Cleaning Equipment Revenue Market Share by Type (2018-2023)

Table 11. Global PET Bottle Piece Cleaning Equipment Sale Price by Type (2018-2023) & (US\$/Unit)

Table 12. Global PET Bottle Piece Cleaning Equipment Sales by Application (2018-2023) & (K Units)

Table 13. Global PET Bottle Piece Cleaning Equipment Sales Market Share by Application (2018-2023)

Table 14. Global PET Bottle Piece Cleaning Equipment Revenue by Application (2018-2023)

Table 15. Global PET Bottle Piece Cleaning Equipment Revenue Market Share by Application (2018-2023)

Table 16. Global PET Bottle Piece Cleaning Equipment Sale Price by Application (2018-2023) & (US\$/Unit)

Table 17. Global PET Bottle Piece Cleaning Equipment Sales by Company (2018-2023) & (K Units)

Table 18. Global PET Bottle Piece Cleaning Equipment Sales Market Share by Company (2018-2023)

Table 19. Global PET Bottle Piece Cleaning Equipment Revenue by Company (2018-2023) (\$ Millions)

Table 20. Global PET Bottle Piece Cleaning Equipment Revenue Market Share by



Company (2018-2023)

Table 21. Global PET Bottle Piece Cleaning Equipment Sale Price by Company (2018-2023) & (US\$/Unit)

Table 22. Key Manufacturers PET Bottle Piece Cleaning Equipment Producing Area Distribution and Sales Area

Table 23. Players PET Bottle Piece Cleaning Equipment Products Offered

Table 24. PET Bottle Piece Cleaning Equipment Concentration Ratio (CR3, CR5 and CR10) & (2018-2023)

Table 25. New Products and Potential Entrants

Table 26. Mergers & Acquisitions, Expansion

Table 27. Global PET Bottle Piece Cleaning Equipment Sales by Geographic Region (2018-2023) & (K Units)

Table 28. Global PET Bottle Piece Cleaning Equipment Sales Market Share Geographic Region (2018-2023)

Table 29. Global PET Bottle Piece Cleaning Equipment Revenue by Geographic Region (2018-2023) & (\$ millions)

Table 30. Global PET Bottle Piece Cleaning Equipment Revenue Market Share by Geographic Region (2018-2023)

Table 31. Global PET Bottle Piece Cleaning Equipment Sales by Country/Region (2018-2023) & (K Units)

Table 32. Global PET Bottle Piece Cleaning Equipment Sales Market Share by Country/Region (2018-2023)

Table 33. Global PET Bottle Piece Cleaning Equipment Revenue by Country/Region (2018-2023) & (\$ millions)

Table 34. Global PET Bottle Piece Cleaning Equipment Revenue Market Share by Country/Region (2018-2023)

Table 35. Americas PET Bottle Piece Cleaning Equipment Sales by Country (2018-2023) & (K Units)

Table 36. Americas PET Bottle Piece Cleaning Equipment Sales Market Share by Country (2018-2023)

Table 37. Americas PET Bottle Piece Cleaning Equipment Revenue by Country (2018-2023) & (\$ Millions)

Table 38. Americas PET Bottle Piece Cleaning Equipment Revenue Market Share by Country (2018-2023)

Table 39. Americas PET Bottle Piece Cleaning Equipment Sales by Type (2018-2023) & (K Units)

Table 40. Americas PET Bottle Piece Cleaning Equipment Sales by Application (2018-2023) & (K Units)

Table 41. APAC PET Bottle Piece Cleaning Equipment Sales by Region (2018-2023) &



(K Units)

Table 42. APAC PET Bottle Piece Cleaning Equipment Sales Market Share by Region (2018-2023)

Table 43. APAC PET Bottle Piece Cleaning Equipment Revenue by Region (2018-2023) & (\$ Millions)

Table 44. APAC PET Bottle Piece Cleaning Equipment Revenue Market Share by Region (2018-2023)

Table 45. APAC PET Bottle Piece Cleaning Equipment Sales by Type (2018-2023) & (K Units)

Table 46. APAC PET Bottle Piece Cleaning Equipment Sales by Application (2018-2023) & (K Units)

Table 47. Europe PET Bottle Piece Cleaning Equipment Sales by Country (2018-2023) & (K Units)

Table 48. Europe PET Bottle Piece Cleaning Equipment Sales Market Share by Country (2018-2023)

Table 49. Europe PET Bottle Piece Cleaning Equipment Revenue by Country (2018-2023) & (\$ Millions)

Table 50. Europe PET Bottle Piece Cleaning Equipment Revenue Market Share by Country (2018-2023)

Table 51. Europe PET Bottle Piece Cleaning Equipment Sales by Type (2018-2023) & (K Units)

Table 52. Europe PET Bottle Piece Cleaning Equipment Sales by Application (2018-2023) & (K Units)

Table 53. Middle East & Africa PET Bottle Piece Cleaning Equipment Sales by Country (2018-2023) & (K Units)

Table 54. Middle East & Africa PET Bottle Piece Cleaning Equipment Sales Market Share by Country (2018-2023)

Table 55. Middle East & Africa PET Bottle Piece Cleaning Equipment Revenue by Country (2018-2023) & (\$ Millions)

Table 56. Middle East & Africa PET Bottle Piece Cleaning Equipment Revenue Market Share by Country (2018-2023)

Table 57. Middle East & Africa PET Bottle Piece Cleaning Equipment Sales by Type (2018-2023) & (K Units)

Table 58. Middle East & Africa PET Bottle Piece Cleaning Equipment Sales by Application (2018-2023) & (K Units)

Table 59. Key Market Drivers & Growth Opportunities of PET Bottle Piece Cleaning Equipment

Table 60. Key Market Challenges & Risks of PET Bottle Piece Cleaning Equipment Table 61. Key Industry Trends of PET Bottle Piece Cleaning Equipment



- Table 62. PET Bottle Piece Cleaning Equipment Raw Material
- Table 63. Key Suppliers of Raw Materials
- Table 64. PET Bottle Piece Cleaning Equipment Distributors List
- Table 65. PET Bottle Piece Cleaning Equipment Customer List
- Table 66. Global PET Bottle Piece Cleaning Equipment Sales Forecast by Region (2024-2029) & (K Units)
- Table 67. Global PET Bottle Piece Cleaning Equipment Revenue Forecast by Region (2024-2029) & (\$ millions)
- Table 68. Americas PET Bottle Piece Cleaning Equipment Sales Forecast by Country (2024-2029) & (K Units)
- Table 69. Americas PET Bottle Piece Cleaning Equipment Revenue Forecast by Country (2024-2029) & (\$ millions)
- Table 70. APAC PET Bottle Piece Cleaning Equipment Sales Forecast by Region (2024-2029) & (K Units)
- Table 71. APAC PET Bottle Piece Cleaning Equipment Revenue Forecast by Region (2024-2029) & (\$ millions)
- Table 72. Europe PET Bottle Piece Cleaning Equipment Sales Forecast by Country (2024-2029) & (K Units)
- Table 73. Europe PET Bottle Piece Cleaning Equipment Revenue Forecast by Country (2024-2029) & (\$ millions)
- Table 74. Middle East & Africa PET Bottle Piece Cleaning Equipment Sales Forecast by Country (2024-2029) & (K Units)
- Table 75. Middle East & Africa PET Bottle Piece Cleaning Equipment Revenue Forecast by Country (2024-2029) & (\$ millions)
- Table 76. Global PET Bottle Piece Cleaning Equipment Sales Forecast by Type (2024-2029) & (K Units)
- Table 77. Global PET Bottle Piece Cleaning Equipment Revenue Forecast by Type (2024-2029) & (\$ Millions)
- Table 78. Global PET Bottle Piece Cleaning Equipment Sales Forecast by Application (2024-2029) & (K Units)
- Table 79. Global PET Bottle Piece Cleaning Equipment Revenue Forecast by Application (2024-2029) & (\$ Millions)
- Table 80. Newell Rubbermaid Basic Information, PET Bottle Piece Cleaning Equipment Manufacturing Base, Sales Area and Its Competitors
- Table 81. Newell Rubbermaid PET Bottle Piece Cleaning Equipment Product Portfolios and Specifications
- Table 82. Newell Rubbermaid PET Bottle Piece Cleaning Equipment Sales (K Units),
- Revenue (\$ Million), Price (US\$/Unit) and Gross Margin (2018-2023)
- Table 83. Newell Rubbermaid Main Business



Table 84. Newell Rubbermaid Latest Developments

Table 85. Nilfisk Basic Information, PET Bottle Piece Cleaning Equipment

Manufacturing Base, Sales Area and Its Competitors

Table 86. Nilfisk PET Bottle Piece Cleaning Equipment Product Portfolios and Specifications

Table 87. Nilfisk PET Bottle Piece Cleaning Equipment Sales (K Units), Revenue (\$

Million), Price (US\$/Unit) and Gross Margin (2018-2023)

Table 88. Nilfisk Main Business

Table 89. Nilfisk Latest Developments

Table 90. Tennant Basic Information, PET Bottle Piece Cleaning Equipment

Manufacturing Base, Sales Area and Its Competitors

Table 91. Tennant PET Bottle Piece Cleaning Equipment Product Portfolios and Specifications

Table 92. Tennant PET Bottle Piece Cleaning Equipment Sales (K Units), Revenue (\$

Million), Price (US\$/Unit) and Gross Margin (2018-2023)

Table 93. Tennant Main Business

Table 94. Tennant Latest Developments

Table 95. SCREEN Basic Information, PET Bottle Piece Cleaning Equipment

Manufacturing Base, Sales Area and Its Competitors

Table 96. SCREEN PET Bottle Piece Cleaning Equipment Product Portfolios and

Specifications

Table 97. SCREEN PET Bottle Piece Cleaning Equipment Sales (K Units), Revenue (\$

Million), Price (US\$/Unit) and Gross Margin (2018-2023)

Table 98. SCREEN Main Business

Table 99. SCREEN Latest Developments

Table 100. Tokyo Electron Basic Information, PET Bottle Piece Cleaning Equipment

Manufacturing Base, Sales Area and Its Competitors

Table 101. Tokyo Electron PET Bottle Piece Cleaning Equipment Product Portfolios and

Specifications

Table 102. Tokyo Electron PET Bottle Piece Cleaning Equipment Sales (K Units),

Revenue (\$ Million), Price (US\$/Unit) and Gross Margin (2018-2023)

Table 103. Tokyo Electron Main Business

Table 104. Tokyo Electron Latest Developments

Table 105. PNC Process Systems Basic Information, PET Bottle Piece Cleaning

Equipment Manufacturing Base, Sales Area and Its Competitors

Table 106. PNC Process Systems PET Bottle Piece Cleaning Equipment Product

Portfolios and Specifications

Table 107. PNC Process Systems PET Bottle Piece Cleaning Equipment Sales (K

Units), Revenue (\$ Million), Price (US\$/Unit) and Gross Margin (2018-2023)



Table 108. PNC Process Systems Main Business

Table 109. PNC Process Systems Latest Developments

Table 110. NAURA Technology Group Basic Information, PET Bottle Piece Cleaning

Equipment Manufacturing Base, Sales Area and Its Competitors

Table 111. NAURA Technology Group PET Bottle Piece Cleaning Equipment Product Portfolios and Specifications

Table 112. NAURA Technology Group PET Bottle Piece Cleaning Equipment Sales (K

Units), Revenue (\$ Million), Price (US\$/Unit) and Gross Margin (2018-2023)

Table 113. NAURA Technology Group Main Business

Table 114. NAURA Technology Group Latest Developments

Table 115. ACM Research Basic Information, PET Bottle Piece Cleaning Equipment

Manufacturing Base, Sales Area and Its Competitors

Table 116. ACM Research PET Bottle Piece Cleaning Equipment Product Portfolios and Specifications

Table 117. ACM Research PET Bottle Piece Cleaning Equipment Sales (K Units),

Revenue (\$ Million), Price (US\$/Unit) and Gross Margin (2018-2023)

Table 118. ACM Research Main Business

Table 119. ACM Research Latest Developments

Table 120. Ferrotec Basic Information, PET Bottle Piece Cleaning Equipment

Manufacturing Base, Sales Area and Its Competitors

Table 121. Ferrotec PET Bottle Piece Cleaning Equipment Product Portfolios and Specifications

Table 122. Ferrotec PET Bottle Piece Cleaning Equipment Sales (K Units), Revenue (\$

Million), Price (US\$/Unit) and Gross Margin (2018-2023)

Table 123. Ferrotec Main Business

Table 124. Ferrotec Latest Developments

Table 125. Dainippon Screen Basic Information, PET Bottle Piece Cleaning Equipment

Manufacturing Base, Sales Area and Its Competitors

Table 126. Dainippon Screen PET Bottle Piece Cleaning Equipment Product Portfolios

and Specifications

Table 127. Dainippon Screen PET Bottle Piece Cleaning Equipment Sales (K Units),

Revenue (\$ Million), Price (US\$/Unit) and Gross Margin (2018-2023)

Table 128. Dainippon Screen Main Business

Table 129. Dainippon Screen Latest Developments

Table 130. TEL Basic Information, PET Bottle Piece Cleaning Equipment Manufacturing

Base, Sales Area and Its Competitors

Table 131. TEL PET Bottle Piece Cleaning Equipment Product Portfolios and

Specifications

Table 132. TEL PET Bottle Piece Cleaning Equipment Sales (K Units), Revenue (\$



Million), Price (US\$/Unit) and Gross Margin (2018-2023)

Table 133. TEL Main Business

Table 134. TEL Latest Developments

Table 135. SEMES Basic Information, PET Bottle Piece Cleaning Equipment

Manufacturing Base, Sales Area and Its Competitors

Table 136. SEMES PET Bottle Piece Cleaning Equipment Product Portfolios and Specifications

Table 137. SEMES PET Bottle Piece Cleaning Equipment Sales (K Units), Revenue (\$ Million), Price (US\$/Unit) and Gross Margin (2018-2023)

Table 138. SEMES Main Business

Table 139. SEMES Latest Developments

Table 140. Lam Research Corporation Basic Information, PET Bottle Piece Cleaning Equipment Manufacturing Base, Sales Area and Its Competitors

Table 141. Lam Research Corporation PET Bottle Piece Cleaning Equipment Product Portfolios and Specifications

Table 142. Lam Research Corporation PET Bottle Piece Cleaning Equipment Sales (K Units), Revenue (\$ Million), Price (US\$/Unit) and Gross Margin (2018-2023)

Table 143. Lam Research Corporation Main Business

Table 144. Lam Research Corporation Latest Developments

Table 145. Qinfeng Basic Information, PET Bottle Piece Cleaning Equipment Manufacturing Base. Sales Area and Its Competitors

Table 146. Qinfeng PET Bottle Piece Cleaning Equipment Product Portfolios and Specifications

Table 147. Qinfeng PET Bottle Piece Cleaning Equipment Sales (K Units), Revenue (\$ Million), Price (US\$/Unit) and Gross Margin (2018-2023)

Table 148. Qinfeng Main Business

Table 149. Qinfeng Latest Developments

Table 150. Dongguan Lvfeng Environmental Protection Machinery Basic Information, PET Bottle Piece Cleaning Equipment Manufacturing Base, Sales Area and Its Competitors

Table 151. Dongguan Lvfeng Environmental Protection Machinery PET Bottle Piece Cleaning Equipment Product Portfolios and Specifications

Table 152. Dongguan Lvfeng Environmental Protection Machinery PET Bottle Piece Cleaning Equipment Sales (K Units), Revenue (\$ Million), Price (US\$/Unit) and Gross Margin (2018-2023)

Table 153. Dongguan Lyfeng Environmental Protection Machinery Main Business

Table 154. Dongguan Lyfeng Environmental Protection Machinery Latest Developments



List Of Figures

LIST OF FIGURES

- Figure 1. Picture of PET Bottle Piece Cleaning Equipment
- Figure 2. PET Bottle Piece Cleaning Equipment Report Years Considered
- Figure 3. Research Objectives
- Figure 4. Research Methodology
- Figure 5. Research Process and Data Source
- Figure 6. Global PET Bottle Piece Cleaning Equipment Sales Growth Rate 2018-2029 (K Units)
- Figure 7. Global PET Bottle Piece Cleaning Equipment Revenue Growth Rate 2018-2029 (\$ Millions)
- Figure 8. PET Bottle Piece Cleaning Equipment Sales by Region (2018, 2022 & 2029) & (\$ Millions)
- Figure 9. Product Picture of PET Bottle De-labeling Machine
- Figure 10. Product Picture of PET Bottle Crusher
- Figure 11. Product Picture of PET Rinse Tank
- Figure 12. Product Picture of PET Horizontal Dehydrator
- Figure 13. Global PET Bottle Piece Cleaning Equipment Sales Market Share by Type in 2022
- Figure 14. Global PET Bottle Piece Cleaning Equipment Revenue Market Share by Type (2018-2023)
- Figure 15. PET Bottle Piece Cleaning Equipment Consumed in Polyester Filament
- Figure 16. Global PET Bottle Piece Cleaning Equipment Market: Polyester Filament (2018-2023) & (K Units)
- Figure 17. PET Bottle Piece Cleaning Equipment Consumed in Spunbonded Nonwoven Fabric
- Figure 18. Global PET Bottle Piece Cleaning Equipment Market: Spunbonded Nonwoven Fabric (2018-2023) & (K Units)
- Figure 19. PET Bottle Piece Cleaning Equipment Consumed in Bottle Blowing
- Figure 20. Global PET Bottle Piece Cleaning Equipment Market: Bottle Blowing (2018-2023) & (K Units)
- Figure 21. PET Bottle Piece Cleaning Equipment Consumed in Food Packaging Film
- Figure 22. Global PET Bottle Piece Cleaning Equipment Market: Food Packaging Film (2018-2023) & (K Units)
- Figure 23. PET Bottle Piece Cleaning Equipment Consumed in Other
- Figure 24. Global PET Bottle Piece Cleaning Equipment Market: Other (2018-2023) & (K Units)



- Figure 25. Global PET Bottle Piece Cleaning Equipment Sales Market Share by Application (2022)
- Figure 26. Global PET Bottle Piece Cleaning Equipment Revenue Market Share by Application in 2022
- Figure 27. PET Bottle Piece Cleaning Equipment Sales Market by Company in 2022 (K Units)
- Figure 28. Global PET Bottle Piece Cleaning Equipment Sales Market Share by Company in 2022
- Figure 29. PET Bottle Piece Cleaning Equipment Revenue Market by Company in 2022 (\$ Million)
- Figure 30. Global PET Bottle Piece Cleaning Equipment Revenue Market Share by Company in 2022
- Figure 31. Global PET Bottle Piece Cleaning Equipment Sales Market Share by Geographic Region (2018-2023)
- Figure 32. Global PET Bottle Piece Cleaning Equipment Revenue Market Share by Geographic Region in 2022
- Figure 33. Americas PET Bottle Piece Cleaning Equipment Sales 2018-2023 (K Units)
- Figure 34. Americas PET Bottle Piece Cleaning Equipment Revenue 2018-2023 (\$ Millions)
- Figure 35. APAC PET Bottle Piece Cleaning Equipment Sales 2018-2023 (K Units)
- Figure 36. APAC PET Bottle Piece Cleaning Equipment Revenue 2018-2023 (\$ Millions)
- Figure 37. Europe PET Bottle Piece Cleaning Equipment Sales 2018-2023 (K Units)
- Figure 38. Europe PET Bottle Piece Cleaning Equipment Revenue 2018-2023 (\$ Millions)
- Figure 39. Middle East & Africa PET Bottle Piece Cleaning Equipment Sales 2018-2023 (K Units)
- Figure 40. Middle East & Africa PET Bottle Piece Cleaning Equipment Revenue 2018-2023 (\$ Millions)
- Figure 41. Americas PET Bottle Piece Cleaning Equipment Sales Market Share by Country in 2022
- Figure 42. Americas PET Bottle Piece Cleaning Equipment Revenue Market Share by Country in 2022
- Figure 43. Americas PET Bottle Piece Cleaning Equipment Sales Market Share by Type (2018-2023)
- Figure 44. Americas PET Bottle Piece Cleaning Equipment Sales Market Share by Application (2018-2023)
- Figure 45. United States PET Bottle Piece Cleaning Equipment Revenue Growth 2018-2023 (\$ Millions)



- Figure 46. Canada PET Bottle Piece Cleaning Equipment Revenue Growth 2018-2023 (\$ Millions)
- Figure 47. Mexico PET Bottle Piece Cleaning Equipment Revenue Growth 2018-2023 (\$ Millions)
- Figure 48. Brazil PET Bottle Piece Cleaning Equipment Revenue Growth 2018-2023 (\$ Millions)
- Figure 49. APAC PET Bottle Piece Cleaning Equipment Sales Market Share by Region in 2022
- Figure 50. APAC PET Bottle Piece Cleaning Equipment Revenue Market Share by Regions in 2022
- Figure 51. APAC PET Bottle Piece Cleaning Equipment Sales Market Share by Type (2018-2023)
- Figure 52. APAC PET Bottle Piece Cleaning Equipment Sales Market Share by Application (2018-2023)
- Figure 53. China PET Bottle Piece Cleaning Equipment Revenue Growth 2018-2023 (\$ Millions)
- Figure 54. Japan PET Bottle Piece Cleaning Equipment Revenue Growth 2018-2023 (\$ Millions)
- Figure 55. South Korea PET Bottle Piece Cleaning Equipment Revenue Growth 2018-2023 (\$ Millions)
- Figure 56. Southeast Asia PET Bottle Piece Cleaning Equipment Revenue Growth 2018-2023 (\$ Millions)
- Figure 57. India PET Bottle Piece Cleaning Equipment Revenue Growth 2018-2023 (\$ Millions)
- Figure 58. Australia PET Bottle Piece Cleaning Equipment Revenue Growth 2018-2023 (\$ Millions)
- Figure 59. China Taiwan PET Bottle Piece Cleaning Equipment Revenue Growth 2018-2023 (\$ Millions)
- Figure 60. Europe PET Bottle Piece Cleaning Equipment Sales Market Share by Country in 2022
- Figure 61. Europe PET Bottle Piece Cleaning Equipment Revenue Market Share by Country in 2022
- Figure 62. Europe PET Bottle Piece Cleaning Equipment Sales Market Share by Type (2018-2023)
- Figure 63. Europe PET Bottle Piece Cleaning Equipment Sales Market Share by Application (2018-2023)
- Figure 64. Germany PET Bottle Piece Cleaning Equipment Revenue Growth 2018-2023 (\$ Millions)
- Figure 65. France PET Bottle Piece Cleaning Equipment Revenue Growth 2018-2023



(\$ Millions)

Figure 66. UK PET Bottle Piece Cleaning Equipment Revenue Growth 2018-2023 (\$ Millions)

Figure 67. Italy PET Bottle Piece Cleaning Equipment Revenue Growth 2018-2023 (\$ Millions)

Figure 68. Russia PET Bottle Piece Cleaning Equipment Revenue Growth 2018-2023 (\$ Millions)

Figure 69. Middle East & Africa PET Bottle Piece Cleaning Equipment Sales Market Share by Country in 2022

Figure 70. Middle East & Africa PET Bottle Piece Cleaning Equipment Revenue Market Share by Country in 2022

Figure 71. Middle East & Africa PET Bottle Piece Cleaning Equipment Sales Market Share by Type (2018-2023)

Figure 72. Middle East & Africa PET Bottle Piece Cleaning Equipment Sales Market Share by Application (2018-2023)

Figure 73. Egypt PET Bottle Piece Cleaning Equipment Revenue Growth 2018-2023 (\$ Millions)

Figure 74. South Africa PET Bottle Piece Cleaning Equipment Revenue Growth 2018-2023 (\$ Millions)

Figure 75. Israel PET Bottle Piece Cleaning Equipment Revenue Growth 2018-2023 (\$ Millions)

Figure 76. Turkey PET Bottle Piece Cleaning Equipment Revenue Growth 2018-2023 (\$ Millions)

Figure 77. GCC Country PET Bottle Piece Cleaning Equipment Revenue Growth 2018-2023 (\$ Millions)

Figure 78. Manufacturing Cost Structure Analysis of PET Bottle Piece Cleaning Equipment in 2022

Figure 79. Manufacturing Process Analysis of PET Bottle Piece Cleaning Equipment

Figure 80. Industry Chain Structure of PET Bottle Piece Cleaning Equipment

Figure 81. Channels of Distribution

Figure 82. Global PET Bottle Piece Cleaning Equipment Sales Market Forecast by Region (2024-2029)

Figure 83. Global PET Bottle Piece Cleaning Equipment Revenue Market Share Forecast by Region (2024-2029)

Figure 84. Global PET Bottle Piece Cleaning Equipment Sales Market Share Forecast by Type (2024-2029)

Figure 85. Global PET Bottle Piece Cleaning Equipment Revenue Market Share Forecast by Type (2024-2029)

Figure 86. Global PET Bottle Piece Cleaning Equipment Sales Market Share Forecast



by Application (2024-2029)

Figure 87. Global PET Bottle Piece Cleaning Equipment Revenue Market Share Forecast by Application (2024-2029)



I would like to order

Product name: Global PET Bottle Piece Cleaning Equipment Market Growth 2023-2029

Product link: https://marketpublishers.com/r/GE602A9EC703EN.html

Price: US\$ 3,660.00 (Single User License / Electronic Delivery)

If you want to order Corporate License or Hard Copy, please, contact our Customer

Service:

info@marketpublishers.com

Payment

To pay by Credit Card (Visa, MasterCard, American Express, PayPal), please, click button on product page https://marketpublishers.com/r/GE602A9EC703EN.html

To pay by Wire Transfer, please, fill in your contact details in the form below:

First name:	
Last name:	
Email:	
Company:	
Address:	
City:	
Zip code:	
Country:	
Tel:	
Fax:	
Your message:	
	**All fields are required
	Custumer signature

Please, note that by ordering from marketpublishers.com you are agreeing to our Terms & Conditions at https://marketpublishers.com/docs/terms.html

To place an order via fax simply print this form, fill in the information below and fax the completed form to +44 20 7900 3970