

Global Peat Growing Medium Market Growth 2023-2029

https://marketpublishers.com/r/GE8D531EC414EN.html

Date: November 2023

Pages: 135

Price: US\$ 3,660.00 (Single User License)

ID: GE8D531EC414EN

Abstracts

The report requires updating with new data and is sent in 48 hours after order is placed.

According to our LPI (LP Information) latest study, the global Peat Growing Medium market size was valued at US\$ million in 2022. With growing demand in downstream market, the Peat Growing Medium is forecast to a readjusted size of US\$ million by 2029 with a CAGR of % during review period.

The research report highlights the growth potential of the global Peat Growing Medium market. Peat Growing Medium are expected to show stable growth in the future market. However, product differentiation, reducing costs, and supply chain optimization remain crucial for the widespread adoption of Peat Growing Medium. Market players need to invest in research and development, forge strategic partnerships, and align their offerings with evolving consumer preferences to capitalize on the immense opportunities presented by the Peat Growing Medium market.

Key Features:

The report on Peat Growing Medium market reflects various aspects and provide valuable insights into the industry.

Market Size and Growth: The research report provide an overview of the current size and growth of the Peat Growing Medium market. It may include historical data, market segmentation by Type (e.g., Acidic Type, Neutral Type), and regional breakdowns.

Market Drivers and Challenges: The report can identify and analyse the factors driving the growth of the Peat Growing Medium market, such as government regulations,



environmental concerns, technological advancements, and changing consumer preferences. It can also highlight the challenges faced by the industry, including infrastructure limitations, range anxiety, and high upfront costs.

Competitive Landscape: The research report provides analysis of the competitive landscape within the Peat Growing Medium market. It includes profiles of key players, their market share, strategies, and product offerings. The report can also highlight emerging players and their potential impact on the market.

Technological Developments: The research report can delve into the latest technological developments in the Peat Growing Medium industry. This include advancements in Peat Growing Medium technology, Peat Growing Medium new entrants, Peat Growing Medium new investment, and other innovations that are shaping the future of Peat Growing Medium.

Downstream Procumbent Preference: The report can shed light on customer procumbent behaviour and adoption trends in the Peat Growing Medium market. It includes factors influencing customer 'purchasing decisions, preferences for Peat Growing Medium product.

Government Policies and Incentives: The research report analyse the impact of government policies and incentives on the Peat Growing Medium market. This may include an assessment of regulatory frameworks, subsidies, tax incentives, and other measures aimed at promoting Peat Growing Medium market. The report also evaluates the effectiveness of these policies in driving market growth.

Environmental Impact and Sustainability: The research report assess the environmental impact and sustainability aspects of the Peat Growing Medium market.

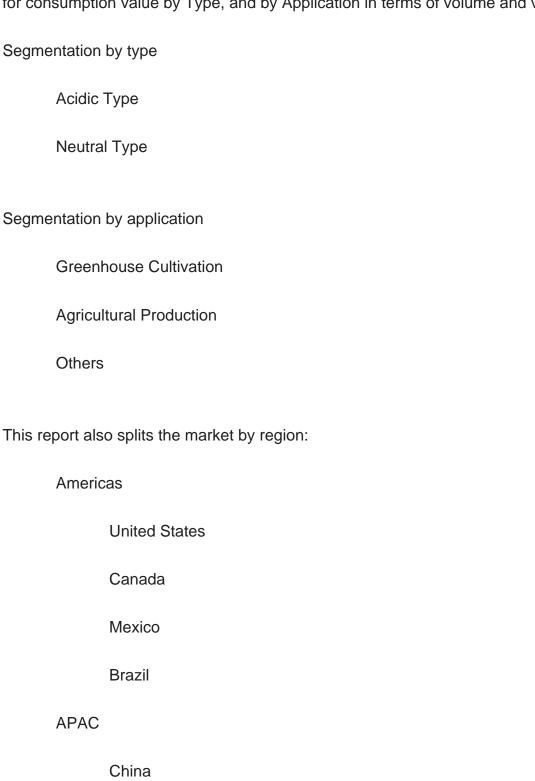
Market Forecasts and Future Outlook: Based on the analysis conducted, the research report provide market forecasts and outlook for the Peat Growing Medium industry. This includes projections of market size, growth rates, regional trends, and predictions on technological advancements and policy developments.

Recommendations and Opportunities: The report conclude with recommendations for industry stakeholders, policymakers, and investors. It highlights potential opportunities for market players to capitalize on emerging trends, overcome challenges, and contribute to the growth and development of the Peat Growing Medium market.



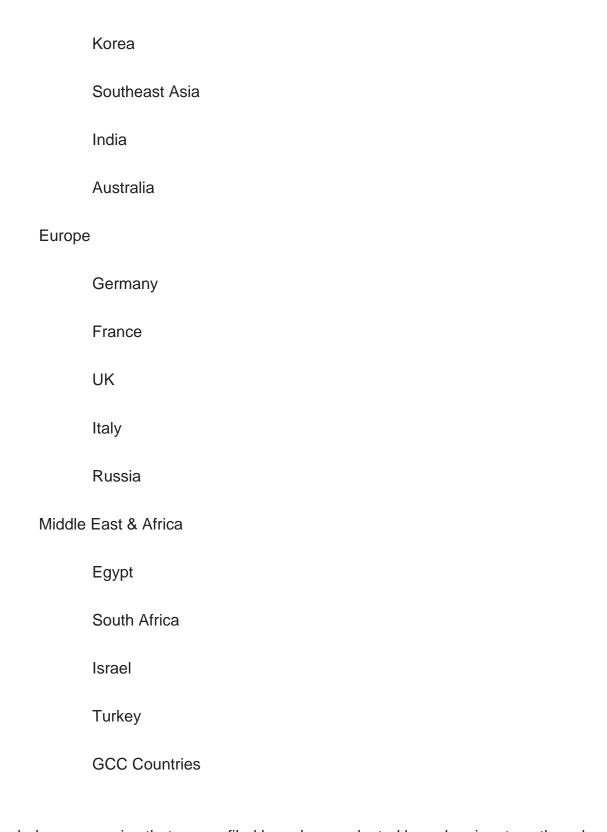
Market Segmentation:

Peat Growing Medium market is split by Type and by Application. For the period 2018-2029, the growth among segments provides accurate calculations and forecasts for consumption value by Type, and by Application in terms of volume and value.



Japan





The below companies that are profiled have been selected based on inputs gathered from primary experts and analyzing the company's coverage, product portfolio, its market penetration.

Kekkila-BVB



FLORENTAISE
Global Peat
Jiffy Group
COMPO EXPERT
BERGER
ASB Greenworld
Kiyo Lanka Coco Products
Sivanthi
GROTEK
Novarbo
Guangzhou Dahan
Zhaofeng Wood Resources Development
SANYI AGRICULTURE
Wuhan Xuanyan Shengtai Science and Technology
Biyuan Peat Development
Veltorf
vestions Addressed in this Depart

Key Questions Addressed in this Report

What is the 10-year outlook for the global Peat Growing Medium market?

What factors are driving Peat Growing Medium market growth, globally and by region?



Which technologies are poised for the fastest growth by market and region?

How do Peat Growing Medium market opportunities vary by end market size?

How does Peat Growing Medium break out type, application?



Contents

The report requires updating with new data and is sent in 48 hours after order is placed.

According to our LPI (LP Information) latest study, the global Peat Growing Medium market size was valued at US\$ million in 2022. With growing demand in downstream market, the Peat Growing Medium is forecast to a readjusted size of US\$ million by 2029 with a CAGR of % during review period.

The research report highlights the growth potential of the global Peat Growing Medium market. Peat Growing Medium are expected to show stable growth in the future market. However, product differentiation, reducing costs, and supply chain optimization remain crucial for the widespread adoption of Peat Growing Medium. Market players need to invest in research and development, forge strategic partnerships, and align their offerings with evolving consumer preferences to capitalize on the immense opportunities presented by the Peat Growing Medium market.

Key Features:

The report on Peat Growing Medium market reflects various aspects and provide valuable insights into the industry.

Market Size and Growth: The research report provide an overview of the current size and growth of the Peat Growing Medium market. It may include historical data, market segmentation by Type (e.g., Acidic Type, Neutral Type), and regional breakdowns.

Market Drivers and Challenges: The report can identify and analyse the factors driving the growth of the Peat Growing Medium market, such as government regulations, environmental concerns, technological advancements, and changing consumer preferences. It can also highlight the challenges faced by the industry, including infrastructure limitations, range anxiety, and high upfront costs.

Competitive Landscape: The research report provides analysis of the competitive landscape within the Peat Growing Medium market. It includes profiles of key players, their market share, strategies, and product offerings. The report can also highlight emerging players and their potential impact on the market.

Technological Developments: The research report can delve into the latest



technological developments in the Peat Growing Medium industry. This include advancements in Peat Growing Medium technology, Peat Growing Medium new entrants, Peat Growing Medium new investment, and other innovations that are shaping the future of Peat Growing Medium.

Downstream Procumbent Preference: The report can shed light on customer procumbent behaviour and adoption trends in the Peat Growing Medium market. It includes factors influencing customer 'purchasing decisions, preferences for Peat Growing Medium product.

Government Policies and Incentives: The research report analyse the impact of government policies and incentives on the Peat Growing Medium market. This may include an assessment of regulatory frameworks, subsidies, tax incentives, and other measures aimed at promoting Peat Growing Medium market. The report also evaluates the effectiveness of these policies in driving market growth.

Environmental Impact and Sustainability: The research report assess the environmental impact and sustainability aspects of the Peat Growing Medium market.

Market Forecasts and Future Outlook: Based on the analysis conducted, the research report provide market forecasts and outlook for the Peat Growing Medium industry. This includes projections of market size, growth rates, regional trends, and predictions on technological advancements and policy developments.

Recommendations and Opportunities: The report conclude with recommendations for industry stakeholders, policymakers, and investors. It highlights potential opportunities for market players to capitalize on emerging trends, overcome challenges, and contribute to the growth and development of the Peat Growing Medium market.

Market Segmentation:

Peat Growing Medium market is split by Type and by Application. For the period 2018-2029, the growth among segments provides accurate calculations and forecasts for consumption value by Type, and by Application in terms of volume and value.

Segmentation by type

Acidic Type

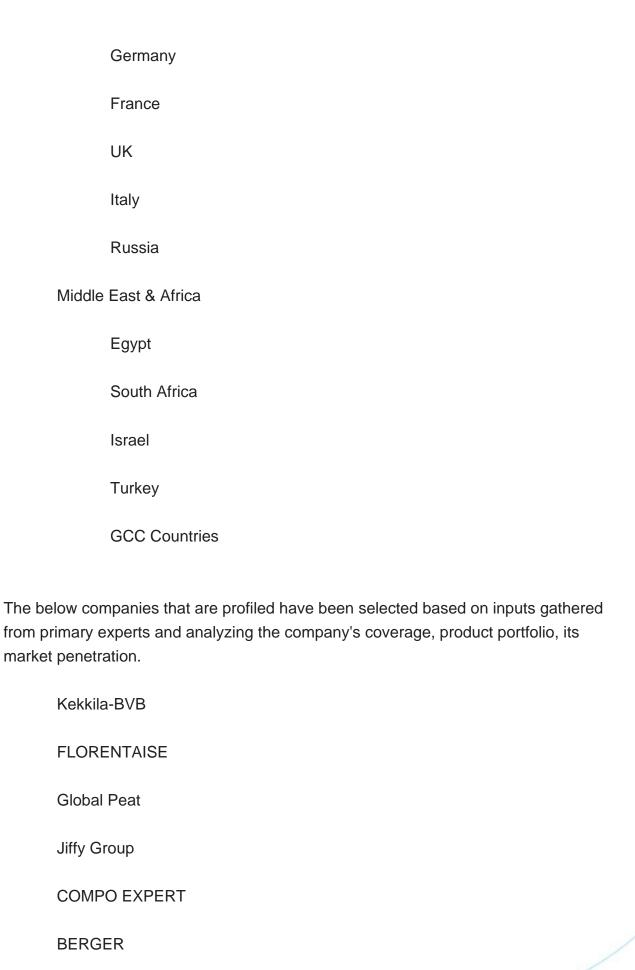


Neutral Type Segmentation by application **Greenhouse Cultivation** Agricultural Production Others This report also splits the market by region: Americas **United States** Canada Mexico Brazil **APAC** China Japan Korea Southeast Asia India

Europe

Australia







ASB Greenworld			
Kiyo Lanka Coco Products			
Sivanthi			
GROTEK			
Novarbo			
Guangzhou Dahan			
Zhaofeng Wood Resources Development			
SANYI AGRICULTURE			
Wuhan Xuanyan Shengtai Science and Technology			
Biyuan Peat Development			
Veltorf			
Key Questions Addressed in this Report			
What is the 10-year outlook for the global Peat Growing Medium market?			
What factors are driving Peat Growing Medium market growth, globally and by region?			
Which technologies are poised for the fastest growth by market and region?			
How do Peat Growing Medium market opportunities vary by end market size?			
How does Peat Growing Medium break out type, application?			



List Of Tables

LIST OF TABLES

- Table 1. Peat Growing Medium Annual Sales CAGR by Geographic Region (2018, 2022 & 2029) & (\$ millions)
- Table 2. Peat Growing Medium Annual Sales CAGR by Country/Region (2018, 2022 & 2029) & (\$ millions)
- Table 3. Major Players of Acidic Type
- Table 4. Major Players of Neutral Type
- Table 5. Global Peat Growing Medium Sales by Type (2018-2023) & (Tons)
- Table 6. Global Peat Growing Medium Sales Market Share by Type (2018-2023)
- Table 7. Global Peat Growing Medium Revenue by Type (2018-2023) & (\$ million)
- Table 8. Global Peat Growing Medium Revenue Market Share by Type (2018-2023)
- Table 9. Global Peat Growing Medium Sale Price by Type (2018-2023) & (US\$/Ton)
- Table 10. Global Peat Growing Medium Sales by Application (2018-2023) & (Tons)
- Table 11. Global Peat Growing Medium Sales Market Share by Application (2018-2023)
- Table 12. Global Peat Growing Medium Revenue by Application (2018-2023)
- Table 13. Global Peat Growing Medium Revenue Market Share by Application (2018-2023)
- Table 14. Global Peat Growing Medium Sale Price by Application (2018-2023) & (US\$/Ton)
- Table 15. Global Peat Growing Medium Sales by Company (2018-2023) & (Tons)
- Table 16. Global Peat Growing Medium Sales Market Share by Company (2018-2023)
- Table 17. Global Peat Growing Medium Revenue by Company (2018-2023) (\$ Millions)
- Table 18. Global Peat Growing Medium Revenue Market Share by Company (2018-2023)
- Table 19. Global Peat Growing Medium Sale Price by Company (2018-2023) & (US\$/Ton)
- Table 20. Key Manufacturers Peat Growing Medium Producing Area Distribution and Sales Area
- Table 21. Players Peat Growing Medium Products Offered
- Table 22. Peat Growing Medium Concentration Ratio (CR3, CR5 and CR10) & (2018-2023)
- Table 23. New Products and Potential Entrants
- Table 24. Mergers & Acquisitions, Expansion
- Table 25. Global Peat Growing Medium Sales by Geographic Region (2018-2023) & (Tons)
- Table 26. Global Peat Growing Medium Sales Market Share Geographic Region



(2018-2023)

- Table 27. Global Peat Growing Medium Revenue by Geographic Region (2018-2023) & (\$ millions)
- Table 28. Global Peat Growing Medium Revenue Market Share by Geographic Region (2018-2023)
- Table 29. Global Peat Growing Medium Sales by Country/Region (2018-2023) & (Tons)
- Table 30. Global Peat Growing Medium Sales Market Share by Country/Region (2018-2023)
- Table 31. Global Peat Growing Medium Revenue by Country/Region (2018-2023) & (\$ millions)
- Table 32. Global Peat Growing Medium Revenue Market Share by Country/Region (2018-2023)
- Table 33. Americas Peat Growing Medium Sales by Country (2018-2023) & (Tons)
- Table 34. Americas Peat Growing Medium Sales Market Share by Country (2018-2023)
- Table 35. Americas Peat Growing Medium Revenue by Country (2018-2023) & (\$ Millions)
- Table 36. Americas Peat Growing Medium Revenue Market Share by Country (2018-2023)
- Table 37. Americas Peat Growing Medium Sales by Type (2018-2023) & (Tons)
- Table 38. Americas Peat Growing Medium Sales by Application (2018-2023) & (Tons)
- Table 39. APAC Peat Growing Medium Sales by Region (2018-2023) & (Tons)
- Table 40. APAC Peat Growing Medium Sales Market Share by Region (2018-2023)
- Table 41. APAC Peat Growing Medium Revenue by Region (2018-2023) & (\$ Millions)
- Table 42. APAC Peat Growing Medium Revenue Market Share by Region (2018-2023)
- Table 43. APAC Peat Growing Medium Sales by Type (2018-2023) & (Tons)
- Table 44. APAC Peat Growing Medium Sales by Application (2018-2023) & (Tons)
- Table 45. Europe Peat Growing Medium Sales by Country (2018-2023) & (Tons)
- Table 46. Europe Peat Growing Medium Sales Market Share by Country (2018-2023)
- Table 47. Europe Peat Growing Medium Revenue by Country (2018-2023) & (\$ Millions)
- Table 48. Europe Peat Growing Medium Revenue Market Share by Country (2018-2023)
- Table 49. Europe Peat Growing Medium Sales by Type (2018-2023) & (Tons)
- Table 50. Europe Peat Growing Medium Sales by Application (2018-2023) & (Tons)
- Table 51. Middle East & Africa Peat Growing Medium Sales by Country (2018-2023) & (Tons)
- Table 52. Middle East & Africa Peat Growing Medium Sales Market Share by Country (2018-2023)
- Table 53. Middle East & Africa Peat Growing Medium Revenue by Country (2018-2023)



- & (\$ Millions)
- Table 54. Middle East & Africa Peat Growing Medium Revenue Market Share by Country (2018-2023)
- Table 55. Middle East & Africa Peat Growing Medium Sales by Type (2018-2023) & (Tons)
- Table 56. Middle East & Africa Peat Growing Medium Sales by Application (2018-2023) & (Tons)
- Table 57. Key Market Drivers & Growth Opportunities of Peat Growing Medium
- Table 58. Key Market Challenges & Risks of Peat Growing Medium
- Table 59. Key Industry Trends of Peat Growing Medium
- Table 60. Peat Growing Medium Raw Material
- Table 61. Key Suppliers of Raw Materials
- Table 62. Peat Growing Medium Distributors List
- Table 63. Peat Growing Medium Customer List
- Table 64. Global Peat Growing Medium Sales Forecast by Region (2024-2029) & (Tons)
- Table 65. Global Peat Growing Medium Revenue Forecast by Region (2024-2029) & (\$ millions)
- Table 66. Americas Peat Growing Medium Sales Forecast by Country (2024-2029) & (Tons)
- Table 67. Americas Peat Growing Medium Revenue Forecast by Country (2024-2029) & (\$ millions)
- Table 68. APAC Peat Growing Medium Sales Forecast by Region (2024-2029) & (Tons)
- Table 69. APAC Peat Growing Medium Revenue Forecast by Region (2024-2029) & (\$ millions)
- Table 70. Europe Peat Growing Medium Sales Forecast by Country (2024-2029) & (Tons)
- Table 71. Europe Peat Growing Medium Revenue Forecast by Country (2024-2029) & (\$ millions)
- Table 72. Middle East & Africa Peat Growing Medium Sales Forecast by Country (2024-2029) & (Tons)
- Table 73. Middle East & Africa Peat Growing Medium Revenue Forecast by Country (2024-2029) & (\$ millions)
- Table 74. Global Peat Growing Medium Sales Forecast by Type (2024-2029) & (Tons)
- Table 75. Global Peat Growing Medium Revenue Forecast by Type (2024-2029) & (\$ Millions)
- Table 76. Global Peat Growing Medium Sales Forecast by Application (2024-2029) & (Tons)
- Table 77. Global Peat Growing Medium Revenue Forecast by Application (2024-2029)



& (\$ Millions)

Table 78. Kekkila-BVB Basic Information, Peat Growing Medium Manufacturing Base, Sales Area and Its Competitors

Table 79. Kekkila-BVB Peat Growing Medium Product Portfolios and Specifications

Table 80. Kekkila-BVB Peat Growing Medium Sales (Tons), Revenue (\$ Million), Price (US\$/Ton) and Gross Margin (2018-2023)

Table 81. Kekkila-BVB Main Business

Table 82. Kekkila-BVB Latest Developments

Table 83. FLORENTAISE Basic Information, Peat Growing Medium Manufacturing

Base, Sales Area and Its Competitors

Table 84. FLORENTAISE Peat Growing Medium Product Portfolios and Specifications

Table 85. FLORENTAISE Peat Growing Medium Sales (Tons), Revenue (\$ Million),

Price (US\$/Ton) and Gross Margin (2018-2023)

Table 86. FLORENTAISE Main Business

Table 87. FLORENTAISE Latest Developments

Table 88. Global Peat Basic Information, Peat Growing Medium Manufacturing Base,

Sales Area and Its Competitors

Table 89. Global Peat Peat Growing Medium Product Portfolios and Specifications

Table 90. Global Peat Peat Growing Medium Sales (Tons), Revenue (\$ Million), Price (US\$/Ton) and Gross Margin (2018-2023)

Table 91. Global Peat Main Business

Table 92. Global Peat Latest Developments

Table 93. Jiffy Group Basic Information, Peat Growing Medium Manufacturing Base,

Sales Area and Its Competitors

Table 94. Jiffy Group Peat Growing Medium Product Portfolios and Specifications

Table 95. Jiffy Group Peat Growing Medium Sales (Tons), Revenue (\$ Million), Price (US\$/Ton) and Gross Margin (2018-2023)

Table 96. Jiffy Group Main Business

Table 97. Jiffy Group Latest Developments

Table 98. COMPO EXPERT Basic Information, Peat Growing Medium Manufacturing

Base, Sales Area and Its Competitors

Table 99. COMPO EXPERT Peat Growing Medium Product Portfolios and

Specifications

Table 100. COMPO EXPERT Peat Growing Medium Sales (Tons), Revenue (\$ Million),

Price (US\$/Ton) and Gross Margin (2018-2023)

Table 101. COMPO EXPERT Main Business

Table 102. COMPO EXPERT Latest Developments

Table 103. BERGER Basic Information, Peat Growing Medium Manufacturing Base,

Sales Area and Its Competitors



Table 104. BERGER Peat Growing Medium Product Portfolios and Specifications

Table 105. BERGER Peat Growing Medium Sales (Tons), Revenue (\$ Million), Price

(US\$/Ton) and Gross Margin (2018-2023)

Table 106. BERGER Main Business

Table 107. BERGER Latest Developments

Table 108. ASB Greenworld Basic Information, Peat Growing Medium Manufacturing

Base, Sales Area and Its Competitors

Table 109. ASB Greenworld Peat Growing Medium Product Portfolios and

Specifications

Table 110. ASB Greenworld Peat Growing Medium Sales (Tons), Revenue (\$ Million),

Price (US\$/Ton) and Gross Margin (2018-2023)

Table 111. ASB Greenworld Main Business

Table 112. ASB Greenworld Latest Developments

Table 113. Kiyo Lanka Coco Products Basic Information, Peat Growing Medium

Manufacturing Base, Sales Area and Its Competitors

Table 114. Kiyo Lanka Coco Products Peat Growing Medium Product Portfolios and

Specifications

Table 115. Kiyo Lanka Coco Products Peat Growing Medium Sales (Tons), Revenue (\$

Million), Price (US\$/Ton) and Gross Margin (2018-2023)

Table 116. Kiyo Lanka Coco Products Main Business

Table 117. Kiyo Lanka Coco Products Latest Developments

Table 118. Sivanthi Basic Information, Peat Growing Medium Manufacturing Base,

Sales Area and Its Competitors

Table 119. Sivanthi Peat Growing Medium Product Portfolios and Specifications

Table 120. Sivanthi Peat Growing Medium Sales (Tons), Revenue (\$ Million), Price

(US\$/Ton) and Gross Margin (2018-2023)

Table 121. Sivanthi Main Business

Table 122. Sivanthi Latest Developments

Table 123. GROTEK Basic Information, Peat Growing Medium Manufacturing Base,

Sales Area and Its Competitors

Table 124. GROTEK Peat Growing Medium Product Portfolios and Specifications

Table 125. GROTEK Peat Growing Medium Sales (Tons), Revenue (\$ Million), Price

(US\$/Ton) and Gross Margin (2018-2023)

Table 126. GROTEK Main Business

Table 127. GROTEK Latest Developments

Table 128. Novarbo Basic Information, Peat Growing Medium Manufacturing Base,

Sales Area and Its Competitors

Table 129. Novarbo Peat Growing Medium Product Portfolios and Specifications

Table 130. Novarbo Peat Growing Medium Sales (Tons), Revenue (\$ Million), Price



(US\$/Ton) and Gross Margin (2018-2023)

Table 131. Novarbo Main Business

Table 132. Novarbo Latest Developments

Table 133. Guangzhou Dahan Basic Information, Peat Growing Medium Manufacturing

Base, Sales Area and Its Competitors

Table 134. Guangzhou Dahan Peat Growing Medium Product Portfolios and Specifications

Table 135. Guangzhou Dahan Peat Growing Medium Sales (Tons), Revenue (\$ Million),

Price (US\$/Ton) and Gross Margin (2018-2023)

Table 136. Guangzhou Dahan Main Business

Table 137. Guangzhou Dahan Latest Developments

Table 138. Zhaofeng Wood Resources Development Basic Information, Peat Growing

Medium Manufacturing Base, Sales Area and Its Competitors

Table 139. Zhaofeng Wood Resources Development Peat Growing Medium Product

Portfolios and Specifications

Table 140. Zhaofeng Wood Resources Development Peat Growing Medium Sales

(Tons), Revenue (\$ Million), Price (US\$/Ton) and Gross Margin (2018-2023)

Table 141. Zhaofeng Wood Resources Development Main Business

Table 142. Zhaofeng Wood Resources Development Latest Developments

Table 143. SANYI AGRICULTURE Basic Information, Peat Growing Medium

Manufacturing Base, Sales Area and Its Competitors

Table 144. SANYI AGRICULTURE Peat Growing Medium Product Portfolios and Specifications

Table 145. SANYI AGRICULTURE Peat Growing Medium Sales (Tons), Revenue (\$

Million), Price (US\$/Ton) and Gross Margin (2018-2023)

Table 146. SANYI AGRICULTURE Main Business

Table 147. SANYI AGRICULTURE Latest Developments

Table 148. Wuhan Xuanyan Shengtai Science and Technology Basic Information, Peat

Growing Medium Manufacturing Base, Sales Area and Its Competitors

Table 149. Wuhan Xuanyan Shengtai Science and Technology Peat Growing Medium

Product Portfolios and Specifications

Table 150. Wuhan Xuanyan Shengtai Science and Technology Peat Growing Medium

Sales (Tons), Revenue (\$ Million), Price (US\$/Ton) and Gross Margin (2018-2023)

Table 151. Wuhan Xuanyan Shengtai Science and Technology Main Business

Table 152. Wuhan Xuanyan Shengtai Science and Technology Latest Developments

Table 153. Biyuan Peat Development Basic Information, Peat Growing Medium

Manufacturing Base, Sales Area and Its Competitors

Table 154. Biyuan Peat Development Peat Growing Medium Product Portfolios and Specifications



Table 155. Biyuan Peat Development Peat Growing Medium Sales (Tons), Revenue (\$ Million), Price (US\$/Ton) and Gross Margin (2018-2023)

Table 156. Biyuan Peat Development Main Business

Table 157. Biyuan Peat Development Latest Developments

Table 158. Veltorf Basic Information, Peat Growing Medium Manufacturing Base, Sales Area and Its Competitors

Table 159. Veltorf Peat Growing Medium Product Portfolios and Specifications

Table 160. Veltorf Peat Growing Medium Sales (Tons), Revenue (\$ Million), Price

(US\$/Ton) and Gross Margin (2018-2023)

Table 161. Veltorf Main Business

Table 162. Veltorf Latest Developments



List Of Figures

LIST OF FIGURES

- Figure 1. Picture of Peat Growing Medium
- Figure 2. Peat Growing Medium Report Years Considered
- Figure 3. Research Objectives
- Figure 4. Research Methodology
- Figure 5. Research Process and Data Source
- Figure 6. Global Peat Growing Medium Sales Growth Rate 2018-2029 (Tons)
- Figure 7. Global Peat Growing Medium Revenue Growth Rate 2018-2029 (\$ Millions)
- Figure 8. Peat Growing Medium Sales by Region (2018, 2022 & 2029) & (\$ Millions)
- Figure 9. Product Picture of Acidic Type
- Figure 10. Product Picture of Neutral Type
- Figure 11. Global Peat Growing Medium Sales Market Share by Type in 2022
- Figure 12. Global Peat Growing Medium Revenue Market Share by Type (2018-2023)
- Figure 13. Peat Growing Medium Consumed in Greenhouse Cultivation
- Figure 14. Global Peat Growing Medium Market: Greenhouse Cultivation (2018-2023) & (Tons)
- Figure 15. Peat Growing Medium Consumed in Agricultural Production
- Figure 16. Global Peat Growing Medium Market: Agricultural Production (2018-2023) & (Tons)
- Figure 17. Peat Growing Medium Consumed in Others
- Figure 18. Global Peat Growing Medium Market: Others (2018-2023) & (Tons)
- Figure 19. Global Peat Growing Medium Sales Market Share by Application (2022)
- Figure 20. Global Peat Growing Medium Revenue Market Share by Application in 2022
- Figure 21. Peat Growing Medium Sales Market by Company in 2022 (Tons)
- Figure 22. Global Peat Growing Medium Sales Market Share by Company in 2022
- Figure 23. Peat Growing Medium Revenue Market by Company in 2022 (\$ Million)
- Figure 24. Global Peat Growing Medium Revenue Market Share by Company in 2022
- Figure 25. Global Peat Growing Medium Sales Market Share by Geographic Region (2018-2023)
- Figure 26. Global Peat Growing Medium Revenue Market Share by Geographic Region in 2022
- Figure 27. Americas Peat Growing Medium Sales 2018-2023 (Tons)
- Figure 28. Americas Peat Growing Medium Revenue 2018-2023 (\$ Millions)
- Figure 29. APAC Peat Growing Medium Sales 2018-2023 (Tons)
- Figure 30. APAC Peat Growing Medium Revenue 2018-2023 (\$ Millions)
- Figure 31. Europe Peat Growing Medium Sales 2018-2023 (Tons)



- Figure 32. Europe Peat Growing Medium Revenue 2018-2023 (\$ Millions)
- Figure 33. Middle East & Africa Peat Growing Medium Sales 2018-2023 (Tons)
- Figure 34. Middle East & Africa Peat Growing Medium Revenue 2018-2023 (\$ Millions)
- Figure 35. Americas Peat Growing Medium Sales Market Share by Country in 2022
- Figure 36. Americas Peat Growing Medium Revenue Market Share by Country in 2022
- Figure 37. Americas Peat Growing Medium Sales Market Share by Type (2018-2023)
- Figure 38. Americas Peat Growing Medium Sales Market Share by Application (2018-2023)
- Figure 39. United States Peat Growing Medium Revenue Growth 2018-2023 (\$ Millions)
- Figure 40. Canada Peat Growing Medium Revenue Growth 2018-2023 (\$ Millions)
- Figure 41. Mexico Peat Growing Medium Revenue Growth 2018-2023 (\$ Millions)
- Figure 42. Brazil Peat Growing Medium Revenue Growth 2018-2023 (\$ Millions)
- Figure 43. APAC Peat Growing Medium Sales Market Share by Region in 2022
- Figure 44. APAC Peat Growing Medium Revenue Market Share by Regions in 2022
- Figure 45. APAC Peat Growing Medium Sales Market Share by Type (2018-2023)
- Figure 46. APAC Peat Growing Medium Sales Market Share by Application (2018-2023)
- Figure 47. China Peat Growing Medium Revenue Growth 2018-2023 (\$ Millions)
- Figure 48. Japan Peat Growing Medium Revenue Growth 2018-2023 (\$ Millions)
- Figure 49. South Korea Peat Growing Medium Revenue Growth 2018-2023 (\$ Millions)
- Figure 50. Southeast Asia Peat Growing Medium Revenue Growth 2018-2023 (\$ Millions)
- Figure 51. India Peat Growing Medium Revenue Growth 2018-2023 (\$ Millions)
- Figure 52. Australia Peat Growing Medium Revenue Growth 2018-2023 (\$ Millions)
- Figure 53. China Taiwan Peat Growing Medium Revenue Growth 2018-2023 (\$ Millions)
- Figure 54. Europe Peat Growing Medium Sales Market Share by Country in 2022
- Figure 55. Europe Peat Growing Medium Revenue Market Share by Country in 2022
- Figure 56. Europe Peat Growing Medium Sales Market Share by Type (2018-2023)
- Figure 57. Europe Peat Growing Medium Sales Market Share by Application (2018-2023)
- Figure 58. Germany Peat Growing Medium Revenue Growth 2018-2023 (\$ Millions)
- Figure 59. France Peat Growing Medium Revenue Growth 2018-2023 (\$ Millions)
- Figure 60. UK Peat Growing Medium Revenue Growth 2018-2023 (\$ Millions)
- Figure 61. Italy Peat Growing Medium Revenue Growth 2018-2023 (\$ Millions)
- Figure 62. Russia Peat Growing Medium Revenue Growth 2018-2023 (\$ Millions)
- Figure 63. Middle East & Africa Peat Growing Medium Sales Market Share by Country in 2022
- Figure 64. Middle East & Africa Peat Growing Medium Revenue Market Share by Country in 2022



Figure 65. Middle East & Africa Peat Growing Medium Sales Market Share by Type (2018-2023)

Figure 66. Middle East & Africa Peat Growing Medium Sales Market Share by Application (2018-2023)

Figure 67. Egypt Peat Growing Medium Revenue Growth 2018-2023 (\$ Millions)

Figure 68. South Africa Peat Growing Medium Revenue Growth 2018-2023 (\$ Millions)

Figure 69. Israel Peat Growing Medium Revenue Growth 2018-2023 (\$ Millions)

Figure 70. Turkey Peat Growing Medium Revenue Growth 2018-2023 (\$ Millions)

Figure 71. GCC Country Peat Growing Medium Revenue Growth 2018-2023 (\$ Millions)

Figure 72. Manufacturing Cost Structure Analysis of Peat Growing Medium in 2022

Figure 73. Manufacturing Process Analysis of Peat Growing Medium

Figure 74. Industry Chain Structure of Peat Growing Medium

Figure 75. Channels of Distribution

Figure 76. Global Peat Growing Medium Sales Market Forecast by Region (2024-2029)

Figure 77. Global Peat Growing Medium Revenue Market Share Forecast by Region (2024-2029)

Figure 78. Global Peat Growing Medium Sales Market Share Forecast by Type (2024-2029)

Figure 79. Global Peat Growing Medium Revenue Market Share Forecast by Type (2024-2029)

Figure 80. Global Peat Growing Medium Sales Market Share Forecast by Application (2024-2029)

Figure 81. Global Peat Growing Medium Revenue Market Share Forecast by Application (2024-2029)



I would like to order

Product name: Global Peat Growing Medium Market Growth 2023-2029
Product link: https://marketpublishers.com/r/GE8D531EC414EN.html

Price: US\$ 3,660.00 (Single User License / Electronic Delivery)

If you want to order Corporate License or Hard Copy, please, contact our Customer

Service:

info@marketpublishers.com

Payment

To pay by Credit Card (Visa, MasterCard, American Express, PayPal), please, click button on product page https://marketpublishers.com/r/GE8D531EC414EN.html

To pay by Wire Transfer, please, fill in your contact details in the form below:

First name:		
Last name:		
Email:		
Company:		
Address:		
City:		
Zip code:		
Country:		
Tel:		
Fax:		
Your message:		
	**All fields are required	
	Custumer signature	

To place an order via fax simply print this form, fill in the information below and fax the completed form to +44 20 7900 3970

& Conditions at https://marketpublishers.com/docs/terms.html

Please, note that by ordering from marketpublishers.com you are agreeing to our Terms