

Global Pasted Valve Bags Market Growth 2024-2030

https://marketpublishers.com/r/GC9DDBA0AE0EN.html

Date: March 2024

Pages: 116

Price: US\$ 3,660.00 (Single User License)

ID: GC9DDBA0AE0EN

Abstracts

The report requires updating with new data and is sent in 48 hours after order is placed.

According to our LPI (LP Information) latest study, the global Pasted Valve Bags market size was valued at US\$ million in 2023. With growing demand in downstream market, the Pasted Valve Bags is forecast to a readjusted size of US\$ million by 2030 with a CAGR of % during review period.

The research report highlights the growth potential of the global Pasted Valve Bags market. Pasted Valve Bags are expected to show stable growth in the future market. However, product differentiation, reducing costs, and supply chain optimization remain crucial for the widespread adoption of Pasted Valve Bags. Market players need to invest in research and development, forge strategic partnerships, and align their offerings with evolving consumer preferences to capitalize on the immense opportunities presented by the Pasted Valve Bags market.

Pasted Valve Bags is a closed bag designed for high-speed filling through a valve on spout packers (e.g. gravity packer, impeller packer, air packer, screw packer or grooved belt packer).

Key Features:

The report on Pasted Valve Bags market reflects various aspects and provide valuable insights into the industry.

Market Size and Growth: The research report provide an overview of the current size and growth of the Pasted Valve Bags market. It may include historical data, market segmentation by Type (e.g., Single Bag, Multi-layer Bag), and regional breakdowns.



Market Drivers and Challenges: The report can identify and analyse the factors driving the growth of the Pasted Valve Bags market, such as government regulations, environmental concerns, technological advancements, and changing consumer preferences. It can also highlight the challenges faced by the industry, including infrastructure limitations, range anxiety, and high upfront costs.

Competitive Landscape: The research report provides analysis of the competitive landscape within the Pasted Valve Bags market. It includes profiles of key players, their market share, strategies, and product offerings. The report can also highlight emerging players and their potential impact on the market.

Technological Developments: The research report can delve into the latest technological developments in the Pasted Valve Bags industry. This include advancements in Pasted Valve Bags technology, Pasted Valve Bags new entrants, Pasted Valve Bags new investment, and other innovations that are shaping the future of Pasted Valve Bags.

Downstream Procumbent Preference: The report can shed light on customer procumbent behaviour and adoption trends in the Pasted Valve Bags market. It includes factors influencing customer 'purchasing decisions, preferences for Pasted Valve Bags product.

Government Policies and Incentives: The research report analyse the impact of government policies and incentives on the Pasted Valve Bags market. This may include an assessment of regulatory frameworks, subsidies, tax incentives, and other measures aimed at promoting Pasted Valve Bags market. The report also evaluates the effectiveness of these policies in driving market growth.

Environmental Impact and Sustainability: The research report assess the environmental impact and sustainability aspects of the Pasted Valve Bags market.

Market Forecasts and Future Outlook: Based on the analysis conducted, the research report provide market forecasts and outlook for the Pasted Valve Bags industry. This includes projections of market size, growth rates, regional trends, and predictions on technological advancements and policy developments.

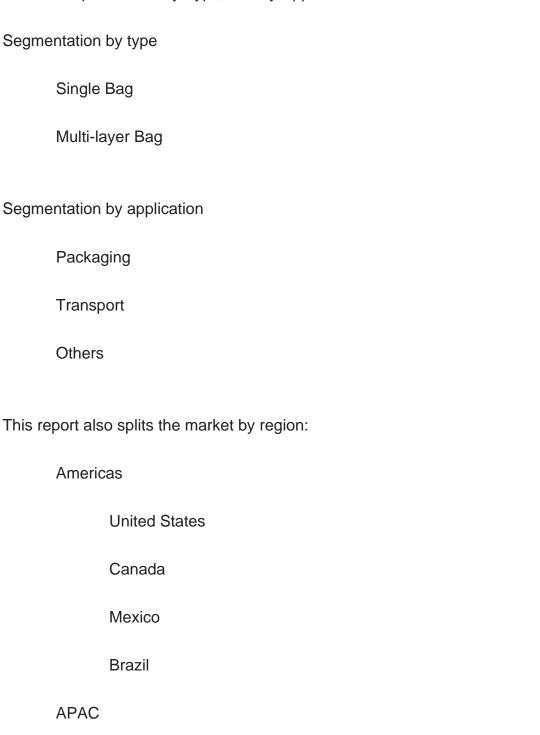
Recommendations and Opportunities: The report conclude with recommendations for industry stakeholders, policymakers, and investors. It highlights potential opportunities for market players to capitalize on emerging trends, overcome challenges, and



contribute to the growth and development of the Pasted Valve Bags market.

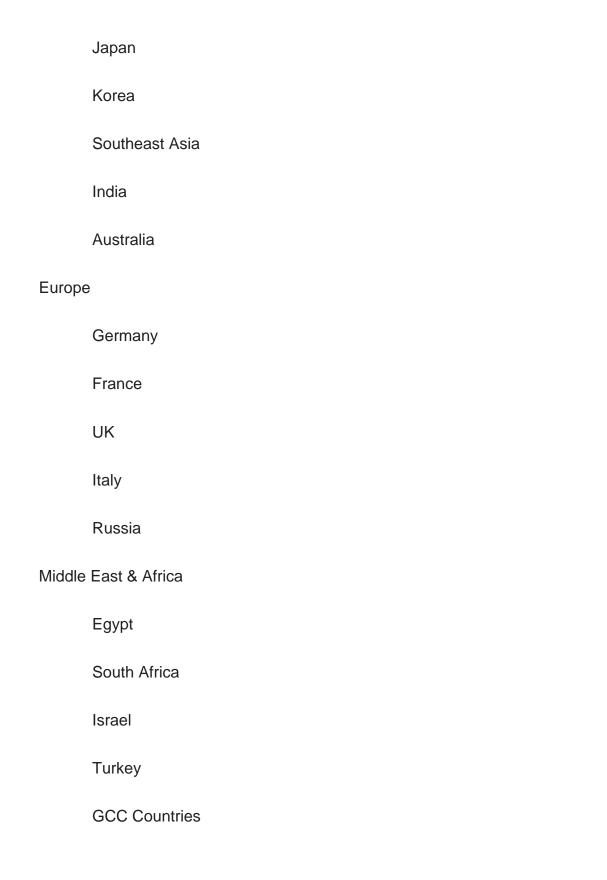
Market Segmentation:

Pasted Valve Bags market is split by Type and by Application. For the period 2019-2030, the growth among segments provides accurate calculations and forecasts for consumption value by Type, and by Application in terms of volume and value.



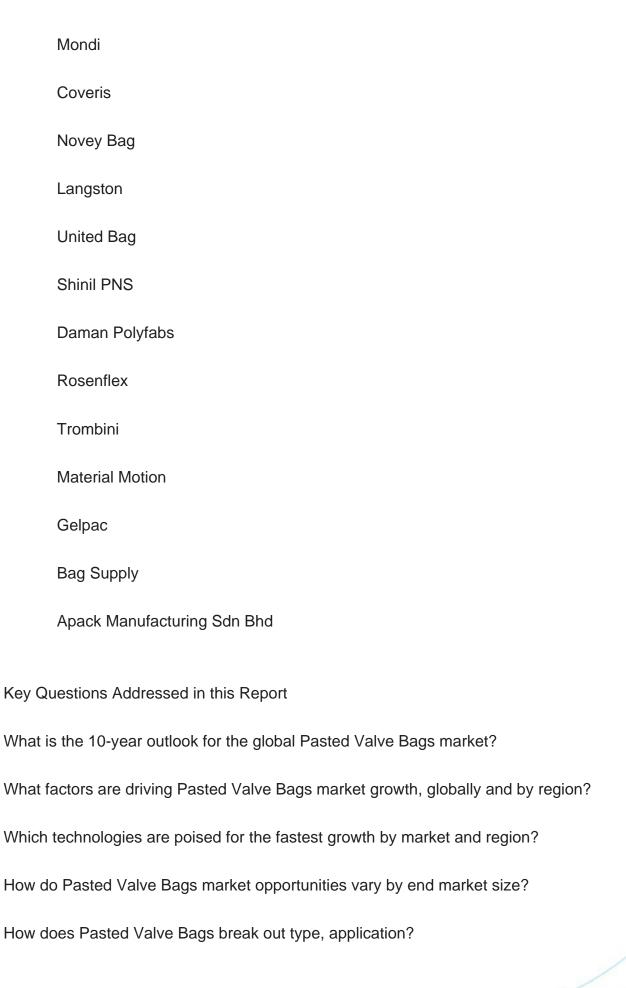
China





The below companies that are profiled have been selected based on inputs gathered from primary experts and analyzing the company's coverage, product portfolio, its market penetration.







Contents

1 SCOPE OF THE REPORT

- 1.1 Market Introduction
- 1.2 Years Considered
- 1.3 Research Objectives
- 1.4 Market Research Methodology
- 1.5 Research Process and Data Source
- 1.6 Economic Indicators
- 1.7 Currency Considered
- 1.8 Market Estimation Caveats

2 EXECUTIVE SUMMARY

- 2.1 World Market Overview
 - 2.1.1 Global Pasted Valve Bags Annual Sales 2019-2030
- 2.1.2 World Current & Future Analysis for Pasted Valve Bags by Geographic Region, 2019, 2023 & 2030
- 2.1.3 World Current & Future Analysis for Pasted Valve Bags by Country/Region, 2019, 2023 & 2030
- 2.2 Pasted Valve Bags Segment by Type
 - 2.2.1 Single Bag
 - 2.2.2 Multi-layer Bag
- 2.3 Pasted Valve Bags Sales by Type
 - 2.3.1 Global Pasted Valve Bags Sales Market Share by Type (2019-2024)
 - 2.3.2 Global Pasted Valve Bags Revenue and Market Share by Type (2019-2024)
 - 2.3.3 Global Pasted Valve Bags Sale Price by Type (2019-2024)
- 2.4 Pasted Valve Bags Segment by Application
 - 2.4.1 Packaging
 - 2.4.2 Transport
 - 2.4.3 Others
- 2.5 Pasted Valve Bags Sales by Application
 - 2.5.1 Global Pasted Valve Bags Sale Market Share by Application (2019-2024)
- 2.5.2 Global Pasted Valve Bags Revenue and Market Share by Application (2019-2024)
 - 2.5.3 Global Pasted Valve Bags Sale Price by Application (2019-2024)

3 GLOBAL PASTED VALVE BAGS BY COMPANY



- 3.1 Global Pasted Valve Bags Breakdown Data by Company
- 3.1.1 Global Pasted Valve Bags Annual Sales by Company (2019-2024)
- 3.1.2 Global Pasted Valve Bags Sales Market Share by Company (2019-2024)
- 3.2 Global Pasted Valve Bags Annual Revenue by Company (2019-2024)
 - 3.2.1 Global Pasted Valve Bags Revenue by Company (2019-2024)
- 3.2.2 Global Pasted Valve Bags Revenue Market Share by Company (2019-2024)
- 3.3 Global Pasted Valve Bags Sale Price by Company
- 3.4 Key Manufacturers Pasted Valve Bags Producing Area Distribution, Sales Area, Product Type
 - 3.4.1 Key Manufacturers Pasted Valve Bags Product Location Distribution
 - 3.4.2 Players Pasted Valve Bags Products Offered
- 3.5 Market Concentration Rate Analysis
 - 3.5.1 Competition Landscape Analysis
 - 3.5.2 Concentration Ratio (CR3, CR5 and CR10) & (2019-2024)
- 3.6 New Products and Potential Entrants
- 3.7 Mergers & Acquisitions, Expansion

4 WORLD HISTORIC REVIEW FOR PASTED VALVE BAGS BY GEOGRAPHIC REGION

- 4.1 World Historic Pasted Valve Bags Market Size by Geographic Region (2019-2024)
- 4.1.1 Global Pasted Valve Bags Annual Sales by Geographic Region (2019-2024)
- 4.1.2 Global Pasted Valve Bags Annual Revenue by Geographic Region (2019-2024)
- 4.2 World Historic Pasted Valve Bags Market Size by Country/Region (2019-2024)
 - 4.2.1 Global Pasted Valve Bags Annual Sales by Country/Region (2019-2024)
 - 4.2.2 Global Pasted Valve Bags Annual Revenue by Country/Region (2019-2024)
- 4.3 Americas Pasted Valve Bags Sales Growth
- 4.4 APAC Pasted Valve Bags Sales Growth
- 4.5 Europe Pasted Valve Bags Sales Growth
- 4.6 Middle East & Africa Pasted Valve Bags Sales Growth

5 AMERICAS

- 5.1 Americas Pasted Valve Bags Sales by Country
- 5.1.1 Americas Pasted Valve Bags Sales by Country (2019-2024)
- 5.1.2 Americas Pasted Valve Bags Revenue by Country (2019-2024)
- 5.2 Americas Pasted Valve Bags Sales by Type
- 5.3 Americas Pasted Valve Bags Sales by Application



- 5.4 United States
- 5.5 Canada
- 5.6 Mexico
- 5.7 Brazil

6 APAC

- 6.1 APAC Pasted Valve Bags Sales by Region
 - 6.1.1 APAC Pasted Valve Bags Sales by Region (2019-2024)
 - 6.1.2 APAC Pasted Valve Bags Revenue by Region (2019-2024)
- 6.2 APAC Pasted Valve Bags Sales by Type
- 6.3 APAC Pasted Valve Bags Sales by Application
- 6.4 China
- 6.5 Japan
- 6.6 South Korea
- 6.7 Southeast Asia
- 6.8 India
- 6.9 Australia
- 6.10 China Taiwan

7 EUROPE

- 7.1 Europe Pasted Valve Bags by Country
 - 7.1.1 Europe Pasted Valve Bags Sales by Country (2019-2024)
 - 7.1.2 Europe Pasted Valve Bags Revenue by Country (2019-2024)
- 7.2 Europe Pasted Valve Bags Sales by Type
- 7.3 Europe Pasted Valve Bags Sales by Application
- 7.4 Germany
- 7.5 France
- 7.6 UK
- 7.7 Italy
- 7.8 Russia

8 MIDDLE EAST & AFRICA

- 8.1 Middle East & Africa Pasted Valve Bags by Country
 - 8.1.1 Middle East & Africa Pasted Valve Bags Sales by Country (2019-2024)
 - 8.1.2 Middle East & Africa Pasted Valve Bags Revenue by Country (2019-2024)
- 8.2 Middle East & Africa Pasted Valve Bags Sales by Type



- 8.3 Middle East & Africa Pasted Valve Bags Sales by Application
- 8.4 Egypt
- 8.5 South Africa
- 8.6 Israel
- 8.7 Turkey
- 8.8 GCC Countries

9 MARKET DRIVERS, CHALLENGES AND TRENDS

- 9.1 Market Drivers & Growth Opportunities
- 9.2 Market Challenges & Risks
- 9.3 Industry Trends

10 MANUFACTURING COST STRUCTURE ANALYSIS

- 10.1 Raw Material and Suppliers
- 10.2 Manufacturing Cost Structure Analysis of Pasted Valve Bags
- 10.3 Manufacturing Process Analysis of Pasted Valve Bags
- 10.4 Industry Chain Structure of Pasted Valve Bags

11 MARKETING, DISTRIBUTORS AND CUSTOMER

- 11.1 Sales Channel
 - 11.1.1 Direct Channels
 - 11.1.2 Indirect Channels
- 11.2 Pasted Valve Bags Distributors
- 11.3 Pasted Valve Bags Customer

12 WORLD FORECAST REVIEW FOR PASTED VALVE BAGS BY GEOGRAPHIC REGION

- 12.1 Global Pasted Valve Bags Market Size Forecast by Region
 - 12.1.1 Global Pasted Valve Bags Forecast by Region (2025-2030)
 - 12.1.2 Global Pasted Valve Bags Annual Revenue Forecast by Region (2025-2030)
- 12.2 Americas Forecast by Country
- 12.3 APAC Forecast by Region
- 12.4 Europe Forecast by Country
- 12.5 Middle East & Africa Forecast by Country
- 12.6 Global Pasted Valve Bags Forecast by Type



12.7 Global Pasted Valve Bags Forecast by Application

13 KEY PLAYERS ANALYSIS

- 4	\sim	- 4	B /			
7	3.	1	N	\sim	\sim	ш
- 1	_	- 1	11/			ш

- 13.1.1 Mondi Company Information
- 13.1.2 Mondi Pasted Valve Bags Product Portfolios and Specifications
- 13.1.3 Mondi Pasted Valve Bags Sales, Revenue, Price and Gross Margin (2019-2024)
 - 13.1.4 Mondi Main Business Overview
 - 13.1.5 Mondi Latest Developments

13.2 Coveris

- 13.2.1 Coveris Company Information
- 13.2.2 Coveris Pasted Valve Bags Product Portfolios and Specifications
- 13.2.3 Coveris Pasted Valve Bags Sales, Revenue, Price and Gross Margin (2019-2024)
 - 13.2.4 Coveris Main Business Overview
 - 13.2.5 Coveris Latest Developments

13.3 Novey Bag

- 13.3.1 Novey Bag Company Information
- 13.3.2 Novey Bag Pasted Valve Bags Product Portfolios and Specifications
- 13.3.3 Novey Bag Pasted Valve Bags Sales, Revenue, Price and Gross Margin (2019-2024)
 - 13.3.4 Novey Bag Main Business Overview
 - 13.3.5 Novey Bag Latest Developments

13.4 Langston

- 13.4.1 Langston Company Information
- 13.4.2 Langston Pasted Valve Bags Product Portfolios and Specifications
- 13.4.3 Langston Pasted Valve Bags Sales, Revenue, Price and Gross Margin (2019-2024)
 - 13.4.4 Langston Main Business Overview
 - 13.4.5 Langston Latest Developments

13.5 United Bag

- 13.5.1 United Bag Company Information
- 13.5.2 United Bag Pasted Valve Bags Product Portfolios and Specifications
- 13.5.3 United Bag Pasted Valve Bags Sales, Revenue, Price and Gross Margin (2019-2024)
 - 13.5.4 United Bag Main Business Overview
 - 13.5.5 United Bag Latest Developments



13.6 Shinil PNS

- 13.6.1 Shinil PNS Company Information
- 13.6.2 Shinil PNS Pasted Valve Bags Product Portfolios and Specifications
- 13.6.3 Shinil PNS Pasted Valve Bags Sales, Revenue, Price and Gross Margin (2019-2024)
 - 13.6.4 Shinil PNS Main Business Overview
 - 13.6.5 Shinil PNS Latest Developments

13.7 Daman Polyfabs

- 13.7.1 Daman Polyfabs Company Information
- 13.7.2 Daman Polyfabs Pasted Valve Bags Product Portfolios and Specifications
- 13.7.3 Daman Polyfabs Pasted Valve Bags Sales, Revenue, Price and Gross Margin (2019-2024)
 - 13.7.4 Daman Polyfabs Main Business Overview
 - 13.7.5 Daman Polyfabs Latest Developments

13.8 Rosenflex

- 13.8.1 Rosenflex Company Information
- 13.8.2 Rosenflex Pasted Valve Bags Product Portfolios and Specifications
- 13.8.3 Rosenflex Pasted Valve Bags Sales, Revenue, Price and Gross Margin (2019-2024)
 - 13.8.4 Rosenflex Main Business Overview
 - 13.8.5 Rosenflex Latest Developments
- 13.9 Trombini
 - 13.9.1 Trombini Company Information
 - 13.9.2 Trombini Pasted Valve Bags Product Portfolios and Specifications
- 13.9.3 Trombini Pasted Valve Bags Sales, Revenue, Price and Gross Margin (2019-2024)
 - 13.9.4 Trombini Main Business Overview
 - 13.9.5 Trombini Latest Developments
- 13.10 Material Motion
- 13.10.1 Material Motion Company Information
- 13.10.2 Material Motion Pasted Valve Bags Product Portfolios and Specifications
- 13.10.3 Material Motion Pasted Valve Bags Sales, Revenue, Price and Gross Margin (2019-2024)
 - 13.10.4 Material Motion Main Business Overview
 - 13.10.5 Material Motion Latest Developments

13.11 Gelpac

- 13.11.1 Gelpac Company Information
- 13.11.2 Gelpac Pasted Valve Bags Product Portfolios and Specifications
- 13.11.3 Gelpac Pasted Valve Bags Sales, Revenue, Price and Gross Margin



(2019-2024)

- 13.11.4 Gelpac Main Business Overview
- 13.11.5 Gelpac Latest Developments
- 13.12 Bag Supply
- 13.12.1 Bag Supply Company Information
- 13.12.2 Bag Supply Pasted Valve Bags Product Portfolios and Specifications
- 13.12.3 Bag Supply Pasted Valve Bags Sales, Revenue, Price and Gross Margin (2019-2024)
 - 13.12.4 Bag Supply Main Business Overview
 - 13.12.5 Bag Supply Latest Developments
- 13.13 Apack Manufacturing Sdn Bhd
 - 13.13.1 Apack Manufacturing Sdn Bhd Company Information
- 13.13.2 Apack Manufacturing Sdn Bhd Pasted Valve Bags Product Portfolios and Specifications
- 13.13.3 Apack Manufacturing Sdn Bhd Pasted Valve Bags Sales, Revenue, Price and Gross Margin (2019-2024)
 - 13.13.4 Apack Manufacturing Sdn Bhd Main Business Overview
 - 13.13.5 Apack Manufacturing Sdn Bhd Latest Developments

14 RESEARCH FINDINGS AND CONCLUSION



List Of Tables

LIST OF TABLES

- Table 1. Pasted Valve Bags Annual Sales CAGR by Geographic Region (2019, 2023 &
- 2030) & (\$ millions)
- Table 2. Pasted Valve Bags Annual Sales CAGR by Country/Region (2019, 2023 &
- 2030) & (\$ millions)
- Table 3. Major Players of Single Bag
- Table 4. Major Players of Multi-layer Bag
- Table 5. Global Pasted Valve Bags Sales by Type (2019-2024) & (K Units)
- Table 6. Global Pasted Valve Bags Sales Market Share by Type (2019-2024)
- Table 7. Global Pasted Valve Bags Revenue by Type (2019-2024) & (\$ million)
- Table 8. Global Pasted Valve Bags Revenue Market Share by Type (2019-2024)
- Table 9. Global Pasted Valve Bags Sale Price by Type (2019-2024) & (USD/Unit)
- Table 10. Global Pasted Valve Bags Sales by Application (2019-2024) & (K Units)
- Table 11. Global Pasted Valve Bags Sales Market Share by Application (2019-2024)
- Table 12. Global Pasted Valve Bags Revenue by Application (2019-2024)
- Table 13. Global Pasted Valve Bags Revenue Market Share by Application (2019-2024)
- Table 14. Global Pasted Valve Bags Sale Price by Application (2019-2024) & (USD/Unit)
- Table 15. Global Pasted Valve Bags Sales by Company (2019-2024) & (K Units)
- Table 16. Global Pasted Valve Bags Sales Market Share by Company (2019-2024)
- Table 17. Global Pasted Valve Bags Revenue by Company (2019-2024) (\$ Millions)
- Table 18. Global Pasted Valve Bags Revenue Market Share by Company (2019-2024)
- Table 19. Global Pasted Valve Bags Sale Price by Company (2019-2024) & (USD/Unit)
- Table 20. Key Manufacturers Pasted Valve Bags Producing Area Distribution and Sales Area
- Table 21. Players Pasted Valve Bags Products Offered
- Table 22. Pasted Valve Bags Concentration Ratio (CR3, CR5 and CR10) & (2019-2024)
- Table 23. New Products and Potential Entrants
- Table 24. Mergers & Acquisitions, Expansion
- Table 25. Global Pasted Valve Bags Sales by Geographic Region (2019-2024) & (K Units)
- Table 26. Global Pasted Valve Bags Sales Market Share Geographic Region (2019-2024)
- Table 27. Global Pasted Valve Bags Revenue by Geographic Region (2019-2024) & (\$ millions)
- Table 28. Global Pasted Valve Bags Revenue Market Share by Geographic Region



(2019-2024)

Table 29. Global Pasted Valve Bags Sales by Country/Region (2019-2024) & (K Units)

Table 30. Global Pasted Valve Bags Sales Market Share by Country/Region (2019-2024)

Table 31. Global Pasted Valve Bags Revenue by Country/Region (2019-2024) & (\$ millions)

Table 32. Global Pasted Valve Bags Revenue Market Share by Country/Region (2019-2024)

Table 33. Americas Pasted Valve Bags Sales by Country (2019-2024) & (K Units)

Table 34. Americas Pasted Valve Bags Sales Market Share by Country (2019-2024)

Table 35. Americas Pasted Valve Bags Revenue by Country (2019-2024) & (\$ Millions)

Table 36. Americas Pasted Valve Bags Revenue Market Share by Country (2019-2024)

Table 37. Americas Pasted Valve Bags Sales by Type (2019-2024) & (K Units)

Table 38. Americas Pasted Valve Bags Sales by Application (2019-2024) & (K Units)

Table 39. APAC Pasted Valve Bags Sales by Region (2019-2024) & (K Units)

Table 40. APAC Pasted Valve Bags Sales Market Share by Region (2019-2024)

Table 41. APAC Pasted Valve Bags Revenue by Region (2019-2024) & (\$ Millions)

Table 42. APAC Pasted Valve Bags Revenue Market Share by Region (2019-2024)

Table 43. APAC Pasted Valve Bags Sales by Type (2019-2024) & (K Units)

Table 44. APAC Pasted Valve Bags Sales by Application (2019-2024) & (K Units)

Table 45. Europe Pasted Valve Bags Sales by Country (2019-2024) & (K Units)

Table 46. Europe Pasted Valve Bags Sales Market Share by Country (2019-2024)

Table 47. Europe Pasted Valve Bags Revenue by Country (2019-2024) & (\$ Millions)

Table 48. Europe Pasted Valve Bags Revenue Market Share by Country (2019-2024)

Table 49. Europe Pasted Valve Bags Sales by Type (2019-2024) & (K Units)

Table 50. Europe Pasted Valve Bags Sales by Application (2019-2024) & (K Units)

Table 51. Middle East & Africa Pasted Valve Bags Sales by Country (2019-2024) & (K Units)

Table 52. Middle East & Africa Pasted Valve Bags Sales Market Share by Country (2019-2024)

Table 53. Middle East & Africa Pasted Valve Bags Revenue by Country (2019-2024) & (\$ Millions)

Table 54. Middle East & Africa Pasted Valve Bags Revenue Market Share by Country (2019-2024)

Table 55. Middle East & Africa Pasted Valve Bags Sales by Type (2019-2024) & (K Units)

Table 56. Middle East & Africa Pasted Valve Bags Sales by Application (2019-2024) & (K Units)

Table 57. Key Market Drivers & Growth Opportunities of Pasted Valve Bags



- Table 58. Key Market Challenges & Risks of Pasted Valve Bags
- Table 59. Key Industry Trends of Pasted Valve Bags
- Table 60. Pasted Valve Bags Raw Material
- Table 61. Key Suppliers of Raw Materials
- Table 62. Pasted Valve Bags Distributors List
- Table 63. Pasted Valve Bags Customer List
- Table 64. Global Pasted Valve Bags Sales Forecast by Region (2025-2030) & (K Units)
- Table 65. Global Pasted Valve Bags Revenue Forecast by Region (2025-2030) & (\$ millions)
- Table 66. Americas Pasted Valve Bags Sales Forecast by Country (2025-2030) & (K Units)
- Table 67. Americas Pasted Valve Bags Revenue Forecast by Country (2025-2030) & (\$ millions)
- Table 68. APAC Pasted Valve Bags Sales Forecast by Region (2025-2030) & (K Units)
- Table 69. APAC Pasted Valve Bags Revenue Forecast by Region (2025-2030) & (\$ millions)
- Table 70. Europe Pasted Valve Bags Sales Forecast by Country (2025-2030) & (K Units)
- Table 71. Europe Pasted Valve Bags Revenue Forecast by Country (2025-2030) & (\$ millions)
- Table 72. Middle East & Africa Pasted Valve Bags Sales Forecast by Country (2025-2030) & (K Units)
- Table 73. Middle East & Africa Pasted Valve Bags Revenue Forecast by Country (2025-2030) & (\$ millions)
- Table 74. Global Pasted Valve Bags Sales Forecast by Type (2025-2030) & (K Units)
- Table 75. Global Pasted Valve Bags Revenue Forecast by Type (2025-2030) & (\$ Millions)
- Table 76. Global Pasted Valve Bags Sales Forecast by Application (2025-2030) & (K Units)
- Table 77. Global Pasted Valve Bags Revenue Forecast by Application (2025-2030) & (\$ Millions)
- Table 78. Mondi Basic Information, Pasted Valve Bags Manufacturing Base, Sales Area and Its Competitors
- Table 79. Mondi Pasted Valve Bags Product Portfolios and Specifications
- Table 80. Mondi Pasted Valve Bags Sales (K Units), Revenue (\$ Million), Price (USD/Unit) and Gross Margin (2019-2024)
- Table 81. Mondi Main Business
- Table 82. Mondi Latest Developments
- Table 83. Coveris Basic Information, Pasted Valve Bags Manufacturing Base, Sales



Area and Its Competitors

Table 84. Coveris Pasted Valve Bags Product Portfolios and Specifications

Table 85. Coveris Pasted Valve Bags Sales (K Units), Revenue (\$ Million), Price

(USD/Unit) and Gross Margin (2019-2024)

Table 86. Coveris Main Business

Table 87. Coveris Latest Developments

Table 88. Novey Bag Basic Information, Pasted Valve Bags Manufacturing Base, Sales

Area and Its Competitors

Table 89. Novey Bag Pasted Valve Bags Product Portfolios and Specifications

Table 90. Novey Bag Pasted Valve Bags Sales (K Units), Revenue (\$ Million), Price

(USD/Unit) and Gross Margin (2019-2024)

Table 91. Novey Bag Main Business

Table 92. Novey Bag Latest Developments

Table 93. Langston Basic Information, Pasted Valve Bags Manufacturing Base, Sales

Area and Its Competitors

Table 94. Langston Pasted Valve Bags Product Portfolios and Specifications

Table 95. Langston Pasted Valve Bags Sales (K Units), Revenue (\$ Million), Price

(USD/Unit) and Gross Margin (2019-2024)

Table 96. Langston Main Business

Table 97. Langston Latest Developments

Table 98. United Bag Basic Information, Pasted Valve Bags Manufacturing Base, Sales

Area and Its Competitors

Table 99. United Bag Pasted Valve Bags Product Portfolios and Specifications

Table 100. United Bag Pasted Valve Bags Sales (K Units), Revenue (\$ Million), Price

(USD/Unit) and Gross Margin (2019-2024)

Table 101. United Bag Main Business

Table 102. United Bag Latest Developments

Table 103. Shinil PNS Basic Information, Pasted Valve Bags Manufacturing Base,

Sales Area and Its Competitors

Table 104. Shinil PNS Pasted Valve Bags Product Portfolios and Specifications

Table 105. Shinil PNS Pasted Valve Bags Sales (K Units), Revenue (\$ Million), Price

(USD/Unit) and Gross Margin (2019-2024)

Table 106. Shinil PNS Main Business

Table 107. Shinil PNS Latest Developments

Table 108. Daman Polyfabs Basic Information, Pasted Valve Bags Manufacturing Base,

Sales Area and Its Competitors

Table 109. Daman Polyfabs Pasted Valve Bags Product Portfolios and Specifications

Table 110. Daman Polyfabs Pasted Valve Bags Sales (K Units), Revenue (\$ Million),

Price (USD/Unit) and Gross Margin (2019-2024)



- Table 111. Daman Polyfabs Main Business
- Table 112. Daman Polyfabs Latest Developments
- Table 113. Rosenflex Basic Information, Pasted Valve Bags Manufacturing Base, Sales Area and Its Competitors
- Table 114. Rosenflex Pasted Valve Bags Product Portfolios and Specifications
- Table 115. Rosenflex Pasted Valve Bags Sales (K Units), Revenue (\$ Million), Price (USD/Unit) and Gross Margin (2019-2024)
- Table 116. Rosenflex Main Business
- Table 117. Rosenflex Latest Developments
- Table 118. Trombini Basic Information, Pasted Valve Bags Manufacturing Base, Sales Area and Its Competitors
- Table 119. Trombini Pasted Valve Bags Product Portfolios and Specifications
- Table 120. Trombini Pasted Valve Bags Sales (K Units), Revenue (\$ Million), Price (USD/Unit) and Gross Margin (2019-2024)
- Table 121. Trombini Main Business
- Table 122. Trombini Latest Developments
- Table 123. Material Motion Basic Information, Pasted Valve Bags Manufacturing Base, Sales Area and Its Competitors
- Sales Alea and its Competitors
- Table 124. Material Motion Pasted Valve Bags Product Portfolios and Specifications
- Table 125. Material Motion Pasted Valve Bags Sales (K Units), Revenue (\$ Million),
- Price (USD/Unit) and Gross Margin (2019-2024)
- Table 126. Material Motion Main Business
- Table 127. Material Motion Latest Developments
- Table 128. Gelpac Basic Information, Pasted Valve Bags Manufacturing Base, Sales Area and Its Competitors
- Table 129. Gelpac Pasted Valve Bags Product Portfolios and Specifications
- Table 130. Gelpac Pasted Valve Bags Sales (K Units), Revenue (\$ Million), Price (USD/Unit) and Gross Margin (2019-2024)
- Table 131. Gelpac Main Business
- Table 132. Gelpac Latest Developments
- Table 133. Bag Supply Basic Information, Pasted Valve Bags Manufacturing Base,
- Sales Area and Its Competitors
- Table 134. Bag Supply Pasted Valve Bags Product Portfolios and Specifications
- Table 135. Bag Supply Pasted Valve Bags Sales (K Units), Revenue (\$ Million), Price (USD/Unit) and Gross Margin (2019-2024)
- Table 136. Bag Supply Main Business
- Table 137. Bag Supply Latest Developments
- Table 138. Apack Manufacturing Sdn Bhd Basic Information, Pasted Valve Bags Manufacturing Base, Sales Area and Its Competitors



Table 139. Apack Manufacturing Sdn Bhd Pasted Valve Bags Product Portfolios and Specifications

Table 140. Apack Manufacturing Sdn Bhd Pasted Valve Bags Sales (K Units), Revenue (\$ Million), Price (USD/Unit) and Gross Margin (2019-2024)

Table 141. Apack Manufacturing Sdn Bhd Main Business

Table 142. Apack Manufacturing Sdn Bhd Latest Developments



List Of Figures

LIST OF FIGURES

- Figure 1. Picture of Pasted Valve Bags
- Figure 2. Pasted Valve Bags Report Years Considered
- Figure 3. Research Objectives
- Figure 4. Research Methodology
- Figure 5. Research Process and Data Source
- Figure 6. Global Pasted Valve Bags Sales Growth Rate 2019-2030 (K Units)
- Figure 7. Global Pasted Valve Bags Revenue Growth Rate 2019-2030 (\$ Millions)
- Figure 8. Pasted Valve Bags Sales by Region (2019, 2023 & 2030) & (\$ Millions)
- Figure 9. Product Picture of Single Bag
- Figure 10. Product Picture of Multi-layer Bag
- Figure 11. Global Pasted Valve Bags Sales Market Share by Type in 2023
- Figure 12. Global Pasted Valve Bags Revenue Market Share by Type (2019-2024)
- Figure 13. Pasted Valve Bags Consumed in Packaging
- Figure 14. Global Pasted Valve Bags Market: Packaging (2019-2024) & (K Units)
- Figure 15. Pasted Valve Bags Consumed in Transport
- Figure 16. Global Pasted Valve Bags Market: Transport (2019-2024) & (K Units)
- Figure 17. Pasted Valve Bags Consumed in Others
- Figure 18. Global Pasted Valve Bags Market: Others (2019-2024) & (K Units)
- Figure 19. Global Pasted Valve Bags Sales Market Share by Application (2023)
- Figure 20. Global Pasted Valve Bags Revenue Market Share by Application in 2023
- Figure 21. Pasted Valve Bags Sales Market by Company in 2023 (K Units)
- Figure 22. Global Pasted Valve Bags Sales Market Share by Company in 2023
- Figure 23. Pasted Valve Bags Revenue Market by Company in 2023 (\$ Million)
- Figure 24. Global Pasted Valve Bags Revenue Market Share by Company in 2023
- Figure 25. Global Pasted Valve Bags Sales Market Share by Geographic Region (2019-2024)
- Figure 26. Global Pasted Valve Bags Revenue Market Share by Geographic Region in 2023
- Figure 27. Americas Pasted Valve Bags Sales 2019-2024 (K Units)
- Figure 28. Americas Pasted Valve Bags Revenue 2019-2024 (\$ Millions)
- Figure 29. APAC Pasted Valve Bags Sales 2019-2024 (K Units)
- Figure 30. APAC Pasted Valve Bags Revenue 2019-2024 (\$ Millions)
- Figure 31. Europe Pasted Valve Bags Sales 2019-2024 (K Units)
- Figure 32. Europe Pasted Valve Bags Revenue 2019-2024 (\$ Millions)
- Figure 33. Middle East & Africa Pasted Valve Bags Sales 2019-2024 (K Units)



- Figure 34. Middle East & Africa Pasted Valve Bags Revenue 2019-2024 (\$ Millions)
- Figure 35. Americas Pasted Valve Bags Sales Market Share by Country in 2023
- Figure 36. Americas Pasted Valve Bags Revenue Market Share by Country in 2023
- Figure 37. Americas Pasted Valve Bags Sales Market Share by Type (2019-2024)
- Figure 38. Americas Pasted Valve Bags Sales Market Share by Application (2019-2024)
- Figure 39. United States Pasted Valve Bags Revenue Growth 2019-2024 (\$ Millions)
- Figure 40. Canada Pasted Valve Bags Revenue Growth 2019-2024 (\$ Millions)
- Figure 41. Mexico Pasted Valve Bags Revenue Growth 2019-2024 (\$ Millions)
- Figure 42. Brazil Pasted Valve Bags Revenue Growth 2019-2024 (\$ Millions)
- Figure 43. APAC Pasted Valve Bags Sales Market Share by Region in 2023
- Figure 44. APAC Pasted Valve Bags Revenue Market Share by Regions in 2023
- Figure 45. APAC Pasted Valve Bags Sales Market Share by Type (2019-2024)
- Figure 46. APAC Pasted Valve Bags Sales Market Share by Application (2019-2024)
- Figure 47. China Pasted Valve Bags Revenue Growth 2019-2024 (\$ Millions)
- Figure 48. Japan Pasted Valve Bags Revenue Growth 2019-2024 (\$ Millions)
- Figure 49. South Korea Pasted Valve Bags Revenue Growth 2019-2024 (\$ Millions)
- Figure 50. Southeast Asia Pasted Valve Bags Revenue Growth 2019-2024 (\$ Millions)
- Figure 51. India Pasted Valve Bags Revenue Growth 2019-2024 (\$ Millions)
- Figure 52. Australia Pasted Valve Bags Revenue Growth 2019-2024 (\$ Millions)
- Figure 53. China Taiwan Pasted Valve Bags Revenue Growth 2019-2024 (\$ Millions)
- Figure 54. Europe Pasted Valve Bags Sales Market Share by Country in 2023
- Figure 55. Europe Pasted Valve Bags Revenue Market Share by Country in 2023
- Figure 56. Europe Pasted Valve Bags Sales Market Share by Type (2019-2024)
- Figure 57. Europe Pasted Valve Bags Sales Market Share by Application (2019-2024)
- Figure 58. Germany Pasted Valve Bags Revenue Growth 2019-2024 (\$ Millions)
- Figure 59. France Pasted Valve Bags Revenue Growth 2019-2024 (\$ Millions)
- Figure 60. UK Pasted Valve Bags Revenue Growth 2019-2024 (\$ Millions)
- Figure 61. Italy Pasted Valve Bags Revenue Growth 2019-2024 (\$ Millions)
- Figure 62. Russia Pasted Valve Bags Revenue Growth 2019-2024 (\$ Millions)
- Figure 63. Middle East & Africa Pasted Valve Bags Sales Market Share by Country in 2023
- Figure 64. Middle East & Africa Pasted Valve Bags Revenue Market Share by Country in 2023
- Figure 65. Middle East & Africa Pasted Valve Bags Sales Market Share by Type (2019-2024)
- Figure 66. Middle East & Africa Pasted Valve Bags Sales Market Share by Application (2019-2024)
- Figure 67. Egypt Pasted Valve Bags Revenue Growth 2019-2024 (\$ Millions)
- Figure 68. South Africa Pasted Valve Bags Revenue Growth 2019-2024 (\$ Millions)



- Figure 69. Israel Pasted Valve Bags Revenue Growth 2019-2024 (\$ Millions)
- Figure 70. Turkey Pasted Valve Bags Revenue Growth 2019-2024 (\$ Millions)
- Figure 71. GCC Country Pasted Valve Bags Revenue Growth 2019-2024 (\$ Millions)
- Figure 72. Manufacturing Cost Structure Analysis of Pasted Valve Bags in 2023
- Figure 73. Manufacturing Process Analysis of Pasted Valve Bags
- Figure 74. Industry Chain Structure of Pasted Valve Bags
- Figure 75. Channels of Distribution
- Figure 76. Global Pasted Valve Bags Sales Market Forecast by Region (2025-2030)
- Figure 77. Global Pasted Valve Bags Revenue Market Share Forecast by Region (2025-2030)
- Figure 78. Global Pasted Valve Bags Sales Market Share Forecast by Type (2025-2030)
- Figure 79. Global Pasted Valve Bags Revenue Market Share Forecast by Type (2025-2030)
- Figure 80. Global Pasted Valve Bags Sales Market Share Forecast by Application (2025-2030)
- Figure 81. Global Pasted Valve Bags Revenue Market Share Forecast by Application (2025-2030)



I would like to order

Product name: Global Pasted Valve Bags Market Growth 2024-2030

Product link: https://marketpublishers.com/r/GC9DDBA0AE0EN.html

Price: US\$ 3,660.00 (Single User License / Electronic Delivery)

If you want to order Corporate License or Hard Copy, please, contact our Customer

Service:

info@marketpublishers.com

Payment

To pay by Credit Card (Visa, MasterCard, American Express, PayPal), please, click button on product page https://marketpublishers.com/r/GC9DDBA0AE0EN.html

To pay by Wire Transfer, please, fill in your contact details in the form below:

First name:	
Last name:	
Email:	
Company:	
Address:	
City:	
Zip code:	
Country:	
Tel:	
Fax:	
Your message:	
	**All fields are required
	Custumer signature

Please, note that by ordering from marketpublishers.com you are agreeing to our Terms & Conditions at https://marketpublishers.com/docs/terms.html

To place an order via fax simply print this form, fill in the information below and fax the completed form to +44 20 7900 3970