

# Global Pasta Forming Machines Market Growth 2024-2030

https://marketpublishers.com/r/GDE758836B8BEN.html

Date: June 2024

Pages: 112

Price: US\$ 3,660.00 (Single User License)

ID: GDE758836B8BEN

# **Abstracts**

The report requires updating with new data and is sent in 48 hours after order is placed.

According to our LPI (LP Information) latest study, the global Pasta Forming Machines market size was valued at US\$ million in 2023. With growing demand in downstream market, the Pasta Forming Machines is forecast to a readjusted size of US\$ million by 2030 with a CAGR of % during review period.

The research report highlights the growth potential of the global Pasta Forming Machines market. Pasta Forming Machines are expected to show stable growth in the future market. However, product differentiation, reducing costs, and supply chain optimization remain crucial for the widespread adoption of Pasta Forming Machines. Market players need to invest in research and development, forge strategic partnerships, and align their offerings with evolving consumer preferences to capitalize on the immense opportunities presented by the Pasta Forming Machines market.

Pasta forming machines are used to make pasta in different shapes.

# Key Features:

The report on Pasta Forming Machines market reflects various aspects and provide valuable insights into the industry.

Market Size and Growth: The research report provide an overview of the current size and growth of the Pasta Forming Machines market. It may include historical data, market segmentation by Type (e.g., Automatic Pasta Forming Machines, Manual Pasta Forming Machines), and regional breakdowns.



Market Drivers and Challenges: The report can identify and analyse the factors driving the growth of the Pasta Forming Machines market, such as government regulations, environmental concerns, technological advancements, and changing consumer preferences. It can also highlight the challenges faced by the industry, including infrastructure limitations, range anxiety, and high upfront costs.

Competitive Landscape: The research report provides analysis of the competitive landscape within the Pasta Forming Machines market. It includes profiles of key players, their market share, strategies, and product offerings. The report can also highlight emerging players and their potential impact on the market.

Technological Developments: The research report can delve into the latest technological developments in the Pasta Forming Machines industry. This include advancements in Pasta Forming Machines technology, Pasta Forming Machines new entrants, Pasta Forming Machines new investment, and other innovations that are shaping the future of Pasta Forming Machines.

Downstream Procumbent Preference: The report can shed light on customer procumbent behaviour and adoption trends in the Pasta Forming Machines market. It includes factors influencing customer 'purchasing decisions, preferences for Pasta Forming Machines product.

Government Policies and Incentives: The research report analyse the impact of government policies and incentives on the Pasta Forming Machines market. This may include an assessment of regulatory frameworks, subsidies, tax incentives, and other measures aimed at promoting Pasta Forming Machines market. The report also evaluates the effectiveness of these policies in driving market growth.

Environmental Impact and Sustainability: The research report assess the environmental impact and sustainability aspects of the Pasta Forming Machines market.

Market Forecasts and Future Outlook: Based on the analysis conducted, the research report provide market forecasts and outlook for the Pasta Forming Machines industry. This includes projections of market size, growth rates, regional trends, and predictions on technological advancements and policy developments.

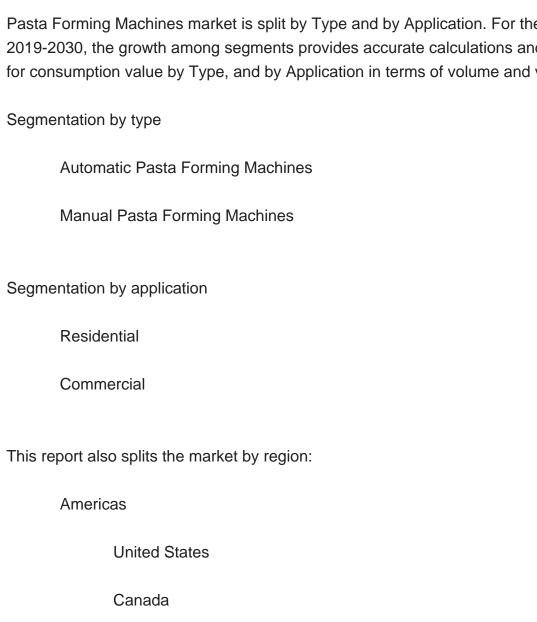
Recommendations and Opportunities: The report conclude with recommendations for industry stakeholders, policymakers, and investors. It highlights potential opportunities



for market players to capitalize on emerging trends, overcome challenges, and contribute to the growth and development of the Pasta Forming Machines market.

Market Segmentation:

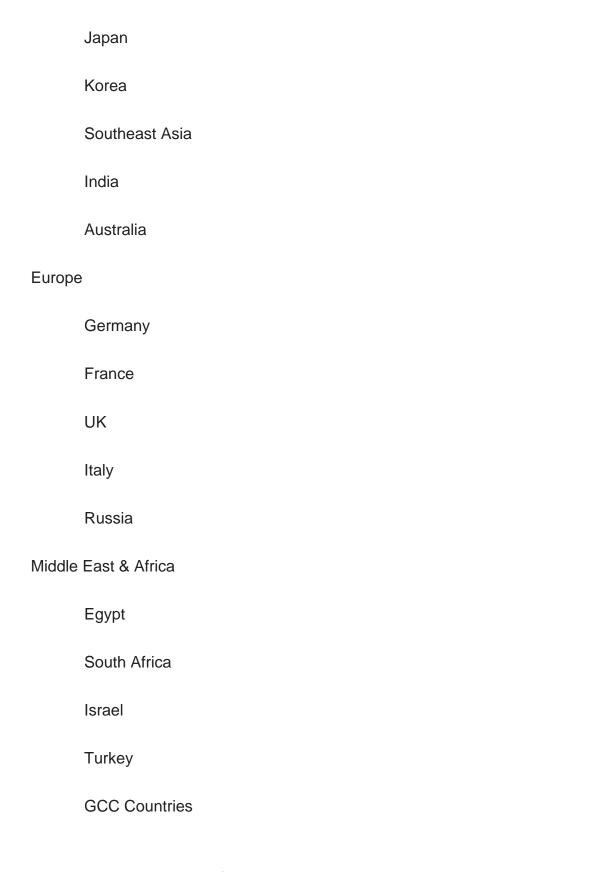
Pasta Forming Machines market is split by Type and by Application. For the period 2019-2030, the growth among segments provides accurate calculations and forecasts for consumption value by Type, and by Application in terms of volume and value.



Brazil **APAC** China

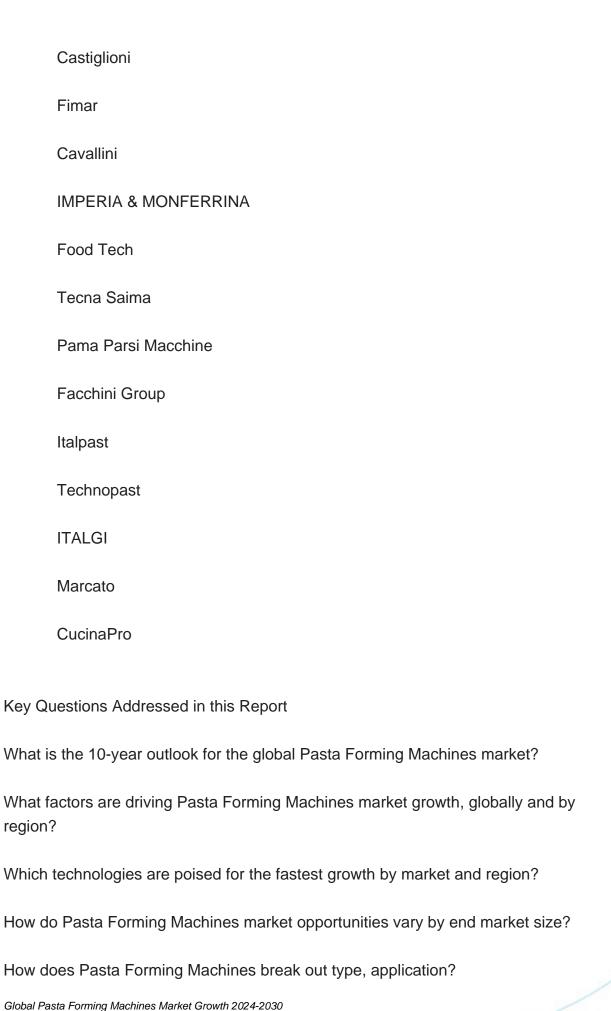
Mexico





The below companies that are profiled have been selected based on inputs gathered from primary experts and analyzing the company's coverage, product portfolio, its market penetration.







# **Contents**

#### 1 SCOPE OF THE REPORT

- 1.1 Market Introduction
- 1.2 Years Considered
- 1.3 Research Objectives
- 1.4 Market Research Methodology
- 1.5 Research Process and Data Source
- 1.6 Economic Indicators
- 1.7 Currency Considered
- 1.8 Market Estimation Caveats

#### **2 EXECUTIVE SUMMARY**

- 2.1 World Market Overview
  - 2.1.1 Global Pasta Forming Machines Annual Sales 2019-2030
- 2.1.2 World Current & Future Analysis for Pasta Forming Machines by Geographic Region, 2019, 2023 & 2030
- 2.1.3 World Current & Future Analysis for Pasta Forming Machines by Country/Region, 2019, 2023 & 2030
- 2.2 Pasta Forming Machines Segment by Type
  - 2.2.1 Automatic Pasta Forming Machines
  - 2.2.2 Manual Pasta Forming Machines
- 2.3 Pasta Forming Machines Sales by Type
  - 2.3.1 Global Pasta Forming Machines Sales Market Share by Type (2019-2024)
- 2.3.2 Global Pasta Forming Machines Revenue and Market Share by Type (2019-2024)
- 2.3.3 Global Pasta Forming Machines Sale Price by Type (2019-2024)
- 2.4 Pasta Forming Machines Segment by Application
  - 2.4.1 Residential
  - 2.4.2 Commercial
- 2.5 Pasta Forming Machines Sales by Application
  - 2.5.1 Global Pasta Forming Machines Sale Market Share by Application (2019-2024)
- 2.5.2 Global Pasta Forming Machines Revenue and Market Share by Application (2019-2024)
- 2.5.3 Global Pasta Forming Machines Sale Price by Application (2019-2024)

# **3 GLOBAL PASTA FORMING MACHINES BY COMPANY**



- 3.1 Global Pasta Forming Machines Breakdown Data by Company
  - 3.1.1 Global Pasta Forming Machines Annual Sales by Company (2019-2024)
- 3.1.2 Global Pasta Forming Machines Sales Market Share by Company (2019-2024)
- 3.2 Global Pasta Forming Machines Annual Revenue by Company (2019-2024)
  - 3.2.1 Global Pasta Forming Machines Revenue by Company (2019-2024)
- 3.2.2 Global Pasta Forming Machines Revenue Market Share by Company (2019-2024)
- 3.3 Global Pasta Forming Machines Sale Price by Company
- 3.4 Key Manufacturers Pasta Forming Machines Producing Area Distribution, Sales Area, Product Type
  - 3.4.1 Key Manufacturers Pasta Forming Machines Product Location Distribution
  - 3.4.2 Players Pasta Forming Machines Products Offered
- 3.5 Market Concentration Rate Analysis
  - 3.5.1 Competition Landscape Analysis
  - 3.5.2 Concentration Ratio (CR3, CR5 and CR10) & (2019-2024)
- 3.6 New Products and Potential Entrants
- 3.7 Mergers & Acquisitions, Expansion

# 4 WORLD HISTORIC REVIEW FOR PASTA FORMING MACHINES BY GEOGRAPHIC REGION

- 4.1 World Historic Pasta Forming Machines Market Size by Geographic Region (2019-2024)
- 4.1.1 Global Pasta Forming Machines Annual Sales by Geographic Region (2019-2024)
- 4.1.2 Global Pasta Forming Machines Annual Revenue by Geographic Region (2019-2024)
- 4.2 World Historic Pasta Forming Machines Market Size by Country/Region (2019-2024)
  - 4.2.1 Global Pasta Forming Machines Annual Sales by Country/Region (2019-2024)
- 4.2.2 Global Pasta Forming Machines Annual Revenue by Country/Region (2019-2024)
- 4.3 Americas Pasta Forming Machines Sales Growth
- 4.4 APAC Pasta Forming Machines Sales Growth
- 4.5 Europe Pasta Forming Machines Sales Growth
- 4.6 Middle East & Africa Pasta Forming Machines Sales Growth

## **5 AMERICAS**



- 5.1 Americas Pasta Forming Machines Sales by Country
  - 5.1.1 Americas Pasta Forming Machines Sales by Country (2019-2024)
  - 5.1.2 Americas Pasta Forming Machines Revenue by Country (2019-2024)
- 5.2 Americas Pasta Forming Machines Sales by Type
- 5.3 Americas Pasta Forming Machines Sales by Application
- 5.4 United States
- 5.5 Canada
- 5.6 Mexico
- 5.7 Brazil

#### 6 APAC

- 6.1 APAC Pasta Forming Machines Sales by Region
  - 6.1.1 APAC Pasta Forming Machines Sales by Region (2019-2024)
- 6.1.2 APAC Pasta Forming Machines Revenue by Region (2019-2024)
- 6.2 APAC Pasta Forming Machines Sales by Type
- 6.3 APAC Pasta Forming Machines Sales by Application
- 6.4 China
- 6.5 Japan
- 6.6 South Korea
- 6.7 Southeast Asia
- 6.8 India
- 6.9 Australia
- 6.10 China Taiwan

#### **7 EUROPE**

- 7.1 Europe Pasta Forming Machines by Country
- 7.1.1 Europe Pasta Forming Machines Sales by Country (2019-2024)
- 7.1.2 Europe Pasta Forming Machines Revenue by Country (2019-2024)
- 7.2 Europe Pasta Forming Machines Sales by Type
- 7.3 Europe Pasta Forming Machines Sales by Application
- 7.4 Germany
- 7.5 France
- 7.6 UK
- 7.7 Italy
- 7.8 Russia



#### **8 MIDDLE EAST & AFRICA**

- 8.1 Middle East & Africa Pasta Forming Machines by Country
  - 8.1.1 Middle East & Africa Pasta Forming Machines Sales by Country (2019-2024)
  - 8.1.2 Middle East & Africa Pasta Forming Machines Revenue by Country (2019-2024)
- 8.2 Middle East & Africa Pasta Forming Machines Sales by Type
- 8.3 Middle East & Africa Pasta Forming Machines Sales by Application
- 8.4 Egypt
- 8.5 South Africa
- 8.6 Israel
- 8.7 Turkey
- 8.8 GCC Countries

# 9 MARKET DRIVERS, CHALLENGES AND TRENDS

- 9.1 Market Drivers & Growth Opportunities
- 9.2 Market Challenges & Risks
- 9.3 Industry Trends

# 10 MANUFACTURING COST STRUCTURE ANALYSIS

- 10.1 Raw Material and Suppliers
- 10.2 Manufacturing Cost Structure Analysis of Pasta Forming Machines
- 10.3 Manufacturing Process Analysis of Pasta Forming Machines
- 10.4 Industry Chain Structure of Pasta Forming Machines

# 11 MARKETING, DISTRIBUTORS AND CUSTOMER

- 11.1 Sales Channel
  - 11.1.1 Direct Channels
  - 11.1.2 Indirect Channels
- 11.2 Pasta Forming Machines Distributors
- 11.3 Pasta Forming Machines Customer

# 12 WORLD FORECAST REVIEW FOR PASTA FORMING MACHINES BY GEOGRAPHIC REGION

- 12.1 Global Pasta Forming Machines Market Size Forecast by Region
  - 12.1.1 Global Pasta Forming Machines Forecast by Region (2025-2030)



- 12.1.2 Global Pasta Forming Machines Annual Revenue Forecast by Region (2025-2030)
- 12.2 Americas Forecast by Country
- 12.3 APAC Forecast by Region
- 12.4 Europe Forecast by Country
- 12.5 Middle East & Africa Forecast by Country
- 12.6 Global Pasta Forming Machines Forecast by Type
- 12.7 Global Pasta Forming Machines Forecast by Application

## 13 KEY PLAYERS ANALYSIS

- 13.1 Castiglioni
  - 13.1.1 Castiglioni Company Information
  - 13.1.2 Castiglioni Pasta Forming Machines Product Portfolios and Specifications
- 13.1.3 Castiglioni Pasta Forming Machines Sales, Revenue, Price and Gross Margin (2019-2024)
  - 13.1.4 Castiglioni Main Business Overview
  - 13.1.5 Castiglioni Latest Developments
- 13.2 Fimar
  - 13.2.1 Fimar Company Information
  - 13.2.2 Fimar Pasta Forming Machines Product Portfolios and Specifications
- 13.2.3 Fimar Pasta Forming Machines Sales, Revenue, Price and Gross Margin (2019-2024)
  - 13.2.4 Fimar Main Business Overview
  - 13.2.5 Fimar Latest Developments
- 13.3 Cavallini
  - 13.3.1 Cavallini Company Information
  - 13.3.2 Cavallini Pasta Forming Machines Product Portfolios and Specifications
- 13.3.3 Cavallini Pasta Forming Machines Sales, Revenue, Price and Gross Margin (2019-2024)
  - 13.3.4 Cavallini Main Business Overview
  - 13.3.5 Cavallini Latest Developments
- 13.4 IMPERIA & MONFERRINA
  - 13.4.1 IMPERIA & MONFERRINA Company Information
- 13.4.2 IMPERIA & MONFERRINA Pasta Forming Machines Product Portfolios and Specifications
- 13.4.3 IMPERIA & MONFERRINA Pasta Forming Machines Sales, Revenue, Price and Gross Margin (2019-2024)
  - 13.4.4 IMPERIA & MONFERRINA Main Business Overview



# 13.4.5 IMPERIA & MONFERRINA Latest Developments

- 13.5 Food Tech
  - 13.5.1 Food Tech Company Information
  - 13.5.2 Food Tech Pasta Forming Machines Product Portfolios and Specifications
- 13.5.3 Food Tech Pasta Forming Machines Sales, Revenue, Price and Gross Margin (2019-2024)
  - 13.5.4 Food Tech Main Business Overview
  - 13.5.5 Food Tech Latest Developments
- 13.6 Tecna Saima
  - 13.6.1 Tecna Saima Company Information
  - 13.6.2 Tecna Saima Pasta Forming Machines Product Portfolios and Specifications
- 13.6.3 Tecna Saima Pasta Forming Machines Sales, Revenue, Price and Gross Margin (2019-2024)
  - 13.6.4 Tecna Saima Main Business Overview
  - 13.6.5 Tecna Saima Latest Developments
- 13.7 Pama Parsi Macchine
  - 13.7.1 Pama Parsi Macchine Company Information
- 13.7.2 Pama Parsi Macchine Pasta Forming Machines Product Portfolios and Specifications
- 13.7.3 Pama Parsi Macchine Pasta Forming Machines Sales, Revenue, Price and Gross Margin (2019-2024)
  - 13.7.4 Pama Parsi Macchine Main Business Overview
  - 13.7.5 Pama Parsi Macchine Latest Developments
- 13.8 Facchini Group
  - 13.8.1 Facchini Group Company Information
  - 13.8.2 Facchini Group Pasta Forming Machines Product Portfolios and Specifications
- 13.8.3 Facchini Group Pasta Forming Machines Sales, Revenue, Price and Gross Margin (2019-2024)
  - 13.8.4 Facchini Group Main Business Overview
  - 13.8.5 Facchini Group Latest Developments
- 13.9 Italpast
  - 13.9.1 Italpast Company Information
  - 13.9.2 Italpast Pasta Forming Machines Product Portfolios and Specifications
- 13.9.3 Italpast Pasta Forming Machines Sales, Revenue, Price and Gross Margin (2019-2024)
  - 13.9.4 Italpast Main Business Overview
  - 13.9.5 Italpast Latest Developments
- 13.10 Technopast
  - 13.10.1 Technopast Company Information



- 13.10.2 Technopast Pasta Forming Machines Product Portfolios and Specifications
- 13.10.3 Technopast Pasta Forming Machines Sales, Revenue, Price and Gross Margin (2019-2024)
  - 13.10.4 Technopast Main Business Overview
  - 13.10.5 Technopast Latest Developments
- 13.11 ITALGI
- 13.11.1 ITALGI Company Information
- 13.11.2 ITALGI Pasta Forming Machines Product Portfolios and Specifications
- 13.11.3 ITALGI Pasta Forming Machines Sales, Revenue, Price and Gross Margin (2019-2024)
  - 13.11.4 ITALGI Main Business Overview
  - 13.11.5 ITALGI Latest Developments
- 13.12 Marcato
  - 13.12.1 Marcato Company Information
  - 13.12.2 Marcato Pasta Forming Machines Product Portfolios and Specifications
- 13.12.3 Marcato Pasta Forming Machines Sales, Revenue, Price and Gross Margin (2019-2024)
  - 13.12.4 Marcato Main Business Overview
  - 13.12.5 Marcato Latest Developments
- 13.13 CucinaPro
  - 13.13.1 CucinaPro Company Information
  - 13.13.2 CucinaPro Pasta Forming Machines Product Portfolios and Specifications
- 13.13.3 CucinaPro Pasta Forming Machines Sales, Revenue, Price and Gross Margin (2019-2024)
  - 13.13.4 CucinaPro Main Business Overview
  - 13.13.5 CucinaPro Latest Developments

### 14 RESEARCH FINDINGS AND CONCLUSION



# **List Of Tables**

#### LIST OF TABLES

- Table 1. Pasta Forming Machines Annual Sales CAGR by Geographic Region (2019, 2023 & 2030) & (\$ millions)
- Table 2. Pasta Forming Machines Annual Sales CAGR by Country/Region (2019, 2023 & 2030) & (\$ millions)
- Table 3. Major Players of Automatic Pasta Forming Machines
- Table 4. Major Players of Manual Pasta Forming Machines
- Table 5. Global Pasta Forming Machines Sales by Type (2019-2024) & (Units)
- Table 6. Global Pasta Forming Machines Sales Market Share by Type (2019-2024)
- Table 7. Global Pasta Forming Machines Revenue by Type (2019-2024) & (\$ million)
- Table 8. Global Pasta Forming Machines Revenue Market Share by Type (2019-2024)
- Table 9. Global Pasta Forming Machines Sale Price by Type (2019-2024) & (US\$/Unit)
- Table 10. Global Pasta Forming Machines Sales by Application (2019-2024) & (Units)
- Table 11. Global Pasta Forming Machines Sales Market Share by Application (2019-2024)
- Table 12. Global Pasta Forming Machines Revenue by Application (2019-2024)
- Table 13. Global Pasta Forming Machines Revenue Market Share by Application (2019-2024)
- Table 14. Global Pasta Forming Machines Sale Price by Application (2019-2024) & (US\$/Unit)
- Table 15. Global Pasta Forming Machines Sales by Company (2019-2024) & (Units)
- Table 16. Global Pasta Forming Machines Sales Market Share by Company (2019-2024)
- Table 17. Global Pasta Forming Machines Revenue by Company (2019-2024) (\$ Millions)
- Table 18. Global Pasta Forming Machines Revenue Market Share by Company (2019-2024)
- Table 19. Global Pasta Forming Machines Sale Price by Company (2019-2024) & (US\$/Unit)
- Table 20. Key Manufacturers Pasta Forming Machines Producing Area Distribution and Sales Area
- Table 21. Players Pasta Forming Machines Products Offered
- Table 22. Pasta Forming Machines Concentration Ratio (CR3, CR5 and CR10) & (2019-2024)
- Table 23. New Products and Potential Entrants
- Table 24. Mergers & Acquisitions, Expansion



- Table 25. Global Pasta Forming Machines Sales by Geographic Region (2019-2024) & (Units)
- Table 26. Global Pasta Forming Machines Sales Market Share Geographic Region (2019-2024)
- Table 27. Global Pasta Forming Machines Revenue by Geographic Region (2019-2024) & (\$ millions)
- Table 28. Global Pasta Forming Machines Revenue Market Share by Geographic Region (2019-2024)
- Table 29. Global Pasta Forming Machines Sales by Country/Region (2019-2024) & (Units)
- Table 30. Global Pasta Forming Machines Sales Market Share by Country/Region (2019-2024)
- Table 31. Global Pasta Forming Machines Revenue by Country/Region (2019-2024) & (\$ millions)
- Table 32. Global Pasta Forming Machines Revenue Market Share by Country/Region (2019-2024)
- Table 33. Americas Pasta Forming Machines Sales by Country (2019-2024) & (Units)
- Table 34. Americas Pasta Forming Machines Sales Market Share by Country (2019-2024)
- Table 35. Americas Pasta Forming Machines Revenue by Country (2019-2024) & (\$ Millions)
- Table 36. Americas Pasta Forming Machines Revenue Market Share by Country (2019-2024)
- Table 37. Americas Pasta Forming Machines Sales by Type (2019-2024) & (Units)
- Table 38. Americas Pasta Forming Machines Sales by Application (2019-2024) & (Units)
- Table 39. APAC Pasta Forming Machines Sales by Region (2019-2024) & (Units)
- Table 40. APAC Pasta Forming Machines Sales Market Share by Region (2019-2024)
- Table 41. APAC Pasta Forming Machines Revenue by Region (2019-2024) & (\$ Millions)
- Table 42. APAC Pasta Forming Machines Revenue Market Share by Region (2019-2024)
- Table 43. APAC Pasta Forming Machines Sales by Type (2019-2024) & (Units)
- Table 44. APAC Pasta Forming Machines Sales by Application (2019-2024) & (Units)
- Table 45. Europe Pasta Forming Machines Sales by Country (2019-2024) & (Units)
- Table 46. Europe Pasta Forming Machines Sales Market Share by Country (2019-2024)
- Table 47. Europe Pasta Forming Machines Revenue by Country (2019-2024) & (\$ Millions)
- Table 48. Europe Pasta Forming Machines Revenue Market Share by Country



(2019-2024)

Table 49. Europe Pasta Forming Machines Sales by Type (2019-2024) & (Units)

Table 50. Europe Pasta Forming Machines Sales by Application (2019-2024) & (Units)

Table 51. Middle East & Africa Pasta Forming Machines Sales by Country (2019-2024) & (Units)

Table 52. Middle East & Africa Pasta Forming Machines Sales Market Share by Country (2019-2024)

Table 53. Middle East & Africa Pasta Forming Machines Revenue by Country (2019-2024) & (\$ Millions)

Table 54. Middle East & Africa Pasta Forming Machines Revenue Market Share by Country (2019-2024)

Table 55. Middle East & Africa Pasta Forming Machines Sales by Type (2019-2024) & (Units)

Table 56. Middle East & Africa Pasta Forming Machines Sales by Application (2019-2024) & (Units)

Table 57. Key Market Drivers & Growth Opportunities of Pasta Forming Machines

Table 58. Key Market Challenges & Risks of Pasta Forming Machines

Table 59. Key Industry Trends of Pasta Forming Machines

Table 60. Pasta Forming Machines Raw Material

Table 61. Key Suppliers of Raw Materials

Table 62. Pasta Forming Machines Distributors List

Table 63. Pasta Forming Machines Customer List

Table 64. Global Pasta Forming Machines Sales Forecast by Region (2025-2030) & (Units)

Table 65. Global Pasta Forming Machines Revenue Forecast by Region (2025-2030) & (\$ millions)

Table 66. Americas Pasta Forming Machines Sales Forecast by Country (2025-2030) & (Units)

Table 67. Americas Pasta Forming Machines Revenue Forecast by Country (2025-2030) & (\$ millions)

Table 68. APAC Pasta Forming Machines Sales Forecast by Region (2025-2030) & (Units)

Table 69. APAC Pasta Forming Machines Revenue Forecast by Region (2025-2030) & (\$ millions)

Table 70. Europe Pasta Forming Machines Sales Forecast by Country (2025-2030) & (Units)

Table 71. Europe Pasta Forming Machines Revenue Forecast by Country (2025-2030) & (\$ millions)

Table 72. Middle East & Africa Pasta Forming Machines Sales Forecast by Country



(2025-2030) & (Units)

Table 73. Middle East & Africa Pasta Forming Machines Revenue Forecast by Country (2025-2030) & (\$ millions)

Table 74. Global Pasta Forming Machines Sales Forecast by Type (2025-2030) & (Units)

Table 75. Global Pasta Forming Machines Revenue Forecast by Type (2025-2030) & (\$ Millions)

Table 76. Global Pasta Forming Machines Sales Forecast by Application (2025-2030) & (Units)

Table 77. Global Pasta Forming Machines Revenue Forecast by Application (2025-2030) & (\$ Millions)

Table 78. Castiglioni Basic Information, Pasta Forming Machines Manufacturing Base, Sales Area and Its Competitors

Table 79. Castiglioni Pasta Forming Machines Product Portfolios and Specifications

Table 80. Castiglioni Pasta Forming Machines Sales (Units), Revenue (\$ Million), Price (US\$/Unit) and Gross Margin (2019-2024)

Table 81. Castiglioni Main Business

Table 82. Castiglioni Latest Developments

Table 83. Fimar Basic Information, Pasta Forming Machines Manufacturing Base, Sales Area and Its Competitors

Table 84. Fimar Pasta Forming Machines Product Portfolios and Specifications

Table 85. Fimar Pasta Forming Machines Sales (Units), Revenue (\$ Million), Price (US\$/Unit) and Gross Margin (2019-2024)

Table 86. Fimar Main Business

Table 87. Fimar Latest Developments

Table 88. Cavallini Basic Information, Pasta Forming Machines Manufacturing Base, Sales Area and Its Competitors

Table 89. Cavallini Pasta Forming Machines Product Portfolios and Specifications

Table 90. Cavallini Pasta Forming Machines Sales (Units), Revenue (\$ Million), Price (US\$/Unit) and Gross Margin (2019-2024)

Table 91. Cavallini Main Business

Table 92. Cavallini Latest Developments

Table 93. IMPERIA & MONFERRINA Basic Information, Pasta Forming Machines Manufacturing Base, Sales Area and Its Competitors

Table 94. IMPERIA & MONFERRINA Pasta Forming Machines Product Portfolios and Specifications

Table 95. IMPERIA & MONFERRINA Pasta Forming Machines Sales (Units), Revenue (\$ Million), Price (US\$/Unit) and Gross Margin (2019-2024)

Table 96. IMPERIA & MONFERRINA Main Business



Table 97. IMPERIA & MONFERRINA Latest Developments

Table 98. Food Tech Basic Information, Pasta Forming Machines Manufacturing Base, Sales Area and Its Competitors

Table 99. Food Tech Pasta Forming Machines Product Portfolios and Specifications

Table 100. Food Tech Pasta Forming Machines Sales (Units), Revenue (\$ Million),

Price (US\$/Unit) and Gross Margin (2019-2024)

Table 101. Food Tech Main Business

Table 102. Food Tech Latest Developments

Table 103. Tecna Saima Basic Information, Pasta Forming Machines Manufacturing

Base, Sales Area and Its Competitors

Table 104. Tecna Saima Pasta Forming Machines Product Portfolios and Specifications

Table 105. Tecna Saima Pasta Forming Machines Sales (Units), Revenue (\$ Million),

Price (US\$/Unit) and Gross Margin (2019-2024)

Table 106. Tecna Saima Main Business

Table 107. Tecna Saima Latest Developments

Table 108. Pama Parsi Macchine Basic Information, Pasta Forming Machines

Manufacturing Base, Sales Area and Its Competitors

Table 109. Pama Parsi Macchine Pasta Forming Machines Product Portfolios and **Specifications** 

Table 110. Pama Parsi Macchine Pasta Forming Machines Sales (Units), Revenue (\$

Million), Price (US\$/Unit) and Gross Margin (2019-2024)

Table 111. Pama Parsi Macchine Main Business

Table 112. Pama Parsi Macchine Latest Developments

Table 113. Facchini Group Basic Information, Pasta Forming Machines Manufacturing

Base, Sales Area and Its Competitors

Table 114. Facchini Group Pasta Forming Machines Product Portfolios and **Specifications** 

Table 115. Facchini Group Pasta Forming Machines Sales (Units), Revenue (\$ Million),

Price (US\$/Unit) and Gross Margin (2019-2024)

Table 116. Facchini Group Main Business

Table 117. Facchini Group Latest Developments

Table 118. Italpast Basic Information, Pasta Forming Machines Manufacturing Base,

Sales Area and Its Competitors

Table 119. Italpast Pasta Forming Machines Product Portfolios and Specifications

Table 120. Italpast Pasta Forming Machines Sales (Units), Revenue (\$ Million), Price

(US\$/Unit) and Gross Margin (2019-2024)

Table 121. Italpast Main Business

Table 122. Italpast Latest Developments

Table 123. Technopast Basic Information, Pasta Forming Machines Manufacturing



Base, Sales Area and Its Competitors

Table 124. Technopast Pasta Forming Machines Product Portfolios and Specifications

Table 125. Technopast Pasta Forming Machines Sales (Units), Revenue (\$ Million),

Price (US\$/Unit) and Gross Margin (2019-2024)

Table 126. Technopast Main Business

Table 127. Technopast Latest Developments

Table 128. ITALGI Basic Information, Pasta Forming Machines Manufacturing Base,

Sales Area and Its Competitors

Table 129. ITALGI Pasta Forming Machines Product Portfolios and Specifications

Table 130. ITALGI Pasta Forming Machines Sales (Units), Revenue (\$ Million), Price

(US\$/Unit) and Gross Margin (2019-2024)

Table 131. ITALGI Main Business

Table 132. ITALGI Latest Developments

Table 133. Marcato Basic Information, Pasta Forming Machines Manufacturing Base,

Sales Area and Its Competitors

Table 134. Marcato Pasta Forming Machines Product Portfolios and Specifications

Table 135. Marcato Pasta Forming Machines Sales (Units), Revenue (\$ Million), Price

(US\$/Unit) and Gross Margin (2019-2024)

Table 136. Marcato Main Business

Table 137. Marcato Latest Developments

Table 138. CucinaPro Basic Information, Pasta Forming Machines Manufacturing Base,

Sales Area and Its Competitors

Table 139. CucinaPro Pasta Forming Machines Product Portfolios and Specifications

Table 140. CucinaPro Pasta Forming Machines Sales (Units), Revenue (\$ Million),

Price (US\$/Unit) and Gross Margin (2019-2024)

Table 141. CucinaPro Main Business

Table 142. CucinaPro Latest Developments



# **List Of Figures**

#### LIST OF FIGURES

- Figure 1. Picture of Pasta Forming Machines
- Figure 2. Pasta Forming Machines Report Years Considered
- Figure 3. Research Objectives
- Figure 4. Research Methodology
- Figure 5. Research Process and Data Source
- Figure 6. Global Pasta Forming Machines Sales Growth Rate 2019-2030 (Units)
- Figure 7. Global Pasta Forming Machines Revenue Growth Rate 2019-2030 (\$ Millions)
- Figure 8. Pasta Forming Machines Sales by Region (2019, 2023 & 2030) & (\$ Millions)
- Figure 9. Product Picture of Automatic Pasta Forming Machines
- Figure 10. Product Picture of Manual Pasta Forming Machines
- Figure 11. Global Pasta Forming Machines Sales Market Share by Type in 2023
- Figure 12. Global Pasta Forming Machines Revenue Market Share by Type (2019-2024)
- Figure 13. Pasta Forming Machines Consumed in Residential
- Figure 14. Global Pasta Forming Machines Market: Residential (2019-2024) & (Units)
- Figure 15. Pasta Forming Machines Consumed in Commercial
- Figure 16. Global Pasta Forming Machines Market: Commercial (2019-2024) & (Units)
- Figure 17. Global Pasta Forming Machines Sales Market Share by Application (2023)
- Figure 18. Global Pasta Forming Machines Revenue Market Share by Application in 2023
- Figure 19. Pasta Forming Machines Sales Market by Company in 2023 (Units)
- Figure 20. Global Pasta Forming Machines Sales Market Share by Company in 2023
- Figure 21. Pasta Forming Machines Revenue Market by Company in 2023 (\$ Million)
- Figure 22. Global Pasta Forming Machines Revenue Market Share by Company in 2023
- Figure 23. Global Pasta Forming Machines Sales Market Share by Geographic Region (2019-2024)
- Figure 24. Global Pasta Forming Machines Revenue Market Share by Geographic Region in 2023
- Figure 25. Americas Pasta Forming Machines Sales 2019-2024 (Units)
- Figure 26. Americas Pasta Forming Machines Revenue 2019-2024 (\$ Millions)
- Figure 27. APAC Pasta Forming Machines Sales 2019-2024 (Units)
- Figure 28. APAC Pasta Forming Machines Revenue 2019-2024 (\$ Millions)
- Figure 29. Europe Pasta Forming Machines Sales 2019-2024 (Units)
- Figure 30. Europe Pasta Forming Machines Revenue 2019-2024 (\$ Millions)



- Figure 31. Middle East & Africa Pasta Forming Machines Sales 2019-2024 (Units)
- Figure 32. Middle East & Africa Pasta Forming Machines Revenue 2019-2024 (\$ Millions)
- Figure 33. Americas Pasta Forming Machines Sales Market Share by Country in 2023
- Figure 34. Americas Pasta Forming Machines Revenue Market Share by Country in 2023
- Figure 35. Americas Pasta Forming Machines Sales Market Share by Type (2019-2024)
- Figure 36. Americas Pasta Forming Machines Sales Market Share by Application (2019-2024)
- Figure 37. United States Pasta Forming Machines Revenue Growth 2019-2024 (\$ Millions)
- Figure 38. Canada Pasta Forming Machines Revenue Growth 2019-2024 (\$ Millions)
- Figure 39. Mexico Pasta Forming Machines Revenue Growth 2019-2024 (\$ Millions)
- Figure 40. Brazil Pasta Forming Machines Revenue Growth 2019-2024 (\$ Millions)
- Figure 41. APAC Pasta Forming Machines Sales Market Share by Region in 2023
- Figure 42. APAC Pasta Forming Machines Revenue Market Share by Regions in 2023
- Figure 43. APAC Pasta Forming Machines Sales Market Share by Type (2019-2024)
- Figure 44. APAC Pasta Forming Machines Sales Market Share by Application (2019-2024)
- Figure 45. China Pasta Forming Machines Revenue Growth 2019-2024 (\$ Millions)
- Figure 46. Japan Pasta Forming Machines Revenue Growth 2019-2024 (\$ Millions)
- Figure 47. South Korea Pasta Forming Machines Revenue Growth 2019-2024 (\$ Millions)
- Figure 48. Southeast Asia Pasta Forming Machines Revenue Growth 2019-2024 (\$ Millions)
- Figure 49. India Pasta Forming Machines Revenue Growth 2019-2024 (\$ Millions)
- Figure 50. Australia Pasta Forming Machines Revenue Growth 2019-2024 (\$ Millions)
- Figure 51. China Taiwan Pasta Forming Machines Revenue Growth 2019-2024 (\$ Millions)
- Figure 52. Europe Pasta Forming Machines Sales Market Share by Country in 2023
- Figure 53. Europe Pasta Forming Machines Revenue Market Share by Country in 2023
- Figure 54. Europe Pasta Forming Machines Sales Market Share by Type (2019-2024)
- Figure 55. Europe Pasta Forming Machines Sales Market Share by Application (2019-2024)
- Figure 56. Germany Pasta Forming Machines Revenue Growth 2019-2024 (\$ Millions)
- Figure 57. France Pasta Forming Machines Revenue Growth 2019-2024 (\$ Millions)
- Figure 58. UK Pasta Forming Machines Revenue Growth 2019-2024 (\$ Millions)
- Figure 59. Italy Pasta Forming Machines Revenue Growth 2019-2024 (\$ Millions)
- Figure 60. Russia Pasta Forming Machines Revenue Growth 2019-2024 (\$ Millions)



Figure 61. Middle East & Africa Pasta Forming Machines Sales Market Share by Country in 2023

Figure 62. Middle East & Africa Pasta Forming Machines Revenue Market Share by Country in 2023

Figure 63. Middle East & Africa Pasta Forming Machines Sales Market Share by Type (2019-2024)

Figure 64. Middle East & Africa Pasta Forming Machines Sales Market Share by Application (2019-2024)

Figure 65. Egypt Pasta Forming Machines Revenue Growth 2019-2024 (\$ Millions)

Figure 66. South Africa Pasta Forming Machines Revenue Growth 2019-2024 (\$ Millions)

Figure 67. Israel Pasta Forming Machines Revenue Growth 2019-2024 (\$ Millions)

Figure 68. Turkey Pasta Forming Machines Revenue Growth 2019-2024 (\$ Millions)

Figure 69. GCC Country Pasta Forming Machines Revenue Growth 2019-2024 (\$ Millions)

Figure 70. Manufacturing Cost Structure Analysis of Pasta Forming Machines in 2023

Figure 71. Manufacturing Process Analysis of Pasta Forming Machines

Figure 72. Industry Chain Structure of Pasta Forming Machines

Figure 73. Channels of Distribution

Figure 74. Global Pasta Forming Machines Sales Market Forecast by Region (2025-2030)

Figure 75. Global Pasta Forming Machines Revenue Market Share Forecast by Region (2025-2030)

Figure 76. Global Pasta Forming Machines Sales Market Share Forecast by Type (2025-2030)

Figure 77. Global Pasta Forming Machines Revenue Market Share Forecast by Type (2025-2030)

Figure 78. Global Pasta Forming Machines Sales Market Share Forecast by Application (2025-2030)

Figure 79. Global Pasta Forming Machines Revenue Market Share Forecast by Application (2025-2030)



# I would like to order

Product name: Global Pasta Forming Machines Market Growth 2024-2030

Product link: <a href="https://marketpublishers.com/r/GDE758836B8BEN.html">https://marketpublishers.com/r/GDE758836B8BEN.html</a>

Price: US\$ 3,660.00 (Single User License / Electronic Delivery)

If you want to order Corporate License or Hard Copy, please, contact our Customer

Service:

info@marketpublishers.com

# **Payment**

To pay by Credit Card (Visa, MasterCard, American Express, PayPal), please, click button on product page <a href="https://marketpublishers.com/r/GDE758836B8BEN.html">https://marketpublishers.com/r/GDE758836B8BEN.html</a>

To pay by Wire Transfer, please, fill in your contact details in the form below:

First name:	
Last name:	
Email:	
Company:	
Address:	
City:	
Zip code:	
Country:	
Tel:	
Fax:	
Your message:	
	**All fields are required
	Custumer signature

Please, note that by ordering from marketpublishers.com you are agreeing to our Terms & Conditions at <a href="https://marketpublishers.com/docs/terms.html">https://marketpublishers.com/docs/terms.html</a>

To place an order via fax simply print this form, fill in the information below and fax the completed form to +44 20 7900 3970