

Global Pasta Cooler Market Growth 2024-2030

https://marketpublishers.com/r/GCFAFD858597EN.html

Date: June 2024

Pages: 111

Price: US\$ 3,660.00 (Single User License)

ID: GCFAFD858597EN

Abstracts

The report requires updating with new data and is sent in 48 hours after order is placed.

According to our LPI (LP Information) latest study, the global Pasta Cooler market size was valued at US\$ million in 2023. With growing demand in downstream market, the Pasta Cooler is forecast to a readjusted size of US\$ million by 2030 with a CAGR of % during review period.

The research report highlights the growth potential of the global Pasta Cooler market. Pasta Cooler are expected to show stable growth in the future market. However, product differentiation, reducing costs, and supply chain optimization remain crucial for the widespread adoption of Pasta Cooler. Market players need to invest in research and development, forge strategic partnerships, and align their offerings with evolving consumer preferences to capitalize on the immense opportunities presented by the Pasta Cooler market.

Key Features:

The report on Pasta Cooler market reflects various aspects and provide valuable insights into the industry.

Market Size and Growth: The research report provide an overview of the current size and growth of the Pasta Cooler market. It may include historical data, market segmentation by Type (e.g., Wind Cooling, Liquid Cooling), and regional breakdowns.

Market Drivers and Challenges: The report can identify and analyse the factors driving the growth of the Pasta Cooler market, such as government regulations, environmental concerns, technological advancements, and changing consumer preferences. It can also highlight the challenges faced by the industry, including infrastructure limitations,



range anxiety, and high upfront costs.

Competitive Landscape: The research report provides analysis of the competitive landscape within the Pasta Cooler market. It includes profiles of key players, their market share, strategies, and product offerings. The report can also highlight emerging players and their potential impact on the market.

Technological Developments: The research report can delve into the latest technological developments in the Pasta Cooler industry. This include advancements in Pasta Cooler technology, Pasta Cooler new entrants, Pasta Cooler new investment, and other innovations that are shaping the future of Pasta Cooler.

Downstream Procumbent Preference: The report can shed light on customer procumbent behaviour and adoption trends in the Pasta Cooler market. It includes factors influencing customer 'purchasing decisions, preferences for Pasta Cooler product.

Government Policies and Incentives: The research report analyse the impact of government policies and incentives on the Pasta Cooler market. This may include an assessment of regulatory frameworks, subsidies, tax incentives, and other measures aimed at promoting Pasta Cooler market. The report also evaluates the effectiveness of these policies in driving market growth.

Environmental Impact and Sustainability: The research report assess the environmental impact and sustainability aspects of the Pasta Cooler market.

Market Forecasts and Future Outlook: Based on the analysis conducted, the research report provide market forecasts and outlook for the Pasta Cooler industry. This includes projections of market size, growth rates, regional trends, and predictions on technological advancements and policy developments.

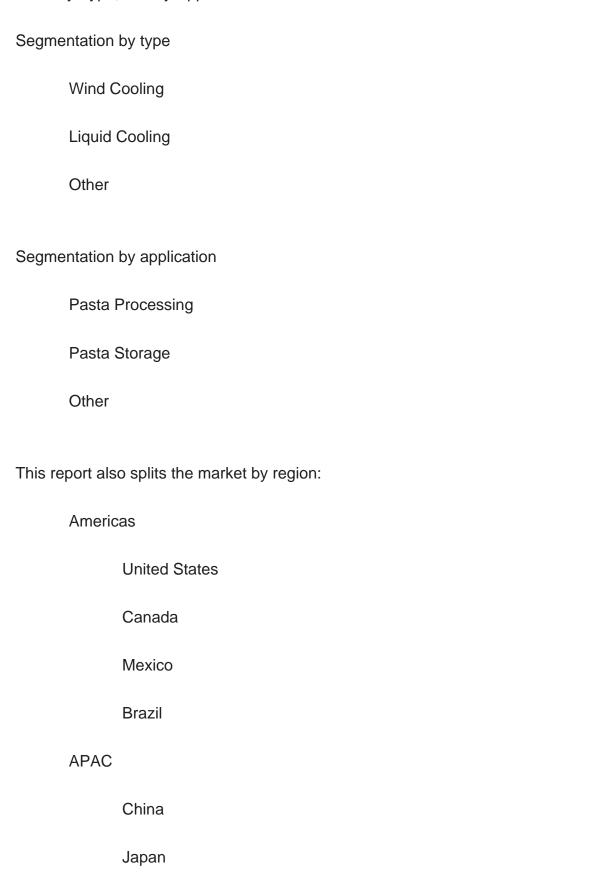
Recommendations and Opportunities: The report conclude with recommendations for industry stakeholders, policymakers, and investors. It highlights potential opportunities for market players to capitalize on emerging trends, overcome challenges, and contribute to the growth and development of the Pasta Cooler market.

Market Segmentation:

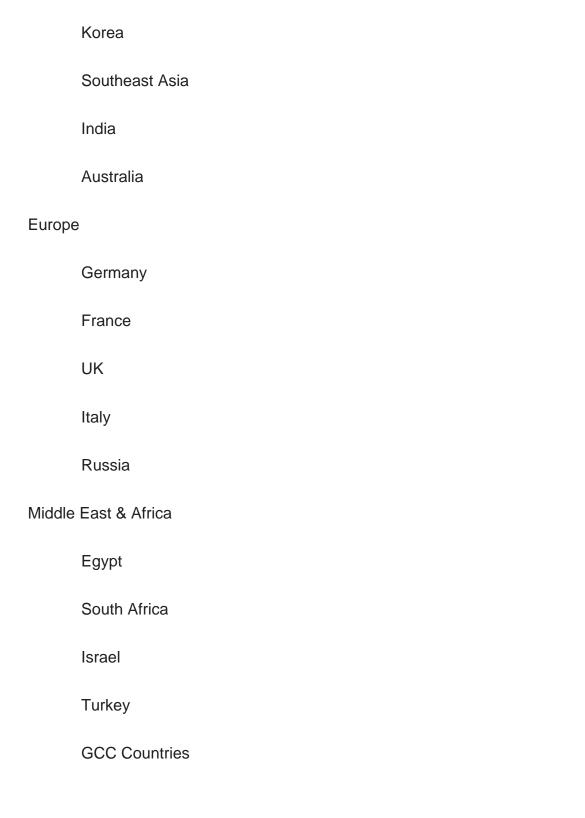
Pasta Cooler market is split by Type and by Application. For the period 2019-2030, the



growth among segments provides accurate calculations and forecasts for consumption value by Type, and by Application in terms of volume and value.



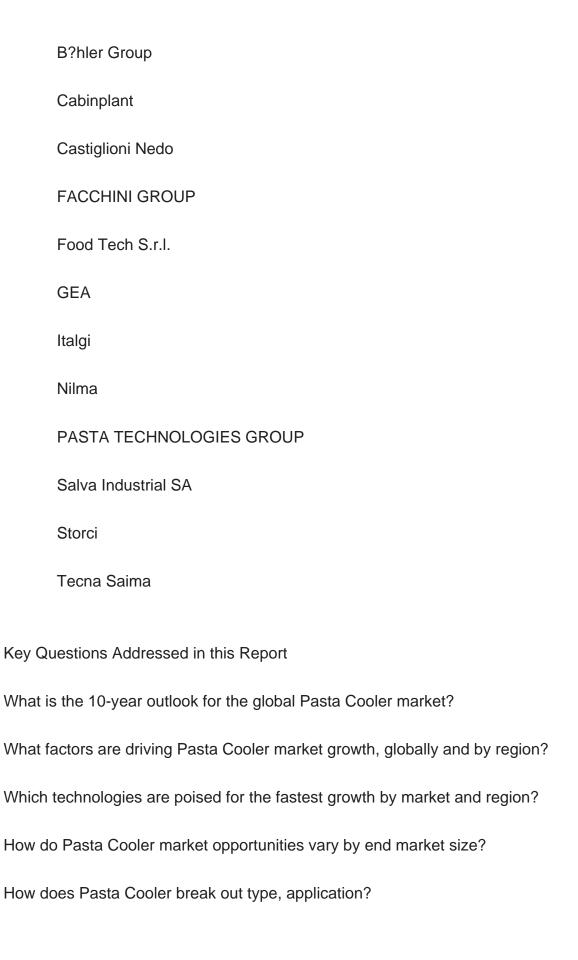




The below companies that are profiled have been selected based on inputs gathered from primary experts and analyzing the company's coverage, product portfolio, its market penetration.

Bongard







Contents

1 SCOPE OF THE REPORT

- 1.1 Market Introduction
- 1.2 Years Considered
- 1.3 Research Objectives
- 1.4 Market Research Methodology
- 1.5 Research Process and Data Source
- 1.6 Economic Indicators
- 1.7 Currency Considered
- 1.8 Market Estimation Caveats

2 EXECUTIVE SUMMARY

- 2.1 World Market Overview
 - 2.1.1 Global Pasta Cooler Annual Sales 2019-2030
- 2.1.2 World Current & Future Analysis for Pasta Cooler by Geographic Region, 2019, 2023 & 2030
- 2.1.3 World Current & Future Analysis for Pasta Cooler by Country/Region, 2019, 2023 & 2030
- 2.2 Pasta Cooler Segment by Type
 - 2.2.1 Wind Cooling
 - 2.2.2 Liquid Cooling
 - 2.2.3 Other
- 2.3 Pasta Cooler Sales by Type
 - 2.3.1 Global Pasta Cooler Sales Market Share by Type (2019-2024)
 - 2.3.2 Global Pasta Cooler Revenue and Market Share by Type (2019-2024)
 - 2.3.3 Global Pasta Cooler Sale Price by Type (2019-2024)
- 2.4 Pasta Cooler Segment by Application
 - 2.4.1 Pasta Processing
 - 2.4.2 Pasta Storage
 - 2.4.3 Other
- 2.5 Pasta Cooler Sales by Application
 - 2.5.1 Global Pasta Cooler Sale Market Share by Application (2019-2024)
 - 2.5.2 Global Pasta Cooler Revenue and Market Share by Application (2019-2024)
 - 2.5.3 Global Pasta Cooler Sale Price by Application (2019-2024)

3 GLOBAL PASTA COOLER BY COMPANY



- 3.1 Global Pasta Cooler Breakdown Data by Company
 - 3.1.1 Global Pasta Cooler Annual Sales by Company (2019-2024)
 - 3.1.2 Global Pasta Cooler Sales Market Share by Company (2019-2024)
- 3.2 Global Pasta Cooler Annual Revenue by Company (2019-2024)
 - 3.2.1 Global Pasta Cooler Revenue by Company (2019-2024)
- 3.2.2 Global Pasta Cooler Revenue Market Share by Company (2019-2024)
- 3.3 Global Pasta Cooler Sale Price by Company
- 3.4 Key Manufacturers Pasta Cooler Producing Area Distribution, Sales Area, Product Type
 - 3.4.1 Key Manufacturers Pasta Cooler Product Location Distribution
 - 3.4.2 Players Pasta Cooler Products Offered
- 3.5 Market Concentration Rate Analysis
 - 3.5.1 Competition Landscape Analysis
 - 3.5.2 Concentration Ratio (CR3, CR5 and CR10) & (2019-2024)
- 3.6 New Products and Potential Entrants
- 3.7 Mergers & Acquisitions, Expansion

4 WORLD HISTORIC REVIEW FOR PASTA COOLER BY GEOGRAPHIC REGION

- 4.1 World Historic Pasta Cooler Market Size by Geographic Region (2019-2024)
 - 4.1.1 Global Pasta Cooler Annual Sales by Geographic Region (2019-2024)
 - 4.1.2 Global Pasta Cooler Annual Revenue by Geographic Region (2019-2024)
- 4.2 World Historic Pasta Cooler Market Size by Country/Region (2019-2024)
 - 4.2.1 Global Pasta Cooler Annual Sales by Country/Region (2019-2024)
 - 4.2.2 Global Pasta Cooler Annual Revenue by Country/Region (2019-2024)
- 4.3 Americas Pasta Cooler Sales Growth
- 4.4 APAC Pasta Cooler Sales Growth
- 4.5 Europe Pasta Cooler Sales Growth
- 4.6 Middle East & Africa Pasta Cooler Sales Growth

5 AMERICAS

- 5.1 Americas Pasta Cooler Sales by Country
 - 5.1.1 Americas Pasta Cooler Sales by Country (2019-2024)
 - 5.1.2 Americas Pasta Cooler Revenue by Country (2019-2024)
- 5.2 Americas Pasta Cooler Sales by Type
- 5.3 Americas Pasta Cooler Sales by Application
- 5.4 United States



- 5.5 Canada
- 5.6 Mexico
- 5.7 Brazil

6 APAC

- 6.1 APAC Pasta Cooler Sales by Region
 - 6.1.1 APAC Pasta Cooler Sales by Region (2019-2024)
 - 6.1.2 APAC Pasta Cooler Revenue by Region (2019-2024)
- 6.2 APAC Pasta Cooler Sales by Type
- 6.3 APAC Pasta Cooler Sales by Application
- 6.4 China
- 6.5 Japan
- 6.6 South Korea
- 6.7 Southeast Asia
- 6.8 India
- 6.9 Australia
- 6.10 China Taiwan

7 EUROPE

- 7.1 Europe Pasta Cooler by Country
 - 7.1.1 Europe Pasta Cooler Sales by Country (2019-2024)
 - 7.1.2 Europe Pasta Cooler Revenue by Country (2019-2024)
- 7.2 Europe Pasta Cooler Sales by Type
- 7.3 Europe Pasta Cooler Sales by Application
- 7.4 Germany
- 7.5 France
- 7.6 UK
- 7.7 Italy
- 7.8 Russia

8 MIDDLE EAST & AFRICA

- 8.1 Middle East & Africa Pasta Cooler by Country
 - 8.1.1 Middle East & Africa Pasta Cooler Sales by Country (2019-2024)
 - 8.1.2 Middle East & Africa Pasta Cooler Revenue by Country (2019-2024)
- 8.2 Middle East & Africa Pasta Cooler Sales by Type
- 8.3 Middle East & Africa Pasta Cooler Sales by Application



- 8.4 Egypt
- 8.5 South Africa
- 8.6 Israel
- 8.7 Turkey
- 8.8 GCC Countries

9 MARKET DRIVERS, CHALLENGES AND TRENDS

- 9.1 Market Drivers & Growth Opportunities
- 9.2 Market Challenges & Risks
- 9.3 Industry Trends

10 MANUFACTURING COST STRUCTURE ANALYSIS

- 10.1 Raw Material and Suppliers
- 10.2 Manufacturing Cost Structure Analysis of Pasta Cooler
- 10.3 Manufacturing Process Analysis of Pasta Cooler
- 10.4 Industry Chain Structure of Pasta Cooler

11 MARKETING, DISTRIBUTORS AND CUSTOMER

- 11.1 Sales Channel
 - 11.1.1 Direct Channels
- 11.1.2 Indirect Channels
- 11.2 Pasta Cooler Distributors
- 11.3 Pasta Cooler Customer

12 WORLD FORECAST REVIEW FOR PASTA COOLER BY GEOGRAPHIC REGION

- 12.1 Global Pasta Cooler Market Size Forecast by Region
 - 12.1.1 Global Pasta Cooler Forecast by Region (2025-2030)
- 12.1.2 Global Pasta Cooler Annual Revenue Forecast by Region (2025-2030)
- 12.2 Americas Forecast by Country
- 12.3 APAC Forecast by Region
- 12.4 Europe Forecast by Country
- 12.5 Middle East & Africa Forecast by Country
- 12.6 Global Pasta Cooler Forecast by Type
- 12.7 Global Pasta Cooler Forecast by Application



13 KEY PLAYERS ANALYSIS

13.1 Bongar	d
-------------	---

- 13.1.1 Bongard Company Information
- 13.1.2 Bongard Pasta Cooler Product Portfolios and Specifications
- 13.1.3 Bongard Pasta Cooler Sales, Revenue, Price and Gross Margin (2019-2024)
- 13.1.4 Bongard Main Business Overview
- 13.1.5 Bongard Latest Developments
- 13.2 B?hler Group
- 13.2.1 B?hler Group Company Information
- 13.2.2 B?hler Group Pasta Cooler Product Portfolios and Specifications
- 13.2.3 B?hler Group Pasta Cooler Sales, Revenue, Price and Gross Margin

(2019-2024)

- 13.2.4 B?hler Group Main Business Overview
- 13.2.5 B?hler Group Latest Developments
- 13.3 Cabinplant
 - 13.3.1 Cabinplant Company Information
 - 13.3.2 Cabinplant Pasta Cooler Product Portfolios and Specifications
 - 13.3.3 Cabinplant Pasta Cooler Sales, Revenue, Price and Gross Margin (2019-2024)
 - 13.3.4 Cabinplant Main Business Overview
- 13.3.5 Cabinplant Latest Developments
- 13.4 Castiglioni Nedo
 - 13.4.1 Castiglioni Nedo Company Information
 - 13.4.2 Castiglioni Nedo Pasta Cooler Product Portfolios and Specifications
- 13.4.3 Castiglioni Nedo Pasta Cooler Sales, Revenue, Price and Gross Margin (2019-2024)
 - 13.4.4 Castiglioni Nedo Main Business Overview
 - 13.4.5 Castiglioni Nedo Latest Developments
- 13.5 FACCHINI GROUP
- 13.5.1 FACCHINI GROUP Company Information
- 13.5.2 FACCHINI GROUP Pasta Cooler Product Portfolios and Specifications
- 13.5.3 FACCHINI GROUP Pasta Cooler Sales, Revenue, Price and Gross Margin (2019-2024)
 - 13.5.4 FACCHINI GROUP Main Business Overview
 - 13.5.5 FACCHINI GROUP Latest Developments
- 13.6 Food Tech S.r.l.
 - 13.6.1 Food Tech S.r.l. Company Information
 - 13.6.2 Food Tech S.r.I. Pasta Cooler Product Portfolios and Specifications
 - 13.6.3 Food Tech S.r.l. Pasta Cooler Sales, Revenue, Price and Gross Margin



(2019-2024)

- 13.6.4 Food Tech S.r.l. Main Business Overview
- 13.6.5 Food Tech S.r.l. Latest Developments

13.7 GEA

- 13.7.1 GEA Company Information
- 13.7.2 GEA Pasta Cooler Product Portfolios and Specifications
- 13.7.3 GEA Pasta Cooler Sales, Revenue, Price and Gross Margin (2019-2024)
- 13.7.4 GEA Main Business Overview
- 13.7.5 GEA Latest Developments

13.8 Italgi

- 13.8.1 Italgi Company Information
- 13.8.2 Italgi Pasta Cooler Product Portfolios and Specifications
- 13.8.3 Italgi Pasta Cooler Sales, Revenue, Price and Gross Margin (2019-2024)
- 13.8.4 Italgi Main Business Overview
- 13.8.5 Italgi Latest Developments

13.9 Nilma

- 13.9.1 Nilma Company Information
- 13.9.2 Nilma Pasta Cooler Product Portfolios and Specifications
- 13.9.3 Nilma Pasta Cooler Sales, Revenue, Price and Gross Margin (2019-2024)
- 13.9.4 Nilma Main Business Overview
- 13.9.5 Nilma Latest Developments
- 13.10 PASTA TECHNOLOGIES GROUP
 - 13.10.1 PASTA TECHNOLOGIES GROUP Company Information
- 13.10.2 PASTA TECHNOLOGIES GROUP Pasta Cooler Product Portfolios and Specifications
- 13.10.3 PASTA TECHNOLOGIES GROUP Pasta Cooler Sales, Revenue, Price and Gross Margin (2019-2024)
 - 13.10.4 PASTA TECHNOLOGIES GROUP Main Business Overview
 - 13.10.5 PASTA TECHNOLOGIES GROUP Latest Developments
- 13.11 Salva Industrial SA
 - 13.11.1 Salva Industrial SA Company Information
 - 13.11.2 Salva Industrial SA Pasta Cooler Product Portfolios and Specifications
- 13.11.3 Salva Industrial SA Pasta Cooler Sales, Revenue, Price and Gross Margin (2019-2024)
 - 13.11.4 Salva Industrial SA Main Business Overview
 - 13.11.5 Salva Industrial SA Latest Developments
- 13.12 Storci
 - 13.12.1 Storci Company Information
 - 13.12.2 Storci Pasta Cooler Product Portfolios and Specifications



- 13.12.3 Storci Pasta Cooler Sales, Revenue, Price and Gross Margin (2019-2024)
- 13.12.4 Storci Main Business Overview
- 13.12.5 Storci Latest Developments
- 13.13 Tecna Saima
 - 13.13.1 Tecna Saima Company Information
 - 13.13.2 Tecna Saima Pasta Cooler Product Portfolios and Specifications
- 13.13.3 Tecna Saima Pasta Cooler Sales, Revenue, Price and Gross Margin (2019-2024)
 - 13.13.4 Tecna Saima Main Business Overview
 - 13.13.5 Tecna Saima Latest Developments

14 RESEARCH FINDINGS AND CONCLUSION



List Of Tables

LIST OF TABLES

- Table 1. Pasta Cooler Annual Sales CAGR by Geographic Region (2019, 2023 & 2030) & (\$ millions)
- Table 2. Pasta Cooler Annual Sales CAGR by Country/Region (2019, 2023 & 2030) & (\$ millions)
- Table 3. Major Players of Wind Cooling
- Table 4. Major Players of Liquid Cooling
- Table 5. Major Players of Other
- Table 6. Global Pasta Cooler Sales by Type (2019-2024) & (K Units)
- Table 7. Global Pasta Cooler Sales Market Share by Type (2019-2024)
- Table 8. Global Pasta Cooler Revenue by Type (2019-2024) & (\$ million)
- Table 9. Global Pasta Cooler Revenue Market Share by Type (2019-2024)
- Table 10. Global Pasta Cooler Sale Price by Type (2019-2024) & (US\$/Unit)
- Table 11. Global Pasta Cooler Sales by Application (2019-2024) & (K Units)
- Table 12. Global Pasta Cooler Sales Market Share by Application (2019-2024)
- Table 13. Global Pasta Cooler Revenue by Application (2019-2024)
- Table 14. Global Pasta Cooler Revenue Market Share by Application (2019-2024)
- Table 15. Global Pasta Cooler Sale Price by Application (2019-2024) & (US\$/Unit)
- Table 16. Global Pasta Cooler Sales by Company (2019-2024) & (K Units)
- Table 17. Global Pasta Cooler Sales Market Share by Company (2019-2024)
- Table 18. Global Pasta Cooler Revenue by Company (2019-2024) (\$ Millions)
- Table 19. Global Pasta Cooler Revenue Market Share by Company (2019-2024)
- Table 20. Global Pasta Cooler Sale Price by Company (2019-2024) & (US\$/Unit)
- Table 21. Key Manufacturers Pasta Cooler Producing Area Distribution and Sales Area
- Table 22. Players Pasta Cooler Products Offered
- Table 23. Pasta Cooler Concentration Ratio (CR3, CR5 and CR10) & (2019-2024)
- Table 24. New Products and Potential Entrants
- Table 25. Mergers & Acquisitions, Expansion
- Table 26. Global Pasta Cooler Sales by Geographic Region (2019-2024) & (K Units)
- Table 27. Global Pasta Cooler Sales Market Share Geographic Region (2019-2024)
- Table 28. Global Pasta Cooler Revenue by Geographic Region (2019-2024) & (\$ millions)
- Table 29. Global Pasta Cooler Revenue Market Share by Geographic Region (2019-2024)
- Table 30. Global Pasta Cooler Sales by Country/Region (2019-2024) & (K Units)
- Table 31. Global Pasta Cooler Sales Market Share by Country/Region (2019-2024)



- Table 32. Global Pasta Cooler Revenue by Country/Region (2019-2024) & (\$ millions)
- Table 33. Global Pasta Cooler Revenue Market Share by Country/Region (2019-2024)
- Table 34. Americas Pasta Cooler Sales by Country (2019-2024) & (K Units)
- Table 35. Americas Pasta Cooler Sales Market Share by Country (2019-2024)
- Table 36. Americas Pasta Cooler Revenue by Country (2019-2024) & (\$ Millions)
- Table 37. Americas Pasta Cooler Revenue Market Share by Country (2019-2024)
- Table 38. Americas Pasta Cooler Sales by Type (2019-2024) & (K Units)
- Table 39. Americas Pasta Cooler Sales by Application (2019-2024) & (K Units)
- Table 40. APAC Pasta Cooler Sales by Region (2019-2024) & (K Units)
- Table 41. APAC Pasta Cooler Sales Market Share by Region (2019-2024)
- Table 42. APAC Pasta Cooler Revenue by Region (2019-2024) & (\$ Millions)
- Table 43. APAC Pasta Cooler Revenue Market Share by Region (2019-2024)
- Table 44. APAC Pasta Cooler Sales by Type (2019-2024) & (K Units)
- Table 45. APAC Pasta Cooler Sales by Application (2019-2024) & (K Units)
- Table 46. Europe Pasta Cooler Sales by Country (2019-2024) & (K Units)
- Table 47. Europe Pasta Cooler Sales Market Share by Country (2019-2024)
- Table 48. Europe Pasta Cooler Revenue by Country (2019-2024) & (\$ Millions)
- Table 49. Europe Pasta Cooler Revenue Market Share by Country (2019-2024)
- Table 50. Europe Pasta Cooler Sales by Type (2019-2024) & (K Units)
- Table 51. Europe Pasta Cooler Sales by Application (2019-2024) & (K Units)
- Table 52. Middle East & Africa Pasta Cooler Sales by Country (2019-2024) & (K Units)
- Table 53. Middle East & Africa Pasta Cooler Sales Market Share by Country (2019-2024)
- Table 54. Middle East & Africa Pasta Cooler Revenue by Country (2019-2024) & (\$ Millions)
- Table 55. Middle East & Africa Pasta Cooler Revenue Market Share by Country (2019-2024)
- Table 56. Middle East & Africa Pasta Cooler Sales by Type (2019-2024) & (K Units)
- Table 57. Middle East & Africa Pasta Cooler Sales by Application (2019-2024) & (K Units)
- Table 58. Key Market Drivers & Growth Opportunities of Pasta Cooler
- Table 59. Key Market Challenges & Risks of Pasta Cooler
- Table 60. Key Industry Trends of Pasta Cooler
- Table 61. Pasta Cooler Raw Material
- Table 62. Key Suppliers of Raw Materials
- Table 63. Pasta Cooler Distributors List
- Table 64. Pasta Cooler Customer List
- Table 65. Global Pasta Cooler Sales Forecast by Region (2025-2030) & (K Units)
- Table 66. Global Pasta Cooler Revenue Forecast by Region (2025-2030) & (\$ millions)



- Table 67. Americas Pasta Cooler Sales Forecast by Country (2025-2030) & (K Units)
- Table 68. Americas Pasta Cooler Revenue Forecast by Country (2025-2030) & (\$ millions)
- Table 69. APAC Pasta Cooler Sales Forecast by Region (2025-2030) & (K Units)
- Table 70. APAC Pasta Cooler Revenue Forecast by Region (2025-2030) & (\$ millions)
- Table 71. Europe Pasta Cooler Sales Forecast by Country (2025-2030) & (K Units)
- Table 72. Europe Pasta Cooler Revenue Forecast by Country (2025-2030) & (\$ millions)
- Table 73. Middle East & Africa Pasta Cooler Sales Forecast by Country (2025-2030) & (K Units)
- Table 74. Middle East & Africa Pasta Cooler Revenue Forecast by Country (2025-2030) & (\$ millions)
- Table 75. Global Pasta Cooler Sales Forecast by Type (2025-2030) & (K Units)
- Table 76. Global Pasta Cooler Revenue Forecast by Type (2025-2030) & (\$ Millions)
- Table 77. Global Pasta Cooler Sales Forecast by Application (2025-2030) & (K Units)
- Table 78. Global Pasta Cooler Revenue Forecast by Application (2025-2030) & (\$ Millions)
- Table 79. Bongard Basic Information, Pasta Cooler Manufacturing Base, Sales Area and Its Competitors
- Table 80. Bongard Pasta Cooler Product Portfolios and Specifications
- Table 81. Bongard Pasta Cooler Sales (K Units), Revenue (\$ Million), Price (US\$/Unit) and Gross Margin (2019-2024)
- Table 82. Bongard Main Business
- Table 83. Bongard Latest Developments
- Table 84. B?hler Group Basic Information, Pasta Cooler Manufacturing Base, Sales Area and Its Competitors
- Table 85. B?hler Group Pasta Cooler Product Portfolios and Specifications
- Table 86. B?hler Group Pasta Cooler Sales (K Units), Revenue (\$ Million), Price (US\$/Unit) and Gross Margin (2019-2024)
- Table 87. B?hler Group Main Business
- Table 88. B?hler Group Latest Developments
- Table 89. Cabinplant Basic Information, Pasta Cooler Manufacturing Base, Sales Area and Its Competitors
- Table 90. Cabinplant Pasta Cooler Product Portfolios and Specifications
- Table 91. Cabinplant Pasta Cooler Sales (K Units), Revenue (\$ Million), Price (US\$/Unit) and Gross Margin (2019-2024)
- Table 92. Cabinplant Main Business
- Table 93. Cabinplant Latest Developments
- Table 94. Castiglioni Nedo Basic Information, Pasta Cooler Manufacturing Base, Sales



Area and Its Competitors

Table 95. Castiglioni Nedo Pasta Cooler Product Portfolios and Specifications

Table 96. Castiglioni Nedo Pasta Cooler Sales (K Units), Revenue (\$ Million), Price (US\$/Unit) and Gross Margin (2019-2024)

Table 97. Castiglioni Nedo Main Business

Table 98. Castiglioni Nedo Latest Developments

Table 99. FACCHINI GROUP Basic Information, Pasta Cooler Manufacturing Base,

Sales Area and Its Competitors

Table 100. FACCHINI GROUP Pasta Cooler Product Portfolios and Specifications

Table 101. FACCHINI GROUP Pasta Cooler Sales (K Units), Revenue (\$ Million), Price

(US\$/Unit) and Gross Margin (2019-2024)

Table 102. FACCHINI GROUP Main Business

Table 103. FACCHINI GROUP Latest Developments

Table 104. Food Tech S.r.l. Basic Information, Pasta Cooler Manufacturing Base, Sales Area and Its Competitors

Table 105. Food Tech S.r.I. Pasta Cooler Product Portfolios and Specifications

Table 106. Food Tech S.r.I. Pasta Cooler Sales (K Units), Revenue (\$ Million), Price

(US\$/Unit) and Gross Margin (2019-2024)

Table 107. Food Tech S.r.l. Main Business

Table 108. Food Tech S.r.l. Latest Developments

Table 109. GEA Basic Information, Pasta Cooler Manufacturing Base, Sales Area and Its Competitors

Table 110. GEA Pasta Cooler Product Portfolios and Specifications

Table 111. GEA Pasta Cooler Sales (K Units), Revenue (\$ Million), Price (US\$/Unit)

and Gross Margin (2019-2024)

Table 112. GEA Main Business

Table 113. GEA Latest Developments

Table 114. Italgi Basic Information, Pasta Cooler Manufacturing Base, Sales Area and Its Competitors

Table 115. Italgi Pasta Cooler Product Portfolios and Specifications

Table 116. Italgi Pasta Cooler Sales (K Units), Revenue (\$ Million), Price (US\$/Unit)

and Gross Margin (2019-2024)

Table 117. Italgi Main Business

Table 118. Italgi Latest Developments

Table 119. Nilma Basic Information, Pasta Cooler Manufacturing Base, Sales Area and Its Competitors

Table 120. Nilma Pasta Cooler Product Portfolios and Specifications

Table 121. Nilma Pasta Cooler Sales (K Units), Revenue (\$ Million), Price (US\$/Unit)

and Gross Margin (2019-2024)



Table 122. Nilma Main Business

Table 123. Nilma Latest Developments

Table 124. PASTA TECHNOLOGIES GROUP Basic Information, Pasta Cooler

Manufacturing Base, Sales Area and Its Competitors

Table 125. PASTA TECHNOLOGIES GROUP Pasta Cooler Product Portfolios and Specifications

Table 126. PASTA TECHNOLOGIES GROUP Pasta Cooler Sales (K Units), Revenue

(\$ Million), Price (US\$/Unit) and Gross Margin (2019-2024)

Table 127. PASTA TECHNOLOGIES GROUP Main Business

Table 128. PASTA TECHNOLOGIES GROUP Latest Developments

Table 129. Salva Industrial SA Basic Information, Pasta Cooler Manufacturing Base,

Sales Area and Its Competitors

Table 130. Salva Industrial SA Pasta Cooler Product Portfolios and Specifications

Table 131. Salva Industrial SA Pasta Cooler Sales (K Units), Revenue (\$ Million), Price

(US\$/Unit) and Gross Margin (2019-2024)

Table 132. Salva Industrial SA Main Business

Table 133. Salva Industrial SA Latest Developments

Table 134. Storci Basic Information, Pasta Cooler Manufacturing Base, Sales Area and Its Competitors

Table 135. Storci Pasta Cooler Product Portfolios and Specifications

Table 136. Storci Pasta Cooler Sales (K Units), Revenue (\$ Million), Price (US\$/Unit)

and Gross Margin (2019-2024)

Table 137. Storci Main Business

Table 138. Storci Latest Developments

Table 139. Tecna Saima Basic Information, Pasta Cooler Manufacturing Base, Sales Area and Its Competitors

Table 140. Tecna Saima Pasta Cooler Product Portfolios and Specifications

Table 141. Tecna Saima Pasta Cooler Sales (K Units), Revenue (\$ Million), Price

(US\$/Unit) and Gross Margin (2019-2024)

Table 142. Tecna Saima Main Business

Table 143. Tecna Saima Latest Developments



List Of Figures

LIST OF FIGURES

- Figure 1. Picture of Pasta Cooler
- Figure 2. Pasta Cooler Report Years Considered
- Figure 3. Research Objectives
- Figure 4. Research Methodology
- Figure 5. Research Process and Data Source
- Figure 6. Global Pasta Cooler Sales Growth Rate 2019-2030 (K Units)
- Figure 7. Global Pasta Cooler Revenue Growth Rate 2019-2030 (\$ Millions)
- Figure 8. Pasta Cooler Sales by Region (2019, 2023 & 2030) & (\$ Millions)
- Figure 9. Product Picture of Wind Cooling
- Figure 10. Product Picture of Liquid Cooling
- Figure 11. Product Picture of Other
- Figure 12. Global Pasta Cooler Sales Market Share by Type in 2023
- Figure 13. Global Pasta Cooler Revenue Market Share by Type (2019-2024)
- Figure 14. Pasta Cooler Consumed in Pasta Processing
- Figure 15. Global Pasta Cooler Market: Pasta Processing (2019-2024) & (K Units)
- Figure 16. Pasta Cooler Consumed in Pasta Storage
- Figure 17. Global Pasta Cooler Market: Pasta Storage (2019-2024) & (K Units)
- Figure 18. Pasta Cooler Consumed in Other
- Figure 19. Global Pasta Cooler Market: Other (2019-2024) & (K Units)
- Figure 20. Global Pasta Cooler Sales Market Share by Application (2023)
- Figure 21. Global Pasta Cooler Revenue Market Share by Application in 2023
- Figure 22. Pasta Cooler Sales Market by Company in 2023 (K Units)
- Figure 23. Global Pasta Cooler Sales Market Share by Company in 2023
- Figure 24. Pasta Cooler Revenue Market by Company in 2023 (\$ Million)
- Figure 25. Global Pasta Cooler Revenue Market Share by Company in 2023
- Figure 26. Global Pasta Cooler Sales Market Share by Geographic Region (2019-2024)
- Figure 27. Global Pasta Cooler Revenue Market Share by Geographic Region in 2023
- Figure 28. Americas Pasta Cooler Sales 2019-2024 (K Units)
- Figure 29. Americas Pasta Cooler Revenue 2019-2024 (\$ Millions)
- Figure 30. APAC Pasta Cooler Sales 2019-2024 (K Units)
- Figure 31. APAC Pasta Cooler Revenue 2019-2024 (\$ Millions)
- Figure 32. Europe Pasta Cooler Sales 2019-2024 (K Units)
- Figure 33. Europe Pasta Cooler Revenue 2019-2024 (\$ Millions)
- Figure 34. Middle East & Africa Pasta Cooler Sales 2019-2024 (K Units)
- Figure 35. Middle East & Africa Pasta Cooler Revenue 2019-2024 (\$ Millions)



- Figure 36. Americas Pasta Cooler Sales Market Share by Country in 2023
- Figure 37. Americas Pasta Cooler Revenue Market Share by Country in 2023
- Figure 38. Americas Pasta Cooler Sales Market Share by Type (2019-2024)
- Figure 39. Americas Pasta Cooler Sales Market Share by Application (2019-2024)
- Figure 40. United States Pasta Cooler Revenue Growth 2019-2024 (\$ Millions)
- Figure 41. Canada Pasta Cooler Revenue Growth 2019-2024 (\$ Millions)
- Figure 42. Mexico Pasta Cooler Revenue Growth 2019-2024 (\$ Millions)
- Figure 43. Brazil Pasta Cooler Revenue Growth 2019-2024 (\$ Millions)
- Figure 44. APAC Pasta Cooler Sales Market Share by Region in 2023
- Figure 45. APAC Pasta Cooler Revenue Market Share by Regions in 2023
- Figure 46. APAC Pasta Cooler Sales Market Share by Type (2019-2024)
- Figure 47. APAC Pasta Cooler Sales Market Share by Application (2019-2024)
- Figure 48. China Pasta Cooler Revenue Growth 2019-2024 (\$ Millions)
- Figure 49. Japan Pasta Cooler Revenue Growth 2019-2024 (\$ Millions)
- Figure 50. South Korea Pasta Cooler Revenue Growth 2019-2024 (\$ Millions)
- Figure 51. Southeast Asia Pasta Cooler Revenue Growth 2019-2024 (\$ Millions)
- Figure 52. India Pasta Cooler Revenue Growth 2019-2024 (\$ Millions)
- Figure 53. Australia Pasta Cooler Revenue Growth 2019-2024 (\$ Millions)
- Figure 54. China Taiwan Pasta Cooler Revenue Growth 2019-2024 (\$ Millions)
- Figure 55. Europe Pasta Cooler Sales Market Share by Country in 2023
- Figure 56. Europe Pasta Cooler Revenue Market Share by Country in 2023
- Figure 57. Europe Pasta Cooler Sales Market Share by Type (2019-2024)
- Figure 58. Europe Pasta Cooler Sales Market Share by Application (2019-2024)
- Figure 59. Germany Pasta Cooler Revenue Growth 2019-2024 (\$ Millions)
- Figure 60. France Pasta Cooler Revenue Growth 2019-2024 (\$ Millions)
- Figure 61. UK Pasta Cooler Revenue Growth 2019-2024 (\$ Millions)
- Figure 62. Italy Pasta Cooler Revenue Growth 2019-2024 (\$ Millions)
- Figure 63. Russia Pasta Cooler Revenue Growth 2019-2024 (\$ Millions)
- Figure 64. Middle East & Africa Pasta Cooler Sales Market Share by Country in 2023
- Figure 65. Middle East & Africa Pasta Cooler Revenue Market Share by Country in 2023
- Figure 66. Middle East & Africa Pasta Cooler Sales Market Share by Type (2019-2024)
- Figure 67. Middle East & Africa Pasta Cooler Sales Market Share by Application (2019-2024)
- Figure 68. Egypt Pasta Cooler Revenue Growth 2019-2024 (\$ Millions)
- Figure 69. South Africa Pasta Cooler Revenue Growth 2019-2024 (\$ Millions)
- Figure 70. Israel Pasta Cooler Revenue Growth 2019-2024 (\$ Millions)
- Figure 71. Turkey Pasta Cooler Revenue Growth 2019-2024 (\$ Millions)
- Figure 72. GCC Country Pasta Cooler Revenue Growth 2019-2024 (\$ Millions)



- Figure 73. Manufacturing Cost Structure Analysis of Pasta Cooler in 2023
- Figure 74. Manufacturing Process Analysis of Pasta Cooler
- Figure 75. Industry Chain Structure of Pasta Cooler
- Figure 76. Channels of Distribution
- Figure 77. Global Pasta Cooler Sales Market Forecast by Region (2025-2030)
- Figure 78. Global Pasta Cooler Revenue Market Share Forecast by Region (2025-2030)
- Figure 79. Global Pasta Cooler Sales Market Share Forecast by Type (2025-2030)
- Figure 80. Global Pasta Cooler Revenue Market Share Forecast by Type (2025-2030)
- Figure 81. Global Pasta Cooler Sales Market Share Forecast by Application (2025-2030)
- Figure 82. Global Pasta Cooler Revenue Market Share Forecast by Application (2025-2030)



I would like to order

Product name: Global Pasta Cooler Market Growth 2024-2030

Product link: https://marketpublishers.com/r/GCFAFD858597EN.html

Price: US\$ 3,660.00 (Single User License / Electronic Delivery)

If you want to order Corporate License or Hard Copy, please, contact our Customer

Service:

info@marketpublishers.com

Payment

To pay by Credit Card (Visa, MasterCard, American Express, PayPal), please, click button on product page https://marketpublishers.com/r/GCFAFD858597EN.html

To pay by Wire Transfer, please, fill in your contact details in the form below:

First name:	
Last name:	
Email:	
Company:	
Address:	
City:	
Zip code:	
Country:	
Tel:	
Fax:	
Your message:	
	**All fields are required
	Custumer signature

Please, note that by ordering from marketpublishers.com you are agreeing to our Terms & Conditions at https://marketpublishers.com/docs/terms.html

To place an order via fax simply print this form, fill in the information below and fax the completed form to +44 20 7900 3970