

Global Passion Flower Extracts Market Growth 2024-2030

https://marketpublishers.com/r/G2902A96AD02EN.html

Date: March 2024

Pages: 122

Price: US\$ 3,660.00 (Single User License)

ID: G2902A96AD02EN

Abstracts

The report requires updating with new data and is sent in 48 hours after order is placed.

According to our LPI (LP Information) latest study, the global Passion Flower Extracts market size was valued at US\$ million in 2023. With growing demand in downstream market, the Passion Flower Extracts is forecast to a readjusted size of US\$ million by 2030 with a CAGR of % during review period.

The research report highlights the growth potential of the global Passion Flower Extracts market. Passion Flower Extracts are expected to show stable growth in the future market. However, product differentiation, reducing costs, and supply chain optimization remain crucial for the widespread adoption of Passion Flower Extracts. Market players need to invest in research and development, forge strategic partnerships, and align their offerings with evolving consumer preferences to capitalize on the immense opportunities presented by the Passion Flower Extracts market.

Key Features:

The report on Passion Flower Extracts market reflects various aspects and provide valuable insights into the industry.

Market Size and Growth: The research report provide an overview of the current size and growth of the Passion Flower Extracts market. It may include historical data, market segmentation by Type (e.g., Organic, Conventional), and regional breakdowns.

Market Drivers and Challenges: The report can identify and analyse the factors driving the growth of the Passion Flower Extracts market, such as government regulations,



environmental concerns, technological advancements, and changing consumer preferences. It can also highlight the challenges faced by the industry, including infrastructure limitations, range anxiety, and high upfront costs.

Competitive Landscape: The research report provides analysis of the competitive landscape within the Passion Flower Extracts market. It includes profiles of key players, their market share, strategies, and product offerings. The report can also highlight emerging players and their potential impact on the market.

Technological Developments: The research report can delve into the latest technological developments in the Passion Flower Extracts industry. This include advancements in Passion Flower Extracts technology, Passion Flower Extracts new entrants, Passion Flower Extracts new investment, and other innovations that are shaping the future of Passion Flower Extracts.

Downstream Procumbent Preference: The report can shed light on customer procumbent behaviour and adoption trends in the Passion Flower Extracts market. It includes factors influencing customer 'purchasing decisions, preferences for Passion Flower Extracts product.

Government Policies and Incentives: The research report analyse the impact of government policies and incentives on the Passion Flower Extracts market. This may include an assessment of regulatory frameworks, subsidies, tax incentives, and other measures aimed at promoting Passion Flower Extracts market. The report also evaluates the effectiveness of these policies in driving market growth.

Environmental Impact and Sustainability: The research report assess the environmental impact and sustainability aspects of the Passion Flower Extracts market.

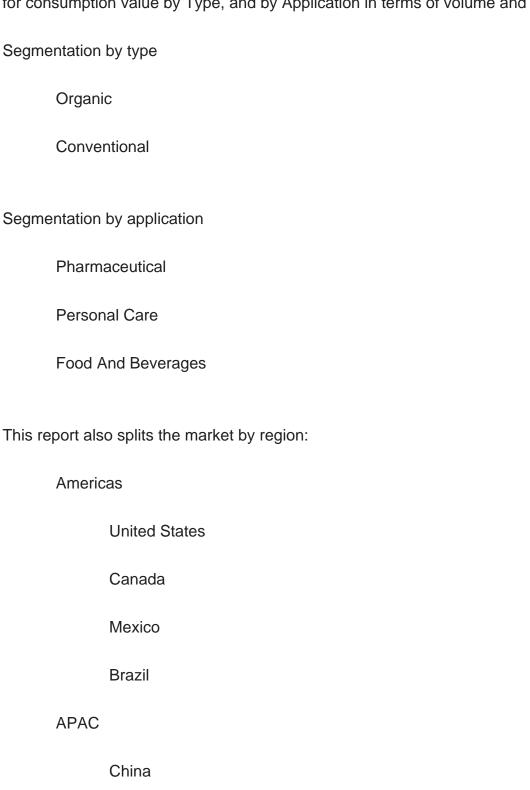
Market Forecasts and Future Outlook: Based on the analysis conducted, the research report provide market forecasts and outlook for the Passion Flower Extracts industry. This includes projections of market size, growth rates, regional trends, and predictions on technological advancements and policy developments.

Recommendations and Opportunities: The report conclude with recommendations for industry stakeholders, policymakers, and investors. It highlights potential opportunities for market players to capitalize on emerging trends, overcome challenges, and contribute to the growth and development of the Passion Flower Extracts market.



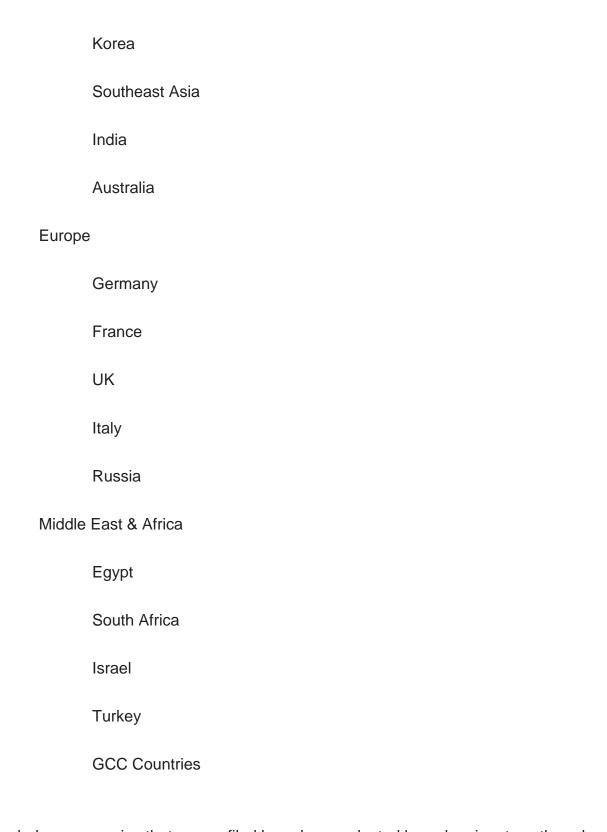
Market Segmentation:

Passion Flower Extracts market is split by Type and by Application. For the period 2019-2030, the growth among segments provides accurate calculations and forecasts for consumption value by Type, and by Application in terms of volume and value.



Japan

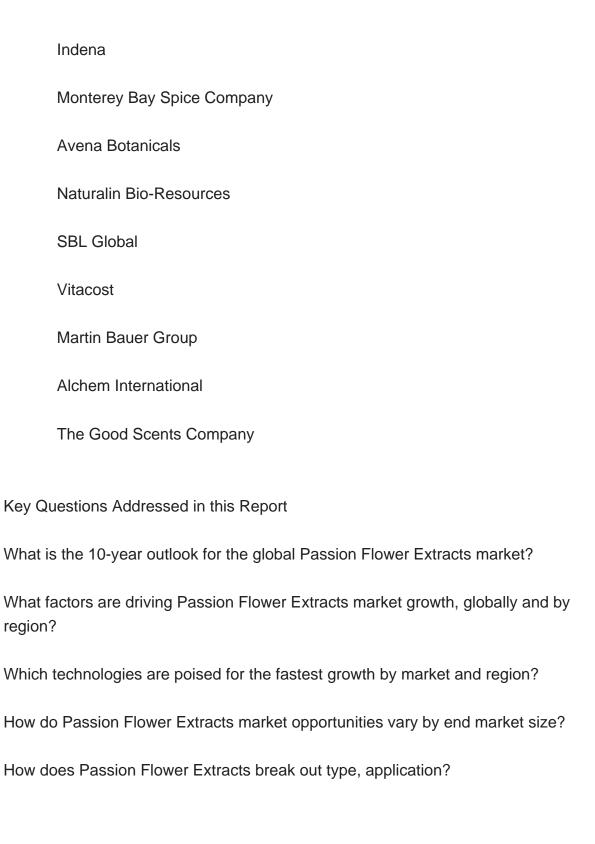




The below companies that are profiled have been selected based on inputs gathered from primary experts and analyzing the company's coverage, product portfolio, its market penetration.

Saw Palmetto Harvesting Company







Contents

1 SCOPE OF THE REPORT

- 1.1 Market Introduction
- 1.2 Years Considered
- 1.3 Research Objectives
- 1.4 Market Research Methodology
- 1.5 Research Process and Data Source
- 1.6 Economic Indicators
- 1.7 Currency Considered
- 1.8 Market Estimation Caveats

2 EXECUTIVE SUMMARY

- 2.1 World Market Overview
- 2.1.1 Global Passion Flower Extracts Annual Sales 2019-2030
- 2.1.2 World Current & Future Analysis for Passion Flower Extracts by Geographic Region, 2019, 2023 & 2030
- 2.1.3 World Current & Future Analysis for Passion Flower Extracts by Country/Region, 2019, 2023 & 2030
- 2.2 Passion Flower Extracts Segment by Type
 - 2.2.1 Organic
 - 2.2.2 Conventional
- 2.3 Passion Flower Extracts Sales by Type
 - 2.3.1 Global Passion Flower Extracts Sales Market Share by Type (2019-2024)
- 2.3.2 Global Passion Flower Extracts Revenue and Market Share by Type (2019-2024)
- 2.3.3 Global Passion Flower Extracts Sale Price by Type (2019-2024)
- 2.4 Passion Flower Extracts Segment by Application
 - 2.4.1 Pharmaceutical
 - 2.4.2 Personal Care
 - 2.4.3 Food And Beverages
- 2.5 Passion Flower Extracts Sales by Application
 - 2.5.1 Global Passion Flower Extracts Sale Market Share by Application (2019-2024)
- 2.5.2 Global Passion Flower Extracts Revenue and Market Share by Application (2019-2024)
- 2.5.3 Global Passion Flower Extracts Sale Price by Application (2019-2024)



3 GLOBAL PASSION FLOWER EXTRACTS BY COMPANY

- 3.1 Global Passion Flower Extracts Breakdown Data by Company
 - 3.1.1 Global Passion Flower Extracts Annual Sales by Company (2019-2024)
- 3.1.2 Global Passion Flower Extracts Sales Market Share by Company (2019-2024)
- 3.2 Global Passion Flower Extracts Annual Revenue by Company (2019-2024)
 - 3.2.1 Global Passion Flower Extracts Revenue by Company (2019-2024)
- 3.2.2 Global Passion Flower Extracts Revenue Market Share by Company (2019-2024)
- 3.3 Global Passion Flower Extracts Sale Price by Company
- 3.4 Key Manufacturers Passion Flower Extracts Producing Area Distribution, Sales Area, Product Type
- 3.4.1 Key Manufacturers Passion Flower Extracts Product Location Distribution
- 3.4.2 Players Passion Flower Extracts Products Offered
- 3.5 Market Concentration Rate Analysis
 - 3.5.1 Competition Landscape Analysis
 - 3.5.2 Concentration Ratio (CR3, CR5 and CR10) & (2019-2024)
- 3.6 New Products and Potential Entrants
- 3.7 Mergers & Acquisitions, Expansion

4 WORLD HISTORIC REVIEW FOR PASSION FLOWER EXTRACTS BY GEOGRAPHIC REGION

- 4.1 World Historic Passion Flower Extracts Market Size by Geographic Region (2019-2024)
- 4.1.1 Global Passion Flower Extracts Annual Sales by Geographic Region (2019-2024)
- 4.1.2 Global Passion Flower Extracts Annual Revenue by Geographic Region (2019-2024)
- 4.2 World Historic Passion Flower Extracts Market Size by Country/Region (2019-2024)
- 4.2.1 Global Passion Flower Extracts Annual Sales by Country/Region (2019-2024)
- 4.2.2 Global Passion Flower Extracts Annual Revenue by Country/Region (2019-2024)
- 4.3 Americas Passion Flower Extracts Sales Growth
- 4.4 APAC Passion Flower Extracts Sales Growth
- 4.5 Europe Passion Flower Extracts Sales Growth
- 4.6 Middle East & Africa Passion Flower Extracts Sales Growth

5 AMERICAS



- 5.1 Americas Passion Flower Extracts Sales by Country
 - 5.1.1 Americas Passion Flower Extracts Sales by Country (2019-2024)
 - 5.1.2 Americas Passion Flower Extracts Revenue by Country (2019-2024)
- 5.2 Americas Passion Flower Extracts Sales by Type
- 5.3 Americas Passion Flower Extracts Sales by Application
- 5.4 United States
- 5.5 Canada
- 5.6 Mexico
- 5.7 Brazil

6 APAC

- 6.1 APAC Passion Flower Extracts Sales by Region
 - 6.1.1 APAC Passion Flower Extracts Sales by Region (2019-2024)
- 6.1.2 APAC Passion Flower Extracts Revenue by Region (2019-2024)
- 6.2 APAC Passion Flower Extracts Sales by Type
- 6.3 APAC Passion Flower Extracts Sales by Application
- 6.4 China
- 6.5 Japan
- 6.6 South Korea
- 6.7 Southeast Asia
- 6.8 India
- 6.9 Australia
- 6.10 China Taiwan

7 EUROPE

- 7.1 Europe Passion Flower Extracts by Country
 - 7.1.1 Europe Passion Flower Extracts Sales by Country (2019-2024)
 - 7.1.2 Europe Passion Flower Extracts Revenue by Country (2019-2024)
- 7.2 Europe Passion Flower Extracts Sales by Type
- 7.3 Europe Passion Flower Extracts Sales by Application
- 7.4 Germany
- 7.5 France
- 7.6 UK
- 7.7 Italy
- 7.8 Russia

8 MIDDLE EAST & AFRICA



- 8.1 Middle East & Africa Passion Flower Extracts by Country
 - 8.1.1 Middle East & Africa Passion Flower Extracts Sales by Country (2019-2024)
 - 8.1.2 Middle East & Africa Passion Flower Extracts Revenue by Country (2019-2024)
- 8.2 Middle East & Africa Passion Flower Extracts Sales by Type
- 8.3 Middle East & Africa Passion Flower Extracts Sales by Application
- 8.4 Egypt
- 8.5 South Africa
- 8.6 Israel
- 8.7 Turkey
- 8.8 GCC Countries

9 MARKET DRIVERS, CHALLENGES AND TRENDS

- 9.1 Market Drivers & Growth Opportunities
- 9.2 Market Challenges & Risks
- 9.3 Industry Trends

10 MANUFACTURING COST STRUCTURE ANALYSIS

- 10.1 Raw Material and Suppliers
- 10.2 Manufacturing Cost Structure Analysis of Passion Flower Extracts
- 10.3 Manufacturing Process Analysis of Passion Flower Extracts
- 10.4 Industry Chain Structure of Passion Flower Extracts

11 MARKETING, DISTRIBUTORS AND CUSTOMER

- 11.1 Sales Channel
 - 11.1.1 Direct Channels
 - 11.1.2 Indirect Channels
- 11.2 Passion Flower Extracts Distributors
- 11.3 Passion Flower Extracts Customer

12 WORLD FORECAST REVIEW FOR PASSION FLOWER EXTRACTS BY GEOGRAPHIC REGION

- 12.1 Global Passion Flower Extracts Market Size Forecast by Region
- 12.1.1 Global Passion Flower Extracts Forecast by Region (2025-2030)
- 12.1.2 Global Passion Flower Extracts Annual Revenue Forecast by Region



(2025-2030)

- 12.2 Americas Forecast by Country
- 12.3 APAC Forecast by Region
- 12.4 Europe Forecast by Country
- 12.5 Middle East & Africa Forecast by Country
- 12.6 Global Passion Flower Extracts Forecast by Type
- 12.7 Global Passion Flower Extracts Forecast by Application

13 KEY PLAYERS ANALYSIS

- 13.1 Saw Palmetto Harvesting Company
- 13.1.1 Saw Palmetto Harvesting Company Company Information
- 13.1.2 Saw Palmetto Harvesting Company Passion Flower Extracts Product Portfolios and Specifications
- 13.1.3 Saw Palmetto Harvesting Company Passion Flower Extracts Sales, Revenue, Price and Gross Margin (2019-2024)
 - 13.1.4 Saw Palmetto Harvesting Company Main Business Overview
 - 13.1.5 Saw Palmetto Harvesting Company Latest Developments
- 13.2 Indena
 - 13.2.1 Indena Company Information
 - 13.2.2 Indena Passion Flower Extracts Product Portfolios and Specifications
- 13.2.3 Indena Passion Flower Extracts Sales, Revenue, Price and Gross Margin (2019-2024)
 - 13.2.4 Indena Main Business Overview
- 13.2.5 Indena Latest Developments
- 13.3 Monterey Bay Spice Company
 - 13.3.1 Monterey Bay Spice Company Company Information
- 13.3.2 Monterey Bay Spice Company Passion Flower Extracts Product Portfolios and Specifications
- 13.3.3 Monterey Bay Spice Company Passion Flower Extracts Sales, Revenue, Price and Gross Margin (2019-2024)
 - 13.3.4 Monterey Bay Spice Company Main Business Overview
 - 13.3.5 Monterey Bay Spice Company Latest Developments
- 13.4 Avena Botanicals
 - 13.4.1 Avena Botanicals Company Information
 - 13.4.2 Avena Botanicals Passion Flower Extracts Product Portfolios and Specifications
- 13.4.3 Avena Botanicals Passion Flower Extracts Sales, Revenue, Price and Gross Margin (2019-2024)
 - 13.4.4 Avena Botanicals Main Business Overview



- 13.4.5 Avena Botanicals Latest Developments
- 13.5 Naturalin Bio-Resources
- 13.5.1 Naturalin Bio-Resources Company Information
- 13.5.2 Naturalin Bio-Resources Passion Flower Extracts Product Portfolios and Specifications
- 13.5.3 Naturalin Bio-Resources Passion Flower Extracts Sales, Revenue, Price and Gross Margin (2019-2024)
 - 13.5.4 Naturalin Bio-Resources Main Business Overview
 - 13.5.5 Naturalin Bio-Resources Latest Developments
- 13.6 SBL Global
 - 13.6.1 SBL Global Company Information
 - 13.6.2 SBL Global Passion Flower Extracts Product Portfolios and Specifications
- 13.6.3 SBL Global Passion Flower Extracts Sales, Revenue, Price and Gross Margin (2019-2024)
 - 13.6.4 SBL Global Main Business Overview
- 13.6.5 SBL Global Latest Developments
- 13.7 Vitacost
 - 13.7.1 Vitacost Company Information
 - 13.7.2 Vitacost Passion Flower Extracts Product Portfolios and Specifications
- 13.7.3 Vitacost Passion Flower Extracts Sales, Revenue, Price and Gross Margin (2019-2024)
 - 13.7.4 Vitacost Main Business Overview
 - 13.7.5 Vitacost Latest Developments
- 13.8 Martin Bauer Group
 - 13.8.1 Martin Bauer Group Company Information
- 13.8.2 Martin Bauer Group Passion Flower Extracts Product Portfolios and Specifications
- 13.8.3 Martin Bauer Group Passion Flower Extracts Sales, Revenue, Price and Gross Margin (2019-2024)
 - 13.8.4 Martin Bauer Group Main Business Overview
 - 13.8.5 Martin Bauer Group Latest Developments
- 13.9 Alchem International
 - 13.9.1 Alchem International Company Information
- 13.9.2 Alchem International Passion Flower Extracts Product Portfolios and Specifications
- 13.9.3 Alchem International Passion Flower Extracts Sales, Revenue, Price and Gross Margin (2019-2024)
 - 13.9.4 Alchem International Main Business Overview
 - 13.9.5 Alchem International Latest Developments



- 13.10 The Good Scents Company
 - 13.10.1 The Good Scents Company Company Information
- 13.10.2 The Good Scents Company Passion Flower Extracts Product Portfolios and Specifications
- 13.10.3 The Good Scents Company Passion Flower Extracts Sales, Revenue, Price and Gross Margin (2019-2024)
 - 13.10.4 The Good Scents Company Main Business Overview
 - 13.10.5 The Good Scents Company Latest Developments

14 RESEARCH FINDINGS AND CONCLUSION



List Of Tables

LIST OF TABLES

- Table 1. Passion Flower Extracts Annual Sales CAGR by Geographic Region (2019, 2023 & 2030) & (\$ millions)
- Table 2. Passion Flower Extracts Annual Sales CAGR by Country/Region (2019, 2023 & 2030) & (\$ millions)
- Table 3. Major Players of Organic
- Table 4. Major Players of Conventional
- Table 5. Global Passion Flower Extracts Sales by Type (2019-2024) & (K MT)
- Table 6. Global Passion Flower Extracts Sales Market Share by Type (2019-2024)
- Table 7. Global Passion Flower Extracts Revenue by Type (2019-2024) & (\$ million)
- Table 8. Global Passion Flower Extracts Revenue Market Share by Type (2019-2024)
- Table 9. Global Passion Flower Extracts Sale Price by Type (2019-2024) & (USD/MT)
- Table 10. Global Passion Flower Extracts Sales by Application (2019-2024) & (K MT)
- Table 11. Global Passion Flower Extracts Sales Market Share by Application (2019-2024)
- Table 12. Global Passion Flower Extracts Revenue by Application (2019-2024)
- Table 13. Global Passion Flower Extracts Revenue Market Share by Application (2019-2024)
- Table 14. Global Passion Flower Extracts Sale Price by Application (2019-2024) & (USD/MT)
- Table 15. Global Passion Flower Extracts Sales by Company (2019-2024) & (K MT)
- Table 16. Global Passion Flower Extracts Sales Market Share by Company (2019-2024)
- Table 17. Global Passion Flower Extracts Revenue by Company (2019-2024) (\$ Millions)
- Table 18. Global Passion Flower Extracts Revenue Market Share by Company (2019-2024)
- Table 19. Global Passion Flower Extracts Sale Price by Company (2019-2024) & (USD/MT)
- Table 20. Key Manufacturers Passion Flower Extracts Producing Area Distribution and Sales Area
- Table 21. Players Passion Flower Extracts Products Offered
- Table 22. Passion Flower Extracts Concentration Ratio (CR3, CR5 and CR10) & (2019-2024)
- Table 23. New Products and Potential Entrants
- Table 24. Mergers & Acquisitions, Expansion



- Table 25. Global Passion Flower Extracts Sales by Geographic Region (2019-2024) & (K MT)
- Table 26. Global Passion Flower Extracts Sales Market Share Geographic Region (2019-2024)
- Table 27. Global Passion Flower Extracts Revenue by Geographic Region (2019-2024) & (\$ millions)
- Table 28. Global Passion Flower Extracts Revenue Market Share by Geographic Region (2019-2024)
- Table 29. Global Passion Flower Extracts Sales by Country/Region (2019-2024) & (K MT)
- Table 30. Global Passion Flower Extracts Sales Market Share by Country/Region (2019-2024)
- Table 31. Global Passion Flower Extracts Revenue by Country/Region (2019-2024) & (\$ millions)
- Table 32. Global Passion Flower Extracts Revenue Market Share by Country/Region (2019-2024)
- Table 33. Americas Passion Flower Extracts Sales by Country (2019-2024) & (K MT)
- Table 34. Americas Passion Flower Extracts Sales Market Share by Country (2019-2024)
- Table 35. Americas Passion Flower Extracts Revenue by Country (2019-2024) & (\$ Millions)
- Table 36. Americas Passion Flower Extracts Revenue Market Share by Country (2019-2024)
- Table 37. Americas Passion Flower Extracts Sales by Type (2019-2024) & (K MT)
- Table 38. Americas Passion Flower Extracts Sales by Application (2019-2024) & (K MT)
- Table 39. APAC Passion Flower Extracts Sales by Region (2019-2024) & (K MT)
- Table 40. APAC Passion Flower Extracts Sales Market Share by Region (2019-2024)
- Table 41. APAC Passion Flower Extracts Revenue by Region (2019-2024) & (\$ Millions)
- Table 42. APAC Passion Flower Extracts Revenue Market Share by Region (2019-2024)
- Table 43. APAC Passion Flower Extracts Sales by Type (2019-2024) & (K MT)
- Table 44. APAC Passion Flower Extracts Sales by Application (2019-2024) & (K MT)
- Table 45. Europe Passion Flower Extracts Sales by Country (2019-2024) & (K MT)
- Table 46. Europe Passion Flower Extracts Sales Market Share by Country (2019-2024)
- Table 47. Europe Passion Flower Extracts Revenue by Country (2019-2024) & (\$ Millions)
- Table 48. Europe Passion Flower Extracts Revenue Market Share by Country (2019-2024)



- Table 49. Europe Passion Flower Extracts Sales by Type (2019-2024) & (K MT)
- Table 50. Europe Passion Flower Extracts Sales by Application (2019-2024) & (K MT)
- Table 51. Middle East & Africa Passion Flower Extracts Sales by Country (2019-2024) & (K MT)
- Table 52. Middle East & Africa Passion Flower Extracts Sales Market Share by Country (2019-2024)
- Table 53. Middle East & Africa Passion Flower Extracts Revenue by Country (2019-2024) & (\$ Millions)
- Table 54. Middle East & Africa Passion Flower Extracts Revenue Market Share by Country (2019-2024)
- Table 55. Middle East & Africa Passion Flower Extracts Sales by Type (2019-2024) & (K MT)
- Table 56. Middle East & Africa Passion Flower Extracts Sales by Application (2019-2024) & (K MT)
- Table 57. Key Market Drivers & Growth Opportunities of Passion Flower Extracts
- Table 58. Key Market Challenges & Risks of Passion Flower Extracts
- Table 59. Key Industry Trends of Passion Flower Extracts
- Table 60. Passion Flower Extracts Raw Material
- Table 61. Key Suppliers of Raw Materials
- Table 62. Passion Flower Extracts Distributors List
- Table 63. Passion Flower Extracts Customer List
- Table 64. Global Passion Flower Extracts Sales Forecast by Region (2025-2030) & (K MT)
- Table 65. Global Passion Flower Extracts Revenue Forecast by Region (2025-2030) & (\$ millions)
- Table 66. Americas Passion Flower Extracts Sales Forecast by Country (2025-2030) & (K MT)
- Table 67. Americas Passion Flower Extracts Revenue Forecast by Country (2025-2030) & (\$ millions)
- Table 68. APAC Passion Flower Extracts Sales Forecast by Region (2025-2030) & (K MT)
- Table 69. APAC Passion Flower Extracts Revenue Forecast by Region (2025-2030) & (\$ millions)
- Table 70. Europe Passion Flower Extracts Sales Forecast by Country (2025-2030) & (K MT)
- Table 71. Europe Passion Flower Extracts Revenue Forecast by Country (2025-2030) & (\$ millions)
- Table 72. Middle East & Africa Passion Flower Extracts Sales Forecast by Country (2025-2030) & (K MT)



Table 73. Middle East & Africa Passion Flower Extracts Revenue Forecast by Country (2025-2030) & (\$ millions)

Table 74. Global Passion Flower Extracts Sales Forecast by Type (2025-2030) & (K MT)

Table 75. Global Passion Flower Extracts Revenue Forecast by Type (2025-2030) & (\$ Millions)

Table 76. Global Passion Flower Extracts Sales Forecast by Application (2025-2030) & (K MT)

Table 77. Global Passion Flower Extracts Revenue Forecast by Application (2025-2030) & (\$ Millions)

Table 78. Saw Palmetto Harvesting Company Basic Information, Passion Flower Extracts Manufacturing Base, Sales Area and Its Competitors

Table 79. Saw Palmetto Harvesting Company Passion Flower Extracts Product Portfolios and Specifications

Table 80. Saw Palmetto Harvesting Company Passion Flower Extracts Sales (K MT),

Revenue (\$ Million), Price (USD/MT) and Gross Margin (2019-2024)

Table 81. Saw Palmetto Harvesting Company Main Business

Table 82. Saw Palmetto Harvesting Company Latest Developments

Table 83. Indena Basic Information, Passion Flower Extracts Manufacturing Base, Sales Area and Its Competitors

Table 84. Indena Passion Flower Extracts Product Portfolios and Specifications

Table 85. Indena Passion Flower Extracts Sales (K MT), Revenue (\$ Million), Price (USD/MT) and Gross Margin (2019-2024)

Table 86. Indena Main Business

Table 87. Indena Latest Developments

Table 88. Monterey Bay Spice Company Basic Information, Passion Flower Extracts Manufacturing Base, Sales Area and Its Competitors

Table 89. Monterey Bay Spice Company Passion Flower Extracts Product Portfolios and Specifications

Table 90. Monterey Bay Spice Company Passion Flower Extracts Sales (K MT),

Revenue (\$ Million), Price (USD/MT) and Gross Margin (2019-2024)

Table 91. Monterey Bay Spice Company Main Business

Table 92. Monterey Bay Spice Company Latest Developments

Table 93. Avena Botanicals Basic Information, Passion Flower Extracts Manufacturing Base, Sales Area and Its Competitors

Table 94. Avena Botanicals Passion Flower Extracts Product Portfolios and Specifications

Table 95. Avena Botanicals Passion Flower Extracts Sales (K MT), Revenue (\$ Million), Price (USD/MT) and Gross Margin (2019-2024)



Table 96. Avena Botanicals Main Business

Table 97. Avena Botanicals Latest Developments

Table 98. Naturalin Bio-Resources Basic Information, Passion Flower Extracts

Manufacturing Base, Sales Area and Its Competitors

Table 99. Naturalin Bio-Resources Passion Flower Extracts Product Portfolios and Specifications

Table 100. Naturalin Bio-Resources Passion Flower Extracts Sales (K MT), Revenue (\$ Million), Price (USD/MT) and Gross Margin (2019-2024)

Table 101. Naturalin Bio-Resources Main Business

Table 102. Naturalin Bio-Resources Latest Developments

Table 103. SBL Global Basic Information, Passion Flower Extracts Manufacturing Base,

Sales Area and Its Competitors

Table 104. SBL Global Passion Flower Extracts Product Portfolios and Specifications

Table 105. SBL Global Passion Flower Extracts Sales (K MT), Revenue (\$ Million),

Price (USD/MT) and Gross Margin (2019-2024)

Table 106. SBL Global Main Business

Table 107. SBL Global Latest Developments

Table 108. Vitacost Basic Information, Passion Flower Extracts Manufacturing Base,

Sales Area and Its Competitors

Table 109. Vitacost Passion Flower Extracts Product Portfolios and Specifications

Table 110. Vitacost Passion Flower Extracts Sales (K MT), Revenue (\$ Million), Price

(USD/MT) and Gross Margin (2019-2024)

Table 111. Vitacost Main Business

Table 112. Vitacost Latest Developments

Table 113. Martin Bauer Group Basic Information, Passion Flower Extracts

Manufacturing Base, Sales Area and Its Competitors

Table 114. Martin Bauer Group Passion Flower Extracts Product Portfolios and Specifications

Table 115. Martin Bauer Group Passion Flower Extracts Sales (K MT), Revenue (\$

Million), Price (USD/MT) and Gross Margin (2019-2024)

Table 116. Martin Bauer Group Main Business

Table 117. Martin Bauer Group Latest Developments

Table 118. Alchem International Basic Information, Passion Flower Extracts

Manufacturing Base, Sales Area and Its Competitors

Table 119. Alchem International Passion Flower Extracts Product Portfolios and Specifications

Table 120. Alchem International Passion Flower Extracts Sales (K MT), Revenue (\$

Million), Price (USD/MT) and Gross Margin (2019-2024)

Table 121. Alchem International Main Business



Table 122. Alchem International Latest Developments

Table 123. The Good Scents Company Basic Information, Passion Flower Extracts Manufacturing Base, Sales Area and Its Competitors

Table 124. The Good Scents Company Passion Flower Extracts Product Portfolios and Specifications

Table 125. The Good Scents Company Passion Flower Extracts Sales (K MT),

Revenue (\$ Million), Price (USD/MT) and Gross Margin (2019-2024)

Table 126. The Good Scents Company Main Business

Table 127. The Good Scents Company Latest Developments



List Of Figures

LIST OF FIGURES

- Figure 1. Picture of Passion Flower Extracts
- Figure 2. Passion Flower Extracts Report Years Considered
- Figure 3. Research Objectives
- Figure 4. Research Methodology
- Figure 5. Research Process and Data Source
- Figure 6. Global Passion Flower Extracts Sales Growth Rate 2019-2030 (K MT)
- Figure 7. Global Passion Flower Extracts Revenue Growth Rate 2019-2030 (\$ Millions)
- Figure 8. Passion Flower Extracts Sales by Region (2019, 2023 & 2030) & (\$ Millions)
- Figure 9. Product Picture of Organic
- Figure 10. Product Picture of Conventional
- Figure 11. Global Passion Flower Extracts Sales Market Share by Type in 2023
- Figure 12. Global Passion Flower Extracts Revenue Market Share by Type (2019-2024)
- Figure 13. Passion Flower Extracts Consumed in Pharmaceutical
- Figure 14. Global Passion Flower Extracts Market: Pharmaceutical (2019-2024) & (K MT)
- Figure 15. Passion Flower Extracts Consumed in Personal Care
- Figure 16. Global Passion Flower Extracts Market: Personal Care (2019-2024) & (K MT)
- Figure 17. Passion Flower Extracts Consumed in Food And Beverages
- Figure 18. Global Passion Flower Extracts Market: Food And Beverages (2019-2024) & (K MT)
- Figure 19. Global Passion Flower Extracts Sales Market Share by Application (2023)
- Figure 20. Global Passion Flower Extracts Revenue Market Share by Application in 2023
- Figure 21. Passion Flower Extracts Sales Market by Company in 2023 (K MT)
- Figure 22. Global Passion Flower Extracts Sales Market Share by Company in 2023
- Figure 23. Passion Flower Extracts Revenue Market by Company in 2023 (\$ Million)
- Figure 24. Global Passion Flower Extracts Revenue Market Share by Company in 2023
- Figure 25. Global Passion Flower Extracts Sales Market Share by Geographic Region (2019-2024)
- Figure 26. Global Passion Flower Extracts Revenue Market Share by Geographic Region in 2023
- Figure 27. Americas Passion Flower Extracts Sales 2019-2024 (K MT)
- Figure 28. Americas Passion Flower Extracts Revenue 2019-2024 (\$ Millions)
- Figure 29. APAC Passion Flower Extracts Sales 2019-2024 (K MT)
- Figure 30. APAC Passion Flower Extracts Revenue 2019-2024 (\$ Millions)



- Figure 31. Europe Passion Flower Extracts Sales 2019-2024 (K MT)
- Figure 32. Europe Passion Flower Extracts Revenue 2019-2024 (\$ Millions)
- Figure 33. Middle East & Africa Passion Flower Extracts Sales 2019-2024 (K MT)
- Figure 34. Middle East & Africa Passion Flower Extracts Revenue 2019-2024 (\$ Millions)
- Figure 35. Americas Passion Flower Extracts Sales Market Share by Country in 2023
- Figure 36. Americas Passion Flower Extracts Revenue Market Share by Country in 2023
- Figure 37. Americas Passion Flower Extracts Sales Market Share by Type (2019-2024)
- Figure 38. Americas Passion Flower Extracts Sales Market Share by Application (2019-2024)
- Figure 39. United States Passion Flower Extracts Revenue Growth 2019-2024 (\$ Millions)
- Figure 40. Canada Passion Flower Extracts Revenue Growth 2019-2024 (\$ Millions)
- Figure 41. Mexico Passion Flower Extracts Revenue Growth 2019-2024 (\$ Millions)
- Figure 42. Brazil Passion Flower Extracts Revenue Growth 2019-2024 (\$ Millions)
- Figure 43. APAC Passion Flower Extracts Sales Market Share by Region in 2023
- Figure 44. APAC Passion Flower Extracts Revenue Market Share by Regions in 2023
- Figure 45. APAC Passion Flower Extracts Sales Market Share by Type (2019-2024)
- Figure 46. APAC Passion Flower Extracts Sales Market Share by Application (2019-2024)
- Figure 47. China Passion Flower Extracts Revenue Growth 2019-2024 (\$ Millions)
- Figure 48. Japan Passion Flower Extracts Revenue Growth 2019-2024 (\$ Millions)
- Figure 49. South Korea Passion Flower Extracts Revenue Growth 2019-2024 (\$ Millions)
- Figure 50. Southeast Asia Passion Flower Extracts Revenue Growth 2019-2024 (\$ Millions)
- Figure 51. India Passion Flower Extracts Revenue Growth 2019-2024 (\$ Millions)
- Figure 52. Australia Passion Flower Extracts Revenue Growth 2019-2024 (\$ Millions)
- Figure 53. China Taiwan Passion Flower Extracts Revenue Growth 2019-2024 (\$ Millions)
- Figure 54. Europe Passion Flower Extracts Sales Market Share by Country in 2023
- Figure 55. Europe Passion Flower Extracts Revenue Market Share by Country in 2023
- Figure 56. Europe Passion Flower Extracts Sales Market Share by Type (2019-2024)
- Figure 57. Europe Passion Flower Extracts Sales Market Share by Application (2019-2024)
- Figure 58. Germany Passion Flower Extracts Revenue Growth 2019-2024 (\$ Millions)
- Figure 59. France Passion Flower Extracts Revenue Growth 2019-2024 (\$ Millions)
- Figure 60. UK Passion Flower Extracts Revenue Growth 2019-2024 (\$ Millions)



- Figure 61. Italy Passion Flower Extracts Revenue Growth 2019-2024 (\$ Millions)
- Figure 62. Russia Passion Flower Extracts Revenue Growth 2019-2024 (\$ Millions)
- Figure 63. Middle East & Africa Passion Flower Extracts Sales Market Share by Country in 2023
- Figure 64. Middle East & Africa Passion Flower Extracts Revenue Market Share by Country in 2023
- Figure 65. Middle East & Africa Passion Flower Extracts Sales Market Share by Type (2019-2024)
- Figure 66. Middle East & Africa Passion Flower Extracts Sales Market Share by Application (2019-2024)
- Figure 67. Egypt Passion Flower Extracts Revenue Growth 2019-2024 (\$ Millions)
- Figure 68. South Africa Passion Flower Extracts Revenue Growth 2019-2024 (\$ Millions)
- Figure 69. Israel Passion Flower Extracts Revenue Growth 2019-2024 (\$ Millions)
- Figure 70. Turkey Passion Flower Extracts Revenue Growth 2019-2024 (\$ Millions)
- Figure 71. GCC Country Passion Flower Extracts Revenue Growth 2019-2024 (\$ Millions)
- Figure 72. Manufacturing Cost Structure Analysis of Passion Flower Extracts in 2023
- Figure 73. Manufacturing Process Analysis of Passion Flower Extracts
- Figure 74. Industry Chain Structure of Passion Flower Extracts
- Figure 75. Channels of Distribution
- Figure 76. Global Passion Flower Extracts Sales Market Forecast by Region (2025-2030)
- Figure 77. Global Passion Flower Extracts Revenue Market Share Forecast by Region (2025-2030)
- Figure 78. Global Passion Flower Extracts Sales Market Share Forecast by Type (2025-2030)
- Figure 79. Global Passion Flower Extracts Revenue Market Share Forecast by Type (2025-2030)
- Figure 80. Global Passion Flower Extracts Sales Market Share Forecast by Application (2025-2030)
- Figure 81. Global Passion Flower Extracts Revenue Market Share Forecast by Application (2025-2030)



I would like to order

Product name: Global Passion Flower Extracts Market Growth 2024-2030

Product link: https://marketpublishers.com/r/G2902A96AD02EN.html

Price: US\$ 3,660.00 (Single User License / Electronic Delivery)

If you want to order Corporate License or Hard Copy, please, contact our Customer

Service:

info@marketpublishers.com

Payment

To pay by Credit Card (Visa, MasterCard, American Express, PayPal), please, click button on product page https://marketpublishers.com/r/G2902A96AD02EN.html

To pay by Wire Transfer, please, fill in your contact details in the form below:

First name:		
Last name:		
Email:		
Company:		
Address:		
City:		
Zip code:		
Country:		
Tel:		
Fax:		
Your message:		
	**All fields are required	
	Custumer signature	

To place an order via fax simply print this form, fill in the information below and fax the completed form to +44 20 7900 3970

& Conditions at https://marketpublishers.com/docs/terms.html

Please, note that by ordering from marketpublishers.com you are agreeing to our Terms