

Global Passenger Car Half Steel Radial Tyre Market Growth 2023-2029

https://marketpublishers.com/r/G4670BF5B6BCEN.html

Date: August 2023

Pages: 128

Price: US\$ 3,660.00 (Single User License)

ID: G4670BF5B6BCEN

Abstracts

The report requires updating with new data and is sent in 48 hours after order is placed.

According to our (LP Info Research) latest study, the global Passenger Car Half Steel Radial Tyre market size was valued at US\$ million in 2022. With growing demand in downstream market and recovery from influence of COVID-19 and the Russia-Ukraine War, the Passenger Car Half Steel Radial Tyre is forecast to a readjusted size of US\$ million by 2029 with a CAGR of % during review period.

The research report highlights the growth potential of the global Passenger Car Half Steel Radial Tyre market. With recovery from influence of COVID-19 and the Russia-Ukraine War, Passenger Car Half Steel Radial Tyre are expected to show stable growth in the future market. However, product differentiation, reducing costs, and supply chain optimization remain crucial for the widespread adoption of Passenger Car Half Steel Radial Tyre. Market players need to invest in research and development, forge strategic partnerships, and align their offerings with evolving consumer preferences to capitalize on the immense opportunities presented by the Passenger Car Half Steel Radial Tyre market.

The passenger car half steel radial tyre is a specific type of tyre designed for passenger cars. It features a combination of steel and fabric cords in its construction. The steel belts provide added strength and stability, while the fabric cords offer flexibility and cushioning. This combination enhances the tyre's performance, including improved traction, handling, and durability. Passenger car half steel radial tyres are known for their comfortable ride, fuel efficiency, and resistance to wear. They are optimized for use on paved roads and provide excellent grip under various weather conditions. These tyres are widely used in passenger vehicles, offering a balance of performance, comfort,



and safety on the road.

The market prospects for passenger car half steel radial tyres are positive and promising. As the demand for passenger vehicles continues to grow, there is a rising need for tyres that offer a balance of performance, comfort, and safety. Passenger car half steel radial tyres provide enhanced traction, stability, and durability due to the combination of steel and fabric cords in their construction. They also offer fuel efficiency and a comfortable ride, meeting the requirements of discerning car owners. With increasing consumer preference for reliable and high-performance tyres, the market for passenger car half steel radial tyres is expected to witness steady growth in the coming years.

Key Features:

The report on Passenger Car Half Steel Radial Tyre market reflects various aspects and provide valuable insights into the industry.

Market Size and Growth: The research report provide an overview of the current size and growth of the Passenger Car Half Steel Radial Tyre market. It may include historical data, market segmentation by Type (e.g., Replacement Tyre, Original Equipment Manufacturer Tyre), and regional breakdowns.

Market Drivers and Challenges: The report can identify and analyse the factors driving the growth of the Passenger Car Half Steel Radial Tyre market, such as government regulations, environmental concerns, technological advancements, and changing consumer preferences. It can also highlight the challenges faced by the industry, including infrastructure limitations, range anxiety, and high upfront costs.

Competitive Landscape: The research report provides analysis of the competitive landscape within the Passenger Car Half Steel Radial Tyre market. It includes profiles of key players, their market share, strategies, and product offerings. The report can also highlight emerging players and their potential impact on the market.

Technological Developments: The research report can delve into the latest technological developments in the Passenger Car Half Steel Radial Tyre industry. This include advancements in Passenger Car Half Steel Radial Tyre technology, Passenger Car Half Steel Radial Tyre new entrants, Passenger Car Half Steel Radial Tyre new investment, and other innovations that are shaping the future of Passenger Car Half Steel Radial Tyre.



Downstream Procumbent Preference: The report can shed light on customer procumbent behaviour and adoption trends in the Passenger Car Half Steel Radial Tyre market. It includes factors influencing customer 'purchasing decisions, preferences for Passenger Car Half Steel Radial Tyre product.

Government Policies and Incentives: The research report analyse the impact of government policies and incentives on the Passenger Car Half Steel Radial Tyre market. This may include an assessment of regulatory frameworks, subsidies, tax incentives, and other measures aimed at promoting Passenger Car Half Steel Radial Tyre market. The report also evaluates the effectiveness of these policies in driving market growth.

Environmental Impact and Sustainability: The research report assess the environmental impact and sustainability aspects of the Passenger Car Half Steel Radial Tyre market.

Market Forecasts and Future Outlook: Based on the analysis conducted, the research report provide market forecasts and outlook for the Passenger Car Half Steel Radial Tyre industry. This includes projections of market size, growth rates, regional trends, and predictions on technological advancements and policy developments.

Recommendations and Opportunities: The report conclude with recommendations for industry stakeholders, policymakers, and investors. It highlights potential opportunities for market players to capitalize on emerging trends, overcome challenges, and contribute to the growth and development of the Passenger Car Half Steel Radial Tyre market.

Market Segmentation:

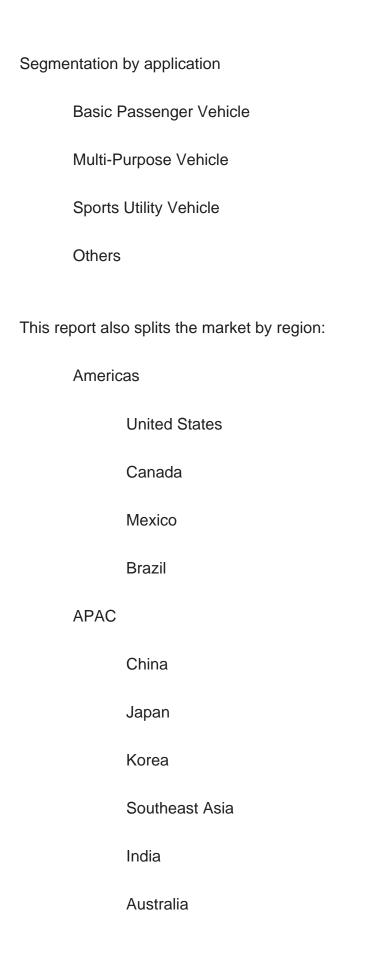
Passenger Car Half Steel Radial Tyre market is split by Type and by Application. For the period 2018-2029, the growth among segments provides accurate calculations and forecasts for consumption value by Type, and by Application in terms of volume and value.

Segmentation by type

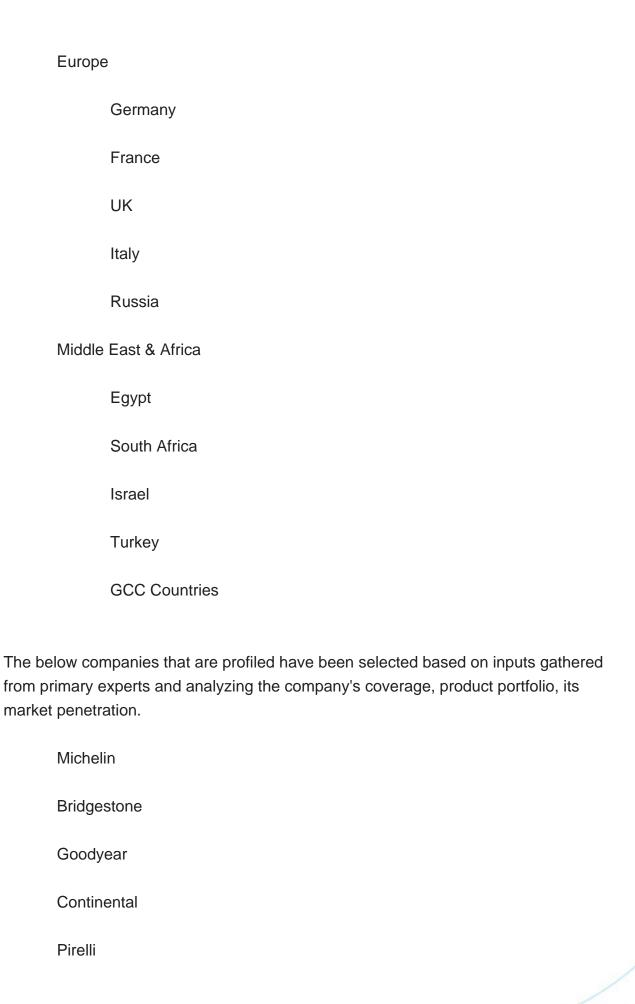
Replacement Tyre

Original Equipment Manufacturer Tyre

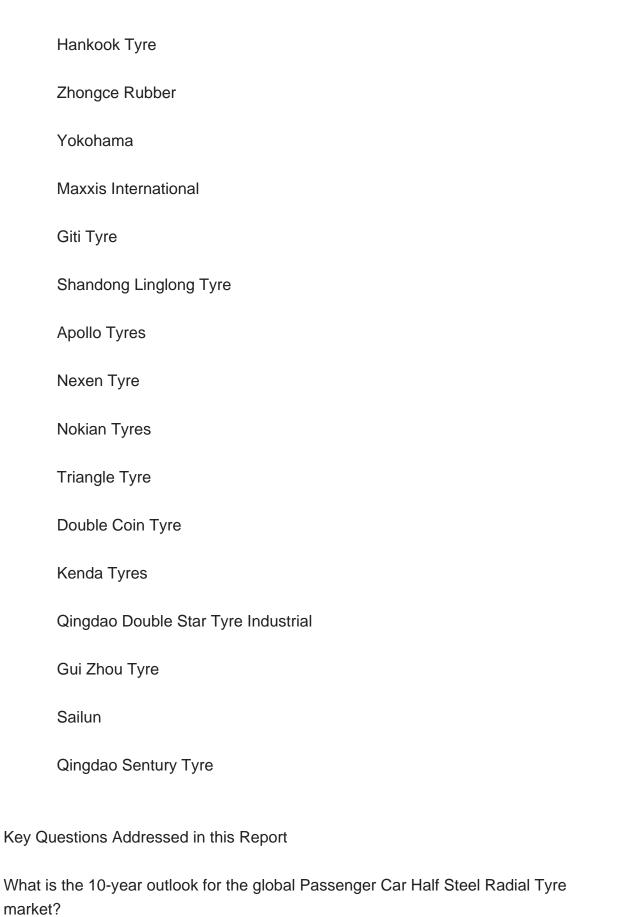












What factors are driving Passenger Car Half Steel Radial Tyre market growth, globally



and by region?

Which technologies are poised for the fastest growth by market and region?

How do Passenger Car Half Steel Radial Tyre market opportunities vary by end market size?

How does Passenger Car Half Steel Radial Tyre break out type, application?

What are the influences of COVID-19 and Russia-Ukraine war?



Contents

1 SCOPE OF THE REPORT

- 1.1 Market Introduction
- 1.2 Years Considered
- 1.3 Research Objectives
- 1.4 Market Research Methodology
- 1.5 Research Process and Data Source
- 1.6 Economic Indicators
- 1.7 Currency Considered
- 1.8 Market Estimation Caveats

2 EXECUTIVE SUMMARY

- 2.1 World Market Overview
 - 2.1.1 Global Passenger Car Half Steel Radial Tyre Annual Sales 2018-2029
- 2.1.2 World Current & Future Analysis for Passenger Car Half Steel Radial Tyre by Geographic Region, 2018, 2022 & 2029
- 2.1.3 World Current & Future Analysis for Passenger Car Half Steel Radial Tyre by Country/Region, 2018, 2022 & 2029
- 2.2 Passenger Car Half Steel Radial Tyre Segment by Type
 - 2.2.1 Replacement Tyre
 - 2.2.2 Original Equipment Manufacturer Tyre
- 2.3 Passenger Car Half Steel Radial Tyre Sales by Type
- 2.3.1 Global Passenger Car Half Steel Radial Tyre Sales Market Share by Type (2018-2023)
- 2.3.2 Global Passenger Car Half Steel Radial Tyre Revenue and Market Share by Type (2018-2023)
 - 2.3.3 Global Passenger Car Half Steel Radial Tyre Sale Price by Type (2018-2023)
- 2.4 Passenger Car Half Steel Radial Tyre Segment by Application
 - 2.4.1 Basic Passenger Vehicle
 - 2.4.2 Multi-Purpose Vehicle
 - 2.4.3 Sports Utility Vehicle
 - 2.4.4 Others
- 2.5 Passenger Car Half Steel Radial Tyre Sales by Application
- 2.5.1 Global Passenger Car Half Steel Radial Tyre Sale Market Share by Application (2018-2023)
- 2.5.2 Global Passenger Car Half Steel Radial Tyre Revenue and Market Share by



Application (2018-2023)

2.5.3 Global Passenger Car Half Steel Radial Tyre Sale Price by Application (2018-2023)

3 GLOBAL PASSENGER CAR HALF STEEL RADIAL TYRE BY COMPANY

- 3.1 Global Passenger Car Half Steel Radial Tyre Breakdown Data by Company
- 3.1.1 Global Passenger Car Half Steel Radial Tyre Annual Sales by Company (2018-2023)
- 3.1.2 Global Passenger Car Half Steel Radial Tyre Sales Market Share by Company (2018-2023)
- 3.2 Global Passenger Car Half Steel Radial Tyre Annual Revenue by Company (2018-2023)
 - 3.2.1 Global Passenger Car Half Steel Radial Tyre Revenue by Company (2018-2023)
- 3.2.2 Global Passenger Car Half Steel Radial Tyre Revenue Market Share by Company (2018-2023)
- 3.3 Global Passenger Car Half Steel Radial Tyre Sale Price by Company
- 3.4 Key Manufacturers Passenger Car Half Steel Radial Tyre Producing Area Distribution, Sales Area, Product Type
- 3.4.1 Key Manufacturers Passenger Car Half Steel Radial Tyre Product Location Distribution
- 3.4.2 Players Passenger Car Half Steel Radial Tyre Products Offered
- 3.5 Market Concentration Rate Analysis
 - 3.5.1 Competition Landscape Analysis
 - 3.5.2 Concentration Ratio (CR3, CR5 and CR10) & (2018-2023)
- 3.6 New Products and Potential Entrants
- 3.7 Mergers & Acquisitions, Expansion

4 WORLD HISTORIC REVIEW FOR PASSENGER CAR HALF STEEL RADIAL TYRE BY GEOGRAPHIC REGION

- 4.1 World Historic Passenger Car Half Steel Radial Tyre Market Size by Geographic Region (2018-2023)
- 4.1.1 Global Passenger Car Half Steel Radial Tyre Annual Sales by Geographic Region (2018-2023)
- 4.1.2 Global Passenger Car Half Steel Radial Tyre Annual Revenue by Geographic Region (2018-2023)
- 4.2 World Historic Passenger Car Half Steel Radial Tyre Market Size by Country/Region (2018-2023)



- 4.2.1 Global Passenger Car Half Steel Radial Tyre Annual Sales by Country/Region (2018-2023)
- 4.2.2 Global Passenger Car Half Steel Radial Tyre Annual Revenue by Country/Region (2018-2023)
- 4.3 Americas Passenger Car Half Steel Radial Tyre Sales Growth
- 4.4 APAC Passenger Car Half Steel Radial Tyre Sales Growth
- 4.5 Europe Passenger Car Half Steel Radial Tyre Sales Growth
- 4.6 Middle East & Africa Passenger Car Half Steel Radial Tyre Sales Growth

5 AMERICAS

- 5.1 Americas Passenger Car Half Steel Radial Tyre Sales by Country
 - 5.1.1 Americas Passenger Car Half Steel Radial Tyre Sales by Country (2018-2023)
- 5.1.2 Americas Passenger Car Half Steel Radial Tyre Revenue by Country (2018-2023)
- 5.2 Americas Passenger Car Half Steel Radial Tyre Sales by Type
- 5.3 Americas Passenger Car Half Steel Radial Tyre Sales by Application
- 5.4 United States
- 5.5 Canada
- 5.6 Mexico
- 5.7 Brazil

6 APAC

- 6.1 APAC Passenger Car Half Steel Radial Tyre Sales by Region
 - 6.1.1 APAC Passenger Car Half Steel Radial Tyre Sales by Region (2018-2023)
 - 6.1.2 APAC Passenger Car Half Steel Radial Tyre Revenue by Region (2018-2023)
- 6.2 APAC Passenger Car Half Steel Radial Tyre Sales by Type
- 6.3 APAC Passenger Car Half Steel Radial Tyre Sales by Application
- 6.4 China
- 6.5 Japan
- 6.6 South Korea
- 6.7 Southeast Asia
- 6.8 India
- 6.9 Australia
- 6.10 China Taiwan

7 EUROPE



- 7.1 Europe Passenger Car Half Steel Radial Tyre by Country
 - 7.1.1 Europe Passenger Car Half Steel Radial Tyre Sales by Country (2018-2023)
 - 7.1.2 Europe Passenger Car Half Steel Radial Tyre Revenue by Country (2018-2023)
- 7.2 Europe Passenger Car Half Steel Radial Tyre Sales by Type
- 7.3 Europe Passenger Car Half Steel Radial Tyre Sales by Application
- 7.4 Germany
- 7.5 France
- 7.6 UK
- 7.7 Italy
- 7.8 Russia

8 MIDDLE EAST & AFRICA

- 8.1 Middle East & Africa Passenger Car Half Steel Radial Tyre by Country
- 8.1.1 Middle East & Africa Passenger Car Half Steel Radial Tyre Sales by Country (2018-2023)
- 8.1.2 Middle East & Africa Passenger Car Half Steel Radial Tyre Revenue by Country (2018-2023)
- 8.2 Middle East & Africa Passenger Car Half Steel Radial Tyre Sales by Type
- 8.3 Middle East & Africa Passenger Car Half Steel Radial Tyre Sales by Application
- 8.4 Egypt
- 8.5 South Africa
- 8.6 Israel
- 8.7 Turkey
- 8.8 GCC Countries

9 MARKET DRIVERS, CHALLENGES AND TRENDS

- 9.1 Market Drivers & Growth Opportunities
- 9.2 Market Challenges & Risks
- 9.3 Industry Trends

10 MANUFACTURING COST STRUCTURE ANALYSIS

- 10.1 Raw Material and Suppliers
- 10.2 Manufacturing Cost Structure Analysis of Passenger Car Half Steel Radial Tyre
- 10.3 Manufacturing Process Analysis of Passenger Car Half Steel Radial Tyre
- 10.4 Industry Chain Structure of Passenger Car Half Steel Radial Tyre



11 MARKETING, DISTRIBUTORS AND CUSTOMER

- 11.1 Sales Channel
 - 11.1.1 Direct Channels
 - 11.1.2 Indirect Channels
- 11.2 Passenger Car Half Steel Radial Tyre Distributors
- 11.3 Passenger Car Half Steel Radial Tyre Customer

12 WORLD FORECAST REVIEW FOR PASSENGER CAR HALF STEEL RADIAL TYRE BY GEOGRAPHIC REGION

- 12.1 Global Passenger Car Half Steel Radial Tyre Market Size Forecast by Region
 - 12.1.1 Global Passenger Car Half Steel Radial Tyre Forecast by Region (2024-2029)
- 12.1.2 Global Passenger Car Half Steel Radial Tyre Annual Revenue Forecast by Region (2024-2029)
- 12.2 Americas Forecast by Country
- 12.3 APAC Forecast by Region
- 12.4 Europe Forecast by Country
- 12.5 Middle East & Africa Forecast by Country
- 12.6 Global Passenger Car Half Steel Radial Tyre Forecast by Type
- 12.7 Global Passenger Car Half Steel Radial Tyre Forecast by Application

13 KEY PLAYERS ANALYSIS

- 13.1 Michelin
 - 13.1.1 Michelin Company Information
- 13.1.2 Michelin Passenger Car Half Steel Radial Tyre Product Portfolios and Specifications
- 13.1.3 Michelin Passenger Car Half Steel Radial Tyre Sales, Revenue, Price and Gross Margin (2018-2023)
 - 13.1.4 Michelin Main Business Overview
 - 13.1.5 Michelin Latest Developments
- 13.2 Bridgestone
 - 13.2.1 Bridgestone Company Information
- 13.2.2 Bridgestone Passenger Car Half Steel Radial Tyre Product Portfolios and Specifications
- 13.2.3 Bridgestone Passenger Car Half Steel Radial Tyre Sales, Revenue, Price and Gross Margin (2018-2023)
 - 13.2.4 Bridgestone Main Business Overview



- 13.2.5 Bridgestone Latest Developments
- 13.3 Goodyear
 - 13.3.1 Goodyear Company Information
- 13.3.2 Goodyear Passenger Car Half Steel Radial Tyre Product Portfolios and Specifications
- 13.3.3 Goodyear Passenger Car Half Steel Radial Tyre Sales, Revenue, Price and Gross Margin (2018-2023)
 - 13.3.4 Goodyear Main Business Overview
 - 13.3.5 Goodyear Latest Developments
- 13.4 Continental
 - 13.4.1 Continental Company Information
- 13.4.2 Continental Passenger Car Half Steel Radial Tyre Product Portfolios and Specifications
- 13.4.3 Continental Passenger Car Half Steel Radial Tyre Sales, Revenue, Price and Gross Margin (2018-2023)
 - 13.4.4 Continental Main Business Overview
 - 13.4.5 Continental Latest Developments
- 13.5 Pirelli
 - 13.5.1 Pirelli Company Information
- 13.5.2 Pirelli Passenger Car Half Steel Radial Tyre Product Portfolios and Specifications
- 13.5.3 Pirelli Passenger Car Half Steel Radial Tyre Sales, Revenue, Price and Gross Margin (2018-2023)
 - 13.5.4 Pirelli Main Business Overview
 - 13.5.5 Pirelli Latest Developments
- 13.6 Hankook Tyre
 - 13.6.1 Hankook Tyre Company Information
- 13.6.2 Hankook Tyre Passenger Car Half Steel Radial Tyre Product Portfolios and Specifications
- 13.6.3 Hankook Tyre Passenger Car Half Steel Radial Tyre Sales, Revenue, Price and Gross Margin (2018-2023)
 - 13.6.4 Hankook Tyre Main Business Overview
 - 13.6.5 Hankook Tyre Latest Developments
- 13.7 Zhongce Rubber
 - 13.7.1 Zhongce Rubber Company Information
- 13.7.2 Zhongce Rubber Passenger Car Half Steel Radial Tyre Product Portfolios and Specifications
- 13.7.3 Zhongce Rubber Passenger Car Half Steel Radial Tyre Sales, Revenue, Price and Gross Margin (2018-2023)



- 13.7.4 Zhongce Rubber Main Business Overview
- 13.7.5 Zhongce Rubber Latest Developments
- 13.8 Yokohama
 - 13.8.1 Yokohama Company Information
- 13.8.2 Yokohama Passenger Car Half Steel Radial Tyre Product Portfolios and Specifications
- 13.8.3 Yokohama Passenger Car Half Steel Radial Tyre Sales, Revenue, Price and Gross Margin (2018-2023)
 - 13.8.4 Yokohama Main Business Overview
 - 13.8.5 Yokohama Latest Developments
- 13.9 Maxxis International
 - 13.9.1 Maxxis International Company Information
- 13.9.2 Maxxis International Passenger Car Half Steel Radial Tyre Product Portfolios and Specifications
- 13.9.3 Maxxis International Passenger Car Half Steel Radial Tyre Sales, Revenue, Price and Gross Margin (2018-2023)
 - 13.9.4 Maxxis International Main Business Overview
 - 13.9.5 Maxxis International Latest Developments
- 13.10 Giti Tyre
 - 13.10.1 Giti Tyre Company Information
- 13.10.2 Giti Tyre Passenger Car Half Steel Radial Tyre Product Portfolios and Specifications
- 13.10.3 Giti Tyre Passenger Car Half Steel Radial Tyre Sales, Revenue, Price and Gross Margin (2018-2023)
 - 13.10.4 Giti Tyre Main Business Overview
 - 13.10.5 Giti Tyre Latest Developments
- 13.11 Shandong Linglong Tyre
- 13.11.1 Shandong Linglong Tyre Company Information
- 13.11.2 Shandong Linglong Tyre Passenger Car Half Steel Radial Tyre Product Portfolios and Specifications
 - 13.11.3 Shandong Linglong Tyre Passenger Car Half Steel Radial Tyre Sales,

Revenue, Price and Gross Margin (2018-2023)

- 13.11.4 Shandong Linglong Tyre Main Business Overview
- 13.11.5 Shandong Linglong Tyre Latest Developments
- 13.12 Apollo Tyres
 - 13.12.1 Apollo Tyres Company Information
- 13.12.2 Apollo Tyres Passenger Car Half Steel Radial Tyre Product Portfolios and Specifications
- 13.12.3 Apollo Tyres Passenger Car Half Steel Radial Tyre Sales, Revenue, Price and



- Gross Margin (2018-2023)
 - 13.12.4 Apollo Tyres Main Business Overview
 - 13.12.5 Apollo Tyres Latest Developments
- 13.13 Nexen Tyre
 - 13.13.1 Nexen Tyre Company Information
- 13.13.2 Nexen Tyre Passenger Car Half Steel Radial Tyre Product Portfolios and Specifications
- 13.13.3 Nexen Tyre Passenger Car Half Steel Radial Tyre Sales, Revenue, Price and Gross Margin (2018-2023)
 - 13.13.4 Nexen Tyre Main Business Overview
 - 13.13.5 Nexen Tyre Latest Developments
- 13.14 Nokian Tyres
 - 13.14.1 Nokian Tyres Company Information
- 13.14.2 Nokian Tyres Passenger Car Half Steel Radial Tyre Product Portfolios and Specifications
- 13.14.3 Nokian Tyres Passenger Car Half Steel Radial Tyre Sales, Revenue, Price and Gross Margin (2018-2023)
 - 13.14.4 Nokian Tyres Main Business Overview
 - 13.14.5 Nokian Tyres Latest Developments
- 13.15 Triangle Tyre
 - 13.15.1 Triangle Tyre Company Information
- 13.15.2 Triangle Tyre Passenger Car Half Steel Radial Tyre Product Portfolios and Specifications
- 13.15.3 Triangle Tyre Passenger Car Half Steel Radial Tyre Sales, Revenue, Price and Gross Margin (2018-2023)
 - 13.15.4 Triangle Tyre Main Business Overview
 - 13.15.5 Triangle Tyre Latest Developments
- 13.16 Double Coin Tyre
 - 13.16.1 Double Coin Tyre Company Information
- 13.16.2 Double Coin Tyre Passenger Car Half Steel Radial Tyre Product Portfolios and Specifications
- 13.16.3 Double Coin Tyre Passenger Car Half Steel Radial Tyre Sales, Revenue, Price and Gross Margin (2018-2023)
 - 13.16.4 Double Coin Tyre Main Business Overview
 - 13.16.5 Double Coin Tyre Latest Developments
- 13.17 Kenda Tyres
 - 13.17.1 Kenda Tyres Company Information
- 13.17.2 Kenda Tyres Passenger Car Half Steel Radial Tyre Product Portfolios and Specifications



- 13.17.3 Kenda Tyres Passenger Car Half Steel Radial Tyre Sales, Revenue, Price and Gross Margin (2018-2023)
 - 13.17.4 Kenda Tyres Main Business Overview
 - 13.17.5 Kenda Tyres Latest Developments
- 13.18 Qingdao Double Star Tyre Industrial
 - 13.18.1 Qingdao Double Star Tyre Industrial Company Information
- 13.18.2 Qingdao Double Star Tyre Industrial Passenger Car Half Steel Radial Tyre Product Portfolios and Specifications
- 13.18.3 Qingdao Double Star Tyre Industrial Passenger Car Half Steel Radial Tyre Sales, Revenue, Price and Gross Margin (2018-2023)
 - 13.18.4 Qingdao Double Star Tyre Industrial Main Business Overview
 - 13.18.5 Qingdao Double Star Tyre Industrial Latest Developments
- 13.19 Gui Zhou Tyre
 - 13.19.1 Gui Zhou Tyre Company Information
- 13.19.2 Gui Zhou Tyre Passenger Car Half Steel Radial Tyre Product Portfolios and Specifications
- 13.19.3 Gui Zhou Tyre Passenger Car Half Steel Radial Tyre Sales, Revenue, Price and Gross Margin (2018-2023)
 - 13.19.4 Gui Zhou Tyre Main Business Overview
 - 13.19.5 Gui Zhou Tyre Latest Developments
- 13.20 Sailun
 - 13.20.1 Sailun Company Information
- 13.20.2 Sailun Passenger Car Half Steel Radial Tyre Product Portfolios and Specifications
- 13.20.3 Sailun Passenger Car Half Steel Radial Tyre Sales, Revenue, Price and Gross Margin (2018-2023)
 - 13.20.4 Sailun Main Business Overview
 - 13.20.5 Sailun Latest Developments
- 13.21 Qingdao Sentury Tyre
 - 13.21.1 Qingdao Sentury Tyre Company Information
- 13.21.2 Qingdao Sentury Tyre Passenger Car Half Steel Radial Tyre Product
- Portfolios and Specifications
- 13.21.3 Qingdao Sentury Tyre Passenger Car Half Steel Radial Tyre Sales, Revenue, Price and Gross Margin (2018-2023)
 - 13.21.4 Qingdao Sentury Tyre Main Business Overview
 - 13.21.5 Qingdao Sentury Tyre Latest Developments

14 RESEARCH FINDINGS AND CONCLUSION



List Of Tables

LIST OF TABLES

- Table 1. Passenger Car Half Steel Radial Tyre Annual Sales CAGR by Geographic Region (2018, 2022 & 2029) & (\$ millions)
- Table 2. Passenger Car Half Steel Radial Tyre Annual Sales CAGR by Country/Region (2018, 2022 & 2029) & (\$ millions)
- Table 3. Major Players of Replacement Tyre
- Table 4. Major Players of Original Equipment Manufacturer Tyre
- Table 5. Global Passenger Car Half Steel Radial Tyre Sales by Type (2018-2023) & (K Units)
- Table 6. Global Passenger Car Half Steel Radial Tyre Sales Market Share by Type (2018-2023)
- Table 7. Global Passenger Car Half Steel Radial Tyre Revenue by Type (2018-2023) & (\$ million)
- Table 8. Global Passenger Car Half Steel Radial Tyre Revenue Market Share by Type (2018-2023)
- Table 9. Global Passenger Car Half Steel Radial Tyre Sale Price by Type (2018-2023) & (US\$/Unit)
- Table 10. Global Passenger Car Half Steel Radial Tyre Sales by Application (2018-2023) & (K Units)
- Table 11. Global Passenger Car Half Steel Radial Tyre Sales Market Share by Application (2018-2023)
- Table 12. Global Passenger Car Half Steel Radial Tyre Revenue by Application (2018-2023)
- Table 13. Global Passenger Car Half Steel Radial Tyre Revenue Market Share by Application (2018-2023)
- Table 14. Global Passenger Car Half Steel Radial Tyre Sale Price by Application (2018-2023) & (US\$/Unit)
- Table 15. Global Passenger Car Half Steel Radial Tyre Sales by Company (2018-2023) & (K Units)
- Table 16. Global Passenger Car Half Steel Radial Tyre Sales Market Share by Company (2018-2023)
- Table 17. Global Passenger Car Half Steel Radial Tyre Revenue by Company (2018-2023) (\$ Millions)
- Table 18. Global Passenger Car Half Steel Radial Tyre Revenue Market Share by Company (2018-2023)
- Table 19. Global Passenger Car Half Steel Radial Tyre Sale Price by Company



(2018-2023) & (US\$/Unit)

Table 20. Key Manufacturers Passenger Car Half Steel Radial Tyre Producing Area Distribution and Sales Area

Table 21. Players Passenger Car Half Steel Radial Tyre Products Offered

Table 22. Passenger Car Half Steel Radial Tyre Concentration Ratio (CR3, CR5 and CR10) & (2018-2023)

Table 23. New Products and Potential Entrants

Table 24. Mergers & Acquisitions, Expansion

Table 25. Global Passenger Car Half Steel Radial Tyre Sales by Geographic Region (2018-2023) & (K Units)

Table 26. Global Passenger Car Half Steel Radial Tyre Sales Market Share Geographic Region (2018-2023)

Table 27. Global Passenger Car Half Steel Radial Tyre Revenue by Geographic Region (2018-2023) & (\$ millions)

Table 28. Global Passenger Car Half Steel Radial Tyre Revenue Market Share by Geographic Region (2018-2023)

Table 29. Global Passenger Car Half Steel Radial Tyre Sales by Country/Region (2018-2023) & (K Units)

Table 30. Global Passenger Car Half Steel Radial Tyre Sales Market Share by Country/Region (2018-2023)

Table 31. Global Passenger Car Half Steel Radial Tyre Revenue by Country/Region (2018-2023) & (\$ millions)

Table 32. Global Passenger Car Half Steel Radial Tyre Revenue Market Share by Country/Region (2018-2023)

Table 33. Americas Passenger Car Half Steel Radial Tyre Sales by Country (2018-2023) & (K Units)

Table 34. Americas Passenger Car Half Steel Radial Tyre Sales Market Share by Country (2018-2023)

Table 35. Americas Passenger Car Half Steel Radial Tyre Revenue by Country (2018-2023) & (\$ Millions)

Table 36. Americas Passenger Car Half Steel Radial Tyre Revenue Market Share by Country (2018-2023)

Table 37. Americas Passenger Car Half Steel Radial Tyre Sales by Type (2018-2023) & (K Units)

Table 38. Americas Passenger Car Half Steel Radial Tyre Sales by Application (2018-2023) & (K Units)

Table 39. APAC Passenger Car Half Steel Radial Tyre Sales by Region (2018-2023) & (K Units)

Table 40. APAC Passenger Car Half Steel Radial Tyre Sales Market Share by Region



(2018-2023)

Table 41. APAC Passenger Car Half Steel Radial Tyre Revenue by Region (2018-2023) & (\$ Millions)

Table 42. APAC Passenger Car Half Steel Radial Tyre Revenue Market Share by Region (2018-2023)

Table 43. APAC Passenger Car Half Steel Radial Tyre Sales by Type (2018-2023) & (K Units)

Table 44. APAC Passenger Car Half Steel Radial Tyre Sales by Application (2018-2023) & (K Units)

Table 45. Europe Passenger Car Half Steel Radial Tyre Sales by Country (2018-2023) & (K Units)

Table 46. Europe Passenger Car Half Steel Radial Tyre Sales Market Share by Country (2018-2023)

Table 47. Europe Passenger Car Half Steel Radial Tyre Revenue by Country (2018-2023) & (\$ Millions)

Table 48. Europe Passenger Car Half Steel Radial Tyre Revenue Market Share by Country (2018-2023)

Table 49. Europe Passenger Car Half Steel Radial Tyre Sales by Type (2018-2023) & (K Units)

Table 50. Europe Passenger Car Half Steel Radial Tyre Sales by Application (2018-2023) & (K Units)

Table 51. Middle East & Africa Passenger Car Half Steel Radial Tyre Sales by Country (2018-2023) & (K Units)

Table 52. Middle East & Africa Passenger Car Half Steel Radial Tyre Sales Market Share by Country (2018-2023)

Table 53. Middle East & Africa Passenger Car Half Steel Radial Tyre Revenue by Country (2018-2023) & (\$ Millions)

Table 54. Middle East & Africa Passenger Car Half Steel Radial Tyre Revenue Market Share by Country (2018-2023)

Table 55. Middle East & Africa Passenger Car Half Steel Radial Tyre Sales by Type (2018-2023) & (K Units)

Table 56. Middle East & Africa Passenger Car Half Steel Radial Tyre Sales by Application (2018-2023) & (K Units)

Table 57. Key Market Drivers & Growth Opportunities of Passenger Car Half Steel Radial Tyre

Table 58. Key Market Challenges & Risks of Passenger Car Half Steel Radial Tyre

Table 59. Key Industry Trends of Passenger Car Half Steel Radial Tyre

Table 60. Passenger Car Half Steel Radial Tyre Raw Material

Table 61. Key Suppliers of Raw Materials



- Table 62. Passenger Car Half Steel Radial Tyre Distributors List
- Table 63. Passenger Car Half Steel Radial Tyre Customer List
- Table 64. Global Passenger Car Half Steel Radial Tyre Sales Forecast by Region (2024-2029) & (K Units)
- Table 65. Global Passenger Car Half Steel Radial Tyre Revenue Forecast by Region (2024-2029) & (\$ millions)
- Table 66. Americas Passenger Car Half Steel Radial Tyre Sales Forecast by Country (2024-2029) & (K Units)
- Table 67. Americas Passenger Car Half Steel Radial Tyre Revenue Forecast by Country (2024-2029) & (\$ millions)
- Table 68. APAC Passenger Car Half Steel Radial Tyre Sales Forecast by Region (2024-2029) & (K Units)
- Table 69. APAC Passenger Car Half Steel Radial Tyre Revenue Forecast by Region (2024-2029) & (\$ millions)
- Table 70. Europe Passenger Car Half Steel Radial Tyre Sales Forecast by Country (2024-2029) & (K Units)
- Table 71. Europe Passenger Car Half Steel Radial Tyre Revenue Forecast by Country (2024-2029) & (\$ millions)
- Table 72. Middle East & Africa Passenger Car Half Steel Radial Tyre Sales Forecast by Country (2024-2029) & (K Units)
- Table 73. Middle East & Africa Passenger Car Half Steel Radial Tyre Revenue Forecast by Country (2024-2029) & (\$ millions)
- Table 74. Global Passenger Car Half Steel Radial Tyre Sales Forecast by Type (2024-2029) & (K Units)
- Table 75. Global Passenger Car Half Steel Radial Tyre Revenue Forecast by Type (2024-2029) & (\$ Millions)
- Table 76. Global Passenger Car Half Steel Radial Tyre Sales Forecast by Application (2024-2029) & (K Units)
- Table 77. Global Passenger Car Half Steel Radial Tyre Revenue Forecast by Application (2024-2029) & (\$ Millions)
- Table 78. Michelin Basic Information, Passenger Car Half Steel Radial Tyre Manufacturing Base, Sales Area and Its Competitors
- Table 79. Michelin Passenger Car Half Steel Radial Tyre Product Portfolios and Specifications
- Table 80. Michelin Passenger Car Half Steel Radial Tyre Sales (K Units), Revenue (\$ Million), Price (US\$/Unit) and Gross Margin (2018-2023)
- Table 81. Michelin Main Business
- Table 82. Michelin Latest Developments
- Table 83. Bridgestone Basic Information, Passenger Car Half Steel Radial Tyre



Manufacturing Base, Sales Area and Its Competitors

Table 84. Bridgestone Passenger Car Half Steel Radial Tyre Product Portfolios and Specifications

Table 85. Bridgestone Passenger Car Half Steel Radial Tyre Sales (K Units), Revenue (\$ Million), Price (US\$/Unit) and Gross Margin (2018-2023)

Table 86. Bridgestone Main Business

Table 87. Bridgestone Latest Developments

Table 88. Goodyear Basic Information, Passenger Car Half Steel Radial Tyre

Manufacturing Base, Sales Area and Its Competitors

Table 89. Goodyear Passenger Car Half Steel Radial Tyre Product Portfolios and Specifications

Table 90. Goodyear Passenger Car Half Steel Radial Tyre Sales (K Units), Revenue (\$ Million), Price (US\$/Unit) and Gross Margin (2018-2023)

Table 91. Goodyear Main Business

Table 92. Goodyear Latest Developments

Table 93. Continental Basic Information, Passenger Car Half Steel Radial Tyre

Manufacturing Base, Sales Area and Its Competitors

Table 94. Continental Passenger Car Half Steel Radial Tyre Product Portfolios and Specifications

Table 95. Continental Passenger Car Half Steel Radial Tyre Sales (K Units), Revenue (\$ Million), Price (US\$/Unit) and Gross Margin (2018-2023)

Table 96. Continental Main Business

Table 97. Continental Latest Developments

Table 98. Pirelli Basic Information, Passenger Car Half Steel Radial Tyre Manufacturing Base, Sales Area and Its Competitors

Table 99. Pirelli Passenger Car Half Steel Radial Tyre Product Portfolios and Specifications

Table 100. Pirelli Passenger Car Half Steel Radial Tyre Sales (K Units), Revenue (\$ Million), Price (US\$/Unit) and Gross Margin (2018-2023)

Table 101. Pirelli Main Business

Table 102. Pirelli Latest Developments

Table 103. Hankook Tyre Basic Information, Passenger Car Half Steel Radial Tyre Manufacturing Base, Sales Area and Its Competitors

Table 104. Hankook Tyre Passenger Car Half Steel Radial Tyre Product Portfolios and Specifications

Table 105. Hankook Tyre Passenger Car Half Steel Radial Tyre Sales (K Units),

Revenue (\$ Million), Price (US\$/Unit) and Gross Margin (2018-2023)

Table 106. Hankook Tyre Main Business

Table 107. Hankook Tyre Latest Developments



Table 108. Zhongce Rubber Basic Information, Passenger Car Half Steel Radial Tyre Manufacturing Base, Sales Area and Its Competitors

Table 109. Zhongce Rubber Passenger Car Half Steel Radial Tyre Product Portfolios and Specifications

Table 110. Zhongce Rubber Passenger Car Half Steel Radial Tyre Sales (K Units),

Revenue (\$ Million), Price (US\$/Unit) and Gross Margin (2018-2023)

Table 111. Zhongce Rubber Main Business

Table 112. Zhongce Rubber Latest Developments

Table 113. Yokohama Basic Information, Passenger Car Half Steel Radial Tyre

Manufacturing Base, Sales Area and Its Competitors

Table 114. Yokohama Passenger Car Half Steel Radial Tyre Product Portfolios and Specifications

Table 115. Yokohama Passenger Car Half Steel Radial Tyre Sales (K Units), Revenue (\$ Million), Price (US\$/Unit) and Gross Margin (2018-2023)

Table 116. Yokohama Main Business

Table 117. Yokohama Latest Developments

Table 118. Maxxis International Basic Information, Passenger Car Half Steel Radial Tyre Manufacturing Base, Sales Area and Its Competitors

Table 119. Maxxis International Passenger Car Half Steel Radial Tyre Product Portfolios and Specifications

Table 120. Maxxis International Passenger Car Half Steel Radial Tyre Sales (K Units), Revenue (\$ Million), Price (US\$/Unit) and Gross Margin (2018-2023)

Table 121. Maxxis International Main Business

Table 122. Maxxis International Latest Developments

Table 123. Giti Tyre Basic Information, Passenger Car Half Steel Radial Tyre

Manufacturing Base, Sales Area and Its Competitors

Table 124. Giti Tyre Passenger Car Half Steel Radial Tyre Product Portfolios and Specifications

Table 125. Giti Tyre Passenger Car Half Steel Radial Tyre Sales (K Units), Revenue (\$ Million), Price (US\$/Unit) and Gross Margin (2018-2023)

Table 126. Giti Tyre Main Business

Table 127. Giti Tyre Latest Developments

Table 128. Shandong Linglong Tyre Basic Information, Passenger Car Half Steel Radial Tyre Manufacturing Base, Sales Area and Its Competitors

Table 129. Shandong Linglong Tyre Passenger Car Half Steel Radial Tyre Product Portfolios and Specifications

Table 130. Shandong Linglong Tyre Passenger Car Half Steel Radial Tyre Sales (K Units), Revenue (\$ Million), Price (US\$/Unit) and Gross Margin (2018-2023)

Table 131. Shandong Linglong Tyre Main Business



Table 132. Shandong Linglong Tyre Latest Developments

Table 133. Apollo Tyres Basic Information, Passenger Car Half Steel Radial Tyre Manufacturing Base, Sales Area and Its Competitors

Table 134. Apollo Tyres Passenger Car Half Steel Radial Tyre Product Portfolios and Specifications

Table 135. Apollo Tyres Passenger Car Half Steel Radial Tyre Sales (K Units),

Revenue (\$ Million), Price (US\$/Unit) and Gross Margin (2018-2023)

Table 136. Apollo Tyres Main Business

Table 137. Apollo Tyres Latest Developments

Table 138. Nexen Tyre Basic Information, Passenger Car Half Steel Radial Tyre Manufacturing Base, Sales Area and Its Competitors

Table 139. Nexen Tyre Passenger Car Half Steel Radial Tyre Product Portfolios and Specifications

Table 140. Nexen Tyre Passenger Car Half Steel Radial Tyre Sales (K Units), Revenue (\$ Million), Price (US\$/Unit) and Gross Margin (2018-2023)

Table 141. Nexen Tyre Main Business

Table 142. Nexen Tyre Latest Developments

Table 143. Nokian Tyres Basic Information, Passenger Car Half Steel Radial Tyre Manufacturing Base, Sales Area and Its Competitors

Table 144. Nokian Tyres Passenger Car Half Steel Radial Tyre Product Portfolios and Specifications

Table 145. Nokian Tyres Passenger Car Half Steel Radial Tyre Sales (K Units),

Revenue (\$ Million), Price (US\$/Unit) and Gross Margin (2018-2023)

Table 146. Nokian Tyres Main Business

Table 147. Nokian Tyres Latest Developments

Table 148. Triangle Tyre Basic Information, Passenger Car Half Steel Radial Tyre Manufacturing Base, Sales Area and Its Competitors

Table 149. Triangle Tyre Passenger Car Half Steel Radial Tyre Product Portfolios and Specifications

Table 150. Triangle Tyre Passenger Car Half Steel Radial Tyre Sales (K Units),

Revenue (\$ Million), Price (US\$/Unit) and Gross Margin (2018-2023)

Table 151. Triangle Tyre Main Business

Table 152. Triangle Tyre Latest Developments

Table 153. Double Coin Tyre Basic Information, Passenger Car Half Steel Radial Tyre Manufacturing Base, Sales Area and Its Competitors

Table 154. Double Coin Tyre Passenger Car Half Steel Radial Tyre Product Portfolios and Specifications

Table 155. Double Coin Tyre Passenger Car Half Steel Radial Tyre Sales (K Units), Revenue (\$ Million), Price (US\$/Unit) and Gross Margin (2018-2023)



Table 156. Double Coin Tyre Main Business

Table 157. Double Coin Tyre Latest Developments

Table 158. Kenda Tyres Basic Information, Passenger Car Half Steel Radial Tyre

Manufacturing Base, Sales Area and Its Competitors

Table 159. Kenda Tyres Passenger Car Half Steel Radial Tyre Product Portfolios and Specifications

Table 160. Kenda Tyres Passenger Car Half Steel Radial Tyre Sales (K Units),

Revenue (\$ Million), Price (US\$/Unit) and Gross Margin (2018-2023)

Table 161. Kenda Tyres Main Business

Table 162. Kenda Tyres Latest Developments

Table 163. Qingdao Double Star Tyre Industrial Basic Information, Passenger Car Half

Steel Radial Tyre Manufacturing Base, Sales Area and Its Competitors

Table 164. Qingdao Double Star Tyre Industrial Passenger Car Half Steel Radial Tyre Product Portfolios and Specifications

Table 165. Qingdao Double Star Tyre Industrial Passenger Car Half Steel Radial Tyre

Sales (K Units), Revenue (\$ Million), Price (US\$/Unit) and Gross Margin (2018-2023)

Table 166. Qingdao Double Star Tyre Industrial Main Business

Table 167. Qingdao Double Star Tyre Industrial Latest Developments

Table 168. Gui Zhou Tyre Basic Information, Passenger Car Half Steel Radial Tyre

Manufacturing Base, Sales Area and Its Competitors

Table 169. Gui Zhou Tyre Passenger Car Half Steel Radial Tyre Product Portfolios and Specifications

Table 170. Gui Zhou Tyre Passenger Car Half Steel Radial Tyre Sales (K Units),

Revenue (\$ Million), Price (US\$/Unit) and Gross Margin (2018-2023)

Table 171. Gui Zhou Tyre Main Business

Table 172. Gui Zhou Tyre Latest Developments

Table 173. Sailun Basic Information, Passenger Car Half Steel Radial Tyre

Manufacturing Base, Sales Area and Its Competitors

Table 174. Sailun Passenger Car Half Steel Radial Tyre Product Portfolios and Specifications

Table 175. Sailun Passenger Car Half Steel Radial Tyre Sales (K Units), Revenue (\$

Million), Price (US\$/Unit) and Gross Margin (2018-2023)

Table 176. Sailun Main Business

Table 177. Sailun Latest Developments

Table 178. Qingdao Sentury Tyre Basic Information, Passenger Car Half Steel Radial

Tyre Manufacturing Base, Sales Area and Its Competitors

Table 179. Qingdao Sentury Tyre Passenger Car Half Steel Radial Tyre Product

Portfolios and Specifications

Table 180. Qingdao Sentury Tyre Passenger Car Half Steel Radial Tyre Sales (K Units),



Revenue (\$ Million), Price (US\$/Unit) and Gross Margin (2018-2023)

Table 181. Qingdao Sentury Tyre Main Business

Table 182. Qingdao Sentury Tyre Latest Developments



List Of Figures

LIST OF FIGURES

- Figure 1. Picture of Passenger Car Half Steel Radial Tyre
- Figure 2. Passenger Car Half Steel Radial Tyre Report Years Considered
- Figure 3. Research Objectives
- Figure 4. Research Methodology
- Figure 5. Research Process and Data Source
- Figure 6. Global Passenger Car Half Steel Radial Tyre Sales Growth Rate 2018-2029 (K Units)
- Figure 7. Global Passenger Car Half Steel Radial Tyre Revenue Growth Rate 2018-2029 (\$ Millions)
- Figure 8. Passenger Car Half Steel Radial Tyre Sales by Region (2018, 2022 & 2029) & (\$ Millions)
- Figure 9. Product Picture of Replacement Tyre
- Figure 10. Product Picture of Original Equipment Manufacturer Tyre
- Figure 11. Global Passenger Car Half Steel Radial Tyre Sales Market Share by Type in 2022
- Figure 12. Global Passenger Car Half Steel Radial Tyre Revenue Market Share by Type (2018-2023)
- Figure 13. Passenger Car Half Steel Radial Tyre Consumed in Basic Passenger Vehicle
- Figure 14. Global Passenger Car Half Steel Radial Tyre Market: Basic Passenger Vehicle (2018-2023) & (K Units)
- Figure 15. Passenger Car Half Steel Radial Tyre Consumed in Multi-Purpose Vehicle
- Figure 16. Global Passenger Car Half Steel Radial Tyre Market: Multi-Purpose Vehicle (2018-2023) & (K Units)
- Figure 17. Passenger Car Half Steel Radial Tyre Consumed in Sports Utility Vehicle
- Figure 18. Global Passenger Car Half Steel Radial Tyre Market: Sports Utility Vehicle (2018-2023) & (K Units)
- Figure 19. Passenger Car Half Steel Radial Tyre Consumed in Others
- Figure 20. Global Passenger Car Half Steel Radial Tyre Market: Others (2018-2023) & (K Units)
- Figure 21. Global Passenger Car Half Steel Radial Tyre Sales Market Share by Application (2022)
- Figure 22. Global Passenger Car Half Steel Radial Tyre Revenue Market Share by Application in 2022
- Figure 23. Passenger Car Half Steel Radial Tyre Sales Market by Company in 2022 (K Units)



- Figure 24. Global Passenger Car Half Steel Radial Tyre Sales Market Share by Company in 2022
- Figure 25. Passenger Car Half Steel Radial Tyre Revenue Market by Company in 2022 (\$ Million)
- Figure 26. Global Passenger Car Half Steel Radial Tyre Revenue Market Share by Company in 2022
- Figure 27. Global Passenger Car Half Steel Radial Tyre Sales Market Share by Geographic Region (2018-2023)
- Figure 28. Global Passenger Car Half Steel Radial Tyre Revenue Market Share by Geographic Region in 2022
- Figure 29. Americas Passenger Car Half Steel Radial Tyre Sales 2018-2023 (K Units)
- Figure 30. Americas Passenger Car Half Steel Radial Tyre Revenue 2018-2023 (\$ Millions)
- Figure 31. APAC Passenger Car Half Steel Radial Tyre Sales 2018-2023 (K Units)
- Figure 32. APAC Passenger Car Half Steel Radial Tyre Revenue 2018-2023 (\$ Millions)
- Figure 33. Europe Passenger Car Half Steel Radial Tyre Sales 2018-2023 (K Units)
- Figure 34. Europe Passenger Car Half Steel Radial Tyre Revenue 2018-2023 (\$ Millions)
- Figure 35. Middle East & Africa Passenger Car Half Steel Radial Tyre Sales 2018-2023 (K Units)
- Figure 36. Middle East & Africa Passenger Car Half Steel Radial Tyre Revenue 2018-2023 (\$ Millions)
- Figure 37. Americas Passenger Car Half Steel Radial Tyre Sales Market Share by Country in 2022
- Figure 38. Americas Passenger Car Half Steel Radial Tyre Revenue Market Share by Country in 2022
- Figure 39. Americas Passenger Car Half Steel Radial Tyre Sales Market Share by Type (2018-2023)
- Figure 40. Americas Passenger Car Half Steel Radial Tyre Sales Market Share by Application (2018-2023)
- Figure 41. United States Passenger Car Half Steel Radial Tyre Revenue Growth 2018-2023 (\$ Millions)
- Figure 42. Canada Passenger Car Half Steel Radial Tyre Revenue Growth 2018-2023 (\$ Millions)
- Figure 43. Mexico Passenger Car Half Steel Radial Tyre Revenue Growth 2018-2023 (\$ Millions)
- Figure 44. Brazil Passenger Car Half Steel Radial Tyre Revenue Growth 2018-2023 (\$ Millions)
- Figure 45. APAC Passenger Car Half Steel Radial Tyre Sales Market Share by Region



in 2022

Figure 46. APAC Passenger Car Half Steel Radial Tyre Revenue Market Share by Regions in 2022

Figure 47. APAC Passenger Car Half Steel Radial Tyre Sales Market Share by Type (2018-2023)

Figure 48. APAC Passenger Car Half Steel Radial Tyre Sales Market Share by Application (2018-2023)

Figure 49. China Passenger Car Half Steel Radial Tyre Revenue Growth 2018-2023 (\$ Millions)

Figure 50. Japan Passenger Car Half Steel Radial Tyre Revenue Growth 2018-2023 (\$ Millions)

Figure 51. South Korea Passenger Car Half Steel Radial Tyre Revenue Growth 2018-2023 (\$ Millions)

Figure 52. Southeast Asia Passenger Car Half Steel Radial Tyre Revenue Growth 2018-2023 (\$ Millions)

Figure 53. India Passenger Car Half Steel Radial Tyre Revenue Growth 2018-2023 (\$ Millions)

Figure 54. Australia Passenger Car Half Steel Radial Tyre Revenue Growth 2018-2023 (\$ Millions)

Figure 55. China Taiwan Passenger Car Half Steel Radial Tyre Revenue Growth 2018-2023 (\$ Millions)

Figure 56. Europe Passenger Car Half Steel Radial Tyre Sales Market Share by Country in 2022

Figure 57. Europe Passenger Car Half Steel Radial Tyre Revenue Market Share by Country in 2022

Figure 58. Europe Passenger Car Half Steel Radial Tyre Sales Market Share by Type (2018-2023)

Figure 59. Europe Passenger Car Half Steel Radial Tyre Sales Market Share by Application (2018-2023)

Figure 60. Germany Passenger Car Half Steel Radial Tyre Revenue Growth 2018-2023 (\$ Millions)

Figure 61. France Passenger Car Half Steel Radial Tyre Revenue Growth 2018-2023 (\$ Millions)

Figure 62. UK Passenger Car Half Steel Radial Tyre Revenue Growth 2018-2023 (\$ Millions)

Figure 63. Italy Passenger Car Half Steel Radial Tyre Revenue Growth 2018-2023 (\$ Millions)

Figure 64. Russia Passenger Car Half Steel Radial Tyre Revenue Growth 2018-2023 (\$ Millions)



Figure 65. Middle East & Africa Passenger Car Half Steel Radial Tyre Sales Market Share by Country in 2022

Figure 66. Middle East & Africa Passenger Car Half Steel Radial Tyre Revenue Market Share by Country in 2022

Figure 67. Middle East & Africa Passenger Car Half Steel Radial Tyre Sales Market Share by Type (2018-2023)

Figure 68. Middle East & Africa Passenger Car Half Steel Radial Tyre Sales Market Share by Application (2018-2023)

Figure 69. Egypt Passenger Car Half Steel Radial Tyre Revenue Growth 2018-2023 (\$ Millions)

Figure 70. South Africa Passenger Car Half Steel Radial Tyre Revenue Growth 2018-2023 (\$ Millions)

Figure 71. Israel Passenger Car Half Steel Radial Tyre Revenue Growth 2018-2023 (\$ Millions)

Figure 72. Turkey Passenger Car Half Steel Radial Tyre Revenue Growth 2018-2023 (\$ Millions)

Figure 73. GCC Country Passenger Car Half Steel Radial Tyre Revenue Growth 2018-2023 (\$ Millions)

Figure 74. Manufacturing Cost Structure Analysis of Passenger Car Half Steel Radial Tyre in 2022

Figure 75. Manufacturing Process Analysis of Passenger Car Half Steel Radial Tyre

Figure 76. Industry Chain Structure of Passenger Car Half Steel Radial Tyre

Figure 77. Channels of Distribution

Figure 78. Global Passenger Car Half Steel Radial Tyre Sales Market Forecast by Region (2024-2029)

Figure 79. Global Passenger Car Half Steel Radial Tyre Revenue Market Share Forecast by Region (2024-2029)

Figure 80. Global Passenger Car Half Steel Radial Tyre Sales Market Share Forecast by Type (2024-2029)

Figure 81. Global Passenger Car Half Steel Radial Tyre Revenue Market Share Forecast by Type (2024-2029)

Figure 82. Global Passenger Car Half Steel Radial Tyre Sales Market Share Forecast by Application (2024-2029)

Figure 83. Global Passenger Car Half Steel Radial Tyre Revenue Market Share Forecast by Application (2024-2029)



I would like to order

Product name: Global Passenger Car Half Steel Radial Tyre Market Growth 2023-2029

Product link: https://marketpublishers.com/r/G4670BF5B6BCEN.html

Price: US\$ 3,660.00 (Single User License / Electronic Delivery)

If you want to order Corporate License or Hard Copy, please, contact our Customer

Service:

info@marketpublishers.com

Payment

To pay by Credit Card (Visa, MasterCard, American Express, PayPal), please, click button on product page https://marketpublishers.com/r/G4670BF5B6BCEN.html

To pay by Wire Transfer, please, fill in your contact details in the form below:

First name:	
Last name:	
Email:	
Company:	
Address:	
City:	
Zip code:	
Country:	
Tel:	
Fax:	
Your message:	
	**All fields are required
	Custumer signature

Please, note that by ordering from marketpublishers.com you are agreeing to our Terms & Conditions at https://marketpublishers.com/docs/terms.html

To place an order via fax simply print this form, fill in the information below and fax the completed form to +44 20 7900 3970