

# **Global Paint Sprayers Market Growth 2019-2024**

https://marketpublishers.com/r/GCD409F69C4EN.html

Date: April 2019

Pages: 182

Price: US\$ 3,660.00 (Single User License)

ID: GCD409F69C4EN

## **Abstracts**

The report requires updating with new data and is sent in 48 hours after order is placed.

This report focus on Paint Sprayers market. The Paint Sprayer is a system that, when equipped, automatically applies paints to objects when placing them.

An airless sprayer rearranges painting in some ways. It speeds the process and is cost effective. Furthermore it gives a glass-smooth complete on woodwork or doors, the airless sprayer can lay the paint on impeccably.

According to this study, over the next five years the Paint Sprayers market will register a xx% CAGR in terms of revenue, the global market size will reach US\$ xx million by 2024, from US\$ xx million in 2019. In particular, this report presents the global market share (sales and revenue) of key companies in Paint Sprayers business, shared in Chapter 3.

This report presents a comprehensive overview, market shares, and growth opportunities of Paint Sprayers market by product type, application, key manufacturers and key regions and countries.

This study considers the Paint Sprayers value and volume generated from the sales of the following segments:

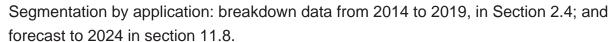
Segmentation by product type: breakdown data from 2014 to 2019, in Section 2.3; and forecast to 2024 in section 11.7.

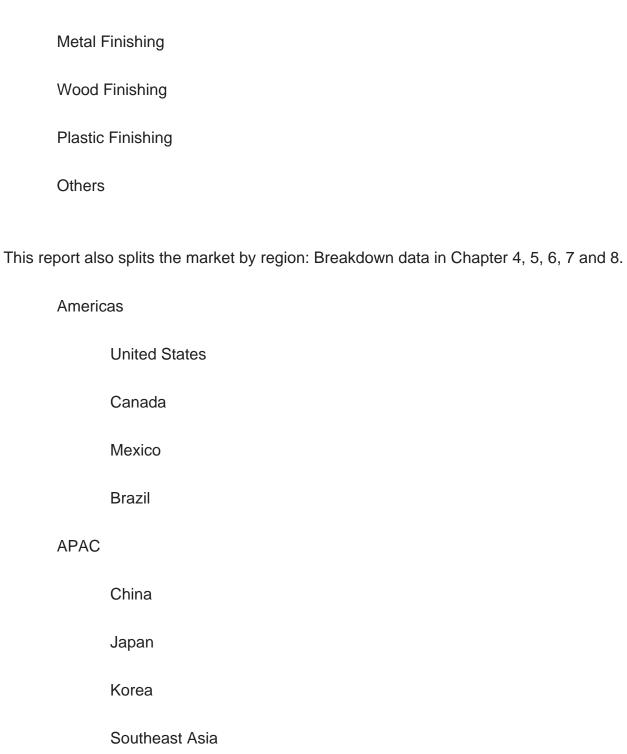
Airless Paint Sprayer

**HVLP Paint Sprayer** 



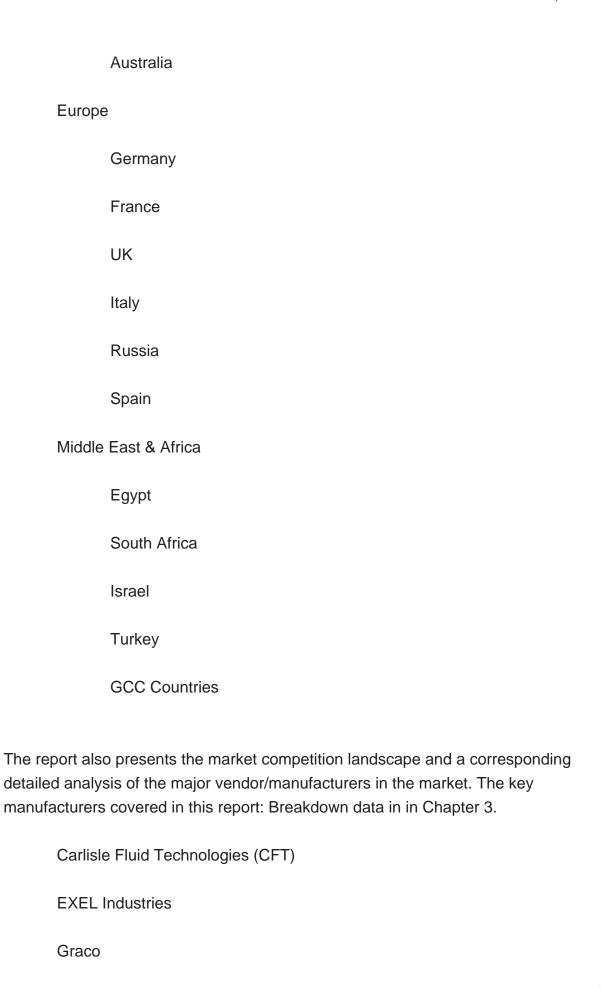
#### Others





India







J. Wagner
SATA
Nordson
3M
Asahi Sunac
Lis Industrial
Rongpeng
Walther Pilot
Zhejiang Refine Wufu Air Tools
NingBo Navite
Auarita
Prowin Tools
Fuji Spray
BLACK& DECKER
Wilhelm Wagner
RIGO
Shanghai Telansen
HomeRight

In addition, this report discusses the key drivers influencing market growth, opportunities, the challenges and the risks faced by key manufacturers and the market



as a whole. It also analyzes key emerging trends and their impact on present and future development.

## Research objectives

To study and analyze the global Paint Sprayers consumption (value & volume) by key regions/countries, product type and application, history data from 2014 to 2018, and forecast to 2024.

To understand the structure of Paint Sprayers market by identifying its various subsegments.

Focuses on the key global Paint Sprayers manufacturers, to define, describe and analyze the sales volume, value, market share, market competition landscape, SWOT analysis and development plans in next few years.

To analyze the Paint Sprayers with respect to individual growth trends, future prospects, and their contribution to the total market.

To share detailed information about the key factors influencing the growth of the market (growth potential, opportunities, drivers, industry-specific challenges and risks).

To project the consumption of Paint Sprayers submarkets, with respect to key regions (along with their respective key countries).

To analyze competitive developments such as expansions, agreements, new product launches, and acquisitions in the market.

To strategically profile the key players and comprehensively analyze their growth strategies.



## **Contents**

#### 2019-2024 GLOBAL PAINT SPRAYERS CONSUMPTION MARKET REPORT

#### 1 SCOPE OF THE REPORT

- 1.1 Market Introduction
- 1.2 Research Objectives
- 1.3 Years Considered
- 1.4 Market Research Methodology
- 1.5 Economic Indicators
- 1.6 Currency Considered

#### **2 EXECUTIVE SUMMARY**

- 2.1 World Market Overview
  - 2.1.1 Global Paint Sprayers Consumption 2014-2024
  - 2.1.2 Paint Sprayers Consumption CAGR by Region
- 2.2 Paint Sprayers Segment by Type
  - 2.2.1 Airless Paint Sprayer
  - 2.2.2 HVLP Paint Sprayer
  - 2.2.3 Others
- 2.3 Paint Sprayers Consumption by Type
  - 2.3.1 Global Paint Sprayers Consumption Market Share by Type (2014-2019)
  - 2.3.2 Global Paint Sprayers Revenue and Market Share by Type (2014-2019)
  - 2.3.3 Global Paint Sprayers Sale Price by Type (2014-2019)
- 2.4 Paint Sprayers Segment by Application
  - 2.4.1 Metal Finishing
  - 2.4.2 Wood Finishing
  - 2.4.3 Plastic Finishing
  - 2.4.4 Others
- 2.5 Paint Sprayers Consumption by Application
  - 2.5.1 Global Paint Sprayers Consumption Market Share by Application (2014-2019)
  - 2.5.2 Global Paint Sprayers Value and Market Share by Application (2014-2019)
  - 2.5.3 Global Paint Sprayers Sale Price by Application (2014-2019)

#### **3 GLOBAL PAINT SPRAYERS BY PLAYERS**

3.1 Global Paint Sprayers Sales Market Share by Players



- 3.1.1 Global Paint Sprayers Sales by Players (2017-2019)
- 3.1.2 Global Paint Sprayers Sales Market Share by Players (2017-2019)
- 3.2 Global Paint Sprayers Revenue Market Share by Players
  - 3.2.1 Global Paint Sprayers Revenue by Players (2017-2019)
  - 3.2.2 Global Paint Sprayers Revenue Market Share by Players (2017-2019)
- 3.3 Global Paint Sprayers Sale Price by Players
- 3.4 Global Paint Sprayers Manufacturing Base Distribution, Sales Area, Product Types by Players
- 3.4.1 Global Paint Sprayers Manufacturing Base Distribution and Sales Area by Players
- 3.4.2 Players Paint Sprayers Products Offered
- 3.5 Market Concentration Rate Analysis
  - 3.5.1 Competition Landscape Analysis
  - 3.5.2 Concentration Ratio (CR3, CR5 and CR10) (2017-2019)
- 3.6 New Products and Potential Entrants
- 3.7 Mergers & Acquisitions, Expansion

#### **4 PAINT SPRAYERS BY REGIONS**

- 4.1 Paint Sprayers by Regions
  - 4.1.1 Global Paint Sprayers Consumption by Regions
  - 4.1.2 Global Paint Sprayers Value by Regions
- 4.2 Americas Paint Sprayers Consumption Growth
- 4.3 APAC Paint Sprayers Consumption Growth
- 4.4 Europe Paint Sprayers Consumption Growth
- 4.5 Middle East & Africa Paint Sprayers Consumption Growth

#### **5 AMERICAS**

- 5.1 Americas Paint Sprayers Consumption by Countries
  - 5.1.1 Americas Paint Sprayers Consumption by Countries (2014-2019)
  - 5.1.2 Americas Paint Sprayers Value by Countries (2014-2019)
- 5.2 Americas Paint Sprayers Consumption by Type
- 5.3 Americas Paint Sprayers Consumption by Application
- 5.4 United States
- 5.5 Canada
- 5.6 Mexico
- 5.7 Key Economic Indicators of Few Americas Countries



#### 6 APAC

- 6.1 APAC Paint Sprayers Consumption by Countries
  - 6.1.1 APAC Paint Sprayers Consumption by Countries (2014-2019)
  - 6.1.2 APAC Paint Sprayers Value by Countries (2014-2019)
- 6.2 APAC Paint Sprayers Consumption by Type
- 6.3 APAC Paint Sprayers Consumption by Application
- 6.4 China
- 6.5 Japan
- 6.6 Korea
- 6.7 Southeast Asia
- 6.8 India
- 6.9 Australia
- 6.10 Key Economic Indicators of Few APAC Countries

#### **7 EUROPE**

- 7.1 Europe Paint Sprayers by Countries
  - 7.1.1 Europe Paint Sprayers Consumption by Countries (2014-2019)
  - 7.1.2 Europe Paint Sprayers Value by Countries (2014-2019)
- 7.2 Europe Paint Sprayers Consumption by Type
- 7.3 Europe Paint Sprayers Consumption by Application
- 7.4 Germany
- 7.5 France
- 7.6 UK
- 7.7 Italy
- 7.8 Russia
- 7.9 Spain
- 7.10 Key Economic Indicators of Few Europe Countries

#### **8 MIDDLE EAST & AFRICA**

- 8.1 Middle East & Africa Paint Sprayers by Countries
  - 8.1.1 Middle East & Africa Paint Sprayers Consumption by Countries (2014-2019)
  - 8.1.2 Middle East & Africa Paint Sprayers Value by Countries (2014-2019)
- 8.2 Middle East & Africa Paint Sprayers Consumption by Type
- 8.3 Middle East & Africa Paint Sprayers Consumption by Application
- 8.4 Egypt
- 8.5 South Africa



- 8.6 Israel
- 8.7 Turkey
- 8.8 GCC Countries

### 9 MARKET DRIVERS, CHALLENGES AND TRENDS

- 9.1 Market Drivers and Impact
  - 9.1.1 Growing Demand from Key Regions
  - 9.1.2 Growing Demand from Key Applications and Potential Industries
- 9.2 Market Challenges and Impact
- 9.3 Market Trends

## 10 MARKETING, DISTRIBUTORS AND CUSTOMER

- 10.1 Sales Channel
  - 10.1.1 Direct Channels
  - 10.1.2 Indirect Channels
- 10.2 Paint Sprayers Distributors
- 10.3 Paint Sprayers Customer

#### 11 GLOBAL PAINT SPRAYERS MARKET FORECAST

- 11.1 Global Paint Sprayers Consumption Forecast (2019-2024)
- 11.2 Global Paint Sprayers Forecast by Regions
  - 11.2.1 Global Paint Sprayers Forecast by Regions (2019-2024)
  - 11.2.2 Global Paint Sprayers Value Forecast by Regions (2019-2024)
  - 11.2.3 Americas Consumption Forecast
- 11.2.4 APAC Consumption Forecast
- 11.2.5 Europe Consumption Forecast
- 11.2.6 Middle East & Africa Consumption Forecast
- 11.3 Americas Forecast by Countries
  - 11.3.1 United States Market Forecast
  - 11.3.2 Canada Market Forecast
  - 11.3.3 Mexico Market Forecast
  - 11.3.4 Brazil Market Forecast
- 11.4 APAC Forecast by Countries
  - 11.4.1 China Market Forecast
  - 11.4.2 Japan Market Forecast
  - 11.4.3 Korea Market Forecast



- 11.4.4 Southeast Asia Market Forecast
- 11.4.5 India Market Forecast
- 11.4.6 Australia Market Forecast
- 11.5 Europe Forecast by Countries
  - 11.5.1 Germany Market Forecast
  - 11.5.2 France Market Forecast
  - 11.5.3 UK Market Forecast
  - 11.5.4 Italy Market Forecast
  - 11.5.5 Russia Market Forecast
  - 11.5.6 Spain Market Forecast
- 11.6 Middle East & Africa Forecast by Countries
  - 11.6.1 Egypt Market Forecast
  - 11.6.2 South Africa Market Forecast
  - 11.6.3 Israel Market Forecast
  - 11.6.4 Turkey Market Forecast
- 11.6.5 GCC Countries Market Forecast
- 11.7 Global Paint Sprayers Forecast by Type
- 11.8 Global Paint Sprayers Forecast by Application

#### 12 KEY PLAYERS ANALYSIS

- 12.1 Carlisle Fluid Technologies (CFT)
  - 12.1.1 Company Details
  - 12.1.2 Paint Sprayers Product Offered
- 12.1.3 Carlisle Fluid Technologies (CFT) Paint Sprayers Sales, Revenue, Price and Gross Margin (2017-2019)
  - 12.1.4 Main Business Overview
  - 12.1.5 Carlisle Fluid Technologies (CFT) News
- 12.2 EXEL Industries
  - 12.2.1 Company Details
  - 12.2.2 Paint Sprayers Product Offered
- 12.2.3 EXEL Industries Paint Sprayers Sales, Revenue, Price and Gross Margin (2017-2019)
  - 12.2.4 Main Business Overview
  - 12.2.5 EXEL Industries News
- 12.3 Graco
  - 12.3.1 Company Details
  - 12.3.2 Paint Sprayers Product Offered
  - 12.3.3 Graco Paint Sprayers Sales, Revenue, Price and Gross Margin (2017-2019)



- 12.3.4 Main Business Overview
- 12.3.5 Graco News
- 12.4 J. Wagner
  - 12.4.1 Company Details
  - 12.4.2 Paint Sprayers Product Offered
  - 12.4.3 J. Wagner Paint Sprayers Sales, Revenue, Price and Gross Margin
- (2017-2019)
  - 12.4.4 Main Business Overview
  - 12.4.5 J. Wagner News
- 12.5 SATA
- 12.5.1 Company Details
- 12.5.2 Paint Sprayers Product Offered
- 12.5.3 SATA Paint Sprayers Sales, Revenue, Price and Gross Margin (2017-2019)
- 12.5.4 Main Business Overview
- 12.5.5 SATA News
- 12.6 Nordson
  - 12.6.1 Company Details
  - 12.6.2 Paint Sprayers Product Offered
  - 12.6.3 Nordson Paint Sprayers Sales, Revenue, Price and Gross Margin (2017-2019)
  - 12.6.4 Main Business Overview
  - 12.6.5 Nordson News
- 12.7 3M
  - 12.7.1 Company Details
  - 12.7.2 Paint Sprayers Product Offered
  - 12.7.3 3M Paint Sprayers Sales, Revenue, Price and Gross Margin (2017-2019)
  - 12.7.4 Main Business Overview
  - 12.7.5 3M News
- 12.8 Asahi Sunac
  - 12.8.1 Company Details
  - 12.8.2 Paint Sprayers Product Offered
- 12.8.3 Asahi Sunac Paint Sprayers Sales, Revenue, Price and Gross Margin
- (2017-2019)
  - 12.8.4 Main Business Overview
  - 12.8.5 Asahi Sunac News
- 12.9 Lis Industrial
  - 12.9.1 Company Details
  - 12.9.2 Paint Sprayers Product Offered
- 12.9.3 Lis Industrial Paint Sprayers Sales, Revenue, Price and Gross Margin (2017-2019)



- 12.9.4 Main Business Overview
- 12.9.5 Lis Industrial News
- 12.10 Rongpeng
  - 12.10.1 Company Details
  - 12.10.2 Paint Sprayers Product Offered
  - 12.10.3 Rongpeng Paint Sprayers Sales, Revenue, Price and Gross Margin
- (2017-2019)
  - 12.10.4 Main Business Overview
  - 12.10.5 Rongpeng News
- 12.11 Walther Pilot
- 12.12 Zhejiang Refine Wufu Air Tools
- 12.13 NingBo Navite
- 12.14 Auarita
- 12.15 Prowin Tools
- 12.16 Fuji Spray
- 12.17 BLACK& DECKER
- 12.18 Wilhelm Wagner
- 12.19 RIGO
- 12.20 Shanghai Telansen
- 12.21 HomeRight

#### 13 RESEARCH FINDINGS AND CONCLUSION



## **List Of Tables**

#### LIST OF TABLES AND FIGURES

Figure Picture of Paint Sprayers

Table Product Specifications of Paint Sprayers

Figure Paint Sprayers Report Years Considered

Figure Market Research Methodology

Figure Global Paint Sprayers Consumption Growth Rate 2014-2024 (K Units)

Figure Global Paint Sprayers Value Growth Rate 2014-2024 (\$ Millions)

Table Paint Sprayers Consumption CAGR by Region 2014-2024 (\$ Millions)

Figure Product Picture of Airless Paint Sprayer

Table Major Players of Airless Paint Sprayer

Figure Product Picture of HVLP Paint Sprayer

Table Major Players of HVLP Paint Sprayer

Figure Product Picture of Others

Table Major Players of Others

Table Global Consumption Sales by Type (2014-2019)

Table Global Paint Sprayers Consumption Market Share by Type (2014-2019)

Figure Global Paint Sprayers Consumption Market Share by Type (2014-2019)

Table Global Paint Sprayers Revenue by Type (2014-2019) (\$ million)

Table Global Paint Sprayers Value Market Share by Type (2014-2019) (\$ Millions)

Figure Global Paint Sprayers Value Market Share by Type (2014-2019)

Table Global Paint Sprayers Sale Price by Type (2014-2019)

Figure Paint Sprayers Consumed in Metal Finishing

Figure Global Paint Sprayers Market: Metal Finishing (2014-2019) (K Units)

Figure Global Paint Sprayers Market: Metal Finishing (2014-2019) (\$ Millions)

Figure Global Metal Finishing YoY Growth (\$ Millions)

Figure Paint Sprayers Consumed in Wood Finishing

Figure Global Paint Sprayers Market: Wood Finishing (2014-2019) (K Units)

Figure Global Paint Sprayers Market: Wood Finishing (2014-2019) (\$ Millions)

Figure Global Wood Finishing YoY Growth (\$ Millions)

Figure Paint Sprayers Consumed in Plastic Finishing

Figure Global Paint Sprayers Market: Plastic Finishing (2014-2019) (K Units)

Figure Global Paint Sprayers Market: Plastic Finishing (2014-2019) (\$ Millions)

Figure Global Plastic Finishing YoY Growth (\$ Millions)

Figure Paint Sprayers Consumed in Others

Figure Global Paint Sprayers Market: Others (2014-2019) (K Units)

Figure Global Paint Sprayers Market: Others (2014-2019) (\$ Millions)



Figure Global Others YoY Growth (\$ Millions)

Table Global Consumption Sales by Application (2014-2019)

Table Global Paint Sprayers Consumption Market Share by Application (2014-2019)

Figure Global Paint Sprayers Consumption Market Share by Application (2014-2019)

Table Global Paint Sprayers Value by Application (2014-2019)

Table Global Paint Sprayers Value Market Share by Application (2014-2019)

Figure Global Paint Sprayers Value Market Share by Application (2014-2019)

Table Global Paint Sprayers Sale Price by Application (2014-2019)

Table Global Paint Sprayers Sales by Players (2017-2019) (K Units)

Table Global Paint Sprayers Sales Market Share by Players (2017-2019)

Figure Global Paint Sprayers Sales Market Share by Players in 2017

Figure Global Paint Sprayers Sales Market Share by Players in 2018

Table Global Paint Sprayers Revenue by Players (2017-2019) (\$ Millions)

Table Global Paint Sprayers Revenue Market Share by Players (2017-2019)

Figure Global Paint Sprayers Revenue Market Share by Players in 2017

Figure Global Paint Sprayers Revenue Market Share by Players in 2018

Table Global Paint Sprayers Sale Price by Players (2017-2019)

Figure Global Paint Sprayers Sale Price by Players in 2018

Table Global Paint Sprayers Manufacturing Base Distribution and Sales Area by Players

Table Players Paint Sprayers Products Offered

Table Paint Sprayers Concentration Ratio (CR3, CR5 and CR10) (2017-2019)

Table Global Paint Sprayers Consumption by Regions 2014-2019 (K Units)

Table Global Paint Sprayers Consumption Market Share by Regions 2014-2019

Figure Global Paint Sprayers Consumption Market Share by Regions 2014-2019

Table Global Paint Sprayers Value by Regions 2014-2019 (\$ Millions)

Table Global Paint Sprayers Value Market Share by Regions 2014-2019

Figure Global Paint Sprayers Value Market Share by Regions 2014-2019

Figure Americas Paint Sprayers Consumption 2014-2019 (K Units)

Figure Americas Paint Sprayers Value 2014-2019 (\$ Millions)

Figure APAC Paint Sprayers Consumption 2014-2019 (K Units)

Figure APAC Paint Sprayers Value 2014-2019 (\$ Millions)

Figure Europe Paint Sprayers Consumption 2014-2019 (K Units)

Figure Europe Paint Sprayers Value 2014-2019 (\$ Millions)

Figure Middle East & Africa Paint Sprayers Consumption 2014-2019 (K Units)

Figure Middle East & Africa Paint Sprayers Value 2014-2019 (\$ Millions)

Table Americas Paint Sprayers Consumption by Countries (2014-2019) (K Units)

Table Americas Paint Sprayers Consumption Market Share by Countries (2014-2019)

Figure Americas Paint Sprayers Consumption Market Share by Countries in 2018



Table Americas Paint Sprayers Value by Countries (2014-2019) (\$ Millions)

Table Americas Paint Sprayers Value Market Share by Countries (2014-2019)

Figure Americas Paint Sprayers Value Market Share by Countries in 2018

Table Americas Paint Sprayers Consumption by Type (2014-2019) (K Units)

Table Americas Paint Sprayers Consumption Market Share by Type (2014-2019)

Figure Americas Paint Sprayers Consumption Market Share by Type in 2018

Table Americas Paint Sprayers Consumption by Application (2014-2019) (K Units)

Table Americas Paint Sprayers Consumption Market Share by Application (2014-2019)

Figure Americas Paint Sprayers Consumption Market Share by Application in 2018

Figure United States Paint Sprayers Consumption Growth 2014-2019 (K Units)

Figure United States Paint Sprayers Value Growth 2014-2019 (\$ Millions)

Figure Canada Paint Sprayers Consumption Growth 2014-2019 (K Units)

Figure Canada Paint Sprayers Value Growth 2014-2019 (\$ Millions)

Figure Mexico Paint Sprayers Consumption Growth 2014-2019 (K Units)

Figure Mexico Paint Sprayers Value Growth 2014-2019 (\$ Millions)

Table APAC Paint Sprayers Consumption by Countries (2014-2019) (K Units)

Table APAC Paint Sprayers Consumption Market Share by Countries (2014-2019)

Figure APAC Paint Sprayers Consumption Market Share by Countries in 2018

Table APAC Paint Sprayers Value by Countries (2014-2019) (\$ Millions)

Table APAC Paint Sprayers Value Market Share by Countries (2014-2019)

Figure APAC Paint Sprayers Value Market Share by Countries in 2018

Table APAC Paint Sprayers Consumption by Type (2014-2019) (K Units)

Table APAC Paint Sprayers Consumption Market Share by Type (2014-2019)

Figure APAC Paint Sprayers Consumption Market Share by Type in 2018

Table APAC Paint Sprayers Consumption by Application (2014-2019) (K Units)

Table APAC Paint Sprayers Consumption Market Share by Application (2014-2019)

Figure APAC Paint Sprayers Consumption Market Share by Application in 2018

Figure China Paint Sprayers Consumption Growth 2014-2019 (K Units)

Figure China Paint Sprayers Value Growth 2014-2019 (\$ Millions)

Figure Japan Paint Sprayers Consumption Growth 2014-2019 (K Units)

Figure Japan Paint Sprayers Value Growth 2014-2019 (\$ Millions)

Figure Korea Paint Sprayers Consumption Growth 2014-2019 (K Units)

Figure Korea Paint Sprayers Value Growth 2014-2019 (\$ Millions)

Figure Southeast Asia Paint Sprayers Consumption Growth 2014-2019 (K Units)

Figure Southeast Asia Paint Sprayers Value Growth 2014-2019 (\$ Millions)

Figure India Paint Sprayers Consumption Growth 2014-2019 (K Units)

Figure India Paint Sprayers Value Growth 2014-2019 (\$ Millions)

Figure Australia Paint Sprayers Consumption Growth 2014-2019 (K Units)

Figure Australia Paint Sprayers Value Growth 2014-2019 (\$ Millions)



Table Europe Paint Sprayers Consumption by Countries (2014-2019) (K Units)

Table Europe Paint Sprayers Consumption Market Share by Countries (2014-2019)

Figure Europe Paint Sprayers Consumption Market Share by Countries in 2018

Table Europe Paint Sprayers Value by Countries (2014-2019) (\$ Millions)

Table Europe Paint Sprayers Value Market Share by Countries (2014-2019)

Figure Europe Paint Sprayers Value Market Share by Countries in 2018

Table Europe Paint Sprayers Consumption by Type (2014-2019) (K Units)

Table Europe Paint Sprayers Consumption Market Share by Type (2014-2019)

Figure Europe Paint Sprayers Consumption Market Share by Type in 2018

Table Europe Paint Sprayers Consumption by Application (2014-2019) (K Units)

Table Europe Paint Sprayers Consumption Market Share by Application (2014-2019)

Figure Europe Paint Sprayers Consumption Market Share by Application in 2018

Figure Germany Paint Sprayers Consumption Growth 2014-2019 (K Units)

Figure Germany Paint Sprayers Value Growth 2014-2019 (\$ Millions)

Figure France Paint Sprayers Consumption Growth 2014-2019 (K Units)

Figure France Paint Sprayers Value Growth 2014-2019 (\$ Millions)

Figure UK Paint Sprayers Consumption Growth 2014-2019 (K Units)

Figure UK Paint Sprayers Value Growth 2014-2019 (\$ Millions)

Figure Italy Paint Sprayers Consumption Growth 2014-2019 (K Units)

Figure Italy Paint Sprayers Value Growth 2014-2019 (\$ Millions)

Figure Russia Paint Sprayers Consumption Growth 2014-2019 (K Units)

Figure Russia Paint Sprayers Value Growth 2014-2019 (\$ Millions)

Figure Spain Paint Sprayers Consumption Growth 2014-2019 (K Units)

Figure Spain Paint Sprayers Value Growth 2014-2019 (\$ Millions)

Table Middle East & Africa Paint Sprayers Consumption by Countries (2014-2019) (K Units)

Table Middle East & Africa Paint Sprayers Consumption Market Share by Countries (2014-2019)

Figure Middle East & Africa Paint Sprayers Consumption Market Share by Countries in 2018

Table Middle East & Africa Paint Sprayers Value by Countries (2014-2019) (\$ Millions) Table Middle East & Africa Paint Sprayers Value Market Share by Countries (2014-2019)

Figure Middle East & Africa Paint Sprayers Value Market Share by Countries in 2018 Table Middle East & Africa Paint Sprayers Consumption by Type (2014-2019) (K Units) Table Middle East & Africa Paint Sprayers Consumption Market Share by Type (2014-2019)

Figure Middle East & Africa Paint Sprayers Consumption Market Share by Type in 2018 Table Middle East & Africa Paint Sprayers Consumption by Application (2014-2019) (K



Units)

Table Middle East & Africa Paint Sprayers Consumption Market Share by Application (2014-2019)

Figure Middle East & Africa Paint Sprayers Consumption Market Share by Application in 2018

Figure Egypt Paint Sprayers Consumption Growth 2014-2019 (K Units)

Figure Egypt Paint Sprayers Value Growth 2014-2019 (\$ Millions)

Figure South Africa Paint Sprayers Consumption Growth 2014-2019 (K Units)

Figure South Africa Paint Sprayers Value Growth 2014-2019 (\$ Millions)

Figure Israel Paint Sprayers Consumption Growth 2014-2019 (K Units)

Figure Israel Paint Sprayers Value Growth 2014-2019 (\$ Millions)

Figure Turkey Paint Sprayers Consumption Growth 2014-2019 (K Units)

Figure Turkey Paint Sprayers Value Growth 2014-2019 (\$ Millions)

Figure GCC Countries Paint Sprayers Consumption Growth 2014-2019 (K Units)

Figure GCC Countries Paint Sprayers Value Growth 2014-2019 (\$ Millions)

Table Paint Sprayers Distributors List

**Table Paint Sprayers Customer List** 

Figure Global Paint Sprayers Consumption Growth Rate Forecast (2019-2024) (K Units)

Figure Global Paint Sprayers Value Growth Rate Forecast (2019-2024) (\$ Millions)

Table Global Paint Sprayers Consumption Forecast by Countries (2019-2024) (K Units)

Table Global Paint Sprayers Consumption Market Forecast by Regions

Table Global Paint Sprayers Value Forecast by Countries (2019-2024) (\$ Millions)

Table Global Paint Sprayers Value Market Share Forecast by Regions

Figure Americas Paint Sprayers Consumption 2019-2024 (K Units)

Figure Americas Paint Sprayers Value 2019-2024 (\$ Millions)

Figure APAC Paint Sprayers Consumption 2019-2024 (K Units)

Figure APAC Paint Sprayers Value 2019-2024 (\$ Millions)

Figure Europe Paint Sprayers Consumption 2019-2024 (K Units)

Figure Europe Paint Sprayers Value 2019-2024 (\$ Millions)

Figure Middle East & Africa Paint Sprayers Consumption 2019-2024 (K Units)

Figure Middle East & Africa Paint Sprayers Value 2019-2024 (\$ Millions)

Figure United States Paint Sprayers Consumption 2019-2024 (K Units)

Figure United States Paint Sprayers Value 2019-2024 (\$ Millions)

Figure Canada Paint Sprayers Consumption 2019-2024 (K Units)

Figure Canada Paint Sprayers Value 2019-2024 (\$ Millions)

Figure Mexico Paint Sprayers Consumption 2019-2024 (K Units)

Figure Mexico Paint Sprayers Value 2019-2024 (\$ Millions)

Figure Brazil Paint Sprayers Consumption 2019-2024 (K Units)

Figure Brazil Paint Sprayers Value 2019-2024 (\$ Millions)



Figure China Paint Sprayers Consumption 2019-2024 (K Units)

Figure China Paint Sprayers Value 2019-2024 (\$ Millions)

Figure Japan Paint Sprayers Consumption 2019-2024 (K Units)

Figure Japan Paint Sprayers Value 2019-2024 (\$ Millions)

Figure Korea Paint Sprayers Consumption 2019-2024 (K Units)

Figure Korea Paint Sprayers Value 2019-2024 (\$ Millions)

Figure Southeast Asia Paint Sprayers Consumption 2019-2024 (K Units)

Figure Southeast Asia Paint Sprayers Value 2019-2024 (\$ Millions)

Figure India Paint Sprayers Consumption 2019-2024 (K Units)

Figure India Paint Sprayers Value 2019-2024 (\$ Millions)

Figure Australia Paint Sprayers Consumption 2019-2024 (K Units)

Figure Australia Paint Sprayers Value 2019-2024 (\$ Millions)

Figure Germany Paint Sprayers Consumption 2019-2024 (K Units)

Figure Germany Paint Sprayers Value 2019-2024 (\$ Millions)

Figure France Paint Sprayers Consumption 2019-2024 (K Units)

Figure France Paint Sprayers Value 2019-2024 (\$ Millions)

Figure UK Paint Sprayers Consumption 2019-2024 (K Units)

Figure UK Paint Sprayers Value 2019-2024 (\$ Millions)

Figure Italy Paint Sprayers Consumption 2019-2024 (K Units)

Figure Italy Paint Sprayers Value 2019-2024 (\$ Millions)

Figure Russia Paint Sprayers Consumption 2019-2024 (K Units)

Figure Russia Paint Sprayers Value 2019-2024 (\$ Millions)

Figure Spain Paint Sprayers Consumption 2019-2024 (K Units)

Figure Spain Paint Sprayers Value 2019-2024 (\$ Millions)

Figure Egypt Paint Sprayers Consumption 2019-2024 (K Units)

Figure Egypt Paint Sprayers Value 2019-2024 (\$ Millions)

Figure South Africa Paint Sprayers Consumption 2019-2024 (K Units)

Figure South Africa Paint Sprayers Value 2019-2024 (\$ Millions)

Figure Israel Paint Sprayers Consumption 2019-2024 (K Units)

Figure Israel Paint Sprayers Value 2019-2024 (\$ Millions)

Figure Turkey Paint Sprayers Consumption 2019-2024 (K Units)

Figure Turkey Paint Sprayers Value 2019-2024 (\$ Millions)

Figure GCC Countries Paint Sprayers Consumption 2019-2024 (K Units)

Figure GCC Countries Paint Sprayers Value 2019-2024 (\$ Millions)

Table Global Paint Sprayers Consumption Forecast by Type (2019-2024) (K Units)

Table Global Paint Sprayers Consumption Market Share Forecast by Type (2019-2024)

Table Global Paint Sprayers Value Forecast by Type (2019-2024) (\$ Millions)

Table Global Paint Sprayers Value Market Share Forecast by Type (2019-2024)

Table Global Paint Sprayers Consumption Forecast by Application (2019-2024) (K



## Units)

Table Global Paint Sprayers Consumption Market Share Forecast by Application (2019-2024)

Table Global Paint Sprayers Value Forecast by Application (2019-2024) (\$ Millions)

Table Global Paint Sprayers Value Market Share Forecast by Application (2019-2024)

Table Carlisle Fluid Technologies (CFT) Basic Information, Manufacturing Base, Sales Area and Its Competitors

Table Carlisle Fluid Technologies (CFT) Paint Sprayers Sales, Revenue, Price and Gross Margin (2017-2019)

Figure Carlisle Fluid Technologies (CFT) Paint Sprayers Market Share (2017-2019) Table EXEL Industries Basic Information, Manufacturing Base, Sales Area and Its Competitors

Table EXEL Industries Paint Sprayers Sales, Revenue, Price and Gross Margin (2017-2019)

Figure EXEL Industries Paint Sprayers Market Share (2017-2019)

Table Graco Basic Information, Manufacturing Base, Sales Area and Its Competitors Table Graco Paint Sprayers Sales, Revenue, Price and Gross Margin (2017-2019) Figure Graco Paint Sprayers Market Share (2017-2019)

Table J. Wagner Basic Information, Manufacturing Base, Sales Area and Its Competitors

Table J. Wagner Paint Sprayers Sales, Revenue, Price and Gross Margin (2017-2019) Figure J. Wagner Paint Sprayers Market Share (2017-2019)

Table SATA Basic Information, Manufacturing Base, Sales Area and Its Competitors Table SATA Paint Sprayers Sales, Revenue, Price and Gross Margin (2017-2019) Figure SATA Paint Sprayers Market Share (2017-2019)

Table Nordson Basic Information, Manufacturing Base, Sales Area and Its Competitors Table Nordson Paint Sprayers Sales, Revenue, Price and Gross Margin (2017-2019) Figure Nordson Paint Sprayers Market Share (2017-2019)

Table 3M Basic Information, Manufacturing Base, Sales Area and Its Competitors Table 3M Paint Sprayers Sales, Revenue, Price and Gross Margin (2017-2019) Figure 3M Paint Sprayers Market Share (2017-2019)

Table Asahi Sunac Basic Information, Manufacturing Base, Sales Area and Its Competitors

Table Asahi Sunac Paint Sprayers Sales, Revenue, Price and Gross Margin (2017-2019)

Figure Asahi Sunac Paint Sprayers Market Share (2017-2019)

Table Lis Industrial Basic Information, Manufacturing Base, Sales Area and Its Competitors

Table Lis Industrial Paint Sprayers Sales, Revenue, Price and Gross Margin



(2017-2019)

Figure Lis Industrial Paint Sprayers Market Share (2017-2019)

Table Rongpeng Basic Information, Manufacturing Base, Sales Area and Its Competitors

Table Rongpeng Paint Sprayers Sales, Revenue, Price and Gross Margin (2017-2019) Figure Rongpeng Paint Sprayers Market Share (2017-2019)

Table Walther Pilot Basic Information, Manufacturing Base, Sales Area and Its Competitors

Table Zhejiang Refine Wufu Air Tools Basic Information, Manufacturing Base, Sales Area and Its Competitors

Table NingBo Navite Basic Information, Manufacturing Base, Sales Area and Its Competitors

Table Auarita Basic Information, Manufacturing Base, Sales Area and Its Competitors Table Prowin Tools Basic Information, Manufacturing Base, Sales Area and Its Competitors

Table Fuji Spray Basic Information, Manufacturing Base, Sales Area and Its Competitors

Table BLACK& DECKER Basic Information, Manufacturing Base, Sales Area and Its Competitors

Table Wilhelm Wagner Basic Information, Manufacturing Base, Sales Area and Its Competitors

Table RIGO Basic Information, Manufacturing Base, Sales Area and Its Competitors Table Shanghai Telansen Basic Information, Manufacturing Base, Sales Area and Its Competitors

Table HomeRight Basic Information, Manufacturing Base, Sales Area and Its Competitors



#### I would like to order

Product name: Global Paint Sprayers Market Growth 2019-2024

Product link: https://marketpublishers.com/r/GCD409F69C4EN.html

Price: US\$ 3,660.00 (Single User License / Electronic Delivery)

If you want to order Corporate License or Hard Copy, please, contact our Customer

Service:

info@marketpublishers.com

## **Payment**

To pay by Credit Card (Visa, MasterCard, American Express, PayPal), please, click button on product page <a href="https://marketpublishers.com/r/GCD409F69C4EN.html">https://marketpublishers.com/r/GCD409F69C4EN.html</a>

To pay by Wire Transfer, please, fill in your contact details in the form below:

First name:		
Last name:		
Email:		
Company:		
Address:		
City:		
Zip code:		
Country:		
Tel:		
Fax:		
Your message:		
	**All fields are required	
	Custumer signature	

Please, note that by ordering from marketpublishers.com you are agreeing to our Terms & Conditions at <a href="https://marketpublishers.com/docs/terms.html">https://marketpublishers.com/docs/terms.html</a>

To place an order via fax simply print this form, fill in the information below and fax the completed form to +44 20 7900 3970