

Global Overhead Covered Conductor Market Growth 2023-2029

https://marketpublishers.com/r/G786583796B3EN.html

Date: March 2023

Pages: 121

Price: US\$ 3,660.00 (Single User License)

ID: G786583796B3EN

Abstracts

The report requires updating with new data and is sent in 48 hours after order is placed.

LPI (LP Information)' newest research report, the "Overhead Covered Conductor Industry Forecast" looks at past sales and reviews total world Overhead Covered Conductor sales in 2022, providing a comprehensive analysis by region and market sector of projected Overhead Covered Conductor sales for 2023 through 2029. With Overhead Covered Conductor sales broken down by region, market sector and subsector, this report provides a detailed analysis in US\$ millions of the world Overhead Covered Conductor industry.

This Insight Report provides a comprehensive analysis of the global Overhead Covered Conductor landscape and highlights key trends related to product segmentation, company formation, revenue, and market share, latest development, and M&A activity. This report also analyzes the strategies of leading global companies with a focus on Overhead Covered Conductor portfolios and capabilities, market entry strategies, market positions, and geographic footprints, to better understand these firms' unique position in an accelerating global Overhead Covered Conductor market.

This Insight Report evaluates the key market trends, drivers, and affecting factors shaping the global outlook for Overhead Covered Conductor and breaks down the forecast by type, by application, geography, and market size to highlight emerging pockets of opportunity. With a transparent methodology based on hundreds of bottom-up qualitative and quantitative market inputs, this study forecast offers a highly nuanced view of the current state and future trajectory in the global Overhead Covered Conductor.



The global Overhead Covered Conductor market size is projected to grow from US\$ million in 2022 to US\$ million in 2029; it is expected to grow at a CAGR of % from 2023 to 2029.

United States market for Overhead Covered Conductor is estimated to increase from US\$ million in 2022 to US\$ million by 2029, at a CAGR of % from 2023 through 2029.

China market for Overhead Covered Conductor is estimated to increase from US\$ million in 2022 to US\$ million by 2029, at a CAGR of % from 2023 through 2029.

Europe market for Overhead Covered Conductor is estimated to increase from US\$ million in 2022 to US\$ million by 2029, at a CAGR of % from 2023 through 2029.

Global key Overhead Covered Conductor players cover Southwire, Apar Industries, ZTT, Prysmian, Zhuyou, Nexans, Tongda, SWCC and Oman Cables, etc. In terms of revenue, the global two largest companies occupied for a share nearly % in 2022.

This report presents a comprehensive overview, market shares, and growth opportunities of Overhead Covered Conductor market by product type, application, key manufacturers and key regions and countries.

Market Segmentation:

Segmentation by type

ACSR

AAAC

ACAR

AACSR

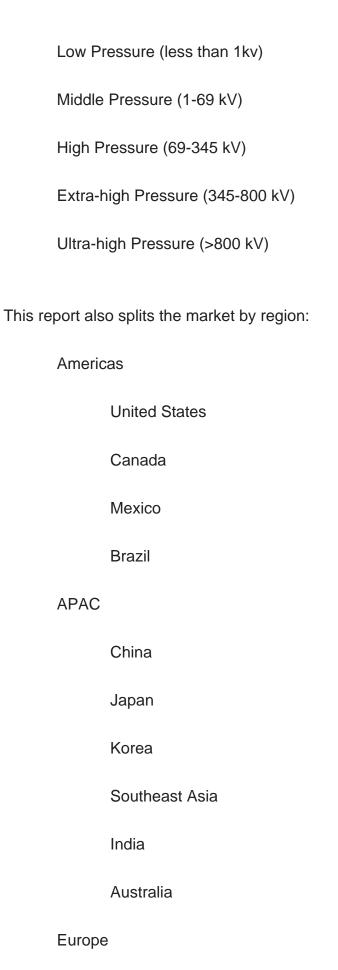
AACSR

AACSR

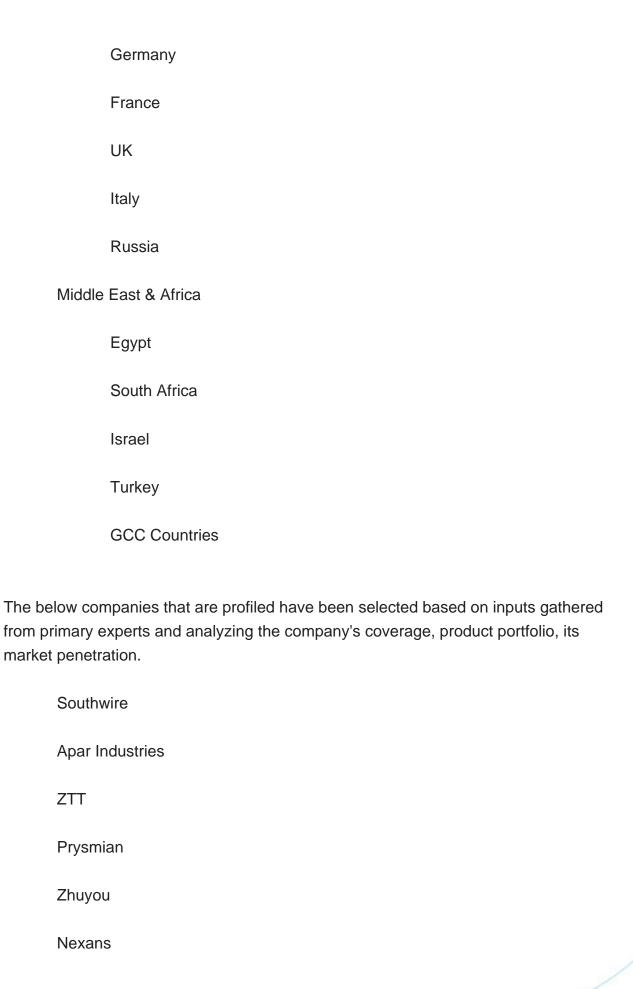
Segmentation by application

Others

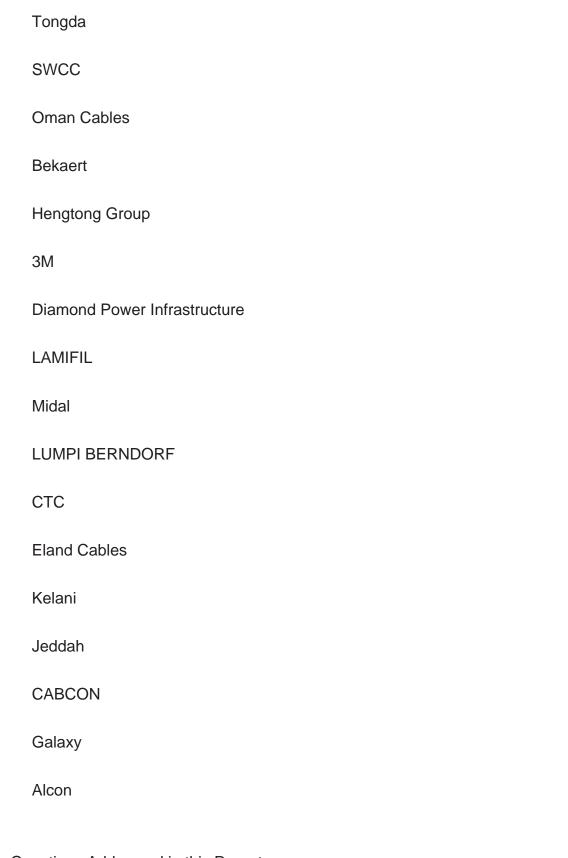












Key Questions Addressed in this Report

What is the 10-year outlook for the global Overhead Covered Conductor market?



What factors are driving Overhead Covered Conductor market growth, globally and by region?

Which technologies are poised for the fastest growth by market and region?

How do Overhead Covered Conductor market opportunities vary by end market size?

How does Overhead Covered Conductor break out type, application?

What are the influences of COVID-19 and Russia-Ukraine war?



Contents

1 SCOPE OF THE REPORT

- 1.1 Market Introduction
- 1.2 Years Considered
- 1.3 Research Objectives
- 1.4 Market Research Methodology
- 1.5 Research Process and Data Source
- 1.6 Economic Indicators
- 1.7 Currency Considered
- 1.8 Market Estimation Caveats

2 EXECUTIVE SUMMARY

- 2.1 World Market Overview
 - 2.1.1 Global Overhead Covered Conductor Annual Sales 2018-2029
- 2.1.2 World Current & Future Analysis for Overhead Covered Conductor by Geographic Region, 2018, 2022 & 2029
- 2.1.3 World Current & Future Analysis for Overhead Covered Conductor by Country/Region, 2018, 2022 & 2029
- 2.2 Overhead Covered Conductor Segment by Type
 - 2.2.1 ACSR
 - 2.2.2 AAAC
 - 2.2.3 ACAR
 - **2.2.4 AACSR**
 - 2.2.5 AAC
 - 2.2.6 Others
- 2.3 Overhead Covered Conductor Sales by Type
 - 2.3.1 Global Overhead Covered Conductor Sales Market Share by Type (2018-2023)
- 2.3.2 Global Overhead Covered Conductor Revenue and Market Share by Type (2018-2023)
 - 2.3.3 Global Overhead Covered Conductor Sale Price by Type (2018-2023)
- 2.4 Overhead Covered Conductor Segment by Application
 - 2.4.1 Low Pressure (less than 1kv)
 - 2.4.2 Middle Pressure (1-69 kV)
 - 2.4.3 High Pressure (69-345 kV)
 - 2.4.4 Extra-high Pressure (345-800 kV)
 - 2.4.5 Ultra-high Pressure (>800 kV)



- 2.5 Overhead Covered Conductor Sales by Application
- 2.5.1 Global Overhead Covered Conductor Sale Market Share by Application (2018-2023)
- 2.5.2 Global Overhead Covered Conductor Revenue and Market Share by Application (2018-2023)
 - 2.5.3 Global Overhead Covered Conductor Sale Price by Application (2018-2023)

3 GLOBAL OVERHEAD COVERED CONDUCTOR BY COMPANY

- 3.1 Global Overhead Covered Conductor Breakdown Data by Company
- 3.1.1 Global Overhead Covered Conductor Annual Sales by Company (2018-2023)
- 3.1.2 Global Overhead Covered Conductor Sales Market Share by Company (2018-2023)
- 3.2 Global Overhead Covered Conductor Annual Revenue by Company (2018-2023)
 - 3.2.1 Global Overhead Covered Conductor Revenue by Company (2018-2023)
- 3.2.2 Global Overhead Covered Conductor Revenue Market Share by Company (2018-2023)
- 3.3 Global Overhead Covered Conductor Sale Price by Company
- 3.4 Key Manufacturers Overhead Covered Conductor Producing Area Distribution, Sales Area, Product Type
- 3.4.1 Key Manufacturers Overhead Covered Conductor Product Location Distribution
- 3.4.2 Players Overhead Covered Conductor Products Offered
- 3.5 Market Concentration Rate Analysis
 - 3.5.1 Competition Landscape Analysis
 - 3.5.2 Concentration Ratio (CR3, CR5 and CR10) & (2018-2023)
- 3.6 New Products and Potential Entrants
- 3.7 Mergers & Acquisitions, Expansion

4 WORLD HISTORIC REVIEW FOR OVERHEAD COVERED CONDUCTOR BY GEOGRAPHIC REGION

- 4.1 World Historic Overhead Covered Conductor Market Size by Geographic Region (2018-2023)
- 4.1.1 Global Overhead Covered Conductor Annual Sales by Geographic Region (2018-2023)
- 4.1.2 Global Overhead Covered Conductor Annual Revenue by Geographic Region (2018-2023)
- 4.2 World Historic Overhead Covered Conductor Market Size by Country/Region (2018-2023)



- 4.2.1 Global Overhead Covered Conductor Annual Sales by Country/Region (2018-2023)
- 4.2.2 Global Overhead Covered Conductor Annual Revenue by Country/Region (2018-2023)
- 4.3 Americas Overhead Covered Conductor Sales Growth
- 4.4 APAC Overhead Covered Conductor Sales Growth
- 4.5 Europe Overhead Covered Conductor Sales Growth
- 4.6 Middle East & Africa Overhead Covered Conductor Sales Growth

5 AMERICAS

- 5.1 Americas Overhead Covered Conductor Sales by Country
 - 5.1.1 Americas Overhead Covered Conductor Sales by Country (2018-2023)
 - 5.1.2 Americas Overhead Covered Conductor Revenue by Country (2018-2023)
- 5.2 Americas Overhead Covered Conductor Sales by Type
- 5.3 Americas Overhead Covered Conductor Sales by Application
- 5.4 United States
- 5.5 Canada
- 5.6 Mexico
- 5.7 Brazil

6 APAC

- 6.1 APAC Overhead Covered Conductor Sales by Region
 - 6.1.1 APAC Overhead Covered Conductor Sales by Region (2018-2023)
 - 6.1.2 APAC Overhead Covered Conductor Revenue by Region (2018-2023)
- 6.2 APAC Overhead Covered Conductor Sales by Type
- 6.3 APAC Overhead Covered Conductor Sales by Application
- 6.4 China
- 6.5 Japan
- 6.6 South Korea
- 6.7 Southeast Asia
- 6.8 India
- 6.9 Australia
- 6.10 China Taiwan

7 EUROPE

7.1 Europe Overhead Covered Conductor by Country



- 7.1.1 Europe Overhead Covered Conductor Sales by Country (2018-2023)
- 7.1.2 Europe Overhead Covered Conductor Revenue by Country (2018-2023)
- 7.2 Europe Overhead Covered Conductor Sales by Type
- 7.3 Europe Overhead Covered Conductor Sales by Application
- 7.4 Germany
- 7.5 France
- 7.6 UK
- 7.7 Italy
- 7.8 Russia

8 MIDDLE EAST & AFRICA

- 8.1 Middle East & Africa Overhead Covered Conductor by Country
- 8.1.1 Middle East & Africa Overhead Covered Conductor Sales by Country (2018-2023)
- 8.1.2 Middle East & Africa Overhead Covered Conductor Revenue by Country (2018-2023)
- 8.2 Middle East & Africa Overhead Covered Conductor Sales by Type
- 8.3 Middle East & Africa Overhead Covered Conductor Sales by Application
- 8.4 Egypt
- 8.5 South Africa
- 8.6 Israel
- 8.7 Turkey
- 8.8 GCC Countries

9 MARKET DRIVERS, CHALLENGES AND TRENDS

- 9.1 Market Drivers & Growth Opportunities
- 9.2 Market Challenges & Risks
- 9.3 Industry Trends

10 MANUFACTURING COST STRUCTURE ANALYSIS

- 10.1 Raw Material and Suppliers
- 10.2 Manufacturing Cost Structure Analysis of Overhead Covered Conductor
- 10.3 Manufacturing Process Analysis of Overhead Covered Conductor
- 10.4 Industry Chain Structure of Overhead Covered Conductor

11 MARKETING, DISTRIBUTORS AND CUSTOMER



- 11.1 Sales Channel
 - 11.1.1 Direct Channels
 - 11.1.2 Indirect Channels
- 11.2 Overhead Covered Conductor Distributors
- 11.3 Overhead Covered Conductor Customer

12 WORLD FORECAST REVIEW FOR OVERHEAD COVERED CONDUCTOR BY GEOGRAPHIC REGION

- 12.1 Global Overhead Covered Conductor Market Size Forecast by Region
 - 12.1.1 Global Overhead Covered Conductor Forecast by Region (2024-2029)
- 12.1.2 Global Overhead Covered Conductor Annual Revenue Forecast by Region (2024-2029)
- 12.2 Americas Forecast by Country
- 12.3 APAC Forecast by Region
- 12.4 Europe Forecast by Country
- 12.5 Middle East & Africa Forecast by Country
- 12.6 Global Overhead Covered Conductor Forecast by Type
- 12.7 Global Overhead Covered Conductor Forecast by Application

13 KEY PLAYERS ANALYSIS

- 13.1 Southwire
 - 13.1.1 Southwire Company Information
 - 13.1.2 Southwire Overhead Covered Conductor Product Portfolios and Specifications
- 13.1.3 Southwire Overhead Covered Conductor Sales, Revenue, Price and Gross Margin (2018-2023)
 - 13.1.4 Southwire Main Business Overview
 - 13.1.5 Southwire Latest Developments
- 13.2 Apar Industries
 - 13.2.1 Apar Industries Company Information
- 13.2.2 Apar Industries Overhead Covered Conductor Product Portfolios and Specifications
- 13.2.3 Apar Industries Overhead Covered Conductor Sales, Revenue, Price and Gross Margin (2018-2023)
 - 13.2.4 Apar Industries Main Business Overview
 - 13.2.5 Apar Industries Latest Developments
- 13.3 ZTT



- 13.3.1 ZTT Company Information
- 13.3.2 ZTT Overhead Covered Conductor Product Portfolios and Specifications
- 13.3.3 ZTT Overhead Covered Conductor Sales, Revenue, Price and Gross Margin (2018-2023)
 - 13.3.4 ZTT Main Business Overview
 - 13.3.5 ZTT Latest Developments
- 13.4 Prysmian
 - 13.4.1 Prysmian Company Information
 - 13.4.2 Prysmian Overhead Covered Conductor Product Portfolios and Specifications
- 13.4.3 Prysmian Overhead Covered Conductor Sales, Revenue, Price and Gross Margin (2018-2023)
 - 13.4.4 Prysmian Main Business Overview
 - 13.4.5 Prysmian Latest Developments
- 13.5 Zhuyou
 - 13.5.1 Zhuyou Company Information
- 13.5.2 Zhuyou Overhead Covered Conductor Product Portfolios and Specifications
- 13.5.3 Zhuyou Overhead Covered Conductor Sales, Revenue, Price and Gross Margin (2018-2023)
 - 13.5.4 Zhuyou Main Business Overview
 - 13.5.5 Zhuyou Latest Developments
- 13.6 Nexans
 - 13.6.1 Nexans Company Information
 - 13.6.2 Nexans Overhead Covered Conductor Product Portfolios and Specifications
- 13.6.3 Nexans Overhead Covered Conductor Sales, Revenue, Price and Gross Margin (2018-2023)
 - 13.6.4 Nexans Main Business Overview
 - 13.6.5 Nexans Latest Developments
- 13.7 Tongda
 - 13.7.1 Tongda Company Information
 - 13.7.2 Tongda Overhead Covered Conductor Product Portfolios and Specifications
- 13.7.3 Tongda Overhead Covered Conductor Sales, Revenue, Price and Gross Margin (2018-2023)
 - 13.7.4 Tongda Main Business Overview
 - 13.7.5 Tongda Latest Developments
- 13.8 SWCC
 - 13.8.1 SWCC Company Information
 - 13.8.2 SWCC Overhead Covered Conductor Product Portfolios and Specifications
- 13.8.3 SWCC Overhead Covered Conductor Sales, Revenue, Price and Gross Margin (2018-2023)



- 13.8.4 SWCC Main Business Overview
- 13.8.5 SWCC Latest Developments
- 13.9 Oman Cables
 - 13.9.1 Oman Cables Company Information
- 13.9.2 Oman Cables Overhead Covered Conductor Product Portfolios and Specifications
- 13.9.3 Oman Cables Overhead Covered Conductor Sales, Revenue, Price and Gross Margin (2018-2023)
 - 13.9.4 Oman Cables Main Business Overview
 - 13.9.5 Oman Cables Latest Developments
- 13.10 Bekaert
 - 13.10.1 Bekaert Company Information
 - 13.10.2 Bekaert Overhead Covered Conductor Product Portfolios and Specifications
- 13.10.3 Bekaert Overhead Covered Conductor Sales, Revenue, Price and Gross Margin (2018-2023)
 - 13.10.4 Bekaert Main Business Overview
 - 13.10.5 Bekaert Latest Developments
- 13.11 Hengtong Group
 - 13.11.1 Hengtong Group Company Information
- 13.11.2 Hengtong Group Overhead Covered Conductor Product Portfolios and Specifications
- 13.11.3 Hengtong Group Overhead Covered Conductor Sales, Revenue, Price and Gross Margin (2018-2023)
 - 13.11.4 Hengtong Group Main Business Overview
 - 13.11.5 Hengtong Group Latest Developments
- 13.12 3M
- 13.12.1 3M Company Information
- 13.12.2 3M Overhead Covered Conductor Product Portfolios and Specifications
- 13.12.3 3M Overhead Covered Conductor Sales, Revenue, Price and Gross Margin (2018-2023)
 - 13.12.4 3M Main Business Overview
 - 13.12.5 3M Latest Developments
- 13.13 Diamond Power Infrastructure
 - 13.13.1 Diamond Power Infrastructure Company Information
 - 13.13.2 Diamond Power Infrastructure Overhead Covered Conductor Product
- Portfolios and Specifications
- 13.13.3 Diamond Power Infrastructure Overhead Covered Conductor Sales, Revenue, Price and Gross Margin (2018-2023)
- 13.13.4 Diamond Power Infrastructure Main Business Overview



- 13.13.5 Diamond Power Infrastructure Latest Developments
- 13.14 LAMIFIL
- 13.14.1 LAMIFIL Company Information
- 13.14.2 LAMIFIL Overhead Covered Conductor Product Portfolios and Specifications
- 13.14.3 LAMIFIL Overhead Covered Conductor Sales, Revenue, Price and Gross Margin (2018-2023)
 - 13.14.4 LAMIFIL Main Business Overview
 - 13.14.5 LAMIFIL Latest Developments
- 13.15 Midal
 - 13.15.1 Midal Company Information
 - 13.15.2 Midal Overhead Covered Conductor Product Portfolios and Specifications
- 13.15.3 Midal Overhead Covered Conductor Sales, Revenue, Price and Gross Margin (2018-2023)
 - 13.15.4 Midal Main Business Overview
 - 13.15.5 Midal Latest Developments
- 13.16 LUMPI BERNDORF
 - 13.16.1 LUMPI BERNDORF Company Information
- 13.16.2 LUMPI BERNDORF Overhead Covered Conductor Product Portfolios and Specifications
- 13.16.3 LUMPI BERNDORF Overhead Covered Conductor Sales, Revenue, Price and Gross Margin (2018-2023)
 - 13.16.4 LUMPI BERNDORF Main Business Overview
 - 13.16.5 LUMPI BERNDORF Latest Developments
- 13.17 CTC
 - 13.17.1 CTC Company Information
 - 13.17.2 CTC Overhead Covered Conductor Product Portfolios and Specifications
- 13.17.3 CTC Overhead Covered Conductor Sales, Revenue, Price and Gross Margin (2018-2023)
 - 13.17.4 CTC Main Business Overview
 - 13.17.5 CTC Latest Developments
- 13.18 Eland Cables
 - 13.18.1 Eland Cables Company Information
- 13.18.2 Eland Cables Overhead Covered Conductor Product Portfolios and Specifications
- 13.18.3 Eland Cables Overhead Covered Conductor Sales, Revenue, Price and Gross Margin (2018-2023)
 - 13.18.4 Eland Cables Main Business Overview
 - 13.18.5 Eland Cables Latest Developments
- 13.19 Kelani



- 13.19.1 Kelani Company Information
- 13.19.2 Kelani Overhead Covered Conductor Product Portfolios and Specifications
- 13.19.3 Kelani Overhead Covered Conductor Sales, Revenue, Price and Gross Margin (2018-2023)
 - 13.19.4 Kelani Main Business Overview
 - 13.19.5 Kelani Latest Developments
- 13.20 Jeddah
 - 13.20.1 Jeddah Company Information
 - 13.20.2 Jeddah Overhead Covered Conductor Product Portfolios and Specifications
- 13.20.3 Jeddah Overhead Covered Conductor Sales, Revenue, Price and Gross

Margin (2018-2023)

- 13.20.4 Jeddah Main Business Overview
- 13.20.5 Jeddah Latest Developments
- **13.21 CABCON**
 - 13.21.1 CABCON Company Information
- 13.21.2 CABCON Overhead Covered Conductor Product Portfolios and Specifications
- 13.21.3 CABCON Overhead Covered Conductor Sales, Revenue, Price and Gross
- Margin (2018-2023)
 - 13.21.4 CABCON Main Business Overview
 - 13.21.5 CABCON Latest Developments
- 13.22 Galaxy
 - 13.22.1 Galaxy Company Information
 - 13.22.2 Galaxy Overhead Covered Conductor Product Portfolios and Specifications
- 13.22.3 Galaxy Overhead Covered Conductor Sales, Revenue, Price and Gross
- Margin (2018-2023)
 - 13.22.4 Galaxy Main Business Overview
 - 13.22.5 Galaxy Latest Developments
- 13.23 Alcon
 - 13.23.1 Alcon Company Information
 - 13.23.2 Alcon Overhead Covered Conductor Product Portfolios and Specifications
- 13.23.3 Alcon Overhead Covered Conductor Sales, Revenue, Price and Gross Margin (2018-2023)
 - 13.23.4 Alcon Main Business Overview
 - 13.23.5 Alcon Latest Developments

14 RESEARCH FINDINGS AND CONCLUSION



List Of Tables

LIST OF TABLES

- Table 1. Overhead Covered Conductor Annual Sales CAGR by Geographic Region (2018, 2022 & 2029) & (\$ millions)
- Table 2. Overhead Covered Conductor Annual Sales CAGR by Country/Region (2018, 2022 & 2029) & (\$ millions)
- Table 3. Major Players of ACSR
- Table 4. Major Players of AAAC
- Table 5. Major Players of ACAR
- Table 6. Major Players of AACSR
- Table 7. Major Players of AAC
- Table 8. Major Players of Others
- Table 9. Global Overhead Covered Conductor Sales by Type (2018-2023) & (K Units)
- Table 10. Global Overhead Covered Conductor Sales Market Share by Type (2018-2023)
- Table 11. Global Overhead Covered Conductor Revenue by Type (2018-2023) & (\$ million)
- Table 12. Global Overhead Covered Conductor Revenue Market Share by Type (2018-2023)
- Table 13. Global Overhead Covered Conductor Sale Price by Type (2018-2023) & (US\$/Unit)
- Table 14. Global Overhead Covered Conductor Sales by Application (2018-2023) & (K Units)
- Table 15. Global Overhead Covered Conductor Sales Market Share by Application (2018-2023)
- Table 16. Global Overhead Covered Conductor Revenue by Application (2018-2023)
- Table 17. Global Overhead Covered Conductor Revenue Market Share by Application (2018-2023)
- Table 18. Global Overhead Covered Conductor Sale Price by Application (2018-2023) & (US\$/Unit)
- Table 19. Global Overhead Covered Conductor Sales by Company (2018-2023) & (K Units)
- Table 20. Global Overhead Covered Conductor Sales Market Share by Company (2018-2023)
- Table 21. Global Overhead Covered Conductor Revenue by Company (2018-2023) (\$ Millions)
- Table 22. Global Overhead Covered Conductor Revenue Market Share by Company



(2018-2023)

Table 23. Global Overhead Covered Conductor Sale Price by Company (2018-2023) & (US\$/Unit)

Table 24. Key Manufacturers Overhead Covered Conductor Producing Area Distribution and Sales Area

Table 25. Players Overhead Covered Conductor Products Offered

Table 26. Overhead Covered Conductor Concentration Ratio (CR3, CR5 and CR10) & (2018-2023)

Table 27. New Products and Potential Entrants

Table 28. Mergers & Acquisitions, Expansion

Table 29. Global Overhead Covered Conductor Sales by Geographic Region (2018-2023) & (K Units)

Table 30. Global Overhead Covered Conductor Sales Market Share Geographic Region (2018-2023)

Table 31. Global Overhead Covered Conductor Revenue by Geographic Region (2018-2023) & (\$ millions)

Table 32. Global Overhead Covered Conductor Revenue Market Share by Geographic Region (2018-2023)

Table 33. Global Overhead Covered Conductor Sales by Country/Region (2018-2023) & (K Units)

Table 34. Global Overhead Covered Conductor Sales Market Share by Country/Region (2018-2023)

Table 35. Global Overhead Covered Conductor Revenue by Country/Region (2018-2023) & (\$ millions)

Table 36. Global Overhead Covered Conductor Revenue Market Share by Country/Region (2018-2023)

Table 37. Americas Overhead Covered Conductor Sales by Country (2018-2023) & (K Units)

Table 38. Americas Overhead Covered Conductor Sales Market Share by Country (2018-2023)

Table 39. Americas Overhead Covered Conductor Revenue by Country (2018-2023) & (\$ Millions)

Table 40. Americas Overhead Covered Conductor Revenue Market Share by Country (2018-2023)

Table 41. Americas Overhead Covered Conductor Sales by Type (2018-2023) & (K Units)

Table 42. Americas Overhead Covered Conductor Sales by Application (2018-2023) & (K Units)

Table 43. APAC Overhead Covered Conductor Sales by Region (2018-2023) & (K



Units)

- Table 44. APAC Overhead Covered Conductor Sales Market Share by Region (2018-2023)
- Table 45. APAC Overhead Covered Conductor Revenue by Region (2018-2023) & (\$ Millions)
- Table 46. APAC Overhead Covered Conductor Revenue Market Share by Region (2018-2023)
- Table 47. APAC Overhead Covered Conductor Sales by Type (2018-2023) & (K Units)
- Table 48. APAC Overhead Covered Conductor Sales by Application (2018-2023) & (K Units)
- Table 49. Europe Overhead Covered Conductor Sales by Country (2018-2023) & (K Units)
- Table 50. Europe Overhead Covered Conductor Sales Market Share by Country (2018-2023)
- Table 51. Europe Overhead Covered Conductor Revenue by Country (2018-2023) & (\$ Millions)
- Table 52. Europe Overhead Covered Conductor Revenue Market Share by Country (2018-2023)
- Table 53. Europe Overhead Covered Conductor Sales by Type (2018-2023) & (K Units)
- Table 54. Europe Overhead Covered Conductor Sales by Application (2018-2023) & (K Units)
- Table 55. Middle East & Africa Overhead Covered Conductor Sales by Country (2018-2023) & (K Units)
- Table 56. Middle East & Africa Overhead Covered Conductor Sales Market Share by Country (2018-2023)
- Table 57. Middle East & Africa Overhead Covered Conductor Revenue by Country (2018-2023) & (\$ Millions)
- Table 58. Middle East & Africa Overhead Covered Conductor Revenue Market Share by Country (2018-2023)
- Table 59. Middle East & Africa Overhead Covered Conductor Sales by Type (2018-2023) & (K Units)
- Table 60. Middle East & Africa Overhead Covered Conductor Sales by Application (2018-2023) & (K Units)
- Table 61. Key Market Drivers & Growth Opportunities of Overhead Covered Conductor
- Table 62. Key Market Challenges & Risks of Overhead Covered Conductor
- Table 63. Key Industry Trends of Overhead Covered Conductor
- Table 64. Overhead Covered Conductor Raw Material
- Table 65. Key Suppliers of Raw Materials
- Table 66. Overhead Covered Conductor Distributors List



Table 67. Overhead Covered Conductor Customer List

Table 68. Global Overhead Covered Conductor Sales Forecast by Region (2024-2029) & (K Units)

Table 69. Global Overhead Covered Conductor Revenue Forecast by Region (2024-2029) & (\$ millions)

Table 70. Americas Overhead Covered Conductor Sales Forecast by Country (2024-2029) & (K Units)

Table 71. Americas Overhead Covered Conductor Revenue Forecast by Country (2024-2029) & (\$ millions)

Table 72. APAC Overhead Covered Conductor Sales Forecast by Region (2024-2029) & (K Units)

Table 73. APAC Overhead Covered Conductor Revenue Forecast by Region (2024-2029) & (\$ millions)

Table 74. Europe Overhead Covered Conductor Sales Forecast by Country (2024-2029) & (K Units)

Table 75. Europe Overhead Covered Conductor Revenue Forecast by Country (2024-2029) & (\$ millions)

Table 76. Middle East & Africa Overhead Covered Conductor Sales Forecast by Country (2024-2029) & (K Units)

Table 77. Middle East & Africa Overhead Covered Conductor Revenue Forecast by Country (2024-2029) & (\$ millions)

Table 78. Global Overhead Covered Conductor Sales Forecast by Type (2024-2029) & (K Units)

Table 79. Global Overhead Covered Conductor Revenue Forecast by Type (2024-2029) & (\$ Millions)

Table 80. Global Overhead Covered Conductor Sales Forecast by Application (2024-2029) & (K Units)

Table 81. Global Overhead Covered Conductor Revenue Forecast by Application (2024-2029) & (\$ Millions)

Table 82. Southwire Basic Information, Overhead Covered Conductor Manufacturing Base, Sales Area and Its Competitors

Table 83. Southwire Overhead Covered Conductor Product Portfolios and Specifications

Table 84. Southwire Overhead Covered Conductor Sales (K Units), Revenue (\$ Million), Price (US\$/Unit) and Gross Margin (2018-2023)

Table 85. Southwire Main Business

Table 86. Southwire Latest Developments

Table 87. Apar Industries Basic Information, Overhead Covered Conductor Manufacturing Base, Sales Area and Its Competitors



Table 88. Apar Industries Overhead Covered Conductor Product Portfolios and Specifications

Table 89. Apar Industries Overhead Covered Conductor Sales (K Units), Revenue (\$ Million), Price (US\$/Unit) and Gross Margin (2018-2023)

Table 90. Apar Industries Main Business

Table 91. Apar Industries Latest Developments

Table 92. ZTT Basic Information, Overhead Covered Conductor Manufacturing Base,

Sales Area and Its Competitors

Table 93. ZTT Overhead Covered Conductor Product Portfolios and Specifications

Table 94. ZTT Overhead Covered Conductor Sales (K Units), Revenue (\$ Million), Price (US\$/Unit) and Gross Margin (2018-2023)

Table 95. ZTT Main Business

Table 96. ZTT Latest Developments

Table 97. Prysmian Basic Information, Overhead Covered Conductor Manufacturing

Base, Sales Area and Its Competitors

Table 98. Prysmian Overhead Covered Conductor Product Portfolios and Specifications

Table 99. Prysmian Overhead Covered Conductor Sales (K Units), Revenue (\$ Million),

Price (US\$/Unit) and Gross Margin (2018-2023)

Table 100. Prysmian Main Business

Table 101. Prysmian Latest Developments

Table 102. Zhuyou Basic Information, Overhead Covered Conductor Manufacturing

Base, Sales Area and Its Competitors

Table 103. Zhuyou Overhead Covered Conductor Product Portfolios and Specifications

Table 104. Zhuyou Overhead Covered Conductor Sales (K Units), Revenue (\$ Million),

Price (US\$/Unit) and Gross Margin (2018-2023)

Table 105. Zhuyou Main Business

Table 106. Zhuyou Latest Developments

Table 107. Nexans Basic Information, Overhead Covered Conductor Manufacturing

Base, Sales Area and Its Competitors

Table 108. Nexans Overhead Covered Conductor Product Portfolios and Specifications

Table 109. Nexans Overhead Covered Conductor Sales (K Units), Revenue (\$ Million),

Price (US\$/Unit) and Gross Margin (2018-2023)

Table 110. Nexans Main Business

Table 111. Nexans Latest Developments

Table 112. Tongda Basic Information, Overhead Covered Conductor Manufacturing

Base, Sales Area and Its Competitors

Table 113. Tongda Overhead Covered Conductor Product Portfolios and Specifications

Table 114. Tongda Overhead Covered Conductor Sales (K Units), Revenue (\$ Million),

Price (US\$/Unit) and Gross Margin (2018-2023)



Table 115. Tongda Main Business

Table 116. Tongda Latest Developments

Table 117. SWCC Basic Information, Overhead Covered Conductor Manufacturing

Base, Sales Area and Its Competitors

Table 118. SWCC Overhead Covered Conductor Product Portfolios and Specifications

Table 119. SWCC Overhead Covered Conductor Sales (K Units), Revenue (\$ Million),

Price (US\$/Unit) and Gross Margin (2018-2023)

Table 120. SWCC Main Business

Table 121. SWCC Latest Developments

Table 122. Oman Cables Basic Information, Overhead Covered Conductor

Manufacturing Base, Sales Area and Its Competitors

Table 123. Oman Cables Overhead Covered Conductor Product Portfolios and Specifications

Table 124. Oman Cables Overhead Covered Conductor Sales (K Units), Revenue (\$

Million), Price (US\$/Unit) and Gross Margin (2018-2023)

Table 125. Oman Cables Main Business

Table 126. Oman Cables Latest Developments

Table 127. Bekaert Basic Information, Overhead Covered Conductor Manufacturing

Base, Sales Area and Its Competitors

Table 128. Bekaert Overhead Covered Conductor Product Portfolios and Specifications

Table 129. Bekaert Overhead Covered Conductor Sales (K Units), Revenue (\$ Million),

Price (US\$/Unit) and Gross Margin (2018-2023)

Table 130. Bekaert Main Business

Table 131. Bekaert Latest Developments

Table 132. Hengtong Group Basic Information, Overhead Covered Conductor

Manufacturing Base, Sales Area and Its Competitors

Table 133. Hengtong Group Overhead Covered Conductor Product Portfolios and Specifications

Table 134. Hengtong Group Overhead Covered Conductor Sales (K Units), Revenue (\$

Million), Price (US\$/Unit) and Gross Margin (2018-2023)

Table 135. Hengtong Group Main Business

Table 136. Hengtong Group Latest Developments

Table 137. 3M Basic Information, Overhead Covered Conductor Manufacturing Base,

Sales Area and Its Competitors

Table 138. 3M Overhead Covered Conductor Product Portfolios and Specifications

Table 139. 3M Overhead Covered Conductor Sales (K Units), Revenue (\$ Million), Price

(US\$/Unit) and Gross Margin (2018-2023)

Table 140. 3M Main Business

Table 141. 3M Latest Developments



Table 142. Diamond Power Infrastructure Basic Information, Overhead Covered

Conductor Manufacturing Base, Sales Area and Its Competitors

Table 143. Diamond Power Infrastructure Overhead Covered Conductor Product

Portfolios and Specifications

Table 144. Diamond Power Infrastructure Overhead Covered Conductor Sales (K

Units), Revenue (\$ Million), Price (US\$/Unit) and Gross Margin (2018-2023)

Table 145. Diamond Power Infrastructure Main Business

Table 146. Diamond Power Infrastructure Latest Developments

Table 147. LAMIFIL Basic Information, Overhead Covered Conductor Manufacturing

Base, Sales Area and Its Competitors

Table 148. LAMIFIL Overhead Covered Conductor Product Portfolios and Specifications

Table 149. LAMIFIL Overhead Covered Conductor Sales (K Units), Revenue (\$ Million),

Price (US\$/Unit) and Gross Margin (2018-2023)

Table 150. LAMIFIL Main Business

Table 151. LAMIFIL Latest Developments

Table 152. Midal Basic Information, Overhead Covered Conductor Manufacturing Base,

Sales Area and Its Competitors

Table 153. Midal Overhead Covered Conductor Product Portfolios and Specifications

Table 154. Midal Overhead Covered Conductor Sales (K Units), Revenue (\$ Million),

Price (US\$/Unit) and Gross Margin (2018-2023)

Table 155. Midal Main Business

Table 156. Midal Latest Developments

Table 157. LUMPI BERNDORF Basic Information, Overhead Covered Conductor

Manufacturing Base, Sales Area and Its Competitors

Table 158. LUMPI BERNDORF Overhead Covered Conductor Product Portfolios and

Specifications

Table 159. LUMPI BERNDORF Overhead Covered Conductor Sales (K Units),

Revenue (\$ Million), Price (US\$/Unit) and Gross Margin (2018-2023)

Table 160. LUMPI BERNDORF Main Business

Table 161. LUMPI BERNDORF Latest Developments

Table 162. CTC Basic Information, Overhead Covered Conductor Manufacturing Base,

Sales Area and Its Competitors

Table 163. CTC Overhead Covered Conductor Product Portfolios and Specifications

Table 164. CTC Overhead Covered Conductor Sales (K Units), Revenue (\$ Million),

Price (US\$/Unit) and Gross Margin (2018-2023)

Table 165. CTC Main Business

Table 166. CTC Latest Developments

Table 167. Eland Cables Basic Information, Overhead Covered Conductor

Manufacturing Base, Sales Area and Its Competitors



Table 168. Eland Cables Overhead Covered Conductor Product Portfolios and Specifications

Table 169. Eland Cables Overhead Covered Conductor Sales (K Units), Revenue (\$ Million), Price (US\$/Unit) and Gross Margin (2018-2023)

Table 170. Eland Cables Main Business

Table 171. Eland Cables Latest Developments

Table 172. Kelani Basic Information, Overhead Covered Conductor Manufacturing

Base, Sales Area and Its Competitors

Table 173. Kelani Overhead Covered Conductor Product Portfolios and Specifications

Table 174. Kelani Overhead Covered Conductor Sales (K Units), Revenue (\$ Million),

Price (US\$/Unit) and Gross Margin (2018-2023)

Table 175. Kelani Main Business

Table 176. Kelani Latest Developments

Table 177. Jeddah Basic Information, Overhead Covered Conductor Manufacturing

Base, Sales Area and Its Competitors

Table 178. Jeddah Overhead Covered Conductor Product Portfolios and Specifications

Table 179. Jeddah Overhead Covered Conductor Sales (K Units), Revenue (\$ Million),

Price (US\$/Unit) and Gross Margin (2018-2023)

Table 180. Jeddah Main Business

Table 181. Jeddah Latest Developments

Table 182. CABCON Basic Information, Overhead Covered Conductor Manufacturing

Base, Sales Area and Its Competitors

Table 183. CABCON Overhead Covered Conductor Product Portfolios and

Specifications

Table 184. CABCON Overhead Covered Conductor Sales (K Units), Revenue (\$

Million), Price (US\$/Unit) and Gross Margin (2018-2023)

Table 185. CABCON Main Business

Table 186. CABCON Latest Developments

Table 187. Galaxy Basic Information, Overhead Covered Conductor Manufacturing

Base, Sales Area and Its Competitors

Table 188. Galaxy Overhead Covered Conductor Product Portfolios and Specifications

Table 189. Galaxy Overhead Covered Conductor Sales (K Units), Revenue (\$ Million),

Price (US\$/Unit) and Gross Margin (2018-2023)

Table 190. Galaxy Main Business

Table 191. Galaxy Latest Developments

Table 192. Alcon Basic Information, Overhead Covered Conductor Manufacturing Base,

Sales Area and Its Competitors

Table 193. Alcon Overhead Covered Conductor Product Portfolios and Specifications

Table 194. Alcon Overhead Covered Conductor Sales (K Units), Revenue (\$ Million),



Price (US\$/Unit) and Gross Margin (2018-2023)

Table 195. Alcon Main Business

Table 196. Alcon Latest Developments



List Of Figures

LIST OF FIGURES

- Figure 1. Picture of Overhead Covered Conductor
- Figure 2. Overhead Covered Conductor Report Years Considered
- Figure 3. Research Objectives
- Figure 4. Research Methodology
- Figure 5. Research Process and Data Source
- Figure 6. Global Overhead Covered Conductor Sales Growth Rate 2018-2029 (K Units)
- Figure 7. Global Overhead Covered Conductor Revenue Growth Rate 2018-2029 (\$ Millions)
- Figure 8. Overhead Covered Conductor Sales by Region (2018, 2022 & 2029) & (\$ Millions)
- Figure 9. Product Picture of ACSR
- Figure 10. Product Picture of AAAC
- Figure 11. Product Picture of ACAR
- Figure 12. Product Picture of AACSR
- Figure 13. Product Picture of AAC
- Figure 14. Product Picture of Others
- Figure 15. Global Overhead Covered Conductor Sales Market Share by Type in 2022
- Figure 16. Global Overhead Covered Conductor Revenue Market Share by Type (2018-2023)
- Figure 17. Overhead Covered Conductor Consumed in Low Pressure (less than 1kv)
- Figure 18. Global Overhead Covered Conductor Market: Low Pressure (less than 1kv) (2018-2023) & (K Units)
- Figure 19. Overhead Covered Conductor Consumed in Middle Pressure (1-69 kV)
- Figure 20. Global Overhead Covered Conductor Market: Middle Pressure (1-69 kV) (2018-2023) & (K Units)
- Figure 21. Overhead Covered Conductor Consumed in High Pressure (69-345 kV)
- Figure 22. Global Overhead Covered Conductor Market: High Pressure (69-345 kV) (2018-2023) & (K Units)
- Figure 23. Overhead Covered Conductor Consumed in Extra-high Pressure (345-800 kV)
- Figure 24. Global Overhead Covered Conductor Market: Extra-high Pressure (345-800 kV) (2018-2023) & (K Units)
- Figure 25. Overhead Covered Conductor Consumed in Ultra-high Pressure (>800 kV)
- Figure 26. Global Overhead Covered Conductor Market: Ultra-high Pressure (>800 kV) (2018-2023) & (K Units)



- Figure 27. Global Overhead Covered Conductor Sales Market Share by Application (2022)
- Figure 28. Global Overhead Covered Conductor Revenue Market Share by Application in 2022
- Figure 29. Overhead Covered Conductor Sales Market by Company in 2022 (K Units)
- Figure 30. Global Overhead Covered Conductor Sales Market Share by Company in 2022
- Figure 31. Overhead Covered Conductor Revenue Market by Company in 2022 (\$ Million)
- Figure 32. Global Overhead Covered Conductor Revenue Market Share by Company in 2022
- Figure 33. Global Overhead Covered Conductor Sales Market Share by Geographic Region (2018-2023)
- Figure 34. Global Overhead Covered Conductor Revenue Market Share by Geographic Region in 2022
- Figure 35. Americas Overhead Covered Conductor Sales 2018-2023 (K Units)
- Figure 36. Americas Overhead Covered Conductor Revenue 2018-2023 (\$ Millions)
- Figure 37. APAC Overhead Covered Conductor Sales 2018-2023 (K Units)
- Figure 38. APAC Overhead Covered Conductor Revenue 2018-2023 (\$ Millions)
- Figure 39. Europe Overhead Covered Conductor Sales 2018-2023 (K Units)
- Figure 40. Europe Overhead Covered Conductor Revenue 2018-2023 (\$ Millions)
- Figure 41. Middle East & Africa Overhead Covered Conductor Sales 2018-2023 (K Units)
- Figure 42. Middle East & Africa Overhead Covered Conductor Revenue 2018-2023 (\$ Millions)
- Figure 43. Americas Overhead Covered Conductor Sales Market Share by Country in 2022
- Figure 44. Americas Overhead Covered Conductor Revenue Market Share by Country in 2022
- Figure 45. Americas Overhead Covered Conductor Sales Market Share by Type (2018-2023)
- Figure 46. Americas Overhead Covered Conductor Sales Market Share by Application (2018-2023)
- Figure 47. United States Overhead Covered Conductor Revenue Growth 2018-2023 (\$ Millions)
- Figure 48. Canada Overhead Covered Conductor Revenue Growth 2018-2023 (\$ Millions)
- Figure 49. Mexico Overhead Covered Conductor Revenue Growth 2018-2023 (\$ Millions)



- Figure 50. Brazil Overhead Covered Conductor Revenue Growth 2018-2023 (\$ Millions)
- Figure 51. APAC Overhead Covered Conductor Sales Market Share by Region in 2022
- Figure 52. APAC Overhead Covered Conductor Revenue Market Share by Regions in 2022
- Figure 53. APAC Overhead Covered Conductor Sales Market Share by Type (2018-2023)
- Figure 54. APAC Overhead Covered Conductor Sales Market Share by Application (2018-2023)
- Figure 55. China Overhead Covered Conductor Revenue Growth 2018-2023 (\$ Millions)
- Figure 56. Japan Overhead Covered Conductor Revenue Growth 2018-2023 (\$ Millions)
- Figure 57. South Korea Overhead Covered Conductor Revenue Growth 2018-2023 (\$ Millions)
- Figure 58. Southeast Asia Overhead Covered Conductor Revenue Growth 2018-2023 (\$ Millions)
- Figure 59. India Overhead Covered Conductor Revenue Growth 2018-2023 (\$ Millions)
- Figure 60. Australia Overhead Covered Conductor Revenue Growth 2018-2023 (\$ Millions)
- Figure 61. China Taiwan Overhead Covered Conductor Revenue Growth 2018-2023 (\$ Millions)
- Figure 62. Europe Overhead Covered Conductor Sales Market Share by Country in 2022
- Figure 63. Europe Overhead Covered Conductor Revenue Market Share by Country in 2022
- Figure 64. Europe Overhead Covered Conductor Sales Market Share by Type (2018-2023)
- Figure 65. Europe Overhead Covered Conductor Sales Market Share by Application (2018-2023)
- Figure 66. Germany Overhead Covered Conductor Revenue Growth 2018-2023 (\$ Millions)
- Figure 67. France Overhead Covered Conductor Revenue Growth 2018-2023 (\$ Millions)
- Figure 68. UK Overhead Covered Conductor Revenue Growth 2018-2023 (\$ Millions)
- Figure 69. Italy Overhead Covered Conductor Revenue Growth 2018-2023 (\$ Millions)
- Figure 70. Russia Overhead Covered Conductor Revenue Growth 2018-2023 (\$ Millions)
- Figure 71. Middle East & Africa Overhead Covered Conductor Sales Market Share by Country in 2022
- Figure 72. Middle East & Africa Overhead Covered Conductor Revenue Market Share



by Country in 2022

Figure 73. Middle East & Africa Overhead Covered Conductor Sales Market Share by Type (2018-2023)

Figure 74. Middle East & Africa Overhead Covered Conductor Sales Market Share by Application (2018-2023)

Figure 75. Egypt Overhead Covered Conductor Revenue Growth 2018-2023 (\$ Millions)

Figure 76. South Africa Overhead Covered Conductor Revenue Growth 2018-2023 (\$ Millions)

Figure 77. Israel Overhead Covered Conductor Revenue Growth 2018-2023 (\$ Millions)

Figure 78. Turkey Overhead Covered Conductor Revenue Growth 2018-2023 (\$ Millions)

Figure 79. GCC Country Overhead Covered Conductor Revenue Growth 2018-2023 (\$ Millions)

Figure 80. Manufacturing Cost Structure Analysis of Overhead Covered Conductor in 2022

Figure 81. Manufacturing Process Analysis of Overhead Covered Conductor

Figure 82. Industry Chain Structure of Overhead Covered Conductor

Figure 83. Channels of Distribution

Figure 84. Global Overhead Covered Conductor Sales Market Forecast by Region (2024-2029)

Figure 85. Global Overhead Covered Conductor Revenue Market Share Forecast by Region (2024-2029)

Figure 86. Global Overhead Covered Conductor Sales Market Share Forecast by Type (2024-2029)

Figure 87. Global Overhead Covered Conductor Revenue Market Share Forecast by Type (2024-2029)

Figure 88. Global Overhead Covered Conductor Sales Market Share Forecast by Application (2024-2029)

Figure 89. Global Overhead Covered Conductor Revenue Market Share Forecast by Application (2024-2029)



I would like to order

Product name: Global Overhead Covered Conductor Market Growth 2023-2029

Product link: https://marketpublishers.com/r/G786583796B3EN.html

Price: US\$ 3,660.00 (Single User License / Electronic Delivery)

If you want to order Corporate License or Hard Copy, please, contact our Customer

Service:

info@marketpublishers.com

Payment

To pay by Credit Card (Visa, MasterCard, American Express, PayPal), please, click button on product page https://marketpublishers.com/r/G786583796B3EN.html

To pay by Wire Transfer, please, fill in your contact details in the form below:

First name:	
Last name:	
Email:	
Company:	
Address:	
City:	
Zip code:	
Country:	
Tel:	
Fax:	
Your message:	
	**All fields are required
	Custumer signature

To place an order via fax simply print this form, fill in the information below and fax the completed form to +44 20 7900 3970

& Conditions at https://marketpublishers.com/docs/terms.html

Please, note that by ordering from marketpublishers.com you are agreeing to our Terms