

# **Global Outfield Gloves Market Growth 2023-2029**

https://marketpublishers.com/r/G9D0D373DABFEN.html

Date: November 2023

Pages: 115

Price: US\$ 3,660.00 (Single User License)

ID: G9D0D373DABFEN

## **Abstracts**

The report requires updating with new data and is sent in 48 hours after order is placed.

According to our LPI (LP Information) latest study, the global Outfield Gloves market size was valued at US\$ million in 2022. With growing demand in downstream market, the Outfield Gloves is forecast to a readjusted size of US\$ million by 2029 with a CAGR of % during review period.

The research report highlights the growth potential of the global Outfield Gloves market. Outfield Gloves are expected to show stable growth in the future market. However, product differentiation, reducing costs, and supply chain optimization remain crucial for the widespread adoption of Outfield Gloves. Market players need to invest in research and development, forge strategic partnerships, and align their offerings with evolving consumer preferences to capitalize on the immense opportunities presented by the Outfield Gloves market.

Outfield gloves feature a deeper pocket that prioritizes securing the ball after the catch. Outfield gloves are usually quite long with deep pockets to help catch fly balls on the run or in a dive, and to keep outfielders from having to bend down as far to field a ground ball. These gloves typically have 12-to-12+3?4-inch (305–324 mm) patterns, measured from wrist to the tip. They are frequently worn-in differently from those of infielders, with a flatter squeeze rather than the infielder's rounded style.

## Key Features:

The report on Outfield Gloves market reflects various aspects and provide valuable insights into the industry.

Market Size and Growth: The research report provide an overview of the current size



and growth of the Outfield Gloves market. It may include historical data, market segmentation by Type (e.g., 12.25', 12.75'), and regional breakdowns.

Market Drivers and Challenges: The report can identify and analyse the factors driving the growth of the Outfield Gloves market, such as government regulations, environmental concerns, technological advancements, and changing consumer preferences. It can also highlight the challenges faced by the industry, including infrastructure limitations, range anxiety, and high upfront costs.

Competitive Landscape: The research report provides analysis of the competitive landscape within the Outfield Gloves market. It includes profiles of key players, their market share, strategies, and product offerings. The report can also highlight emerging players and their potential impact on the market.

Technological Developments: The research report can delve into the latest technological developments in the Outfield Gloves industry. This include advancements in Outfield Gloves technology, Outfield Gloves new entrants, Outfield Gloves new investment, and other innovations that are shaping the future of Outfield Gloves.

Downstream Procumbent Preference: The report can shed light on customer procumbent behaviour and adoption trends in the Outfield Gloves market. It includes factors influencing customer 'purchasing decisions, preferences for Outfield Gloves product.

Government Policies and Incentives: The research report analyse the impact of government policies and incentives on the Outfield Gloves market. This may include an assessment of regulatory frameworks, subsidies, tax incentives, and other measures aimed at promoting Outfield Gloves market. The report also evaluates the effectiveness of these policies in driving market growth.

Environmental Impact and Sustainability: The research report assess the environmental impact and sustainability aspects of the Outfield Gloves market.

Market Forecasts and Future Outlook: Based on the analysis conducted, the research report provide market forecasts and outlook for the Outfield Gloves industry. This includes projections of market size, growth rates, regional trends, and predictions on technological advancements and policy developments.

Recommendations and Opportunities: The report conclude with recommendations for



industry stakeholders, policymakers, and investors. It highlights potential opportunities for market players to capitalize on emerging trends, overcome challenges, and contribute to the growth and development of the Outfield Gloves market.

## Market Segmentation:

Outfield Gloves market is split by Type and by Application. For the period 2018-2029,



Brazil



APAC		
	China	
	Japan	
	Korea	
	Southeast Asia	
	India	
	Australia	
Europe		
	Germany	
	France	
	UK	
	Italy	
	Russia	
Middle East & Africa		
	Egypt	
	South Africa	
	Israel	
	Turkey	
	GCC Countries	



The below companies that are profiled have been selected based on inputs gathered from primary experts and analyzing the company's coverage, product portfolio, its market penetration.

Rawlings
Mizuno
Marucci
Wilson
Louisville Slugger
Easton
Nike
All-Star
True Temper Sports
Akadema
Spalding
Warstic
Nokona
SSK

Key Questions Addressed in this Report

What is the 10-year outlook for the global Outfield Gloves market?

What factors are driving Outfield Gloves market growth, globally and by region?



Which technologies are poised for the fastest growth by market and region?

How do Outfield Gloves market opportunities vary by end market size?

How does Outfield Gloves break out type, application?



## **Contents**

The report requires updating with new data and is sent in 48 hours after order is placed.

According to our LPI (LP Information) latest study, the global Outfield Gloves market size was valued at US\$ million in 2022. With growing demand in downstream market, the Outfield Gloves is forecast to a readjusted size of US\$ million by 2029 with a CAGR of % during review period.

The research report highlights the growth potential of the global Outfield Gloves market. Outfield Gloves are expected to show stable growth in the future market. However, product differentiation, reducing costs, and supply chain optimization remain crucial for the widespread adoption of Outfield Gloves. Market players need to invest in research and development, forge strategic partnerships, and align their offerings with evolving consumer preferences to capitalize on the immense opportunities presented by the Outfield Gloves market.

Outfield gloves feature a deeper pocket that prioritizes securing the ball after the catch. Outfield gloves are usually quite long with deep pockets to help catch fly balls on the run or in a dive, and to keep outfielders from having to bend down as far to field a ground ball. These gloves typically have 12-to-12+3?4-inch (305–324 mm) patterns, measured from wrist to the tip. They are frequently worn-in differently from those of infielders, with a flatter squeeze rather than the infielder's rounded style.

#### Key Features:

The report on Outfield Gloves market reflects various aspects and provide valuable insights into the industry.

Market Size and Growth: The research report provide an overview of the current size and growth of the Outfield Gloves market. It may include historical data, market segmentation by Type (e.g., 12.25', 12.75'), and regional breakdowns.

Market Drivers and Challenges: The report can identify and analyse the factors driving the growth of the Outfield Gloves market, such as government regulations, environmental concerns, technological advancements, and changing consumer preferences. It can also highlight the challenges faced by the industry, including infrastructure limitations, range anxiety, and high upfront costs.



Competitive Landscape: The research report provides analysis of the competitive landscape within the Outfield Gloves market. It includes profiles of key players, their market share, strategies, and product offerings. The report can also highlight emerging players and their potential impact on the market.

Technological Developments: The research report can delve into the latest technological developments in the Outfield Gloves industry. This include advancements in Outfield Gloves technology, Outfield Gloves new entrants, Outfield Gloves new investment, and other innovations that are shaping the future of Outfield Gloves.

Downstream Procumbent Preference: The report can shed light on customer procumbent behaviour and adoption trends in the Outfield Gloves market. It includes factors influencing customer 'purchasing decisions, preferences for Outfield Gloves product.

Government Policies and Incentives: The research report analyse the impact of government policies and incentives on the Outfield Gloves market. This may include an assessment of regulatory frameworks, subsidies, tax incentives, and other measures aimed at promoting Outfield Gloves market. The report also evaluates the effectiveness of these policies in driving market growth.

Environmental Impact and Sustainability: The research report assess the environmental impact and sustainability aspects of the Outfield Gloves market.

Market Forecasts and Future Outlook: Based on the analysis conducted, the research report provide market forecasts and outlook for the Outfield Gloves industry. This includes projections of market size, growth rates, regional trends, and predictions on technological advancements and policy developments.

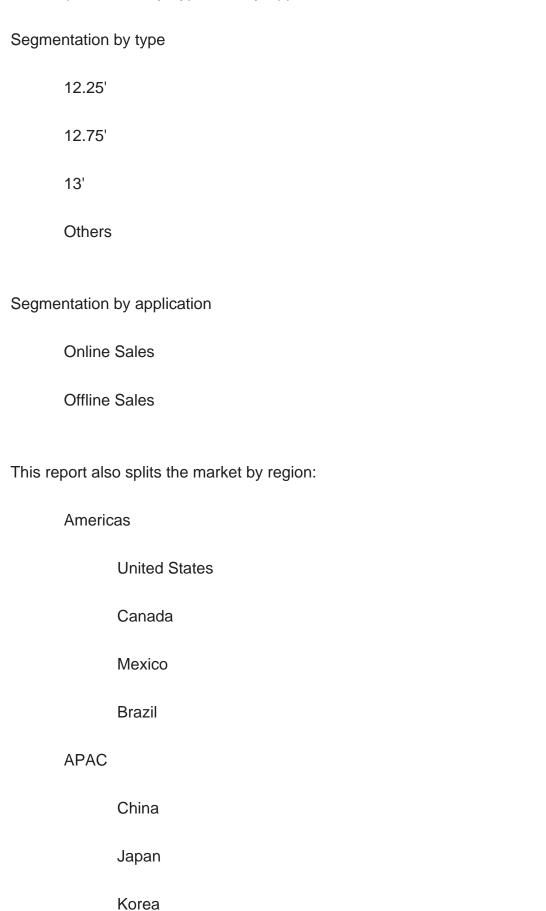
Recommendations and Opportunities: The report conclude with recommendations for industry stakeholders, policymakers, and investors. It highlights potential opportunities for market players to capitalize on emerging trends, overcome challenges, and contribute to the growth and development of the Outfield Gloves market.

## Market Segmentation:


Outfield Gloves market is split by Type and by Application. For the period 2018-2029, the growth among segments provides accurate calculations and forecasts for



consumption value by Type, and by Application in terms of volume and value.





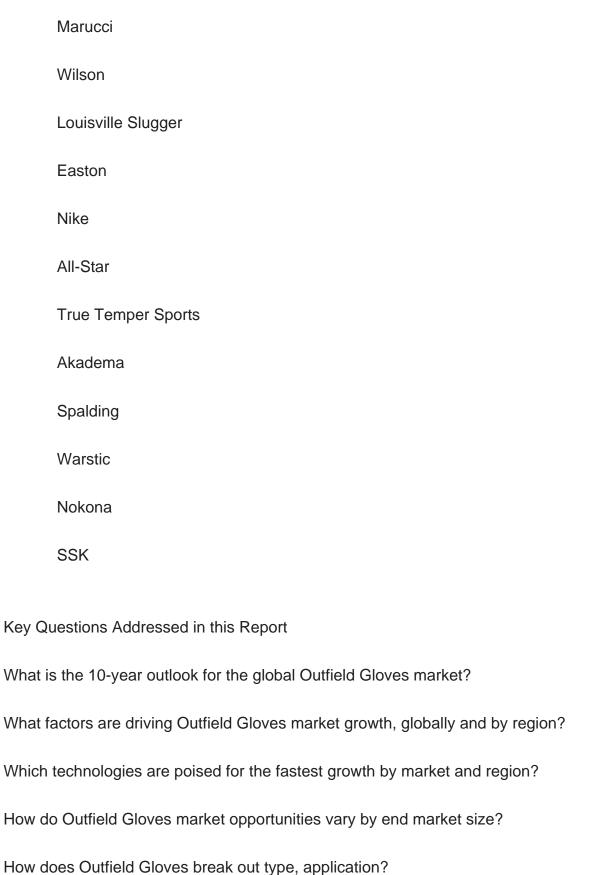


The below companies that are profiled have been selected based on inputs gathered from primary experts and analyzing the company's coverage, product portfolio, its market penetration.

Rawlings

Mizuno







## **List Of Tables**

#### LIST OF TABLES

- Table 1. Outfield Gloves Annual Sales CAGR by Geographic Region (2018, 2022 &
- 2029) & (\$ millions)
- Table 2. Outfield Gloves Annual Sales CAGR by Country/Region (2018, 2022 & 2029) & (\$ millions)
- Table 3. Major Players of 12.25'
- Table 4. Major Players of 12.75'
- Table 5. Major Players of 13'
- Table 6. Major Players of Others
- Table 7. Global Outfield Gloves Sales by Type (2018-2023) & (K Units)
- Table 8. Global Outfield Gloves Sales Market Share by Type (2018-2023)
- Table 9. Global Outfield Gloves Revenue by Type (2018-2023) & (\$ million)
- Table 10. Global Outfield Gloves Revenue Market Share by Type (2018-2023)
- Table 11. Global Outfield Gloves Sale Price by Type (2018-2023) & (US\$/Unit)
- Table 12. Global Outfield Gloves Sales by Application (2018-2023) & (K Units)
- Table 13. Global Outfield Gloves Sales Market Share by Application (2018-2023)
- Table 14. Global Outfield Gloves Revenue by Application (2018-2023)
- Table 15. Global Outfield Gloves Revenue Market Share by Application (2018-2023)
- Table 16. Global Outfield Gloves Sale Price by Application (2018-2023) & (US\$/Unit)
- Table 17. Global Outfield Gloves Sales by Company (2018-2023) & (K Units)
- Table 18. Global Outfield Gloves Sales Market Share by Company (2018-2023)
- Table 19. Global Outfield Gloves Revenue by Company (2018-2023) (\$ Millions)
- Table 20. Global Outfield Gloves Revenue Market Share by Company (2018-2023)
- Table 21. Global Outfield Gloves Sale Price by Company (2018-2023) & (US\$/Unit)
- Table 22. Key Manufacturers Outfield Gloves Producing Area Distribution and Sales Area
- Table 23. Players Outfield Gloves Products Offered
- Table 24. Outfield Gloves Concentration Ratio (CR3, CR5 and CR10) & (2018-2023)
- Table 25. New Products and Potential Entrants
- Table 26. Mergers & Acquisitions, Expansion
- Table 27. Global Outfield Gloves Sales by Geographic Region (2018-2023) & (K Units)
- Table 28. Global Outfield Gloves Sales Market Share Geographic Region (2018-2023)
- Table 29. Global Outfield Gloves Revenue by Geographic Region (2018-2023) & (\$ millions)
- Table 30. Global Outfield Gloves Revenue Market Share by Geographic Region (2018-2023)



- Table 31. Global Outfield Gloves Sales by Country/Region (2018-2023) & (K Units)
- Table 32. Global Outfield Gloves Sales Market Share by Country/Region (2018-2023)
- Table 33. Global Outfield Gloves Revenue by Country/Region (2018-2023) & (\$ millions)
- Table 34. Global Outfield Gloves Revenue Market Share by Country/Region (2018-2023)
- Table 35. Americas Outfield Gloves Sales by Country (2018-2023) & (K Units)
- Table 36. Americas Outfield Gloves Sales Market Share by Country (2018-2023)
- Table 37. Americas Outfield Gloves Revenue by Country (2018-2023) & (\$ Millions)
- Table 38. Americas Outfield Gloves Revenue Market Share by Country (2018-2023)
- Table 39. Americas Outfield Gloves Sales by Type (2018-2023) & (K Units)
- Table 40. Americas Outfield Gloves Sales by Application (2018-2023) & (K Units)
- Table 41. APAC Outfield Gloves Sales by Region (2018-2023) & (K Units)
- Table 42. APAC Outfield Gloves Sales Market Share by Region (2018-2023)
- Table 43. APAC Outfield Gloves Revenue by Region (2018-2023) & (\$ Millions)
- Table 44. APAC Outfield Gloves Revenue Market Share by Region (2018-2023)
- Table 45. APAC Outfield Gloves Sales by Type (2018-2023) & (K Units)
- Table 46. APAC Outfield Gloves Sales by Application (2018-2023) & (K Units)
- Table 47. Europe Outfield Gloves Sales by Country (2018-2023) & (K Units)
- Table 48. Europe Outfield Gloves Sales Market Share by Country (2018-2023)
- Table 49. Europe Outfield Gloves Revenue by Country (2018-2023) & (\$ Millions)
- Table 50. Europe Outfield Gloves Revenue Market Share by Country (2018-2023)
- Table 51. Europe Outfield Gloves Sales by Type (2018-2023) & (K Units)
- Table 52. Europe Outfield Gloves Sales by Application (2018-2023) & (K Units)
- Table 53. Middle East & Africa Outfield Gloves Sales by Country (2018-2023) & (K Units)
- Table 54. Middle East & Africa Outfield Gloves Sales Market Share by Country (2018-2023)
- Table 55. Middle East & Africa Outfield Gloves Revenue by Country (2018-2023) & (\$ Millions)
- Table 56. Middle East & Africa Outfield Gloves Revenue Market Share by Country (2018-2023)
- Table 57. Middle East & Africa Outfield Gloves Sales by Type (2018-2023) & (K Units)
- Table 58. Middle East & Africa Outfield Gloves Sales by Application (2018-2023) & (K Units)
- Table 59. Key Market Drivers & Growth Opportunities of Outfield Gloves
- Table 60. Key Market Challenges & Risks of Outfield Gloves
- Table 61. Key Industry Trends of Outfield Gloves
- Table 62. Outfield Gloves Raw Material



- Table 63. Key Suppliers of Raw Materials
- Table 64. Outfield Gloves Distributors List
- Table 65. Outfield Gloves Customer List
- Table 66. Global Outfield Gloves Sales Forecast by Region (2024-2029) & (K Units)
- Table 67. Global Outfield Gloves Revenue Forecast by Region (2024-2029) & (\$ millions)
- Table 68. Americas Outfield Gloves Sales Forecast by Country (2024-2029) & (K Units)
- Table 69. Americas Outfield Gloves Revenue Forecast by Country (2024-2029) & (\$ millions)
- Table 70. APAC Outfield Gloves Sales Forecast by Region (2024-2029) & (K Units)
- Table 71. APAC Outfield Gloves Revenue Forecast by Region (2024-2029) & (\$ millions)
- Table 72. Europe Outfield Gloves Sales Forecast by Country (2024-2029) & (K Units)
- Table 73. Europe Outfield Gloves Revenue Forecast by Country (2024-2029) & (\$ millions)
- Table 74. Middle East & Africa Outfield Gloves Sales Forecast by Country (2024-2029) & (K Units)
- Table 75. Middle East & Africa Outfield Gloves Revenue Forecast by Country (2024-2029) & (\$ millions)
- Table 76. Global Outfield Gloves Sales Forecast by Type (2024-2029) & (K Units)
- Table 77. Global Outfield Gloves Revenue Forecast by Type (2024-2029) & (\$ Millions)
- Table 78. Global Outfield Gloves Sales Forecast by Application (2024-2029) & (K Units)
- Table 79. Global Outfield Gloves Revenue Forecast by Application (2024-2029) & (\$ Millions)
- Table 80. Rawlings Basic Information, Outfield Gloves Manufacturing Base, Sales Area and Its Competitors
- Table 81. Rawlings Outfield Gloves Product Portfolios and Specifications
- Table 82. Rawlings Outfield Gloves Sales (K Units), Revenue (\$ Million), Price (US\$/Unit) and Gross Margin (2018-2023)
- Table 83. Rawlings Main Business
- Table 84. Rawlings Latest Developments
- Table 85. Mizuno Basic Information, Outfield Gloves Manufacturing Base, Sales Area and Its Competitors
- Table 86. Mizuno Outfield Gloves Product Portfolios and Specifications
- Table 87. Mizuno Outfield Gloves Sales (K Units), Revenue (\$ Million), Price (US\$/Unit) and Gross Margin (2018-2023)
- Table 88. Mizuno Main Business
- Table 89. Mizuno Latest Developments
- Table 90. Marucci Basic Information, Outfield Gloves Manufacturing Base, Sales Area



and Its Competitors

Table 91. Marucci Outfield Gloves Product Portfolios and Specifications

Table 92. Marucci Outfield Gloves Sales (K Units), Revenue (\$ Million), Price (US\$/Unit) and Gross Margin (2018-2023)

Table 93. Marucci Main Business

Table 94. Marucci Latest Developments

Table 95. Wilson Basic Information, Outfield Gloves Manufacturing Base, Sales Area and Its Competitors

Table 96. Wilson Outfield Gloves Product Portfolios and Specifications

Table 97. Wilson Outfield Gloves Sales (K Units), Revenue (\$ Million), Price (US\$/Unit) and Gross Margin (2018-2023)

Table 98. Wilson Main Business

Table 99. Wilson Latest Developments

Table 100. Louisville Slugger Basic Information, Outfield Gloves Manufacturing Base, Sales Area and Its Competitors

Table 101. Louisville Slugger Outfield Gloves Product Portfolios and Specifications

Table 102. Louisville Slugger Outfield Gloves Sales (K Units), Revenue (\$ Million), Price (US\$/Unit) and Gross Margin (2018-2023)

Table 103. Louisville Slugger Main Business

Table 104. Louisville Slugger Latest Developments

Table 105. Easton Basic Information, Outfield Gloves Manufacturing Base, Sales Area and Its Competitors

Table 106. Easton Outfield Gloves Product Portfolios and Specifications

Table 107. Easton Outfield Gloves Sales (K Units), Revenue (\$ Million), Price

(US\$/Unit) and Gross Margin (2018-2023)

Table 108. Easton Main Business

Table 109. Easton Latest Developments

Table 110. Nike Basic Information, Outfield Gloves Manufacturing Base, Sales Area and Its Competitors

Table 111. Nike Outfield Gloves Product Portfolios and Specifications

Table 112. Nike Outfield Gloves Sales (K Units), Revenue (\$ Million), Price (US\$/Unit) and Gross Margin (2018-2023)

Table 113. Nike Main Business

Table 114. Nike Latest Developments

Table 115. All-Star Basic Information, Outfield Gloves Manufacturing Base, Sales Area and Its Competitors

Table 116. All-Star Outfield Gloves Product Portfolios and Specifications

Table 117. All-Star Outfield Gloves Sales (K Units), Revenue (\$ Million), Price

(US\$/Unit) and Gross Margin (2018-2023)



- Table 118. All-Star Main Business
- Table 119. All-Star Latest Developments
- Table 120. True Temper Sports Basic Information, Outfield Gloves Manufacturing Base,
- Sales Area and Its Competitors
- Table 121. True Temper Sports Outfield Gloves Product Portfolios and Specifications
- Table 122. True Temper Sports Outfield Gloves Sales (K Units), Revenue (\$ Million),
- Price (US\$/Unit) and Gross Margin (2018-2023)
- Table 123. True Temper Sports Main Business
- Table 124. True Temper Sports Latest Developments
- Table 125. Akadema Basic Information, Outfield Gloves Manufacturing Base, Sales
- Area and Its Competitors
- Table 126. Akadema Outfield Gloves Product Portfolios and Specifications
- Table 127. Akadema Outfield Gloves Sales (K Units), Revenue (\$ Million), Price
- (US\$/Unit) and Gross Margin (2018-2023)
- Table 128. Akadema Main Business
- Table 129. Akadema Latest Developments
- Table 130. Spalding Basic Information, Outfield Gloves Manufacturing Base, Sales Area and Its Competitors
- Table 131. Spalding Outfield Gloves Product Portfolios and Specifications
- Table 132. Spalding Outfield Gloves Sales (K Units), Revenue (\$ Million), Price
- (US\$/Unit) and Gross Margin (2018-2023)
- Table 133. Spalding Main Business
- Table 134. Spalding Latest Developments
- Table 135. Warstic Basic Information, Outfield Gloves Manufacturing Base, Sales Area and Its Competitors
- Table 136. Warstic Outfield Gloves Product Portfolios and Specifications
- Table 137. Warstic Outfield Gloves Sales (K Units), Revenue (\$ Million), Price
- (US\$/Unit) and Gross Margin (2018-2023)
- Table 138. Warstic Main Business
- Table 139. Warstic Latest Developments
- Table 140. Nokona Basic Information, Outfield Gloves Manufacturing Base, Sales Area and Its Competitors
- Table 141. Nokona Outfield Gloves Product Portfolios and Specifications
- Table 142. Nokona Outfield Gloves Sales (K Units), Revenue (\$ Million), Price
- (US\$/Unit) and Gross Margin (2018-2023)
- Table 143. Nokona Main Business
- Table 144. Nokona Latest Developments
- Table 145. SSK Basic Information, Outfield Gloves Manufacturing Base, Sales Area and Its Competitors



Table 146. SSK Outfield Gloves Product Portfolios and Specifications

Table 147. SSK Outfield Gloves Sales (K Units), Revenue (\$ Million), Price (US\$/Unit)

and Gross Margin (2018-2023)

Table 148. SSK Main Business

Table 149. SSK Latest Developments



## **List Of Figures**

#### **LIST OF FIGURES**

- Figure 1. Picture of Outfield Gloves
- Figure 2. Outfield Gloves Report Years Considered
- Figure 3. Research Objectives
- Figure 4. Research Methodology
- Figure 5. Research Process and Data Source
- Figure 6. Global Outfield Gloves Sales Growth Rate 2018-2029 (K Units)
- Figure 7. Global Outfield Gloves Revenue Growth Rate 2018-2029 (\$ Millions)
- Figure 8. Outfield Gloves Sales by Region (2018, 2022 & 2029) & (\$ Millions)
- Figure 9. Product Picture of 12.25'
- Figure 10. Product Picture of 12.75'
- Figure 11. Product Picture of 13'
- Figure 12. Product Picture of Others
- Figure 13. Global Outfield Gloves Sales Market Share by Type in 2022
- Figure 14. Global Outfield Gloves Revenue Market Share by Type (2018-2023)
- Figure 15. Outfield Gloves Consumed in Online Sales
- Figure 16. Global Outfield Gloves Market: Online Sales (2018-2023) & (K Units)
- Figure 17. Outfield Gloves Consumed in Offline Sales
- Figure 18. Global Outfield Gloves Market: Offline Sales (2018-2023) & (K Units)
- Figure 19. Global Outfield Gloves Sales Market Share by Application (2022)
- Figure 20. Global Outfield Gloves Revenue Market Share by Application in 2022
- Figure 21. Outfield Gloves Sales Market by Company in 2022 (K Units)
- Figure 22. Global Outfield Gloves Sales Market Share by Company in 2022
- Figure 23. Outfield Gloves Revenue Market by Company in 2022 (\$ Million)
- Figure 24. Global Outfield Gloves Revenue Market Share by Company in 2022
- Figure 25. Global Outfield Gloves Sales Market Share by Geographic Region (2018-2023)
- Figure 26. Global Outfield Gloves Revenue Market Share by Geographic Region in 2022
- Figure 27. Americas Outfield Gloves Sales 2018-2023 (K Units)
- Figure 28. Americas Outfield Gloves Revenue 2018-2023 (\$ Millions)
- Figure 29. APAC Outfield Gloves Sales 2018-2023 (K Units)
- Figure 30. APAC Outfield Gloves Revenue 2018-2023 (\$ Millions)
- Figure 31. Europe Outfield Gloves Sales 2018-2023 (K Units)
- Figure 32. Europe Outfield Gloves Revenue 2018-2023 (\$ Millions)
- Figure 33. Middle East & Africa Outfield Gloves Sales 2018-2023 (K Units)



- Figure 34. Middle East & Africa Outfield Gloves Revenue 2018-2023 (\$ Millions)
- Figure 35. Americas Outfield Gloves Sales Market Share by Country in 2022
- Figure 36. Americas Outfield Gloves Revenue Market Share by Country in 2022
- Figure 37. Americas Outfield Gloves Sales Market Share by Type (2018-2023)
- Figure 38. Americas Outfield Gloves Sales Market Share by Application (2018-2023)
- Figure 39. United States Outfield Gloves Revenue Growth 2018-2023 (\$ Millions)
- Figure 40. Canada Outfield Gloves Revenue Growth 2018-2023 (\$ Millions)
- Figure 41. Mexico Outfield Gloves Revenue Growth 2018-2023 (\$ Millions)
- Figure 42. Brazil Outfield Gloves Revenue Growth 2018-2023 (\$ Millions)
- Figure 43. APAC Outfield Gloves Sales Market Share by Region in 2022
- Figure 44. APAC Outfield Gloves Revenue Market Share by Regions in 2022
- Figure 45. APAC Outfield Gloves Sales Market Share by Type (2018-2023)
- Figure 46. APAC Outfield Gloves Sales Market Share by Application (2018-2023)
- Figure 47. China Outfield Gloves Revenue Growth 2018-2023 (\$ Millions)
- Figure 48. Japan Outfield Gloves Revenue Growth 2018-2023 (\$ Millions)
- Figure 49. South Korea Outfield Gloves Revenue Growth 2018-2023 (\$ Millions)
- Figure 50. Southeast Asia Outfield Gloves Revenue Growth 2018-2023 (\$ Millions)
- Figure 51. India Outfield Gloves Revenue Growth 2018-2023 (\$ Millions)
- Figure 52. Australia Outfield Gloves Revenue Growth 2018-2023 (\$ Millions)
- Figure 53. China Taiwan Outfield Gloves Revenue Growth 2018-2023 (\$ Millions)
- Figure 54. Europe Outfield Gloves Sales Market Share by Country in 2022
- Figure 55. Europe Outfield Gloves Revenue Market Share by Country in 2022
- Figure 56. Europe Outfield Gloves Sales Market Share by Type (2018-2023)
- Figure 57. Europe Outfield Gloves Sales Market Share by Application (2018-2023)
- Figure 58. Germany Outfield Gloves Revenue Growth 2018-2023 (\$ Millions)
- Figure 59. France Outfield Gloves Revenue Growth 2018-2023 (\$ Millions)
- Figure 60. UK Outfield Gloves Revenue Growth 2018-2023 (\$ Millions)
- Figure 61. Italy Outfield Gloves Revenue Growth 2018-2023 (\$ Millions)
- Figure 62. Russia Outfield Gloves Revenue Growth 2018-2023 (\$ Millions)
- Figure 63. Middle East & Africa Outfield Gloves Sales Market Share by Country in 2022
- Figure 64. Middle East & Africa Outfield Gloves Revenue Market Share by Country in 2022
- Figure 65. Middle East & Africa Outfield Gloves Sales Market Share by Type (2018-2023)
- Figure 66. Middle East & Africa Outfield Gloves Sales Market Share by Application (2018-2023)
- Figure 67. Egypt Outfield Gloves Revenue Growth 2018-2023 (\$ Millions)
- Figure 68. South Africa Outfield Gloves Revenue Growth 2018-2023 (\$ Millions)
- Figure 69. Israel Outfield Gloves Revenue Growth 2018-2023 (\$ Millions)



- Figure 70. Turkey Outfield Gloves Revenue Growth 2018-2023 (\$ Millions)
- Figure 71. GCC Country Outfield Gloves Revenue Growth 2018-2023 (\$ Millions)
- Figure 72. Manufacturing Cost Structure Analysis of Outfield Gloves in 2022
- Figure 73. Manufacturing Process Analysis of Outfield Gloves
- Figure 74. Industry Chain Structure of Outfield Gloves
- Figure 75. Channels of Distribution
- Figure 76. Global Outfield Gloves Sales Market Forecast by Region (2024-2029)
- Figure 77. Global Outfield Gloves Revenue Market Share Forecast by Region (2024-2029)
- Figure 78. Global Outfield Gloves Sales Market Share Forecast by Type (2024-2029)
- Figure 79. Global Outfield Gloves Revenue Market Share Forecast by Type (2024-2029)
- Figure 80. Global Outfield Gloves Sales Market Share Forecast by Application (2024-2029)
- Figure 81. Global Outfield Gloves Revenue Market Share Forecast by Application (2024-2029)



## I would like to order

Product name: Global Outfield Gloves Market Growth 2023-2029

Product link: <a href="https://marketpublishers.com/r/G9D0D373DABFEN.html">https://marketpublishers.com/r/G9D0D373DABFEN.html</a>

Price: US\$ 3,660.00 (Single User License / Electronic Delivery)

If you want to order Corporate License or Hard Copy, please, contact our Customer

Service:

info@marketpublishers.com

## **Payment**

To pay by Credit Card (Visa, MasterCard, American Express, PayPal), please, click button on product page <a href="https://marketpublishers.com/r/G9D0D373DABFEN.html">https://marketpublishers.com/r/G9D0D373DABFEN.html</a>

To pay by Wire Transfer, please, fill in your contact details in the form below:

First name:	
Last name:	
Email:	
Company:	
Address:	
City:	
Zip code:	
Country:	
Tel:	
Fax:	
Your message:	
	**All fields are required
	Custumer signature

Please, note that by ordering from marketpublishers.com you are agreeing to our Terms & Conditions at <a href="https://marketpublishers.com/docs/terms.html">https://marketpublishers.com/docs/terms.html</a>

To place an order via fax simply print this form, fill in the information below and fax the completed form to +44 20 7900 3970