

Global Outdoor Vending Machine Market Growth 2023-2029

https://marketpublishers.com/r/G915B7855AD4EN.html

Date: February 2023

Pages: 117

Price: US\$ 3,660.00 (Single User License)

ID: G915B7855AD4EN

Abstracts

The report requires updating with new data and is sent in 48 hours after order is placed.

LPI (LP Information)' newest research report, the "Outdoor Vending Machine Industry Forecast" looks at past sales and reviews total world Outdoor Vending Machine sales in 2022, providing a comprehensive analysis by region and market sector of projected Outdoor Vending Machine sales for 2023 through 2029. With Outdoor Vending Machine sales broken down by region, market sector and sub-sector, this report provides a detailed analysis in US\$ millions of the world Outdoor Vending Machine industry.

This Insight Report provides a comprehensive analysis of the global Outdoor Vending Machine landscape and highlights key trends related to product segmentation, company formation, revenue, and market share, latest development, and M&A activity. This report also analyzes the strategies of leading global companies with a focus on Outdoor Vending Machine portfolios and capabilities, market entry strategies, market positions, and geographic footprints, to better understand these firms' unique position in an accelerating global Outdoor Vending Machine market.

This Insight Report evaluates the key market trends, drivers, and affecting factors shaping the global outlook for Outdoor Vending Machine and breaks down the forecast by type, by application, geography, and market size to highlight emerging pockets of opportunity. With a transparent methodology based on hundreds of bottom-up qualitative and quantitative market inputs, this study forecast offers a highly nuanced view of the current state and future trajectory in the global Outdoor Vending Machine.

The global Outdoor Vending Machine market size is projected to grow from US\$ million in 2022 to US\$ million in 2029; it is expected to grow at a CAGR of % from 2023 to



2029.

United States market for Outdoor Vending Machine is estimated to increase from US\$ million in 2022 to US\$ million by 2029, at a CAGR of % from 2023 through 2029.

China market for Outdoor Vending Machine is estimated to increase from US\$ million in 2022 to US\$ million by 2029, at a CAGR of % from 2023 through 2029.

Europe market for Outdoor Vending Machine is estimated to increase from US\$ million in 2022 to US\$ million by 2029, at a CAGR of % from 2023 through 2029.

Global key Outdoor Vending Machine players cover Fuji Electric, Crane, SandenVendo, N&W Global Vending, Sielaff, Azkoyen Group, Bianchi Vending, Royal Vendors and Selecta, etc. In terms of revenue, the global two largest companies occupied for a share nearly % in 2022.

This report presents a comprehensive overview, market shares, and growth opportunities of Outdoor Vending Machine market by product type, application, key manufacturers and key regions and countries.

Market Segmentation:

Segmentation by type

Food

Cigarette

Ticket


Beverage & Drink

Others

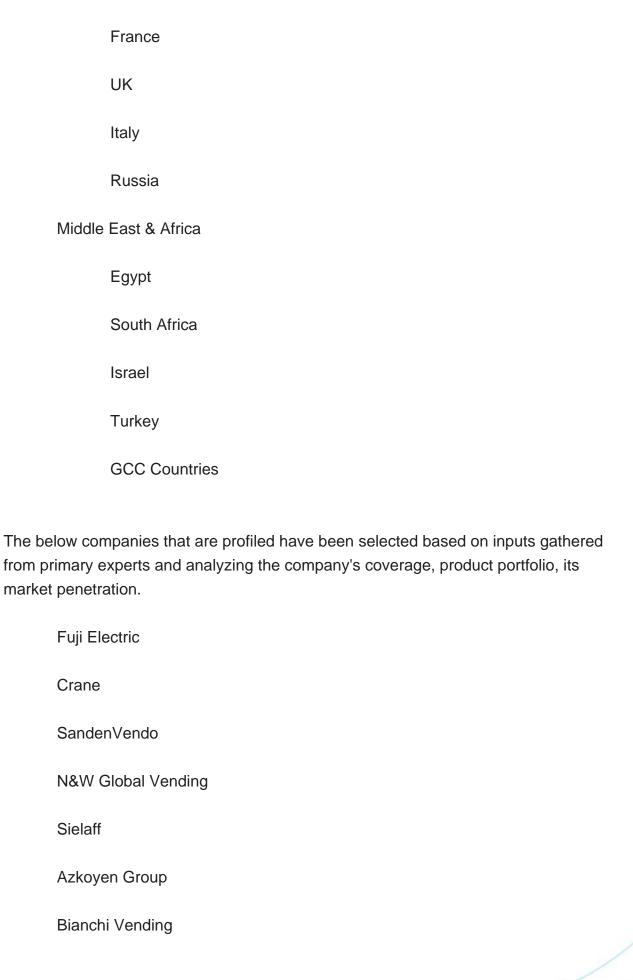
Segmentation by application

Business District

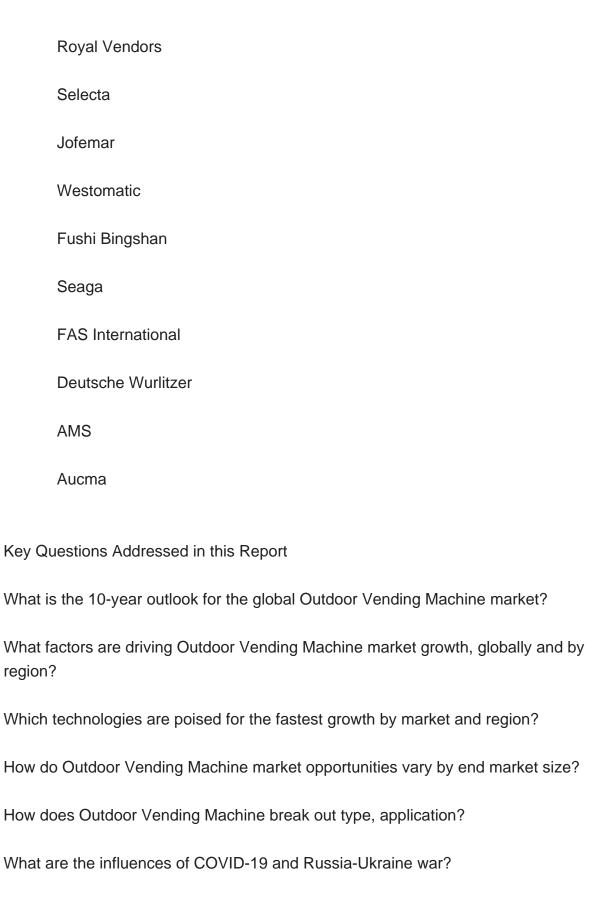














Contents

1 SCOPE OF THE REPORT

- 1.1 Market Introduction
- 1.2 Years Considered
- 1.3 Research Objectives
- 1.4 Market Research Methodology
- 1.5 Research Process and Data Source
- 1.6 Economic Indicators
- 1.7 Currency Considered
- 1.8 Market Estimation Caveats

2 EXECUTIVE SUMMARY

- 2.1 World Market Overview
 - 2.1.1 Global Outdoor Vending Machine Annual Sales 2018-2029
- 2.1.2 World Current & Future Analysis for Outdoor Vending Machine by Geographic Region, 2018, 2022 & 2029
- 2.1.3 World Current & Future Analysis for Outdoor Vending Machine by Country/Region, 2018, 2022 & 2029
- 2.2 Outdoor Vending Machine Segment by Type
 - 2.2.1 Food
 - 2.2.2 Cigarette
 - 2.2.3 Ticket
 - 2.2.4 Beverage & Drink
 - 2.2.5 Others
- 2.3 Outdoor Vending Machine Sales by Type
 - 2.3.1 Global Outdoor Vending Machine Sales Market Share by Type (2018-2023)
- 2.3.2 Global Outdoor Vending Machine Revenue and Market Share by Type (2018-2023)
- 2.3.3 Global Outdoor Vending Machine Sale Price by Type (2018-2023)
- 2.4 Outdoor Vending Machine Segment by Application
 - 2.4.1 Business District
 - 2.4.2 Office Building
 - 2.4.3 Public Places
 - 2.4.4 School
 - 2.4.5 Others
- 2.5 Outdoor Vending Machine Sales by Application



- 2.5.1 Global Outdoor Vending Machine Sale Market Share by Application (2018-2023)
- 2.5.2 Global Outdoor Vending Machine Revenue and Market Share by Application (2018-2023)
- 2.5.3 Global Outdoor Vending Machine Sale Price by Application (2018-2023)

3 GLOBAL OUTDOOR VENDING MACHINE BY COMPANY

- 3.1 Global Outdoor Vending Machine Breakdown Data by Company
 - 3.1.1 Global Outdoor Vending Machine Annual Sales by Company (2018-2023)
 - 3.1.2 Global Outdoor Vending Machine Sales Market Share by Company (2018-2023)
- 3.2 Global Outdoor Vending Machine Annual Revenue by Company (2018-2023)
 - 3.2.1 Global Outdoor Vending Machine Revenue by Company (2018-2023)
- 3.2.2 Global Outdoor Vending Machine Revenue Market Share by Company (2018-2023)
- 3.3 Global Outdoor Vending Machine Sale Price by Company
- 3.4 Key Manufacturers Outdoor Vending Machine Producing Area Distribution, Sales Area, Product Type
 - 3.4.1 Key Manufacturers Outdoor Vending Machine Product Location Distribution
 - 3.4.2 Players Outdoor Vending Machine Products Offered
- 3.5 Market Concentration Rate Analysis
 - 3.5.1 Competition Landscape Analysis
 - 3.5.2 Concentration Ratio (CR3, CR5 and CR10) & (2018-2023)
- 3.6 New Products and Potential Entrants
- 3.7 Mergers & Acquisitions, Expansion

4 WORLD HISTORIC REVIEW FOR OUTDOOR VENDING MACHINE BY GEOGRAPHIC REGION

- 4.1 World Historic Outdoor Vending Machine Market Size by Geographic Region (2018-2023)
- 4.1.1 Global Outdoor Vending Machine Annual Sales by Geographic Region (2018-2023)
- 4.1.2 Global Outdoor Vending Machine Annual Revenue by Geographic Region (2018-2023)
- 4.2 World Historic Outdoor Vending Machine Market Size by Country/Region (2018-2023)
 - 4.2.1 Global Outdoor Vending Machine Annual Sales by Country/Region (2018-2023)
- 4.2.2 Global Outdoor Vending Machine Annual Revenue by Country/Region (2018-2023)



- 4.3 Americas Outdoor Vending Machine Sales Growth
- 4.4 APAC Outdoor Vending Machine Sales Growth
- 4.5 Europe Outdoor Vending Machine Sales Growth
- 4.6 Middle East & Africa Outdoor Vending Machine Sales Growth

5 AMERICAS

- 5.1 Americas Outdoor Vending Machine Sales by Country
 - 5.1.1 Americas Outdoor Vending Machine Sales by Country (2018-2023)
 - 5.1.2 Americas Outdoor Vending Machine Revenue by Country (2018-2023)
- 5.2 Americas Outdoor Vending Machine Sales by Type
- 5.3 Americas Outdoor Vending Machine Sales by Application
- 5.4 United States
- 5.5 Canada
- 5.6 Mexico
- 5.7 Brazil

6 APAC

- 6.1 APAC Outdoor Vending Machine Sales by Region
 - 6.1.1 APAC Outdoor Vending Machine Sales by Region (2018-2023)
 - 6.1.2 APAC Outdoor Vending Machine Revenue by Region (2018-2023)
- 6.2 APAC Outdoor Vending Machine Sales by Type
- 6.3 APAC Outdoor Vending Machine Sales by Application
- 6.4 China
- 6.5 Japan
- 6.6 South Korea
- 6.7 Southeast Asia
- 6.8 India
- 6.9 Australia
- 6.10 China Taiwan

7 EUROPE

- 7.1 Europe Outdoor Vending Machine by Country
- 7.1.1 Europe Outdoor Vending Machine Sales by Country (2018-2023)
- 7.1.2 Europe Outdoor Vending Machine Revenue by Country (2018-2023)
- 7.2 Europe Outdoor Vending Machine Sales by Type
- 7.3 Europe Outdoor Vending Machine Sales by Application



- 7.4 Germany
- 7.5 France
- 7.6 UK
- 7.7 Italy
- 7.8 Russia

8 MIDDLE EAST & AFRICA

- 8.1 Middle East & Africa Outdoor Vending Machine by Country
- 8.1.1 Middle East & Africa Outdoor Vending Machine Sales by Country (2018-2023)
- 8.1.2 Middle East & Africa Outdoor Vending Machine Revenue by Country (2018-2023)
- 8.2 Middle East & Africa Outdoor Vending Machine Sales by Type
- 8.3 Middle East & Africa Outdoor Vending Machine Sales by Application
- 8.4 Egypt
- 8.5 South Africa
- 8.6 Israel
- 8.7 Turkey
- 8.8 GCC Countries

9 MARKET DRIVERS, CHALLENGES AND TRENDS

- 9.1 Market Drivers & Growth Opportunities
- 9.2 Market Challenges & Risks
- 9.3 Industry Trends

10 MANUFACTURING COST STRUCTURE ANALYSIS

- 10.1 Raw Material and Suppliers
- 10.2 Manufacturing Cost Structure Analysis of Outdoor Vending Machine
- 10.3 Manufacturing Process Analysis of Outdoor Vending Machine
- 10.4 Industry Chain Structure of Outdoor Vending Machine

11 MARKETING, DISTRIBUTORS AND CUSTOMER

- 11.1 Sales Channel
 - 11.1.1 Direct Channels
 - 11.1.2 Indirect Channels
- 11.2 Outdoor Vending Machine Distributors



11.3 Outdoor Vending Machine Customer

12 WORLD FORECAST REVIEW FOR OUTDOOR VENDING MACHINE BY GEOGRAPHIC REGION

- 12.1 Global Outdoor Vending Machine Market Size Forecast by Region
- 12.1.1 Global Outdoor Vending Machine Forecast by Region (2024-2029)
- 12.1.2 Global Outdoor Vending Machine Annual Revenue Forecast by Region (2024-2029)
- 12.2 Americas Forecast by Country
- 12.3 APAC Forecast by Region
- 12.4 Europe Forecast by Country
- 12.5 Middle East & Africa Forecast by Country
- 12.6 Global Outdoor Vending Machine Forecast by Type
- 12.7 Global Outdoor Vending Machine Forecast by Application

13 KEY PLAYERS ANALYSIS

- 13.1 Fuji Electric
 - 13.1.1 Fuji Electric Company Information
 - 13.1.2 Fuji Electric Outdoor Vending Machine Product Portfolios and Specifications
- 13.1.3 Fuji Electric Outdoor Vending Machine Sales, Revenue, Price and Gross Margin (2018-2023)
- 13.1.4 Fuji Electric Main Business Overview
- 13.1.5 Fuji Electric Latest Developments
- 13.2 Crane
 - 13.2.1 Crane Company Information
 - 13.2.2 Crane Outdoor Vending Machine Product Portfolios and Specifications
- 13.2.3 Crane Outdoor Vending Machine Sales, Revenue, Price and Gross Margin (2018-2023)
 - 13.2.4 Crane Main Business Overview
 - 13.2.5 Crane Latest Developments
- 13.3 SandenVendo
 - 13.3.1 SandenVendo Company Information
 - 13.3.2 SandenVendo Outdoor Vending Machine Product Portfolios and Specifications
- 13.3.3 SandenVendo Outdoor Vending Machine Sales, Revenue, Price and Gross Margin (2018-2023)
 - 13.3.4 Sanden Vendo Main Business Overview
- 13.3.5 SandenVendo Latest Developments



- 13.4 N&W Global Vending
 - 13.4.1 N&W Global Vending Company Information
- 13.4.2 N&W Global Vending Outdoor Vending Machine Product Portfolios and Specifications
- 13.4.3 N&W Global Vending Outdoor Vending Machine Sales, Revenue, Price and Gross Margin (2018-2023)
 - 13.4.4 N&W Global Vending Main Business Overview
 - 13.4.5 N&W Global Vending Latest Developments
- 13.5 Sielaff
 - 13.5.1 Sielaff Company Information
 - 13.5.2 Sielaff Outdoor Vending Machine Product Portfolios and Specifications
- 13.5.3 Sielaff Outdoor Vending Machine Sales, Revenue, Price and Gross Margin (2018-2023)
 - 13.5.4 Sielaff Main Business Overview
 - 13.5.5 Sielaff Latest Developments
- 13.6 Azkoyen Group
 - 13.6.1 Azkoyen Group Company Information
 - 13.6.2 Azkoyen Group Outdoor Vending Machine Product Portfolios and Specifications
- 13.6.3 Azkoyen Group Outdoor Vending Machine Sales, Revenue, Price and Gross Margin (2018-2023)
 - 13.6.4 Azkoyen Group Main Business Overview
 - 13.6.5 Azkoyen Group Latest Developments
- 13.7 Bianchi Vending
 - 13.7.1 Bianchi Vending Company Information
- 13.7.2 Bianchi Vending Outdoor Vending Machine Product Portfolios and Specifications
- 13.7.3 Bianchi Vending Outdoor Vending Machine Sales, Revenue, Price and Gross Margin (2018-2023)
 - 13.7.4 Bianchi Vending Main Business Overview
 - 13.7.5 Bianchi Vending Latest Developments
- 13.8 Royal Vendors
 - 13.8.1 Royal Vendors Company Information
 - 13.8.2 Royal Vendors Outdoor Vending Machine Product Portfolios and Specifications
- 13.8.3 Royal Vendors Outdoor Vending Machine Sales, Revenue, Price and Gross Margin (2018-2023)
 - 13.8.4 Royal Vendors Main Business Overview
 - 13.8.5 Royal Vendors Latest Developments
- 13.9 Selecta
- 13.9.1 Selecta Company Information



- 13.9.2 Selecta Outdoor Vending Machine Product Portfolios and Specifications
- 13.9.3 Selecta Outdoor Vending Machine Sales, Revenue, Price and Gross Margin (2018-2023)
 - 13.9.4 Selecta Main Business Overview
 - 13.9.5 Selecta Latest Developments
- 13.10 Jofeman
 - 13.10.1 Jofemar Company Information
 - 13.10.2 Jofemar Outdoor Vending Machine Product Portfolios and Specifications
- 13.10.3 Jofemar Outdoor Vending Machine Sales, Revenue, Price and Gross Margin (2018-2023)
 - 13.10.4 Jofemar Main Business Overview
 - 13.10.5 Jofemar Latest Developments
- 13.11 Westomatic
 - 13.11.1 Westomatic Company Information
- 13.11.2 Westomatic Outdoor Vending Machine Product Portfolios and Specifications
- 13.11.3 Westomatic Outdoor Vending Machine Sales, Revenue, Price and Gross Margin (2018-2023)
 - 13.11.4 Westomatic Main Business Overview
 - 13.11.5 Westomatic Latest Developments
- 13.12 Fushi Bingshan
 - 13.12.1 Fushi Bingshan Company Information
- 13.12.2 Fushi Bingshan Outdoor Vending Machine Product Portfolios and Specifications
- 13.12.3 Fushi Bingshan Outdoor Vending Machine Sales, Revenue, Price and Gross Margin (2018-2023)
 - 13.12.4 Fushi Bingshan Main Business Overview
 - 13.12.5 Fushi Bingshan Latest Developments
- 13.13 Seaga
- 13.13.1 Seaga Company Information
- 13.13.2 Seaga Outdoor Vending Machine Product Portfolios and Specifications
- 13.13.3 Seaga Outdoor Vending Machine Sales, Revenue, Price and Gross Margin (2018-2023)
 - 13.13.4 Seaga Main Business Overview
 - 13.13.5 Seaga Latest Developments
- 13.14 FAS International
 - 13.14.1 FAS International Company Information
- 13.14.2 FAS International Outdoor Vending Machine Product Portfolios and Specifications
- 13.14.3 FAS International Outdoor Vending Machine Sales, Revenue, Price and Gross



Margin (2018-2023)

- 13.14.4 FAS International Main Business Overview
- 13.14.5 FAS International Latest Developments
- 13.15 Deutsche Wurlitzer
 - 13.15.1 Deutsche Wurlitzer Company Information
- 13.15.2 Deutsche Wurlitzer Outdoor Vending Machine Product Portfolios and Specifications
- 13.15.3 Deutsche Wurlitzer Outdoor Vending Machine Sales, Revenue, Price and Gross Margin (2018-2023)
 - 13.15.4 Deutsche Wurlitzer Main Business Overview
 - 13.15.5 Deutsche Wurlitzer Latest Developments
- 13.16 AMS
 - 13.16.1 AMS Company Information
- 13.16.2 AMS Outdoor Vending Machine Product Portfolios and Specifications
- 13.16.3 AMS Outdoor Vending Machine Sales, Revenue, Price and Gross Margin (2018-2023)
 - 13.16.4 AMS Main Business Overview
 - 13.16.5 AMS Latest Developments
- 13.17 Aucma
- 13.17.1 Aucma Company Information
- 13.17.2 Aucma Outdoor Vending Machine Product Portfolios and Specifications
- 13.17.3 Aucma Outdoor Vending Machine Sales, Revenue, Price and Gross Margin (2018-2023)
 - 13.17.4 Aucma Main Business Overview
 - 13.17.5 Aucma Latest Developments

14 RESEARCH FINDINGS AND CONCLUSION



List Of Tables

LIST OF TABLES

Table 1. Outdoor Vending Machine Annual Sales CAGR by Geographic Region (2018, 2022 & 2029) & (\$ millions)

Table 2. Outdoor Vending Machine Annual Sales CAGR by Country/Region (2018, 2022 & 2029) & (\$ millions)

Table 3. Major Players of Food

Table 4. Major Players of Cigarette

Table 5. Major Players of Ticket

Table 6. Major Players of Beverage & Drink

Table 7. Major Players of Others

Table 8. Global Outdoor Vending Machine Sales by Type (2018-2023) & (K Units)

Table 9. Global Outdoor Vending Machine Sales Market Share by Type (2018-2023)

Table 10. Global Outdoor Vending Machine Revenue by Type (2018-2023) & (\$ million)

Table 11. Global Outdoor Vending Machine Revenue Market Share by Type (2018-2023)

Table 12. Global Outdoor Vending Machine Sale Price by Type (2018-2023) & (US\$/Unit)

Table 13. Global Outdoor Vending Machine Sales by Application (2018-2023) & (K Units)

Table 14. Global Outdoor Vending Machine Sales Market Share by Application (2018-2023)

Table 15. Global Outdoor Vending Machine Revenue by Application (2018-2023)

Table 16. Global Outdoor Vending Machine Revenue Market Share by Application (2018-2023)

Table 17. Global Outdoor Vending Machine Sale Price by Application (2018-2023) & (US\$/Unit)

Table 18. Global Outdoor Vending Machine Sales by Company (2018-2023) & (K Units)

Table 19. Global Outdoor Vending Machine Sales Market Share by Company (2018-2023)

Table 20. Global Outdoor Vending Machine Revenue by Company (2018-2023) (\$ Millions)

Table 21. Global Outdoor Vending Machine Revenue Market Share by Company (2018-2023)

Table 22. Global Outdoor Vending Machine Sale Price by Company (2018-2023) & (US\$/Unit)

Table 23. Key Manufacturers Outdoor Vending Machine Producing Area Distribution



- and Sales Area
- Table 24. Players Outdoor Vending Machine Products Offered
- Table 25. Outdoor Vending Machine Concentration Ratio (CR3, CR5 and CR10) & (2018-2023)
- Table 26. New Products and Potential Entrants
- Table 27. Mergers & Acquisitions, Expansion
- Table 28. Global Outdoor Vending Machine Sales by Geographic Region (2018-2023) & (K Units)
- Table 29. Global Outdoor Vending Machine Sales Market Share Geographic Region (2018-2023)
- Table 30. Global Outdoor Vending Machine Revenue by Geographic Region (2018-2023) & (\$ millions)
- Table 31. Global Outdoor Vending Machine Revenue Market Share by Geographic Region (2018-2023)
- Table 32. Global Outdoor Vending Machine Sales by Country/Region (2018-2023) & (K Units)
- Table 33. Global Outdoor Vending Machine Sales Market Share by Country/Region (2018-2023)
- Table 34. Global Outdoor Vending Machine Revenue by Country/Region (2018-2023) & (\$ millions)
- Table 35. Global Outdoor Vending Machine Revenue Market Share by Country/Region (2018-2023)
- Table 36. Americas Outdoor Vending Machine Sales by Country (2018-2023) & (K Units)
- Table 37. Americas Outdoor Vending Machine Sales Market Share by Country (2018-2023)
- Table 38. Americas Outdoor Vending Machine Revenue by Country (2018-2023) & (\$ Millions)
- Table 39. Americas Outdoor Vending Machine Revenue Market Share by Country (2018-2023)
- Table 40. Americas Outdoor Vending Machine Sales by Type (2018-2023) & (K Units)
- Table 41. Americas Outdoor Vending Machine Sales by Application (2018-2023) & (K Units)
- Table 42. APAC Outdoor Vending Machine Sales by Region (2018-2023) & (K Units)
- Table 43. APAC Outdoor Vending Machine Sales Market Share by Region (2018-2023)
- Table 44. APAC Outdoor Vending Machine Revenue by Region (2018-2023) & (\$ Millions)
- Table 45. APAC Outdoor Vending Machine Revenue Market Share by Region (2018-2023)



- Table 46. APAC Outdoor Vending Machine Sales by Type (2018-2023) & (K Units)
- Table 47. APAC Outdoor Vending Machine Sales by Application (2018-2023) & (K Units)
- Table 48. Europe Outdoor Vending Machine Sales by Country (2018-2023) & (K Units)
- Table 49. Europe Outdoor Vending Machine Sales Market Share by Country (2018-2023)
- Table 50. Europe Outdoor Vending Machine Revenue by Country (2018-2023) & (\$ Millions)
- Table 51. Europe Outdoor Vending Machine Revenue Market Share by Country (2018-2023)
- Table 52. Europe Outdoor Vending Machine Sales by Type (2018-2023) & (K Units)
- Table 53. Europe Outdoor Vending Machine Sales by Application (2018-2023) & (K Units)
- Table 54. Middle East & Africa Outdoor Vending Machine Sales by Country (2018-2023) & (K Units)
- Table 55. Middle East & Africa Outdoor Vending Machine Sales Market Share by Country (2018-2023)
- Table 56. Middle East & Africa Outdoor Vending Machine Revenue by Country (2018-2023) & (\$ Millions)
- Table 57. Middle East & Africa Outdoor Vending Machine Revenue Market Share by Country (2018-2023)
- Table 58. Middle East & Africa Outdoor Vending Machine Sales by Type (2018-2023) & (K Units)
- Table 59. Middle East & Africa Outdoor Vending Machine Sales by Application (2018-2023) & (K Units)
- Table 60. Key Market Drivers & Growth Opportunities of Outdoor Vending Machine
- Table 61. Key Market Challenges & Risks of Outdoor Vending Machine
- Table 62. Key Industry Trends of Outdoor Vending Machine
- Table 63. Outdoor Vending Machine Raw Material
- Table 64. Key Suppliers of Raw Materials
- Table 65. Outdoor Vending Machine Distributors List
- Table 66. Outdoor Vending Machine Customer List
- Table 67. Global Outdoor Vending Machine Sales Forecast by Region (2024-2029) & (K Units)
- Table 68. Global Outdoor Vending Machine Revenue Forecast by Region (2024-2029) & (\$ millions)
- Table 69. Americas Outdoor Vending Machine Sales Forecast by Country (2024-2029) & (K Units)
- Table 70. Americas Outdoor Vending Machine Revenue Forecast by Country



(2024-2029) & (\$ millions)

Table 71. APAC Outdoor Vending Machine Sales Forecast by Region (2024-2029) & (K Units)

Table 72. APAC Outdoor Vending Machine Revenue Forecast by Region (2024-2029) & (\$ millions)

Table 73. Europe Outdoor Vending Machine Sales Forecast by Country (2024-2029) & (K Units)

Table 74. Europe Outdoor Vending Machine Revenue Forecast by Country (2024-2029) & (\$ millions)

Table 75. Middle East & Africa Outdoor Vending Machine Sales Forecast by Country (2024-2029) & (K Units)

Table 76. Middle East & Africa Outdoor Vending Machine Revenue Forecast by Country (2024-2029) & (\$ millions)

Table 77. Global Outdoor Vending Machine Sales Forecast by Type (2024-2029) & (K Units)

Table 78. Global Outdoor Vending Machine Revenue Forecast by Type (2024-2029) & (\$ Millions)

Table 79. Global Outdoor Vending Machine Sales Forecast by Application (2024-2029) & (K Units)

Table 80. Global Outdoor Vending Machine Revenue Forecast by Application (2024-2029) & (\$ Millions)

Table 81. Fuji Electric Basic Information, Outdoor Vending Machine Manufacturing Base, Sales Area and Its Competitors

Table 82. Fuji Electric Outdoor Vending Machine Product Portfolios and Specifications

Table 83. Fuji Electric Outdoor Vending Machine Sales (K Units), Revenue (\$ Million),

Price (US\$/Unit) and Gross Margin (2018-2023)

Table 84. Fuji Electric Main Business

Table 85. Fuji Electric Latest Developments

Table 86. Crane Basic Information, Outdoor Vending Machine Manufacturing Base,

Sales Area and Its Competitors

Table 87. Crane Outdoor Vending Machine Product Portfolios and Specifications

Table 88. Crane Outdoor Vending Machine Sales (K Units), Revenue (\$ Million), Price (US\$/Unit) and Gross Margin (2018-2023)

Table 89. Crane Main Business

Table 90. Crane Latest Developments

Table 91. SandenVendo Basic Information, Outdoor Vending Machine Manufacturing

Base, Sales Area and Its Competitors

Table 92. SandenVendo Outdoor Vending Machine Product Portfolios and Specifications



Table 93. SandenVendo Outdoor Vending Machine Sales (K Units), Revenue (\$

Million), Price (US\$/Unit) and Gross Margin (2018-2023)

Table 94. SandenVendo Main Business

Table 95. SandenVendo Latest Developments

Table 96. N&W Global Vending Basic Information, Outdoor Vending Machine

Manufacturing Base, Sales Area and Its Competitors

Table 97. N&W Global Vending Outdoor Vending Machine Product Portfolios and

Specifications

Table 98. N&W Global Vending Outdoor Vending Machine Sales (K Units), Revenue (\$

Million), Price (US\$/Unit) and Gross Margin (2018-2023)

Table 99. N&W Global Vending Main Business

Table 100. N&W Global Vending Latest Developments

Table 101. Sielaff Basic Information, Outdoor Vending Machine Manufacturing Base,

Sales Area and Its Competitors

Table 102. Sielaff Outdoor Vending Machine Product Portfolios and Specifications

Table 103. Sielaff Outdoor Vending Machine Sales (K Units), Revenue (\$ Million), Price

(US\$/Unit) and Gross Margin (2018-2023)

Table 104. Sielaff Main Business

Table 105. Sielaff Latest Developments

Table 106. Azkoyen Group Basic Information, Outdoor Vending Machine Manufacturing

Base, Sales Area and Its Competitors

Table 107. Azkoyen Group Outdoor Vending Machine Product Portfolios and

Specifications

Table 108. Azkoyen Group Outdoor Vending Machine Sales (K Units), Revenue (\$

Million), Price (US\$/Unit) and Gross Margin (2018-2023)

Table 109. Azkoyen Group Main Business

Table 110. Azkoyen Group Latest Developments

Table 111. Bianchi Vending Basic Information, Outdoor Vending Machine

Manufacturing Base, Sales Area and Its Competitors

Table 112. Bianchi Vending Outdoor Vending Machine Product Portfolios and

Specifications

Table 113. Bianchi Vending Outdoor Vending Machine Sales (K Units), Revenue (\$

Million), Price (US\$/Unit) and Gross Margin (2018-2023)

Table 114. Bianchi Vending Main Business

Table 115. Bianchi Vending Latest Developments

Table 116. Royal Vendors Basic Information, Outdoor Vending Machine Manufacturing

Base, Sales Area and Its Competitors

Table 117. Royal Vendors Outdoor Vending Machine Product Portfolios and

Specifications



Table 118. Royal Vendors Outdoor Vending Machine Sales (K Units), Revenue (\$

Million), Price (US\$/Unit) and Gross Margin (2018-2023)

Table 119. Royal Vendors Main Business

Table 120. Royal Vendors Latest Developments

Table 121. Selecta Basic Information, Outdoor Vending Machine Manufacturing Base,

Sales Area and Its Competitors

Table 122. Selecta Outdoor Vending Machine Product Portfolios and Specifications

Table 123. Selecta Outdoor Vending Machine Sales (K Units), Revenue (\$ Million),

Price (US\$/Unit) and Gross Margin (2018-2023)

Table 124. Selecta Main Business

Table 125. Selecta Latest Developments

Table 126. Jofemar Basic Information, Outdoor Vending Machine Manufacturing Base,

Sales Area and Its Competitors

Table 127. Jofemar Outdoor Vending Machine Product Portfolios and Specifications

Table 128. Jofemar Outdoor Vending Machine Sales (K Units), Revenue (\$ Million),

Price (US\$/Unit) and Gross Margin (2018-2023)

Table 129. Jofemar Main Business

Table 130. Jofemar Latest Developments

Table 131. Westomatic Basic Information, Outdoor Vending Machine Manufacturing

Base, Sales Area and Its Competitors

Table 132. Westomatic Outdoor Vending Machine Product Portfolios and Specifications

Table 133. Westomatic Outdoor Vending Machine Sales (K Units), Revenue (\$ Million),

Price (US\$/Unit) and Gross Margin (2018-2023)

Table 134. Westomatic Main Business

Table 135. Westomatic Latest Developments

Table 136. Fushi Bingshan Basic Information, Outdoor Vending Machine Manufacturing

Base, Sales Area and Its Competitors

Table 137. Fushi Bingshan Outdoor Vending Machine Product Portfolios and

Specifications

Table 138. Fushi Bingshan Outdoor Vending Machine Sales (K Units), Revenue (\$

Million), Price (US\$/Unit) and Gross Margin (2018-2023)

Table 139. Fushi Bingshan Main Business

Table 140. Fushi Bingshan Latest Developments

Table 141. Seaga Basic Information, Outdoor Vending Machine Manufacturing Base,

Sales Area and Its Competitors

Table 142. Seaga Outdoor Vending Machine Product Portfolios and Specifications

Table 143. Seaga Outdoor Vending Machine Sales (K Units), Revenue (\$ Million), Price

(US\$/Unit) and Gross Margin (2018-2023)

Table 144. Seaga Main Business



Table 145. Seaga Latest Developments

Table 146. FAS International Basic Information, Outdoor Vending Machine

Manufacturing Base, Sales Area and Its Competitors

Table 147. FAS International Outdoor Vending Machine Product Portfolios and Specifications

Table 148. FAS International Outdoor Vending Machine Sales (K Units), Revenue (\$ Million), Price (US\$/Unit) and Gross Margin (2018-2023)

Table 149. FAS International Main Business

Table 150. FAS International Latest Developments

Table 151. Deutsche Wurlitzer Basic Information, Outdoor Vending Machine

Manufacturing Base, Sales Area and Its Competitors

Table 152. Deutsche Wurlitzer Outdoor Vending Machine Product Portfolios and Specifications

Table 153. Deutsche Wurlitzer Outdoor Vending Machine Sales (K Units), Revenue (\$ Million), Price (US\$/Unit) and Gross Margin (2018-2023)

Table 154. Deutsche Wurlitzer Main Business

Table 155. Deutsche Wurlitzer Latest Developments

Table 156. AMS Basic Information, Outdoor Vending Machine Manufacturing Base,

Sales Area and Its Competitors

Table 157. AMS Outdoor Vending Machine Product Portfolios and Specifications

Table 158. AMS Outdoor Vending Machine Sales (K Units), Revenue (\$ Million), Price

(US\$/Unit) and Gross Margin (2018-2023)

Table 159. AMS Main Business

Table 160. AMS Latest Developments

Table 161. Aucma Basic Information, Outdoor Vending Machine Manufacturing Base,

Sales Area and Its Competitors

Table 162. Aucma Outdoor Vending Machine Product Portfolios and Specifications

Table 163. Aucma Outdoor Vending Machine Sales (K Units), Revenue (\$ Million), Price

(US\$/Unit) and Gross Margin (2018-2023)

Table 164. Aucma Main Business

Table 165. Aucma Latest Developments



List Of Figures

LIST OF FIGURES

- Figure 1. Picture of Outdoor Vending Machine
- Figure 2. Outdoor Vending Machine Report Years Considered
- Figure 3. Research Objectives
- Figure 4. Research Methodology
- Figure 5. Research Process and Data Source
- Figure 6. Global Outdoor Vending Machine Sales Growth Rate 2018-2029 (K Units)
- Figure 7. Global Outdoor Vending Machine Revenue Growth Rate 2018-2029 (\$ Millions)
- Figure 8. Outdoor Vending Machine Sales by Region (2018, 2022 & 2029) & (\$ Millions)
- Figure 9. Product Picture of Food
- Figure 10. Product Picture of Cigarette
- Figure 11. Product Picture of Ticket
- Figure 12. Product Picture of Beverage & Drink
- Figure 13. Product Picture of Others
- Figure 14. Global Outdoor Vending Machine Sales Market Share by Type in 2022
- Figure 15. Global Outdoor Vending Machine Revenue Market Share by Type (2018-2023)
- Figure 16. Outdoor Vending Machine Consumed in Business District
- Figure 17. Global Outdoor Vending Machine Market: Business District (2018-2023) & (K Units)
- Figure 18. Outdoor Vending Machine Consumed in Office Building
- Figure 19. Global Outdoor Vending Machine Market: Office Building (2018-2023) & (K Units)
- Figure 20. Outdoor Vending Machine Consumed in Public Places
- Figure 21. Global Outdoor Vending Machine Market: Public Places (2018-2023) & (K Units)
- Figure 22. Outdoor Vending Machine Consumed in School
- Figure 23. Global Outdoor Vending Machine Market: School (2018-2023) & (K Units)
- Figure 24. Outdoor Vending Machine Consumed in Others
- Figure 25. Global Outdoor Vending Machine Market: Others (2018-2023) & (K Units)
- Figure 26. Global Outdoor Vending Machine Sales Market Share by Application (2022)
- Figure 27. Global Outdoor Vending Machine Revenue Market Share by Application in 2022
- Figure 28. Outdoor Vending Machine Sales Market by Company in 2022 (K Units)
- Figure 29. Global Outdoor Vending Machine Sales Market Share by Company in 2022.



- Figure 30. Outdoor Vending Machine Revenue Market by Company in 2022 (\$ Million)
- Figure 31. Global Outdoor Vending Machine Revenue Market Share by Company in 2022
- Figure 32. Global Outdoor Vending Machine Sales Market Share by Geographic Region (2018-2023)
- Figure 33. Global Outdoor Vending Machine Revenue Market Share by Geographic Region in 2022
- Figure 34. Americas Outdoor Vending Machine Sales 2018-2023 (K Units)
- Figure 35. Americas Outdoor Vending Machine Revenue 2018-2023 (\$ Millions)
- Figure 36. APAC Outdoor Vending Machine Sales 2018-2023 (K Units)
- Figure 37. APAC Outdoor Vending Machine Revenue 2018-2023 (\$ Millions)
- Figure 38. Europe Outdoor Vending Machine Sales 2018-2023 (K Units)
- Figure 39. Europe Outdoor Vending Machine Revenue 2018-2023 (\$ Millions)
- Figure 40. Middle East & Africa Outdoor Vending Machine Sales 2018-2023 (K Units)
- Figure 41. Middle East & Africa Outdoor Vending Machine Revenue 2018-2023 (\$ Millions)
- Figure 42. Americas Outdoor Vending Machine Sales Market Share by Country in 2022
- Figure 43. Americas Outdoor Vending Machine Revenue Market Share by Country in 2022
- Figure 44. Americas Outdoor Vending Machine Sales Market Share by Type (2018-2023)
- Figure 45. Americas Outdoor Vending Machine Sales Market Share by Application (2018-2023)
- Figure 46. United States Outdoor Vending Machine Revenue Growth 2018-2023 (\$ Millions)
- Figure 47. Canada Outdoor Vending Machine Revenue Growth 2018-2023 (\$ Millions)
- Figure 48. Mexico Outdoor Vending Machine Revenue Growth 2018-2023 (\$ Millions)
- Figure 49. Brazil Outdoor Vending Machine Revenue Growth 2018-2023 (\$ Millions)
- Figure 50. APAC Outdoor Vending Machine Sales Market Share by Region in 2022
- Figure 51. APAC Outdoor Vending Machine Revenue Market Share by Regions in 2022
- Figure 52. APAC Outdoor Vending Machine Sales Market Share by Type (2018-2023)
- Figure 53. APAC Outdoor Vending Machine Sales Market Share by Application (2018-2023)
- Figure 54. China Outdoor Vending Machine Revenue Growth 2018-2023 (\$ Millions)
- Figure 55. Japan Outdoor Vending Machine Revenue Growth 2018-2023 (\$ Millions)
- Figure 56. South Korea Outdoor Vending Machine Revenue Growth 2018-2023 (\$ Millions)
- Figure 57. Southeast Asia Outdoor Vending Machine Revenue Growth 2018-2023 (\$ Millions)



- Figure 58. India Outdoor Vending Machine Revenue Growth 2018-2023 (\$ Millions)
- Figure 59. Australia Outdoor Vending Machine Revenue Growth 2018-2023 (\$ Millions)
- Figure 60. China Taiwan Outdoor Vending Machine Revenue Growth 2018-2023 (\$ Millions)
- Figure 61. Europe Outdoor Vending Machine Sales Market Share by Country in 2022
- Figure 62. Europe Outdoor Vending Machine Revenue Market Share by Country in 2022
- Figure 63. Europe Outdoor Vending Machine Sales Market Share by Type (2018-2023)
- Figure 64. Europe Outdoor Vending Machine Sales Market Share by Application (2018-2023)
- Figure 65. Germany Outdoor Vending Machine Revenue Growth 2018-2023 (\$ Millions)
- Figure 66. France Outdoor Vending Machine Revenue Growth 2018-2023 (\$ Millions)
- Figure 67. UK Outdoor Vending Machine Revenue Growth 2018-2023 (\$ Millions)
- Figure 68. Italy Outdoor Vending Machine Revenue Growth 2018-2023 (\$ Millions)
- Figure 69. Russia Outdoor Vending Machine Revenue Growth 2018-2023 (\$ Millions)
- Figure 70. Middle East & Africa Outdoor Vending Machine Sales Market Share by Country in 2022
- Figure 71. Middle East & Africa Outdoor Vending Machine Revenue Market Share by Country in 2022
- Figure 72. Middle East & Africa Outdoor Vending Machine Sales Market Share by Type (2018-2023)
- Figure 73. Middle East & Africa Outdoor Vending Machine Sales Market Share by Application (2018-2023)
- Figure 74. Egypt Outdoor Vending Machine Revenue Growth 2018-2023 (\$ Millions)
- Figure 75. South Africa Outdoor Vending Machine Revenue Growth 2018-2023 (\$ Millions)
- Figure 76. Israel Outdoor Vending Machine Revenue Growth 2018-2023 (\$ Millions)
- Figure 77. Turkey Outdoor Vending Machine Revenue Growth 2018-2023 (\$ Millions)
- Figure 78. GCC Country Outdoor Vending Machine Revenue Growth 2018-2023 (\$ Millions)
- Figure 79. Manufacturing Cost Structure Analysis of Outdoor Vending Machine in 2022
- Figure 80. Manufacturing Process Analysis of Outdoor Vending Machine
- Figure 81. Industry Chain Structure of Outdoor Vending Machine
- Figure 82. Channels of Distribution
- Figure 83. Global Outdoor Vending Machine Sales Market Forecast by Region (2024-2029)
- Figure 84. Global Outdoor Vending Machine Revenue Market Share Forecast by Region (2024-2029)
- Figure 85. Global Outdoor Vending Machine Sales Market Share Forecast by Type



(2024-2029)

Figure 86. Global Outdoor Vending Machine Revenue Market Share Forecast by Type (2024-2029)

Figure 87. Global Outdoor Vending Machine Sales Market Share Forecast by Application (2024-2029)

Figure 88. Global Outdoor Vending Machine Revenue Market Share Forecast by Application (2024-2029)



I would like to order

Product name: Global Outdoor Vending Machine Market Growth 2023-2029

Product link: https://marketpublishers.com/r/G915B7855AD4EN.html

Price: US\$ 3,660.00 (Single User License / Electronic Delivery)

If you want to order Corporate License or Hard Copy, please, contact our Customer

Service:

info@marketpublishers.com

Payment

To pay by Credit Card (Visa, MasterCard, American Express, PayPal), please, click button on product page https://marketpublishers.com/r/G915B7855AD4EN.html

To pay by Wire Transfer, please, fill in your contact details in the form below:

First name:	
Last name:	
Email:	
Company:	
Address:	
City:	
Zip code:	
Country:	
Tel:	
Fax:	
Your message:	
	**All fields are required
	Custumer signature

Please, note that by ordering from marketpublishers.com you are agreeing to our Terms & Conditions at https://marketpublishers.com/docs/terms.html

To place an order via fax simply print this form, fill in the information below and fax the completed form to +44 20 7900 3970