

# Global Outdoor Shoes Market Growth 2022-2028

https://marketpublishers.com/r/G819318DF989EN.html

Date: February 2022

Pages: 114

Price: US\$ 3,660.00 (Single User License)

ID: G819318DF989EN

## **Abstracts**

The report requires updating with new data and is sent in 48 hours after order is placed.

As the global economy mends, the 2021 growth of Outdoor Shoes will have significant change from previous year. According to our (LP Information) latest study, the global Outdoor Shoes market size is USD million in 2022 from USD million in 2021, with a change of % between 2021 and 2022. The global Outdoor Shoes market size will reach USD million in 2028, growing at a CAGR of % over the analysis period.

The United States Outdoor Shoes market is expected at value of US\$ million in 2021 and grow at approximately % CAGR during review period. China constitutes a % market for the global Outdoor Shoes market, reaching US\$ million by the year 2028. As for the Europe Outdoor Shoes landscape, Germany is projected to reach US\$ million by 2028 trailing a CAGR of % over the forecast period. In APAC, the growth rates of other notable markets (Japan and South Korea) are projected to be at % and % respectively for the next 5-year period.

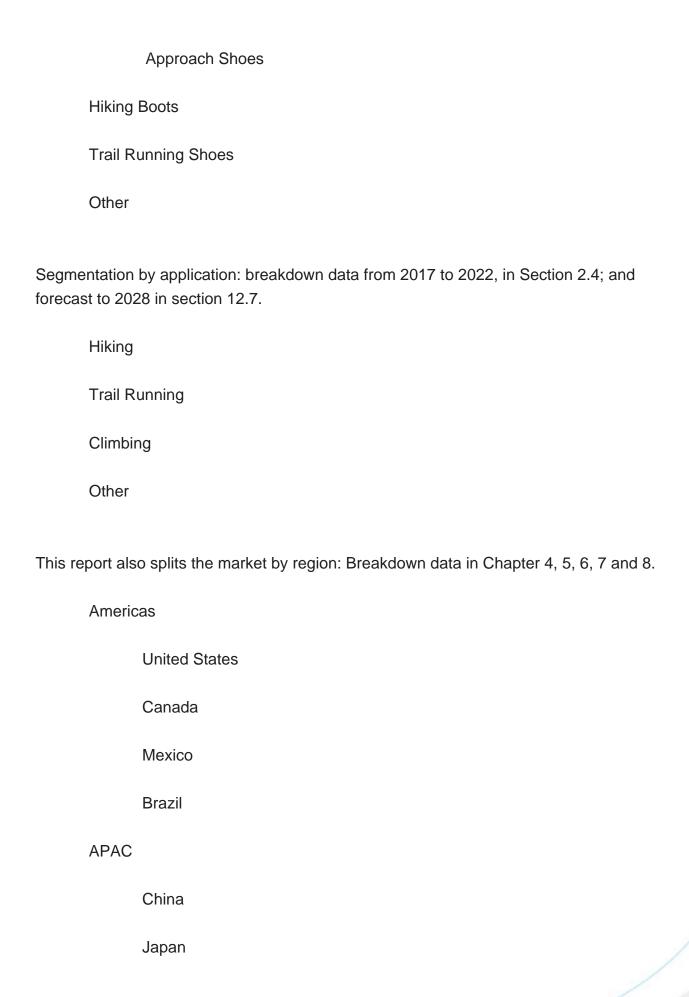
Global main Outdoor Shoes players cover Scarpa, Lowa, Danner, and Salomon, etc. In terms of revenue, the global largest two companies occupy a share nearly % in 2021.

This report presents a comprehensive overview, market shares, and growth opportunities of Outdoor Shoes market by product type, application, key manufacturers and key regions and countries.

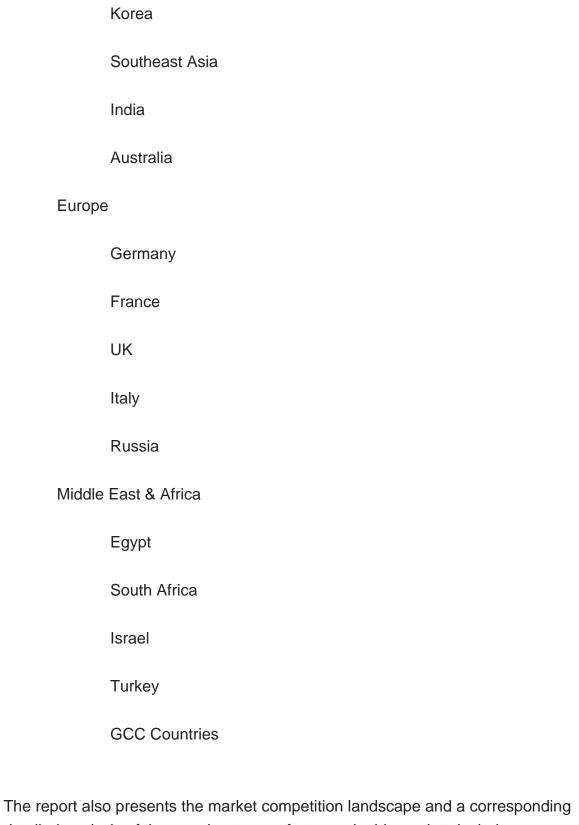
Segmentation by type: breakdown data from 2017 to 2022, in Section 2.3; and forecast to 2028 in section 12.6

Rock Climbing Shoes





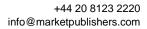




detailed analysis of the prominent manufacturers in this market, include

Scarpa

Lowa





Danner

Danner
Salomon
Merrell
Zamberlan
Asolo
Garmont
Keen
Ecco
Hinature
Meindl
Trezeta
Hanwag
Aku
TOREAD
Columbia
Camel
Arc'teryx



## **Contents**

#### 1 SCOPE OF THE REPORT

- 1.1 Market Introduction
- 1.2 Years Considered
- 1.3 Research Objectives
- 1.4 Market Research Methodology
- 1.5 Research Process and Data Source
- 1.6 Economic Indicators
- 1.7 Currency Considered

## **2 EXECUTIVE SUMMARY**

- 2.1 World Market Overview
  - 2.1.1 Global Outdoor Shoes Annual Sales 2017-2028
- 2.1.2 World Current & Future Analysis for Outdoor Shoes by Geographic Region,
- 2017, 2022 & 2028
- 2.1.3 World Current & Future Analysis for Outdoor Shoes by Country/Region, 2017, 2022 & 2028
- 2.2 Outdoor Shoes Segment by Type
  - 2.2.1 Rock Climbing Shoes
  - 2.2.2 Approach Shoes
  - 2.2.3 Hiking Boots
  - 2.2.4 Trail Running Shoes
  - 2.2.5 Other
- 2.3 Outdoor Shoes Sales by Type
  - 2.3.1 Global Outdoor Shoes Sales Market Share by Type (2017-2022)
  - 2.3.2 Global Outdoor Shoes Revenue and Market Share by Type (2017-2022)
  - 2.3.3 Global Outdoor Shoes Sale Price by Type (2017-2022)
- 2.4 Outdoor Shoes Segment by Application
  - 2.4.1 Hiking
  - 2.4.2 Trail Running
  - 2.4.3 Climbing
  - 2.4.4 Other
- 2.5 Outdoor Shoes Sales by Application
  - 2.5.1 Global Outdoor Shoes Sale Market Share by Application (2017-2022)
  - 2.5.2 Global Outdoor Shoes Revenue and Market Share by Application (2017-2022)
- 2.5.3 Global Outdoor Shoes Sale Price by Application (2017-2022)



#### 3 GLOBAL OUTDOOR SHOES BY COMPANY

- 3.1 Global Outdoor Shoes Breakdown Data by Company
  - 3.1.1 Global Outdoor Shoes Annual Sales by Company (2020-2022)
  - 3.1.2 Global Outdoor Shoes Sales Market Share by Company (2020-2022)
- 3.2 Global Outdoor Shoes Annual Revenue by Company (2020-2022)
- 3.2.1 Global Outdoor Shoes Revenue by Company (2020-2022)
- 3.2.2 Global Outdoor Shoes Revenue Market Share by Company (2020-2022)
- 3.3 Global Outdoor Shoes Sale Price by Company
- 3.4 Key Manufacturers Outdoor Shoes Producing Area Distribution, Sales Area, Product Type
  - 3.4.1 Key Manufacturers Outdoor Shoes Product Location Distribution
  - 3.4.2 Players Outdoor Shoes Products Offered
- 3.5 Market Concentration Rate Analysis
  - 3.5.1 Competition Landscape Analysis
  - 3.5.2 Concentration Ratio (CR3, CR5 and CR10) & (2020-2022)
- 3.6 New Products and Potential Entrants
- 3.7 Mergers & Acquisitions, Expansion

#### 4 WORLD HISTORIC REVIEW FOR OUTDOOR SHOES BY GEOGRAPHIC REGION

- 4.1 World Historic Outdoor Shoes Market Size by Geographic Region (2017-2022)
- 4.1.1 Global Outdoor Shoes Annual Sales by Geographic Region (2017-2022)
- 4.1.2 Global Outdoor Shoes Annual Revenue by Geographic Region
- 4.2 World Historic Outdoor Shoes Market Size by Country/Region (2017-2022)
  - 4.2.1 Global Outdoor Shoes Annual Sales by Country/Region (2017-2022)
  - 4.2.2 Global Outdoor Shoes Annual Revenue by Country/Region
- 4.3 Americas Outdoor Shoes Sales Growth
- 4.4 APAC Outdoor Shoes Sales Growth
- 4.5 Europe Outdoor Shoes Sales Growth
- 4.6 Middle East & Africa Outdoor Shoes Sales Growth

#### **5 AMERICAS**

- 5.1 Americas Outdoor Shoes Sales by Country
  - 5.1.1 Americas Outdoor Shoes Sales by Country (2017-2022)
  - 5.1.2 Americas Outdoor Shoes Revenue by Country (2017-2022)
- 5.2 Americas Outdoor Shoes Sales by Type



- 5.3 Americas Outdoor Shoes Sales by Application
- 5.4 United States
- 5.5 Canada
- 5.6 Mexico
- 5.7 Brazil

#### 6 APAC

- 6.1 APAC Outdoor Shoes Sales by Region
  - 6.1.1 APAC Outdoor Shoes Sales by Region (2017-2022)
  - 6.1.2 APAC Outdoor Shoes Revenue by Region (2017-2022)
- 6.2 APAC Outdoor Shoes Sales by Type
- 6.3 APAC Outdoor Shoes Sales by Application
- 6.4 China
- 6.5 Japan
- 6.6 South Korea
- 6.7 Southeast Asia
- 6.8 India
- 6.9 Australia
- 6.10 China Taiwan

## **7 EUROPE**

- 7.1 Europe Outdoor Shoes by Country
  - 7.1.1 Europe Outdoor Shoes Sales by Country (2017-2022)
  - 7.1.2 Europe Outdoor Shoes Revenue by Country (2017-2022)
- 7.2 Europe Outdoor Shoes Sales by Type
- 7.3 Europe Outdoor Shoes Sales by Application
- 7.4 Germany
- 7.5 France
- 7.6 UK
- 7.7 Italy
- 7.8 Russia

## **8 MIDDLE EAST & AFRICA**

- 8.1 Middle East & Africa Outdoor Shoes by Country
- 8.1.1 Middle East & Africa Outdoor Shoes Sales by Country (2017-2022)
- 8.1.2 Middle East & Africa Outdoor Shoes Revenue by Country (2017-2022)



- 8.2 Middle East & Africa Outdoor Shoes Sales by Type
- 8.3 Middle East & Africa Outdoor Shoes Sales by Application
- 8.4 Egypt
- 8.5 South Africa
- 8.6 Israel
- 8.7 Turkey
- 8.8 GCC Countries

## 9 MARKET DRIVERS, CHALLENGES AND TRENDS

- 9.1 Market Drivers & Growth Opportunities
- 9.2 Market Challenges & Risks
- 9.3 Industry Trends

#### 10 MANUFACTURING COST STRUCTURE ANALYSIS

- 10.1 Raw Material and Suppliers
- 10.2 Manufacturing Cost Structure Analysis of Outdoor Shoes
- 10.3 Manufacturing Process Analysis of Outdoor Shoes
- 10.4 Industry Chain Structure of Outdoor Shoes

## 11 MARKETING, DISTRIBUTORS AND CUSTOMER

- 11.1 Sales Channel
  - 11.1.1 Direct Channels
  - 11.1.2 Indirect Channels
- 11.2 Outdoor Shoes Distributors
- 11.3 Outdoor Shoes Customer

# 12 WORLD FORECAST REVIEW FOR OUTDOOR SHOES BY GEOGRAPHIC REGION

- 12.1 Global Outdoor Shoes Market Size Forecast by Region
- 12.1.1 Global Outdoor Shoes Forecast by Region (2023-2028)
- 12.1.2 Global Outdoor Shoes Annual Revenue Forecast by Region (2023-2028)
- 12.2 Americas Forecast by Country
- 12.3 APAC Forecast by Region
- 12.4 Europe Forecast by Country
- 12.5 Middle East & Africa Forecast by Country



## 12.6 Global Outdoor Shoes Forecast by Type

## 12.7 Global Outdoor Shoes Forecast by Application

#### 13 KEY PLAYERS ANALYSIS

## 13.1 Scarpa

- 13.1.1 Scarpa Company Information
- 13.1.2 Scarpa Outdoor Shoes Product Offered
- 13.1.3 Scarpa Outdoor Shoes Sales, Revenue, Price and Gross Margin (2020-2022)
- 13.1.4 Scarpa Main Business Overview
- 13.1.5 Scarpa Latest Developments

### 13.2 Lowa

- 13.2.1 Lowa Company Information
- 13.2.2 Lowa Outdoor Shoes Product Offered
- 13.2.3 Lowa Outdoor Shoes Sales, Revenue, Price and Gross Margin (2020-2022)
- 13.2.4 Lowa Main Business Overview
- 13.2.5 Lowa Latest Developments

#### 13.3 Danner

- 13.3.1 Danner Company Information
- 13.3.2 Danner Outdoor Shoes Product Offered
- 13.3.3 Danner Outdoor Shoes Sales, Revenue, Price and Gross Margin (2020-2022)
- 13.3.4 Danner Main Business Overview
- 13.3.5 Danner Latest Developments

### 13.4 Salomon

- 13.4.1 Salomon Company Information
- 13.4.2 Salomon Outdoor Shoes Product Offered
- 13.4.3 Salomon Outdoor Shoes Sales, Revenue, Price and Gross Margin (2020-2022)
- 13.4.4 Salomon Main Business Overview
- 13.4.5 Salomon Latest Developments

#### 13.5 Merrell

- 13.5.1 Merrell Company Information
- 13.5.2 Merrell Outdoor Shoes Product Offered
- 13.5.3 Merrell Outdoor Shoes Sales, Revenue, Price and Gross Margin (2020-2022)
- 13.5.4 Merrell Main Business Overview
- 13.5.5 Merrell Latest Developments

#### 13.6 Zamberlan

- 13.6.1 Zamberlan Company Information
- 13.6.2 Zamberlan Outdoor Shoes Product Offered
- 13.6.3 Zamberlan Outdoor Shoes Sales, Revenue, Price and Gross Margin



## (2020-2022)

- 13.6.4 Zamberlan Main Business Overview
- 13.6.5 Zamberlan Latest Developments
- 13.7 Asolo
- 13.7.1 Asolo Company Information
- 13.7.2 Asolo Outdoor Shoes Product Offered
- 13.7.3 Asolo Outdoor Shoes Sales, Revenue, Price and Gross Margin (2020-2022)
- 13.7.4 Asolo Main Business Overview
- 13.7.5 Asolo Latest Developments
- 13.8 Garmont
- 13.8.1 Garmont Company Information
- 13.8.2 Garmont Outdoor Shoes Product Offered
- 13.8.3 Garmont Outdoor Shoes Sales, Revenue, Price and Gross Margin (2020-2022)
- 13.8.4 Garmont Main Business Overview
- 13.8.5 Garmont Latest Developments
- 13.9 Keen
  - 13.9.1 Keen Company Information
  - 13.9.2 Keen Outdoor Shoes Product Offered
  - 13.9.3 Keen Outdoor Shoes Sales, Revenue, Price and Gross Margin (2020-2022)
  - 13.9.4 Keen Main Business Overview
  - 13.9.5 Keen Latest Developments
- 13.10 Ecco
  - 13.10.1 Ecco Company Information
  - 13.10.2 Ecco Outdoor Shoes Product Offered
  - 13.10.3 Ecco Outdoor Shoes Sales, Revenue, Price and Gross Margin (2020-2022)
  - 13.10.4 Ecco Main Business Overview
  - 13.10.5 Ecco Latest Developments
- 13.11 Hinature
  - 13.11.1 Hinature Company Information
  - 13.11.2 Hinature Outdoor Shoes Product Offered
- 13.11.3 Hinature Outdoor Shoes Sales, Revenue, Price and Gross Margin
- (2020-2022)
  - 13.11.4 Hinature Main Business Overview
  - 13.11.5 Hinature Latest Developments
- 13.12 Meindl
  - 13.12.1 Meindl Company Information
  - 13.12.2 Meindl Outdoor Shoes Product Offered
  - 13.12.3 Meindl Outdoor Shoes Sales, Revenue, Price and Gross Margin (2020-2022)
  - 13.12.4 Meindl Main Business Overview



- 13.12.5 Meindl Latest Developments
- 13.13 Trezeta
  - 13.13.1 Trezeta Company Information
- 13.13.2 Trezeta Outdoor Shoes Product Offered
- 13.13.3 Trezeta Outdoor Shoes Sales, Revenue, Price and Gross Margin (2020-2022)
- 13.13.4 Trezeta Main Business Overview
- 13.13.5 Trezeta Latest Developments
- 13.14 Hanwag
  - 13.14.1 Hanwag Company Information
  - 13.14.2 Hanwag Outdoor Shoes Product Offered
  - 13.14.3 Hanwag Outdoor Shoes Sales, Revenue, Price and Gross Margin (2020-2022)
  - 13.14.4 Hanwag Main Business Overview
  - 13.14.5 Hanwag Latest Developments
- 13.15 Aku
  - 13.15.1 Aku Company Information
  - 13.15.2 Aku Outdoor Shoes Product Offered
  - 13.15.3 Aku Outdoor Shoes Sales, Revenue, Price and Gross Margin (2020-2022)
  - 13.15.4 Aku Main Business Overview
  - 13.15.5 Aku Latest Developments
- **13.16 TOREAD** 
  - 13.16.1 TOREAD Company Information
  - 13.16.2 TOREAD Outdoor Shoes Product Offered
- 13.16.3 TOREAD Outdoor Shoes Sales, Revenue, Price and Gross Margin
- (2020-2022)
  - 13.16.4 TOREAD Main Business Overview
  - 13.16.5 TOREAD Latest Developments
- 13.17 Columbia
  - 13.17.1 Columbia Company Information
  - 13.17.2 Columbia Outdoor Shoes Product Offered
  - 13.17.3 Columbia Outdoor Shoes Sales, Revenue, Price and Gross Margin
- (2020-2022)
  - 13.17.4 Columbia Main Business Overview
  - 13.17.5 Columbia Latest Developments
- 13.18 Camel
  - 13.18.1 Camel Company Information
  - 13.18.2 Camel Outdoor Shoes Product Offered
  - 13.18.3 Camel Outdoor Shoes Sales, Revenue, Price and Gross Margin (2020-2022)
  - 13.18.4 Camel Main Business Overview
  - 13.18.5 Camel Latest Developments



# 13.19 Arc'teryx

- 13.19.1 Arc'teryx Company Information
- 13.19.2 Arc'teryx Outdoor Shoes Product Offered
- 13.19.3 Arc'teryx Outdoor Shoes Sales, Revenue, Price and Gross Margin (2020-2022)
  - 13.19.4 Arc'teryx Main Business Overview
  - 13.19.5 Arc'teryx Latest Developments

## 14 RESEARCH FINDINGS AND CONCLUSION



## **List Of Tables**

#### LIST OF TABLES

- Table 1. Outdoor Shoes Annual Sales CAGR by Geographic Region (2017, 2022 &
- 2028) & (\$ millions)
- Table 2. Outdoor Shoes Annual Sales CAGR by Country/Region (2017, 2022 & 2028) & (\$ millions)
- Table 3. Major Players of Rock Climbing Shoes
- Table 4. Major Players of Approach Shoes
- Table 5. Major Players of Hiking Boots
- Table 6. Major Players of Trail Running Shoes
- Table 7. Major Players of Other
- Table 8. Global Outdoor Shoes Sales by Type (2017-2022) & (K Units)
- Table 9. Global Outdoor Shoes Sales Market Share by Type (2017-2022)
- Table 10. Global Outdoor Shoes Revenue by Type (2017-2022) & (\$ million)
- Table 11. Global Outdoor Shoes Revenue Market Share by Type (2017-2022)
- Table 12. Global Outdoor Shoes Sale Price by Type (2017-2022) & (USD/Unit)
- Table 13. Global Outdoor Shoes Sales by Application (2017-2022) & (K Units)
- Table 14. Global Outdoor Shoes Sales Market Share by Application (2017-2022)
- Table 15. Global Outdoor Shoes Revenue by Application (2017-2022)
- Table 16. Global Outdoor Shoes Revenue Market Share by Application (2017-2022)
- Table 17. Global Outdoor Shoes Sale Price by Application (2017-2022) & (USD/Unit)
- Table 18. Global Outdoor Shoes Sales by Company (2020-2022) & (K Units)
- Table 19. Global Outdoor Shoes Sales Market Share by Company (2020-2022)
- Table 20. Global Outdoor Shoes Revenue by Company (2020-2022) (\$ Millions)
- Table 21. Global Outdoor Shoes Revenue Market Share by Company (2020-2022)
- Table 22. Global Outdoor Shoes Sale Price by Company (2020-2022) & (USD/Unit)
- Table 23. Key Manufacturers Outdoor Shoes Producing Area Distribution and Sales Area
- Table 24. Players Outdoor Shoes Products Offered
- Table 25. Outdoor Shoes Concentration Ratio (CR3, CR5 and CR10) & (2020-2022)
- Table 26. New Products and Potential Entrants
- Table 27. Mergers & Acquisitions, Expansion
- Table 28. Global Outdoor Shoes Sales by Geographic Region (2017-2022) & (K Units)
- Table 29. Global Outdoor Shoes Sales Market Share Geographic Region (2017-2022)
- Table 30. Global Outdoor Shoes Revenue by Geographic Region (2017-2022) & (\$ millions)
- Table 31. Global Outdoor Shoes Revenue Market Share by Geographic Region



## (2017-2022)

- Table 32. Global Outdoor Shoes Sales by Country/Region (2017-2022) & (K Units)
- Table 33. Global Outdoor Shoes Sales Market Share by Country/Region (2017-2022)
- Table 34. Global Outdoor Shoes Revenue by Country/Region (2017-2022) & (\$ millions)
- Table 35. Global Outdoor Shoes Revenue Market Share by Country/Region (2017-2022)
- Table 36. Americas Outdoor Shoes Sales by Country (2017-2022) & (K Units)
- Table 37. Americas Outdoor Shoes Sales Market Share by Country (2017-2022)
- Table 38. Americas Outdoor Shoes Revenue by Country (2017-2022) & (\$ Millions)
- Table 39. Americas Outdoor Shoes Revenue Market Share by Country (2017-2022)
- Table 40. Americas Outdoor Shoes Sales by Type (2017-2022) & (K Units)
- Table 41. Americas Outdoor Shoes Sales Market Share by Type (2017-2022)
- Table 42. Americas Outdoor Shoes Sales by Application (2017-2022) & (K Units)
- Table 43. Americas Outdoor Shoes Sales Market Share by Application (2017-2022)
- Table 44. APAC Outdoor Shoes Sales by Region (2017-2022) & (K Units)
- Table 45. APAC Outdoor Shoes Sales Market Share by Region (2017-2022)
- Table 46. APAC Outdoor Shoes Revenue by Region (2017-2022) & (\$ Millions)
- Table 47. APAC Outdoor Shoes Revenue Market Share by Region (2017-2022)
- Table 48. APAC Outdoor Shoes Sales by Type (2017-2022) & (K Units)
- Table 49. APAC Outdoor Shoes Sales Market Share by Type (2017-2022)
- Table 50. APAC Outdoor Shoes Sales by Application (2017-2022) & (K Units)
- Table 51. APAC Outdoor Shoes Sales Market Share by Application (2017-2022)
- Table 52. Europe Outdoor Shoes Sales by Country (2017-2022) & (K Units)
- Table 53. Europe Outdoor Shoes Sales Market Share by Country (2017-2022)
- Table 54. Europe Outdoor Shoes Revenue by Country (2017-2022) & (\$ Millions)
- Table 55. Europe Outdoor Shoes Revenue Market Share by Country (2017-2022)
- Table 56. Europe Outdoor Shoes Sales by Type (2017-2022) & (K Units)
- Table 57. Europe Outdoor Shoes Sales Market Share by Type (2017-2022)
- Table 58. Europe Outdoor Shoes Sales by Application (2017-2022) & (K Units)
- Table 59. Europe Outdoor Shoes Sales Market Share by Application (2017-2022)
- Table 60. Middle East & Africa Outdoor Shoes Sales by Country (2017-2022) & (K Units)
- Table 61. Middle East & Africa Outdoor Shoes Sales Market Share by Country (2017-2022)
- Table 62. Middle East & Africa Outdoor Shoes Revenue by Country (2017-2022) & (\$ Millions)
- Table 63. Middle East & Africa Outdoor Shoes Revenue Market Share by Country (2017-2022)
- Table 64. Middle East & Africa Outdoor Shoes Sales by Type (2017-2022) & (K Units)



- Table 65. Middle East & Africa Outdoor Shoes Sales Market Share by Type (2017-2022)
- Table 66. Middle East & Africa Outdoor Shoes Sales by Application (2017-2022) & (K Units)
- Table 67. Middle East & Africa Outdoor Shoes Sales Market Share by Application (2017-2022)
- Table 68. Key Market Drivers & Growth Opportunities of Outdoor Shoes
- Table 69. Key Market Challenges & Risks of Outdoor Shoes
- Table 70. Key Industry Trends of Outdoor Shoes
- Table 71. Outdoor Shoes Raw Material
- Table 72. Key Suppliers of Raw Materials
- Table 73. Outdoor Shoes Distributors List
- Table 74. Outdoor Shoes Customer List
- Table 75. Global Outdoor Shoes Sales Forecast by Region (2023-2028) & (K Units)
- Table 76. Global Outdoor Shoes Sales Market Forecast by Region
- Table 77. Global Outdoor Shoes Revenue Forecast by Region (2023-2028) & (\$ millions)
- Table 78. Global Outdoor Shoes Revenue Market Share Forecast by Region (2023-2028)
- Table 79. Americas Outdoor Shoes Sales Forecast by Country (2023-2028) & (K Units)
- Table 80. Americas Outdoor Shoes Revenue Forecast by Country (2023-2028) & (\$ millions)
- Table 81. APAC Outdoor Shoes Sales Forecast by Region (2023-2028) & (K Units)
- Table 82. APAC Outdoor Shoes Revenue Forecast by Region (2023-2028) & (\$ millions)
- Table 83. Europe Outdoor Shoes Sales Forecast by Country (2023-2028) & (K Units)
- Table 84. Europe Outdoor Shoes Revenue Forecast by Country (2023-2028) & (\$ millions)
- Table 85. Middle East & Africa Outdoor Shoes Sales Forecast by Country (2023-2028) & (K Units)
- Table 86. Middle East & Africa Outdoor Shoes Revenue Forecast by Country (2023-2028) & (\$ millions)
- Table 87. Global Outdoor Shoes Sales Forecast by Type (2023-2028) & (K Units)
- Table 88. Global Outdoor Shoes Sales Market Share Forecast by Type (2023-2028)
- Table 89. Global Outdoor Shoes Revenue Forecast by Type (2023-2028) & (\$ Millions)
- Table 90. Global Outdoor Shoes Revenue Market Share Forecast by Type (2023-2028)
- Table 91. Global Outdoor Shoes Sales Forecast by Application (2023-2028) & (K Units)
- Table 92. Global Outdoor Shoes Sales Market Share Forecast by Application (2023-2028)



Table 93. Global Outdoor Shoes Revenue Forecast by Application (2023-2028) & (\$ Millions)

Table 94. Global Outdoor Shoes Revenue Market Share Forecast by Application (2023-2028)

Table 95. Scarpa Basic Information, Outdoor Shoes Manufacturing Base, Sales Area and Its Competitors

Table 96. Scarpa Outdoor Shoes Product Offered

Table 97. Scarpa Outdoor Shoes Sales (K Units), Revenue (\$ Million), Price (USD/Unit) and Gross Margin (2020-2022)

Table 98. Scarpa Main Business

Table 99. Scarpa Latest Developments

Table 100. Lowa Basic Information, Outdoor Shoes Manufacturing Base, Sales Area and Its Competitors

Table 101. Lowa Outdoor Shoes Product Offered

Table 102. Lowa Outdoor Shoes Sales (K Units), Revenue (\$ Million), Price (USD/Unit) and Gross Margin (2020-2022)

Table 103. Lowa Main Business

Table 104. Lowa Latest Developments

Table 105. Danner Basic Information, Outdoor Shoes Manufacturing Base, Sales Area and Its Competitors

Table 106. Danner Outdoor Shoes Product Offered

Table 107. Danner Outdoor Shoes Sales (K Units), Revenue (\$ Million), Price

(USD/Unit) and Gross Margin (2020-2022)

Table 108. Danner Main Business

Table 109. Danner Latest Developments

Table 110. Salomon Basic Information, Outdoor Shoes Manufacturing Base, Sales Area and Its Competitors

Table 111. Salomon Outdoor Shoes Product Offered

Table 112. Salomon Outdoor Shoes Sales (K Units), Revenue (\$ Million), Price

(USD/Unit) and Gross Margin (2020-2022)

Table 113. Salomon Main Business

Table 114. Salomon Latest Developments

Table 115. Merrell Basic Information, Outdoor Shoes Manufacturing Base, Sales Area and Its Competitors

Table 116. Merrell Outdoor Shoes Product Offered

Table 117. Merrell Outdoor Shoes Sales (K Units), Revenue (\$ Million), Price

(USD/Unit) and Gross Margin (2020-2022)

Table 118. Merrell Main Business

Table 119. Merrell Latest Developments



Table 120. Zamberlan Basic Information, Outdoor Shoes Manufacturing Base, Sales Area and Its Competitors

Table 121. Zamberlan Outdoor Shoes Product Offered

Table 122. Zamberlan Outdoor Shoes Sales (K Units), Revenue (\$ Million), Price

(USD/Unit) and Gross Margin (2020-2022)

Table 123. Zamberlan Main Business

Table 124. Zamberlan Latest Developments

Table 125. Asolo Basic Information, Outdoor Shoes Manufacturing Base, Sales Area and Its Competitors

Table 126. Asolo Outdoor Shoes Product Offered

Table 127. Asolo Outdoor Shoes Sales (K Units), Revenue (\$ Million), Price (USD/Unit) and Gross Margin (2020-2022)

Table 128. Asolo Main Business

Table 129. Asolo Latest Developments

Table 130. Garmont Basic Information, Outdoor Shoes Manufacturing Base, Sales Area and Its Competitors

Table 131. Garmont Outdoor Shoes Product Offered

Table 132. Garmont Outdoor Shoes Sales (K Units), Revenue (\$ Million), Price

(USD/Unit) and Gross Margin (2020-2022)

Table 133. Garmont Main Business

Table 134. Garmont Latest Developments

Table 135. Keen Basic Information, Outdoor Shoes Manufacturing Base, Sales Area and Its Competitors

Table 136. Keen Outdoor Shoes Product Offered

Table 137. Keen Outdoor Shoes Sales (K Units), Revenue (\$ Million), Price (USD/Unit) and Gross Margin (2020-2022)

Table 138. Keen Main Business

Table 139. Keen Latest Developments

Table 140. Ecco Basic Information, Outdoor Shoes Manufacturing Base, Sales Area and Its Competitors

Table 141. Ecco Outdoor Shoes Product Offered

Table 142. Ecco Outdoor Shoes Sales (K Units), Revenue (\$ Million), Price (USD/Unit) and Gross Margin (2020-2022)

Table 143. Ecco Main Business

Table 144. Ecco Latest Developments

Table 145. Hinature Basic Information, Outdoor Shoes Manufacturing Base, Sales Area and Its Competitors

Table 146. Hinature Outdoor Shoes Product Offered

Table 147. Hinature Outdoor Shoes Sales (K Units), Revenue (\$ Million), Price



(USD/Unit) and Gross Margin (2020-2022)

Table 148. Hinature Main Business

Table 149. Hinature Latest Developments

Table 150. Meindl Basic Information, Outdoor Shoes Manufacturing Base, Sales Area and Its Competitors

Table 151. Meindl Outdoor Shoes Product Offered

Table 152. Meindl Outdoor Shoes Sales (K Units), Revenue (\$ Million), Price

(USD/Unit) and Gross Margin (2020-2022)

Table 153. Meindl Main Business

Table 154. Meindl Latest Developments

Table 155. Trezeta Basic Information, Outdoor Shoes Manufacturing Base, Sales Area and Its Competitors

Table 156. Trezeta Outdoor Shoes Product Offered

Table 157. Trezeta Outdoor Shoes Sales (K Units), Revenue (\$ Million), Price

(USD/Unit) and Gross Margin (2020-2022)

Table 158. Trezeta Main Business

Table 159. Trezeta Latest Developments

Table 160. Hanwag Basic Information, Outdoor Shoes Manufacturing Base, Sales Area and Its Competitors

Table 161. Hanwag Outdoor Shoes Product Offered

Table 162. Hanwag Outdoor Shoes Sales (K Units), Revenue (\$ Million), Price

(USD/Unit) and Gross Margin (2020-2022)

Table 163. Hanwag Main Business

Table 164. Hanwag Latest Developments

Table 165. Aku Basic Information, Outdoor Shoes Manufacturing Base, Sales Area and Its Competitors

Table 166. Aku Outdoor Shoes Product Offered

Table 167. Aku Outdoor Shoes Sales (K Units), Revenue (\$ Million), Price (USD/Unit) and Gross Margin (2020-2022)

Table 168. Aku Main Business

Table 169. Aku Latest Developments

Table 170. TOREAD Basic Information, Outdoor Shoes Manufacturing Base, Sales

Area and Its Competitors

Table 171. TOREAD Outdoor Shoes Product Offered

Table 172. TOREAD Outdoor Shoes Sales (K Units), Revenue (\$ Million), Price

(USD/Unit) and Gross Margin (2020-2022)

Table 173. TOREAD Main Business

Table 174. TOREAD Latest Developments

Table 175. Columbia Basic Information, Outdoor Shoes Manufacturing Base, Sales



Area and Its Competitors

Table 176. Columbia Outdoor Shoes Product Offered

Table 177. Columbia Outdoor Shoes Sales (K Units), Revenue (\$ Million), Price

(USD/Unit) and Gross Margin (2020-2022)

Table 178. Columbia Main Business

Table 179. Columbia Latest Developments

Table 180. Camel Basic Information, Outdoor Shoes Manufacturing Base, Sales Area and Its Competitors

Table 181. Camel Outdoor Shoes Product Offered

Table 182. Camel Outdoor Shoes Sales (K Units), Revenue (\$ Million), Price (USD/Unit)

and Gross Margin (2020-2022)

Table 183. Camel Main Business

Table 184. Camel Latest Developments

Table 185. Arc'teryx Basic Information, Outdoor Shoes Manufacturing Base, Sales Area and Its Competitors

Table 186. Arc'teryx Outdoor Shoes Product Offered

Table 187. Arc'teryx Outdoor Shoes Sales (K Units), Revenue (\$ Million), Price

(USD/Unit) and Gross Margin (2020-2022)

Table 188. Arc'teryx Main Business

Table 189. Arc'teryx Latest Developments



# **List Of Figures**

#### LIST OF FIGURES

- Figure 1. Picture of Outdoor Shoes
- Figure 2. Outdoor Shoes Report Years Considered
- Figure 3. Research Objectives
- Figure 4. Research Methodology
- Figure 5. Research Process and Data Source
- Figure 6. Global Outdoor Shoes Sales Growth Rate 2017-2028 (K Units)
- Figure 7. Global Outdoor Shoes Revenue Growth Rate 2017-2028 (\$ Millions)
- Figure 8. Outdoor Shoes Sales by Region (2021 & 2028) & (\$ millions)
- Figure 9. Product Picture of Rock Climbing Shoes
- Figure 10. Product Picture of Approach Shoes
- Figure 11. Product Picture of Hiking Boots
- Figure 12. Product Picture of Trail Running Shoes
- Figure 13. Product Picture of Other
- Figure 14. Global Outdoor Shoes Sales Market Share by Type in 2021
- Figure 15. Global Outdoor Shoes Revenue Market Share by Type (2017-2022)
- Figure 16. Outdoor Shoes Consumed in Hiking
- Figure 17. Global Outdoor Shoes Market: Hiking (2017-2022) & (K Units)
- Figure 18. Outdoor Shoes Consumed in Trail Running
- Figure 19. Global Outdoor Shoes Market: Trail Running (2017-2022) & (K Units)
- Figure 20. Outdoor Shoes Consumed in Climbing
- Figure 21. Global Outdoor Shoes Market: Climbing (2017-2022) & (K Units)
- Figure 22. Outdoor Shoes Consumed in Other
- Figure 23. Global Outdoor Shoes Market: Other (2017-2022) & (K Units)
- Figure 24. Global Outdoor Shoes Sales Market Share by Application (2017-2022)
- Figure 25. Global Outdoor Shoes Revenue Market Share by Application in 2021
- Figure 26. Outdoor Shoes Revenue Market by Company in 2021 (\$ Million)
- Figure 27. Global Outdoor Shoes Revenue Market Share by Company in 2021
- Figure 28. Global Outdoor Shoes Sales Market Share by Geographic Region (2017-2022)
- Figure 29. Global Outdoor Shoes Revenue Market Share by Geographic Region in 2021
- Figure 30. Global Outdoor Shoes Sales Market Share by Region (2017-2022)
- Figure 31. Global Outdoor Shoes Revenue Market Share by Country/Region in 2021
- Figure 32. Americas Outdoor Shoes Sales 2017-2022 (K Units)
- Figure 33. Americas Outdoor Shoes Revenue 2017-2022 (\$ Millions)



- Figure 34. APAC Outdoor Shoes Sales 2017-2022 (K Units)
- Figure 35. APAC Outdoor Shoes Revenue 2017-2022 (\$ Millions)
- Figure 36. Europe Outdoor Shoes Sales 2017-2022 (K Units)
- Figure 37. Europe Outdoor Shoes Revenue 2017-2022 (\$ Millions)
- Figure 38. Middle East & Africa Outdoor Shoes Sales 2017-2022 (K Units)
- Figure 39. Middle East & Africa Outdoor Shoes Revenue 2017-2022 (\$ Millions)
- Figure 40. Americas Outdoor Shoes Sales Market Share by Country in 2021
- Figure 41. Americas Outdoor Shoes Revenue Market Share by Country in 2021
- Figure 42. United States Outdoor Shoes Revenue Growth 2017-2022 (\$ Millions)
- Figure 43. Canada Outdoor Shoes Revenue Growth 2017-2022 (\$ Millions)
- Figure 44. Mexico Outdoor Shoes Revenue Growth 2017-2022 (\$ Millions)
- Figure 45. Brazil Outdoor Shoes Revenue Growth 2017-2022 (\$ Millions)
- Figure 46. APAC Outdoor Shoes Sales Market Share by Region in 2021
- Figure 47. APAC Outdoor Shoes Revenue Market Share by Regions in 2021
- Figure 48. China Outdoor Shoes Revenue Growth 2017-2022 (\$ Millions)
- Figure 49. Japan Outdoor Shoes Revenue Growth 2017-2022 (\$ Millions)
- Figure 50. South Korea Outdoor Shoes Revenue Growth 2017-2022 (\$ Millions)
- Figure 51. Southeast Asia Outdoor Shoes Revenue Growth 2017-2022 (\$ Millions)
- Figure 52. India Outdoor Shoes Revenue Growth 2017-2022 (\$ Millions)
- Figure 53. Australia Outdoor Shoes Revenue Growth 2017-2022 (\$ Millions)
- Figure 54. Europe Outdoor Shoes Sales Market Share by Country in 2021
- Figure 55. Europe Outdoor Shoes Revenue Market Share by Country in 2021
- Figure 56. Germany Outdoor Shoes Revenue Growth 2017-2022 (\$ Millions)
- Figure 57. France Outdoor Shoes Revenue Growth 2017-2022 (\$ Millions)
- Figure 58. UK Outdoor Shoes Revenue Growth 2017-2022 (\$ Millions)
- Figure 59. Italy Outdoor Shoes Revenue Growth 2017-2022 (\$ Millions)
- Figure 60. Russia Outdoor Shoes Revenue Growth 2017-2022 (\$ Millions)
- Figure 61. Middle East & Africa Outdoor Shoes Sales Market Share by Country in 2021
- Figure 62. Middle East & Africa Outdoor Shoes Revenue Market Share by Country in 2021
- Figure 63. Egypt Outdoor Shoes Revenue Growth 2017-2022 (\$ Millions)
- Figure 64. South Africa Outdoor Shoes Revenue Growth 2017-2022 (\$ Millions)
- Figure 65. Israel Outdoor Shoes Revenue Growth 2017-2022 (\$ Millions)
- Figure 66. Turkey Outdoor Shoes Revenue Growth 2017-2022 (\$ Millions)
- Figure 67. GCC Country Outdoor Shoes Revenue Growth 2017-2022 (\$ Millions)
- Figure 68. Manufacturing Cost Structure Analysis of Outdoor Shoes in 2021
- Figure 69. Manufacturing Process Analysis of Outdoor Shoes
- Figure 70. Industry Chain Structure of Outdoor Shoes
- Figure 71. Channels of Distribution



Figure 72. Distributors Profiles



## I would like to order

Product name: Global Outdoor Shoes Market Growth 2022-2028

Product link: https://marketpublishers.com/r/G819318DF989EN.html

Price: US\$ 3,660.00 (Single User License / Electronic Delivery)

If you want to order Corporate License or Hard Copy, please, contact our Customer

Service:

info@marketpublishers.com

# **Payment**

To pay by Credit Card (Visa, MasterCard, American Express, PayPal), please, click button on product page <a href="https://marketpublishers.com/r/G819318DF989EN.html">https://marketpublishers.com/r/G819318DF989EN.html</a>

To pay by Wire Transfer, please, fill in your contact details in the form below:

First name:	
Last name:	
Email:	
Company:	
Address:	
City:	
Zip code:	
Country:	
Tel:	
Fax:	
Your message:	
	**All fields are required
	Custumer signature

Please, note that by ordering from marketpublishers.com you are agreeing to our Terms & Conditions at <a href="https://marketpublishers.com/docs/terms.html">https://marketpublishers.com/docs/terms.html</a>

To place an order via fax simply print this form, fill in the information below and fax the completed form to +44 20 7900 3970