

Global Outdoor Knife Market Growth 2024-2030

https://marketpublishers.com/r/GFC028FA9CDEN.html

Date: March 2024

Pages: 125

Price: US\$ 3,660.00 (Single User License)

ID: GFC028FA9CDEN

Abstracts

The report requires updating with new data and is sent in 48 hours after order is placed.

According to our LPI (LP Information) latest study, the global Outdoor Knife market size was valued at US\$ million in 2023. With growing demand in downstream market, the Outdoor Knife is forecast to a readjusted size of US\$ million by 2030 with a CAGR of % during review period.

The research report highlights the growth potential of the global Outdoor Knife market. Outdoor Knife are expected to show stable growth in the future market. However, product differentiation, reducing costs, and supply chain optimization remain crucial for the widespread adoption of Outdoor Knife. Market players need to invest in research and development, forge strategic partnerships, and align their offerings with evolving consumer preferences to capitalize on the immense opportunities presented by the Outdoor Knife market.

A knife is a tool with a cutting edge or blade attached to a handle. Outdoor Knife refers to the knife for outdoor use, mainly covers Hunting, Survival, Tactical and Others.

Key Features:

The report on Outdoor Knife market reflects various aspects and provide valuable insights into the industry.

Market Size and Growth: The research report provide an overview of the current size and growth of the Outdoor Knife market. It may include historical data, market segmentation by Type (e.g., Folding, Fixed Blade), and regional breakdowns.

Market Drivers and Challenges: The report can identify and analyse the factors driving



the growth of the Outdoor Knife market, such as government regulations, environmental concerns, technological advancements, and changing consumer preferences. It can also highlight the challenges faced by the industry, including infrastructure limitations, range anxiety, and high upfront costs.

Competitive Landscape: The research report provides analysis of the competitive landscape within the Outdoor Knife market. It includes profiles of key players, their market share, strategies, and product offerings. The report can also highlight emerging players and their potential impact on the market.

Technological Developments: The research report can delve into the latest technological developments in the Outdoor Knife industry. This include advancements in Outdoor Knife technology, Outdoor Knife new entrants, Outdoor Knife new investment, and other innovations that are shaping the future of Outdoor Knife.

Downstream Procumbent Preference: The report can shed light on customer procumbent behaviour and adoption trends in the Outdoor Knife market. It includes factors influencing customer 'purchasing decisions, preferences for Outdoor Knife product.

Government Policies and Incentives: The research report analyse the impact of government policies and incentives on the Outdoor Knife market. This may include an assessment of regulatory frameworks, subsidies, tax incentives, and other measures aimed at promoting Outdoor Knife market. The report also evaluates the effectiveness of these policies in driving market growth.

Environmental Impact and Sustainability: The research report assess the environmental impact and sustainability aspects of the Outdoor Knife market.

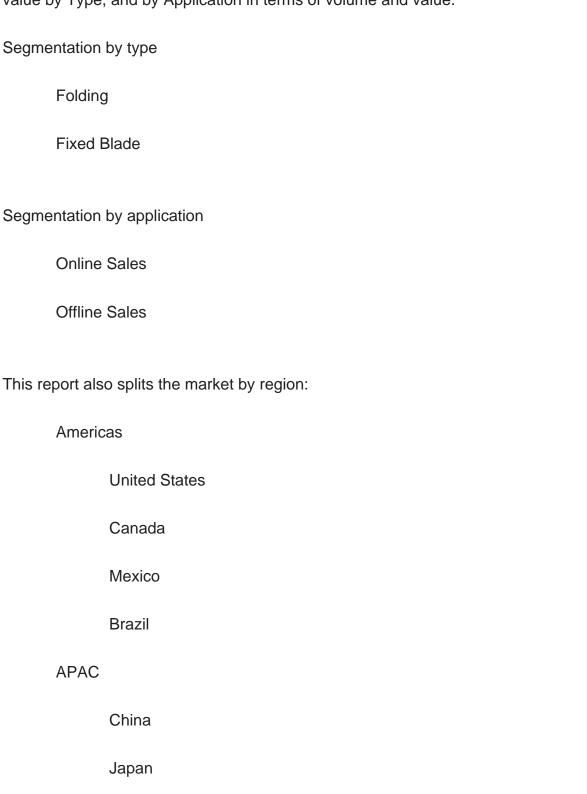
Market Forecasts and Future Outlook: Based on the analysis conducted, the research report provide market forecasts and outlook for the Outdoor Knife industry. This includes projections of market size, growth rates, regional trends, and predictions on technological advancements and policy developments.

Recommendations and Opportunities: The report conclude with recommendations for industry stakeholders, policymakers, and investors. It highlights potential opportunities for market players to capitalize on emerging trends, overcome challenges, and contribute to the growth and development of the Outdoor Knife market.




Market Segmentation:

Outdoor Knife market is split by Type and by Application. For the period 2019-2030, the growth among segments provides accurate calculations and forecasts for consumption value by Type, and by Application in terms of volume and value.



Korea



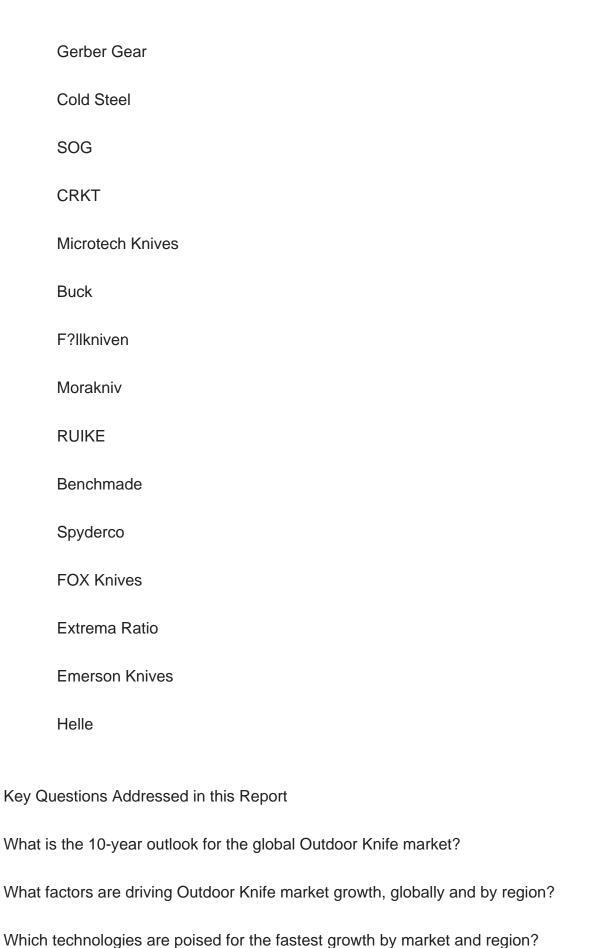


The below companies that are profiled have been selected based on inputs gathered from primary experts and analyzing the company's coverage, product portfolio, its market penetration.

KA-BAR

ESEE







How do Outdoor Knife market opportunities vary by end market size?

How does Outdoor Knife break out type, application?



Contents

1 SCOPE OF THE REPORT

- 1.1 Market Introduction
- 1.2 Years Considered
- 1.3 Research Objectives
- 1.4 Market Research Methodology
- 1.5 Research Process and Data Source
- 1.6 Economic Indicators
- 1.7 Currency Considered
- 1.8 Market Estimation Caveats

2 EXECUTIVE SUMMARY

- 2.1 World Market Overview
 - 2.1.1 Global Outdoor Knife Annual Sales 2019-2030
- 2.1.2 World Current & Future Analysis for Outdoor Knife by Geographic Region, 2019, 2023 & 2030
- 2.1.3 World Current & Future Analysis for Outdoor Knife by Country/Region, 2019, 2023 & 2030
- 2.2 Outdoor Knife Segment by Type
 - 2.2.1 Folding
 - 2.2.2 Fixed Blade
- 2.3 Outdoor Knife Sales by Type
 - 2.3.1 Global Outdoor Knife Sales Market Share by Type (2019-2024)
 - 2.3.2 Global Outdoor Knife Revenue and Market Share by Type (2019-2024)
 - 2.3.3 Global Outdoor Knife Sale Price by Type (2019-2024)
- 2.4 Outdoor Knife Segment by Application
 - 2.4.1 Online Sales
 - 2.4.2 Offline Sales
- 2.5 Outdoor Knife Sales by Application
 - 2.5.1 Global Outdoor Knife Sale Market Share by Application (2019-2024)
 - 2.5.2 Global Outdoor Knife Revenue and Market Share by Application (2019-2024)
 - 2.5.3 Global Outdoor Knife Sale Price by Application (2019-2024)

3 GLOBAL OUTDOOR KNIFE BY COMPANY

3.1 Global Outdoor Knife Breakdown Data by Company



- 3.1.1 Global Outdoor Knife Annual Sales by Company (2019-2024)
- 3.1.2 Global Outdoor Knife Sales Market Share by Company (2019-2024)
- 3.2 Global Outdoor Knife Annual Revenue by Company (2019-2024)
 - 3.2.1 Global Outdoor Knife Revenue by Company (2019-2024)
 - 3.2.2 Global Outdoor Knife Revenue Market Share by Company (2019-2024)
- 3.3 Global Outdoor Knife Sale Price by Company
- 3.4 Key Manufacturers Outdoor Knife Producing Area Distribution, Sales Area, Product Type
 - 3.4.1 Key Manufacturers Outdoor Knife Product Location Distribution
 - 3.4.2 Players Outdoor Knife Products Offered
- 3.5 Market Concentration Rate Analysis
 - 3.5.1 Competition Landscape Analysis
- 3.5.2 Concentration Ratio (CR3, CR5 and CR10) & (2019-2024)
- 3.6 New Products and Potential Entrants
- 3.7 Mergers & Acquisitions, Expansion

4 WORLD HISTORIC REVIEW FOR OUTDOOR KNIFE BY GEOGRAPHIC REGION

- 4.1 World Historic Outdoor Knife Market Size by Geographic Region (2019-2024)
 - 4.1.1 Global Outdoor Knife Annual Sales by Geographic Region (2019-2024)
- 4.1.2 Global Outdoor Knife Annual Revenue by Geographic Region (2019-2024)
- 4.2 World Historic Outdoor Knife Market Size by Country/Region (2019-2024)
 - 4.2.1 Global Outdoor Knife Annual Sales by Country/Region (2019-2024)
- 4.2.2 Global Outdoor Knife Annual Revenue by Country/Region (2019-2024)
- 4.3 Americas Outdoor Knife Sales Growth
- 4.4 APAC Outdoor Knife Sales Growth
- 4.5 Europe Outdoor Knife Sales Growth
- 4.6 Middle East & Africa Outdoor Knife Sales Growth

5 AMERICAS

- 5.1 Americas Outdoor Knife Sales by Country
 - 5.1.1 Americas Outdoor Knife Sales by Country (2019-2024)
 - 5.1.2 Americas Outdoor Knife Revenue by Country (2019-2024)
- 5.2 Americas Outdoor Knife Sales by Type
- 5.3 Americas Outdoor Knife Sales by Application
- 5.4 United States
- 5.5 Canada
- 5.6 Mexico



5.7 Brazil

6 APAC

- 6.1 APAC Outdoor Knife Sales by Region
 - 6.1.1 APAC Outdoor Knife Sales by Region (2019-2024)
 - 6.1.2 APAC Outdoor Knife Revenue by Region (2019-2024)
- 6.2 APAC Outdoor Knife Sales by Type
- 6.3 APAC Outdoor Knife Sales by Application
- 6.4 China
- 6.5 Japan
- 6.6 South Korea
- 6.7 Southeast Asia
- 6.8 India
- 6.9 Australia
- 6.10 China Taiwan

7 EUROPE

- 7.1 Europe Outdoor Knife by Country
 - 7.1.1 Europe Outdoor Knife Sales by Country (2019-2024)
 - 7.1.2 Europe Outdoor Knife Revenue by Country (2019-2024)
- 7.2 Europe Outdoor Knife Sales by Type
- 7.3 Europe Outdoor Knife Sales by Application
- 7.4 Germany
- 7.5 France
- 7.6 UK
- 7.7 Italy
- 7.8 Russia

8 MIDDLE EAST & AFRICA

- 8.1 Middle East & Africa Outdoor Knife by Country
 - 8.1.1 Middle East & Africa Outdoor Knife Sales by Country (2019-2024)
 - 8.1.2 Middle East & Africa Outdoor Knife Revenue by Country (2019-2024)
- 8.2 Middle East & Africa Outdoor Knife Sales by Type
- 8.3 Middle East & Africa Outdoor Knife Sales by Application
- 8.4 Egypt
- 8.5 South Africa



- 8.6 Israel
- 8.7 Turkey
- 8.8 GCC Countries

9 MARKET DRIVERS, CHALLENGES AND TRENDS

- 9.1 Market Drivers & Growth Opportunities
- 9.2 Market Challenges & Risks
- 9.3 Industry Trends

10 MANUFACTURING COST STRUCTURE ANALYSIS

- 10.1 Raw Material and Suppliers
- 10.2 Manufacturing Cost Structure Analysis of Outdoor Knife
- 10.3 Manufacturing Process Analysis of Outdoor Knife
- 10.4 Industry Chain Structure of Outdoor Knife

11 MARKETING, DISTRIBUTORS AND CUSTOMER

- 11.1 Sales Channel
 - 11.1.1 Direct Channels
 - 11.1.2 Indirect Channels
- 11.2 Outdoor Knife Distributors
- 11.3 Outdoor Knife Customer

12 WORLD FORECAST REVIEW FOR OUTDOOR KNIFE BY GEOGRAPHIC REGION

- 12.1 Global Outdoor Knife Market Size Forecast by Region
 - 12.1.1 Global Outdoor Knife Forecast by Region (2025-2030)
 - 12.1.2 Global Outdoor Knife Annual Revenue Forecast by Region (2025-2030)
- 12.2 Americas Forecast by Country
- 12.3 APAC Forecast by Region
- 12.4 Europe Forecast by Country
- 12.5 Middle East & Africa Forecast by Country
- 12.6 Global Outdoor Knife Forecast by Type
- 12.7 Global Outdoor Knife Forecast by Application

13 KEY PLAYERS ANALYSIS



13.1 KA-BAR

- 13.1.1 KA-BAR Company Information
- 13.1.2 KA-BAR Outdoor Knife Product Portfolios and Specifications
- 13.1.3 KA-BAR Outdoor Knife Sales, Revenue, Price and Gross Margin (2019-2024)
- 13.1.4 KA-BAR Main Business Overview
- 13.1.5 KA-BAR Latest Developments

13.2 ESEE

- 13.2.1 ESEE Company Information
- 13.2.2 ESEE Outdoor Knife Product Portfolios and Specifications
- 13.2.3 ESEE Outdoor Knife Sales, Revenue, Price and Gross Margin (2019-2024)
- 13.2.4 ESEE Main Business Overview
- 13.2.5 ESEE Latest Developments
- 13.3 Gerber Gear
 - 13.3.1 Gerber Gear Company Information
 - 13.3.2 Gerber Gear Outdoor Knife Product Portfolios and Specifications
- 13.3.3 Gerber Gear Outdoor Knife Sales, Revenue, Price and Gross Margin

(2019-2024)

- 13.3.4 Gerber Gear Main Business Overview
- 13.3.5 Gerber Gear Latest Developments
- 13.4 Cold Steel
 - 13.4.1 Cold Steel Company Information
 - 13.4.2 Cold Steel Outdoor Knife Product Portfolios and Specifications
 - 13.4.3 Cold Steel Outdoor Knife Sales, Revenue, Price and Gross Margin (2019-2024)
 - 13.4.4 Cold Steel Main Business Overview
- 13.4.5 Cold Steel Latest Developments

13.5 SOG

- 13.5.1 SOG Company Information
- 13.5.2 SOG Outdoor Knife Product Portfolios and Specifications
- 13.5.3 SOG Outdoor Knife Sales, Revenue, Price and Gross Margin (2019-2024)
- 13.5.4 SOG Main Business Overview
- 13.5.5 SOG Latest Developments

13.6 CRKT

- 13.6.1 CRKT Company Information
- 13.6.2 CRKT Outdoor Knife Product Portfolios and Specifications
- 13.6.3 CRKT Outdoor Knife Sales, Revenue, Price and Gross Margin (2019-2024)
- 13.6.4 CRKT Main Business Overview
- 13.6.5 CRKT Latest Developments
- 13.7 Microtech Knives



- 13.7.1 Microtech Knives Company Information
- 13.7.2 Microtech Knives Outdoor Knife Product Portfolios and Specifications
- 13.7.3 Microtech Knives Outdoor Knife Sales, Revenue, Price and Gross Margin (2019-2024)
 - 13.7.4 Microtech Knives Main Business Overview
 - 13.7.5 Microtech Knives Latest Developments
- 13.8 Buck
 - 13.8.1 Buck Company Information
 - 13.8.2 Buck Outdoor Knife Product Portfolios and Specifications
 - 13.8.3 Buck Outdoor Knife Sales, Revenue, Price and Gross Margin (2019-2024)
 - 13.8.4 Buck Main Business Overview
 - 13.8.5 Buck Latest Developments
- 13.9 F?llkniven
 - 13.9.1 F?llkniven Company Information
 - 13.9.2 F?llkniven Outdoor Knife Product Portfolios and Specifications
- 13.9.3 F?llkniven Outdoor Knife Sales, Revenue, Price and Gross Margin (2019-2024)
- 13.9.4 F?llkniven Main Business Overview
- 13.9.5 F?llkniven Latest Developments
- 13.10 Morakniv
 - 13.10.1 Morakniv Company Information
 - 13.10.2 Morakniv Outdoor Knife Product Portfolios and Specifications
- 13.10.3 Morakniv Outdoor Knife Sales, Revenue, Price and Gross Margin (2019-2024)
- 13.10.4 Morakniv Main Business Overview
- 13.10.5 Morakniv Latest Developments
- 13.11 RUIKE
 - 13.11.1 RUIKE Company Information
 - 13.11.2 RUIKE Outdoor Knife Product Portfolios and Specifications
 - 13.11.3 RUIKE Outdoor Knife Sales, Revenue, Price and Gross Margin (2019-2024)
 - 13.11.4 RUIKE Main Business Overview
 - 13.11.5 RUIKE Latest Developments
- 13.12 Benchmade
 - 13.12.1 Benchmade Company Information
 - 13.12.2 Benchmade Outdoor Knife Product Portfolios and Specifications
- 13.12.3 Benchmade Outdoor Knife Sales, Revenue, Price and Gross Margin (2019-2024)
 - 13.12.4 Benchmade Main Business Overview
 - 13.12.5 Benchmade Latest Developments
- 13.13 Spyderco
 - 13.13.1 Spyderco Company Information



- 13.13.2 Spyderco Outdoor Knife Product Portfolios and Specifications
- 13.13.3 Spyderco Outdoor Knife Sales, Revenue, Price and Gross Margin (2019-2024)
- 13.13.4 Spyderco Main Business Overview
- 13.13.5 Spyderco Latest Developments
- 13.14 FOX Knives
 - 13.14.1 FOX Knives Company Information
 - 13.14.2 FOX Knives Outdoor Knife Product Portfolios and Specifications
- 13.14.3 FOX Knives Outdoor Knife Sales, Revenue, Price and Gross Margin (2019-2024)
 - 13.14.4 FOX Knives Main Business Overview
 - 13.14.5 FOX Knives Latest Developments
- 13.15 Extrema Ratio
- 13.15.1 Extrema Ratio Company Information
- 13.15.2 Extrema Ratio Outdoor Knife Product Portfolios and Specifications
- 13.15.3 Extrema Ratio Outdoor Knife Sales, Revenue, Price and Gross Margin (2019-2024)
 - 13.15.4 Extrema Ratio Main Business Overview
 - 13.15.5 Extrema Ratio Latest Developments
- 13.16 Emerson Knives
 - 13.16.1 Emerson Knives Company Information
 - 13.16.2 Emerson Knives Outdoor Knife Product Portfolios and Specifications
- 13.16.3 Emerson Knives Outdoor Knife Sales, Revenue, Price and Gross Margin (2019-2024)
 - 13.16.4 Emerson Knives Main Business Overview
 - 13.16.5 Emerson Knives Latest Developments
- 13.17 Helle
 - 13.17.1 Helle Company Information
 - 13.17.2 Helle Outdoor Knife Product Portfolios and Specifications
 - 13.17.3 Helle Outdoor Knife Sales, Revenue, Price and Gross Margin (2019-2024)
 - 13.17.4 Helle Main Business Overview
 - 13.17.5 Helle Latest Developments

14 RESEARCH FINDINGS AND CONCLUSION



List Of Tables

LIST OF TABLES

- Table 1. Outdoor Knife Annual Sales CAGR by Geographic Region (2019, 2023 &
- 2030) & (\$ millions)
- Table 2. Outdoor Knife Annual Sales CAGR by Country/Region (2019, 2023 & 2030) & (\$ millions)
- Table 3. Major Players of Folding
- Table 4. Major Players of Fixed Blade
- Table 5. Global Outdoor Knife Sales by Type (2019-2024) & (K Units)
- Table 6. Global Outdoor Knife Sales Market Share by Type (2019-2024)
- Table 7. Global Outdoor Knife Revenue by Type (2019-2024) & (\$ million)
- Table 8. Global Outdoor Knife Revenue Market Share by Type (2019-2024)
- Table 9. Global Outdoor Knife Sale Price by Type (2019-2024) & (USD/Unit)
- Table 10. Global Outdoor Knife Sales by Application (2019-2024) & (K Units)
- Table 11. Global Outdoor Knife Sales Market Share by Application (2019-2024)
- Table 12. Global Outdoor Knife Revenue by Application (2019-2024)
- Table 13. Global Outdoor Knife Revenue Market Share by Application (2019-2024)
- Table 14. Global Outdoor Knife Sale Price by Application (2019-2024) & (USD/Unit)
- Table 15. Global Outdoor Knife Sales by Company (2019-2024) & (K Units)
- Table 16. Global Outdoor Knife Sales Market Share by Company (2019-2024)
- Table 17. Global Outdoor Knife Revenue by Company (2019-2024) (\$ Millions)
- Table 18. Global Outdoor Knife Revenue Market Share by Company (2019-2024)
- Table 19. Global Outdoor Knife Sale Price by Company (2019-2024) & (USD/Unit)
- Table 20. Key Manufacturers Outdoor Knife Producing Area Distribution and Sales Area
- Table 21. Players Outdoor Knife Products Offered
- Table 22. Outdoor Knife Concentration Ratio (CR3, CR5 and CR10) & (2019-2024)
- Table 23. New Products and Potential Entrants
- Table 24. Mergers & Acquisitions, Expansion
- Table 25. Global Outdoor Knife Sales by Geographic Region (2019-2024) & (K Units)
- Table 26. Global Outdoor Knife Sales Market Share Geographic Region (2019-2024)
- Table 27. Global Outdoor Knife Revenue by Geographic Region (2019-2024) & (\$ millions)
- Table 28. Global Outdoor Knife Revenue Market Share by Geographic Region (2019-2024)
- Table 29. Global Outdoor Knife Sales by Country/Region (2019-2024) & (K Units)
- Table 30. Global Outdoor Knife Sales Market Share by Country/Region (2019-2024)
- Table 31. Global Outdoor Knife Revenue by Country/Region (2019-2024) & (\$ millions)



- Table 32. Global Outdoor Knife Revenue Market Share by Country/Region (2019-2024)
- Table 33. Americas Outdoor Knife Sales by Country (2019-2024) & (K Units)
- Table 34. Americas Outdoor Knife Sales Market Share by Country (2019-2024)
- Table 35. Americas Outdoor Knife Revenue by Country (2019-2024) & (\$ Millions)
- Table 36. Americas Outdoor Knife Revenue Market Share by Country (2019-2024)
- Table 37. Americas Outdoor Knife Sales by Type (2019-2024) & (K Units)
- Table 38. Americas Outdoor Knife Sales by Application (2019-2024) & (K Units)
- Table 39. APAC Outdoor Knife Sales by Region (2019-2024) & (K Units)
- Table 40. APAC Outdoor Knife Sales Market Share by Region (2019-2024)
- Table 41. APAC Outdoor Knife Revenue by Region (2019-2024) & (\$ Millions)
- Table 42. APAC Outdoor Knife Revenue Market Share by Region (2019-2024)
- Table 43. APAC Outdoor Knife Sales by Type (2019-2024) & (K Units)
- Table 44. APAC Outdoor Knife Sales by Application (2019-2024) & (K Units)
- Table 45. Europe Outdoor Knife Sales by Country (2019-2024) & (K Units)
- Table 46. Europe Outdoor Knife Sales Market Share by Country (2019-2024)
- Table 47. Europe Outdoor Knife Revenue by Country (2019-2024) & (\$ Millions)
- Table 48. Europe Outdoor Knife Revenue Market Share by Country (2019-2024)
- Table 49. Europe Outdoor Knife Sales by Type (2019-2024) & (K Units)
- Table 50. Europe Outdoor Knife Sales by Application (2019-2024) & (K Units)
- Table 51. Middle East & Africa Outdoor Knife Sales by Country (2019-2024) & (K Units)
- Table 52. Middle East & Africa Outdoor Knife Sales Market Share by Country (2019-2024)
- Table 53. Middle East & Africa Outdoor Knife Revenue by Country (2019-2024) & (\$ Millions)
- Table 54. Middle East & Africa Outdoor Knife Revenue Market Share by Country (2019-2024)
- Table 55. Middle East & Africa Outdoor Knife Sales by Type (2019-2024) & (K Units)
- Table 56. Middle East & Africa Outdoor Knife Sales by Application (2019-2024) & (K Units)
- Table 57. Key Market Drivers & Growth Opportunities of Outdoor Knife
- Table 58. Key Market Challenges & Risks of Outdoor Knife
- Table 59. Key Industry Trends of Outdoor Knife
- Table 60. Outdoor Knife Raw Material
- Table 61. Key Suppliers of Raw Materials
- Table 62. Outdoor Knife Distributors List
- Table 63. Outdoor Knife Customer List
- Table 64. Global Outdoor Knife Sales Forecast by Region (2025-2030) & (K Units)
- Table 65. Global Outdoor Knife Revenue Forecast by Region (2025-2030) & (\$ millions)
- Table 66. Americas Outdoor Knife Sales Forecast by Country (2025-2030) & (K Units)



- Table 67. Americas Outdoor Knife Revenue Forecast by Country (2025-2030) & (\$ millions)
- Table 68. APAC Outdoor Knife Sales Forecast by Region (2025-2030) & (K Units)
- Table 69. APAC Outdoor Knife Revenue Forecast by Region (2025-2030) & (\$ millions)
- Table 70. Europe Outdoor Knife Sales Forecast by Country (2025-2030) & (K Units)
- Table 71. Europe Outdoor Knife Revenue Forecast by Country (2025-2030) & (\$ millions)
- Table 72. Middle East & Africa Outdoor Knife Sales Forecast by Country (2025-2030) & (K Units)
- Table 73. Middle East & Africa Outdoor Knife Revenue Forecast by Country (2025-2030) & (\$ millions)
- Table 74. Global Outdoor Knife Sales Forecast by Type (2025-2030) & (K Units)
- Table 75. Global Outdoor Knife Revenue Forecast by Type (2025-2030) & (\$ Millions)
- Table 76. Global Outdoor Knife Sales Forecast by Application (2025-2030) & (K Units)
- Table 77. Global Outdoor Knife Revenue Forecast by Application (2025-2030) & (\$ Millions)
- Table 78. KA-BAR Basic Information, Outdoor Knife Manufacturing Base, Sales Area and Its Competitors
- Table 79. KA-BAR Outdoor Knife Product Portfolios and Specifications
- Table 80. KA-BAR Outdoor Knife Sales (K Units), Revenue (\$ Million), Price (USD/Unit) and Gross Margin (2019-2024)
- Table 81. KA-BAR Main Business
- Table 82. KA-BAR Latest Developments
- Table 83. ESEE Basic Information, Outdoor Knife Manufacturing Base, Sales Area and Its Competitors
- Table 84. ESEE Outdoor Knife Product Portfolios and Specifications
- Table 85. ESEE Outdoor Knife Sales (K Units), Revenue (\$ Million), Price (USD/Unit) and Gross Margin (2019-2024)
- Table 86. ESEE Main Business
- Table 87. ESEE Latest Developments
- Table 88. Gerber Gear Basic Information, Outdoor Knife Manufacturing Base, Sales Area and Its Competitors
- Table 89. Gerber Gear Outdoor Knife Product Portfolios and Specifications
- Table 90. Gerber Gear Outdoor Knife Sales (K Units), Revenue (\$ Million), Price (USD/Unit) and Gross Margin (2019-2024)
- Table 91. Gerber Gear Main Business
- Table 92. Gerber Gear Latest Developments
- Table 93. Cold Steel Basic Information, Outdoor Knife Manufacturing Base, Sales Area and Its Competitors



Table 94. Cold Steel Outdoor Knife Product Portfolios and Specifications

Table 95. Cold Steel Outdoor Knife Sales (K Units), Revenue (\$ Million), Price

(USD/Unit) and Gross Margin (2019-2024)

Table 96. Cold Steel Main Business

Table 97. Cold Steel Latest Developments

Table 98. SOG Basic Information, Outdoor Knife Manufacturing Base, Sales Area and Its Competitors

Table 99. SOG Outdoor Knife Product Portfolios and Specifications

Table 100. SOG Outdoor Knife Sales (K Units), Revenue (\$ Million), Price (USD/Unit) and Gross Margin (2019-2024)

Table 101. SOG Main Business

Table 102. SOG Latest Developments

Table 103. CRKT Basic Information, Outdoor Knife Manufacturing Base, Sales Area and Its Competitors

Table 104. CRKT Outdoor Knife Product Portfolios and Specifications

Table 105. CRKT Outdoor Knife Sales (K Units), Revenue (\$ Million), Price (USD/Unit) and Gross Margin (2019-2024)

Table 106. CRKT Main Business

Table 107. CRKT Latest Developments

Table 108. Microtech Knives Basic Information, Outdoor Knife Manufacturing Base,

Sales Area and Its Competitors

Table 109. Microtech Knives Outdoor Knife Product Portfolios and Specifications

Table 110. Microtech Knives Outdoor Knife Sales (K Units), Revenue (\$ Million), Price (USD/Unit) and Gross Margin (2019-2024)

Table 111. Microtech Knives Main Business

Table 112. Microtech Knives Latest Developments

Table 113. Buck Basic Information, Outdoor Knife Manufacturing Base, Sales Area and Its Competitors

Table 114. Buck Outdoor Knife Product Portfolios and Specifications

Table 115. Buck Outdoor Knife Sales (K Units), Revenue (\$ Million), Price (USD/Unit) and Gross Margin (2019-2024)

Table 116. Buck Main Business

Table 117. Buck Latest Developments

Table 118. F?llkniven Basic Information, Outdoor Knife Manufacturing Base, Sales Area and Its Competitors

Table 119. F?llkniven Outdoor Knife Product Portfolios and Specifications

Table 120. F?llkniven Outdoor Knife Sales (K Units), Revenue (\$ Million), Price

(USD/Unit) and Gross Margin (2019-2024)

Table 121. F?llkniven Main Business



Table 122. F?llkniven Latest Developments

Table 123. Morakniv Basic Information, Outdoor Knife Manufacturing Base, Sales Area and Its Competitors

Table 124. Morakniv Outdoor Knife Product Portfolios and Specifications

Table 125. Morakniv Outdoor Knife Sales (K Units), Revenue (\$ Million), Price

(USD/Unit) and Gross Margin (2019-2024)

Table 126. Morakniv Main Business

Table 127. Morakniv Latest Developments

Table 128. RUIKE Basic Information, Outdoor Knife Manufacturing Base, Sales Area and Its Competitors

Table 129. RUIKE Outdoor Knife Product Portfolios and Specifications

Table 130. RUIKE Outdoor Knife Sales (K Units), Revenue (\$ Million), Price (USD/Unit) and Gross Margin (2019-2024)

Table 131. RUIKE Main Business

Table 132. RUIKE Latest Developments

Table 133. Benchmade Basic Information, Outdoor Knife Manufacturing Base, Sales Area and Its Competitors

Table 134. Benchmade Outdoor Knife Product Portfolios and Specifications

Table 135. Benchmade Outdoor Knife Sales (K Units), Revenue (\$ Million), Price (USD/Unit) and Gross Margin (2019-2024)

Table 136. Benchmade Main Business

Table 137. Benchmade Latest Developments

Table 138. Spyderco Basic Information, Outdoor Knife Manufacturing Base, Sales Area and Its Competitors

Table 139. Spyderco Outdoor Knife Product Portfolios and Specifications

Table 140. Spyderco Outdoor Knife Sales (K Units), Revenue (\$ Million), Price

(USD/Unit) and Gross Margin (2019-2024)

Table 141. Spyderco Main Business

Table 142. Spyderco Latest Developments

Table 143. FOX Knives Basic Information, Outdoor Knife Manufacturing Base, Sales Area and Its Competitors

Table 144. FOX Knives Outdoor Knife Product Portfolios and Specifications

Table 145. FOX Knives Outdoor Knife Sales (K Units), Revenue (\$ Million), Price

(USD/Unit) and Gross Margin (2019-2024)

Table 146. FOX Knives Main Business

Table 147. FOX Knives Latest Developments

Table 148. Extrema Ratio Basic Information, Outdoor Knife Manufacturing Base, Sales Area and Its Competitors

Table 149. Extrema Ratio Outdoor Knife Product Portfolios and Specifications



Table 150. Extrema Ratio Outdoor Knife Sales (K Units), Revenue (\$ Million), Price (USD/Unit) and Gross Margin (2019-2024)

Table 151. Extrema Ratio Main Business

Table 152. Extrema Ratio Latest Developments

Table 153. Emerson Knives Basic Information, Outdoor Knife Manufacturing Base,

Sales Area and Its Competitors

Table 154. Emerson Knives Outdoor Knife Product Portfolios and Specifications

Table 155. Emerson Knives Outdoor Knife Sales (K Units), Revenue (\$ Million), Price (USD/Unit) and Gross Margin (2019-2024)

Table 156. Emerson Knives Main Business

Table 157. Emerson Knives Latest Developments

Table 158. Helle Basic Information, Outdoor Knife Manufacturing Base, Sales Area and Its Competitors

Table 159. Helle Outdoor Knife Product Portfolios and Specifications

Table 160. Helle Outdoor Knife Sales (K Units), Revenue (\$ Million), Price (USD/Unit) and Gross Margin (2019-2024)

Table 161. Helle Main Business

Table 162. Helle Latest Developments



List Of Figures

LIST OF FIGURES

- Figure 1. Picture of Outdoor Knife
- Figure 2. Outdoor Knife Report Years Considered
- Figure 3. Research Objectives
- Figure 4. Research Methodology
- Figure 5. Research Process and Data Source
- Figure 6. Global Outdoor Knife Sales Growth Rate 2019-2030 (K Units)
- Figure 7. Global Outdoor Knife Revenue Growth Rate 2019-2030 (\$ Millions)
- Figure 8. Outdoor Knife Sales by Region (2019, 2023 & 2030) & (\$ Millions)
- Figure 9. Product Picture of Folding
- Figure 10. Product Picture of Fixed Blade
- Figure 11. Global Outdoor Knife Sales Market Share by Type in 2023
- Figure 12. Global Outdoor Knife Revenue Market Share by Type (2019-2024)
- Figure 13. Outdoor Knife Consumed in Online Sales
- Figure 14. Global Outdoor Knife Market: Online Sales (2019-2024) & (K Units)
- Figure 15. Outdoor Knife Consumed in Offline Sales
- Figure 16. Global Outdoor Knife Market: Offline Sales (2019-2024) & (K Units)
- Figure 17. Global Outdoor Knife Sales Market Share by Application (2023)
- Figure 18. Global Outdoor Knife Revenue Market Share by Application in 2023
- Figure 19. Outdoor Knife Sales Market by Company in 2023 (K Units)
- Figure 20. Global Outdoor Knife Sales Market Share by Company in 2023
- Figure 21. Outdoor Knife Revenue Market by Company in 2023 (\$ Million)
- Figure 22. Global Outdoor Knife Revenue Market Share by Company in 2023
- Figure 23. Global Outdoor Knife Sales Market Share by Geographic Region (2019-2024)
- Figure 24. Global Outdoor Knife Revenue Market Share by Geographic Region in 2023
- Figure 25. Americas Outdoor Knife Sales 2019-2024 (K Units)
- Figure 26. Americas Outdoor Knife Revenue 2019-2024 (\$ Millions)
- Figure 27. APAC Outdoor Knife Sales 2019-2024 (K Units)
- Figure 28. APAC Outdoor Knife Revenue 2019-2024 (\$ Millions)
- Figure 29. Europe Outdoor Knife Sales 2019-2024 (K Units)
- Figure 30. Europe Outdoor Knife Revenue 2019-2024 (\$ Millions)
- Figure 31. Middle East & Africa Outdoor Knife Sales 2019-2024 (K Units)
- Figure 32. Middle East & Africa Outdoor Knife Revenue 2019-2024 (\$ Millions)
- Figure 33. Americas Outdoor Knife Sales Market Share by Country in 2023
- Figure 34. Americas Outdoor Knife Revenue Market Share by Country in 2023



- Figure 35. Americas Outdoor Knife Sales Market Share by Type (2019-2024)
- Figure 36. Americas Outdoor Knife Sales Market Share by Application (2019-2024)
- Figure 37. United States Outdoor Knife Revenue Growth 2019-2024 (\$ Millions)
- Figure 38. Canada Outdoor Knife Revenue Growth 2019-2024 (\$ Millions)
- Figure 39. Mexico Outdoor Knife Revenue Growth 2019-2024 (\$ Millions)
- Figure 40. Brazil Outdoor Knife Revenue Growth 2019-2024 (\$ Millions)
- Figure 41. APAC Outdoor Knife Sales Market Share by Region in 2023
- Figure 42. APAC Outdoor Knife Revenue Market Share by Regions in 2023
- Figure 43. APAC Outdoor Knife Sales Market Share by Type (2019-2024)
- Figure 44. APAC Outdoor Knife Sales Market Share by Application (2019-2024)
- Figure 45. China Outdoor Knife Revenue Growth 2019-2024 (\$ Millions)
- Figure 46. Japan Outdoor Knife Revenue Growth 2019-2024 (\$ Millions)
- Figure 47. South Korea Outdoor Knife Revenue Growth 2019-2024 (\$ Millions)
- Figure 48. Southeast Asia Outdoor Knife Revenue Growth 2019-2024 (\$ Millions)
- Figure 49. India Outdoor Knife Revenue Growth 2019-2024 (\$ Millions)
- Figure 50. Australia Outdoor Knife Revenue Growth 2019-2024 (\$ Millions)
- Figure 51. China Taiwan Outdoor Knife Revenue Growth 2019-2024 (\$ Millions)
- Figure 52. Europe Outdoor Knife Sales Market Share by Country in 2023
- Figure 53. Europe Outdoor Knife Revenue Market Share by Country in 2023
- Figure 54. Europe Outdoor Knife Sales Market Share by Type (2019-2024)
- Figure 55. Europe Outdoor Knife Sales Market Share by Application (2019-2024)
- Figure 56. Germany Outdoor Knife Revenue Growth 2019-2024 (\$ Millions)
- Figure 57. France Outdoor Knife Revenue Growth 2019-2024 (\$ Millions)
- Figure 58. UK Outdoor Knife Revenue Growth 2019-2024 (\$ Millions)
- Figure 59. Italy Outdoor Knife Revenue Growth 2019-2024 (\$ Millions)
- Figure 60. Russia Outdoor Knife Revenue Growth 2019-2024 (\$ Millions)
- Figure 61. Middle East & Africa Outdoor Knife Sales Market Share by Country in 2023
- Figure 62. Middle East & Africa Outdoor Knife Revenue Market Share by Country in 2023
- Figure 63. Middle East & Africa Outdoor Knife Sales Market Share by Type (2019-2024)
- Figure 64. Middle East & Africa Outdoor Knife Sales Market Share by Application (2019-2024)
- Figure 65. Egypt Outdoor Knife Revenue Growth 2019-2024 (\$ Millions)
- Figure 66. South Africa Outdoor Knife Revenue Growth 2019-2024 (\$ Millions)
- Figure 67. Israel Outdoor Knife Revenue Growth 2019-2024 (\$ Millions)
- Figure 68. Turkey Outdoor Knife Revenue Growth 2019-2024 (\$ Millions)
- Figure 69. GCC Country Outdoor Knife Revenue Growth 2019-2024 (\$ Millions)
- Figure 70. Manufacturing Cost Structure Analysis of Outdoor Knife in 2023
- Figure 71. Manufacturing Process Analysis of Outdoor Knife



- Figure 72. Industry Chain Structure of Outdoor Knife
- Figure 73. Channels of Distribution
- Figure 74. Global Outdoor Knife Sales Market Forecast by Region (2025-2030)
- Figure 75. Global Outdoor Knife Revenue Market Share Forecast by Region (2025-2030)
- Figure 76. Global Outdoor Knife Sales Market Share Forecast by Type (2025-2030)
- Figure 77. Global Outdoor Knife Revenue Market Share Forecast by Type (2025-2030)
- Figure 78. Global Outdoor Knife Sales Market Share Forecast by Application (2025-2030)
- Figure 79. Global Outdoor Knife Revenue Market Share Forecast by Application (2025-2030)



I would like to order

Product name: Global Outdoor Knife Market Growth 2024-2030

Product link: https://marketpublishers.com/r/GFC028FA9CDEN.html

Price: US\$ 3,660.00 (Single User License / Electronic Delivery)

If you want to order Corporate License or Hard Copy, please, contact our Customer

Service:

info@marketpublishers.com

Payment

To pay by Credit Card (Visa, MasterCard, American Express, PayPal), please, click button on product page https://marketpublishers.com/r/GFC028FA9CDEN.html

To pay by Wire Transfer, please, fill in your contact details in the form below:

First name:	
Last name:	
Email:	
Company:	
Address:	
City:	
Zip code:	
Country:	
Tel:	
Fax:	
Your message:	
	**All fields are required
	Custumer signature

Please, note that by ordering from marketpublishers.com you are agreeing to our Terms & Conditions at https://marketpublishers.com/docs/terms.html

To place an order via fax simply print this form, fill in the information below and fax the completed form to +44 20 7900 3970