

Global Outdoor Camping Equipment Rental Market Growth (Status and Outlook) 2023-2029

https://marketpublishers.com/r/G90A817052D7EN.html

Date: November 2023

Pages: 165

Price: US\$ 3,660.00 (Single User License)

ID: G90A817052D7EN

Abstracts

The report requires updating with new data and is sent in 48 hours after order is placed.

According to our LPI (LP Information) latest study, the global Outdoor Camping Equipment Rental market size was valued at US\$ million in 2022. With growing demand in downstream market, the Outdoor Camping Equipment Rental is forecast to a readjusted size of US\$ million by 2029 with a CAGR of % during review period.

The research report highlights the growth potential of the global Outdoor Camping Equipment Rental market. Outdoor Camping Equipment Rental are expected to show stable growth in the future market. However, product differentiation, reducing costs, and supply chain optimization remain crucial for the widespread adoption of Outdoor Camping Equipment Rental. Market players need to invest in research and development, forge strategic partnerships, and align their offerings with evolving consumer preferences to capitalize on the immense opportunities presented by the Outdoor Camping Equipment Rental market.

Outdoor Camping Equipment Rental refers to the service of renting various camping equipment and equipment during outdoor camping. This service is usually provided by professional camping equipment rental companies. Camping gear can include everything from tents, sleeping bags, cooking utensils, lighting equipment, hiking boots, backpacks, and more. Renting camping gear allows people to enjoy the convenience of outdoor activities without having to purchase expensive gear. This is especially convenient for those who only do camping occasionally or who are trying camping for the first time.

Through leasing, people can choose suitable camping equipment according to their



needs and return it to the leasing company after use. Rental companies often offer services to clean, maintain, and inspect equipment to ensure that each user receives high-quality equipment. In addition, some rental companies can provide advice and guidance to help users choose suitable equipment and provide information about camping locations and safety precautions.

Outdoor Camping Equipment Rental not only facilitates individual campers, but also provides convenience for organizing group activities. For example, camping activities organized by schools, corporate team-building activities or outdoor adventure activities can meet the needs of large-scale participation by renting equipment, and there is no need to store and maintain the equipment for a long time after the activity is over.

Key Features:

The report on Outdoor Camping Equipment Rental market reflects various aspects and provide valuable insights into the industry.

Market Size and Growth: The research report provide an overview of the current size and growth of the Outdoor Camping Equipment Rental market. It may include historical data, market segmentation by Type (e.g., Tent, Sleeping Bag), and regional breakdowns.

Market Drivers and Challenges: The report can identify and analyse the factors driving the growth of the Outdoor Camping Equipment Rental market, such as government regulations, environmental concerns, technological advancements, and changing consumer preferences. It can also highlight the challenges faced by the industry, including infrastructure limitations, range anxiety, and high upfront costs.

Competitive Landscape: The research report provides analysis of the competitive landscape within the Outdoor Camping Equipment Rental market. It includes profiles of key players, their market share, strategies, and product offerings. The report can also highlight emerging players and their potential impact on the market.

Technological Developments: The research report can delve into the latest technological developments in the Outdoor Camping Equipment Rental industry. This include advancements in Outdoor Camping Equipment Rental technology, Outdoor Camping Equipment Rental new entrants, Outdoor Camping Equipment Rental new investment, and other innovations that are shaping the future of Outdoor Camping Equipment Rental.



Downstream Procumbent Preference: The report can shed light on customer procumbent behaviour and adoption trends in the Outdoor Camping Equipment Rental market. It includes factors influencing customer ' purchasing decisions, preferences for Outdoor Camping Equipment Rental product.

Government Policies and Incentives: The research report analyse the impact of government policies and incentives on the Outdoor Camping Equipment Rental market. This may include an assessment of regulatory frameworks, subsidies, tax incentives, and other measures aimed at promoting Outdoor Camping Equipment Rental market. The report also evaluates the effectiveness of these policies in driving market growth.

Environmental Impact and Sustainability: The research report assess the environmental impact and sustainability aspects of the Outdoor Camping Equipment Rental market.

Market Forecasts and Future Outlook: Based on the analysis conducted, the research report provide market forecasts and outlook for the Outdoor Camping Equipment Rental industry. This includes projections of market size, growth rates, regional trends, and predictions on technological advancements and policy developments.

Recommendations and Opportunities: The report conclude with recommendations for industry stakeholders, policymakers, and investors. It highlights potential opportunities for market players to capitalize on emerging trends, overcome challenges, and contribute to the growth and development of the Outdoor Camping Equipment Rental market.

Market Segmentation:

Outdoor Camping Equipment Rental market is split by Type and by Application. For the period 2018-2029, the growth among segments provides accurate calculations and forecasts for consumption value by Type, and by Application in terms of value.

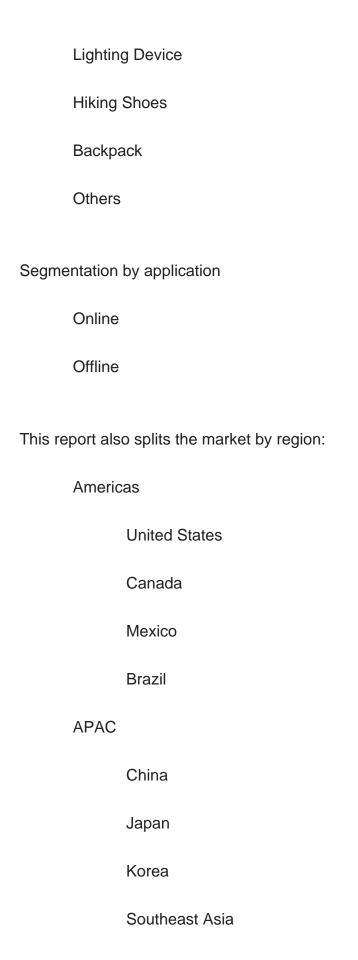
Segmentation by type

Tent

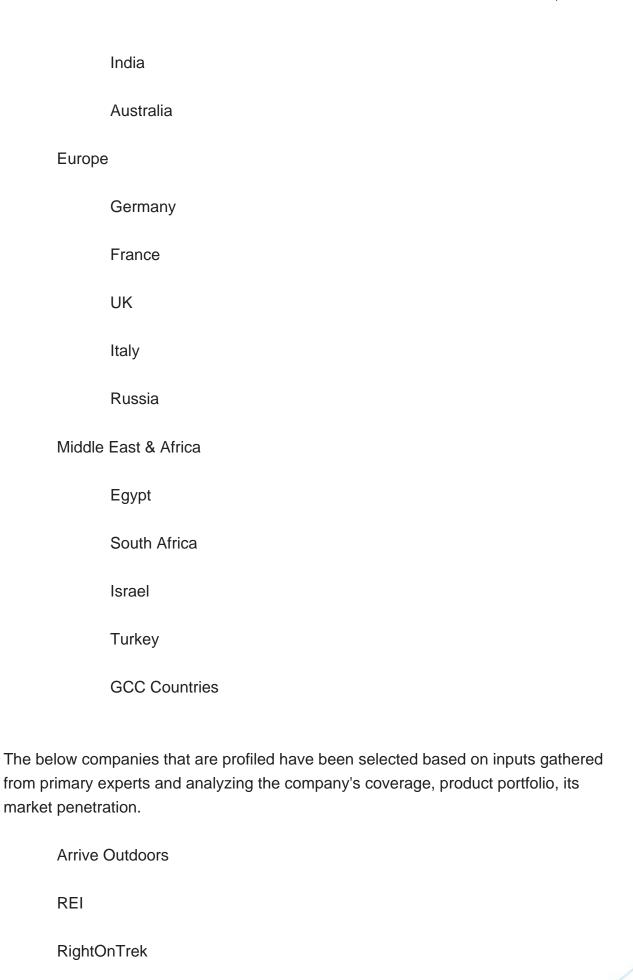
Sleeping Bag

Cooking Utensils











Outdoors Geek

Reservety
Xscape Pod
LowerGear
Jens Outfitters
Iceland Camping Equipment
Les Petits Montagnards
Go Camp
Treasure Island HK
Klook
Last Minute Gear
Overnight Adventures
Splitdy Boat
Outdoorhire
Mountain Side Gear Rental
Rentrax
Packlist
Rental Me This
Rent-a-Tent Canada
Basecamp Outdoor Gear



GOGO CAMP
Holimod
Coozie Outdoors
GeekWire
iCamping
Sanfo



Contents

The report requires updating with new data and is sent in 48 hours after order is placed.

According to our LPI (LP Information) latest study, the global Outdoor Camping Equipment Rental market size was valued at US\$ million in 2022. With growing demand in downstream market, the Outdoor Camping Equipment Rental is forecast to a readjusted size of US\$ million by 2029 with a CAGR of % during review period.

The research report highlights the growth potential of the global Outdoor Camping Equipment Rental market. Outdoor Camping Equipment Rental are expected to show stable growth in the future market. However, product differentiation, reducing costs, and supply chain optimization remain crucial for the widespread adoption of Outdoor Camping Equipment Rental. Market players need to invest in research and development, forge strategic partnerships, and align their offerings with evolving consumer preferences to capitalize on the immense opportunities presented by the Outdoor Camping Equipment Rental market.

Outdoor Camping Equipment Rental refers to the service of renting various camping equipment and equipment during outdoor camping. This service is usually provided by professional camping equipment rental companies. Camping gear can include everything from tents, sleeping bags, cooking utensils, lighting equipment, hiking boots, backpacks, and more. Renting camping gear allows people to enjoy the convenience of outdoor activities without having to purchase expensive gear. This is especially convenient for those who only do camping occasionally or who are trying camping for the first time.

Through leasing, people can choose suitable camping equipment according to their needs and return it to the leasing company after use. Rental companies often offer services to clean, maintain, and inspect equipment to ensure that each user receives high-quality equipment. In addition, some rental companies can provide advice and guidance to help users choose suitable equipment and provide information about camping locations and safety precautions.

Outdoor Camping Equipment Rental not only facilitates individual campers, but also provides convenience for organizing group activities. For example, camping activities organized by schools, corporate team-building activities or outdoor adventure activities can meet the needs of large-scale participation by renting equipment, and there is no



need to store and maintain the equipment for a long time after the activity is over.

Key Features:

The report on Outdoor Camping Equipment Rental market reflects various aspects and provide valuable insights into the industry.

Market Size and Growth: The research report provide an overview of the current size and growth of the Outdoor Camping Equipment Rental market. It may include historical data, market segmentation by Type (e.g., Tent, Sleeping Bag), and regional breakdowns.

Market Drivers and Challenges: The report can identify and analyse the factors driving the growth of the Outdoor Camping Equipment Rental market, such as government regulations, environmental concerns, technological advancements, and changing consumer preferences. It can also highlight the challenges faced by the industry, including infrastructure limitations, range anxiety, and high upfront costs.

Competitive Landscape: The research report provides analysis of the competitive landscape within the Outdoor Camping Equipment Rental market. It includes profiles of key players, their market share, strategies, and product offerings. The report can also highlight emerging players and their potential impact on the market.

Technological Developments: The research report can delve into the latest technological developments in the Outdoor Camping Equipment Rental industry. This include advancements in Outdoor Camping Equipment Rental technology, Outdoor Camping Equipment Rental new entrants, Outdoor Camping Equipment Rental new investment, and other innovations that are shaping the future of Outdoor Camping Equipment Rental.

Downstream Procumbent Preference: The report can shed light on customer procumbent behaviour and adoption trends in the Outdoor Camping Equipment Rental market. It includes factors influencing customer 'purchasing decisions, preferences for Outdoor Camping Equipment Rental product.

Government Policies and Incentives: The research report analyse the impact of government policies and incentives on the Outdoor Camping Equipment Rental market. This may include an assessment of regulatory frameworks, subsidies, tax incentives, and other measures aimed at promoting Outdoor Camping Equipment Rental market.



The report also evaluates the effectiveness of these policies in driving market growth.

Environmental Impact and Sustainability: The research report assess the environmental impact and sustainability aspects of the Outdoor Camping Equipment Rental market.

Market Forecasts and Future Outlook: Based on the analysis conducted, the research report provide market forecasts and outlook for the Outdoor Camping Equipment Rental industry. This includes projections of market size, growth rates, regional trends, and predictions on technological advancements and policy developments.

Recommendations and Opportunities: The report conclude with recommendations for industry stakeholders, policymakers, and investors. It highlights potential opportunities for market players to capitalize on emerging trends, overcome challenges, and contribute to the growth and development of the Outdoor Camping Equipment Rental market.

Market Segmentation:

Outdoor Camping Equipment Rental market is split by Type and by Application. For the period 2018-2029, the growth among segments provides accurate calculations and forecasts for consumption value by Type, and by Application in terms of value.

Segmentation by type

Tent

Sleeping Bag

Cooking Utensils

Lighting Device

Hiking Shoes

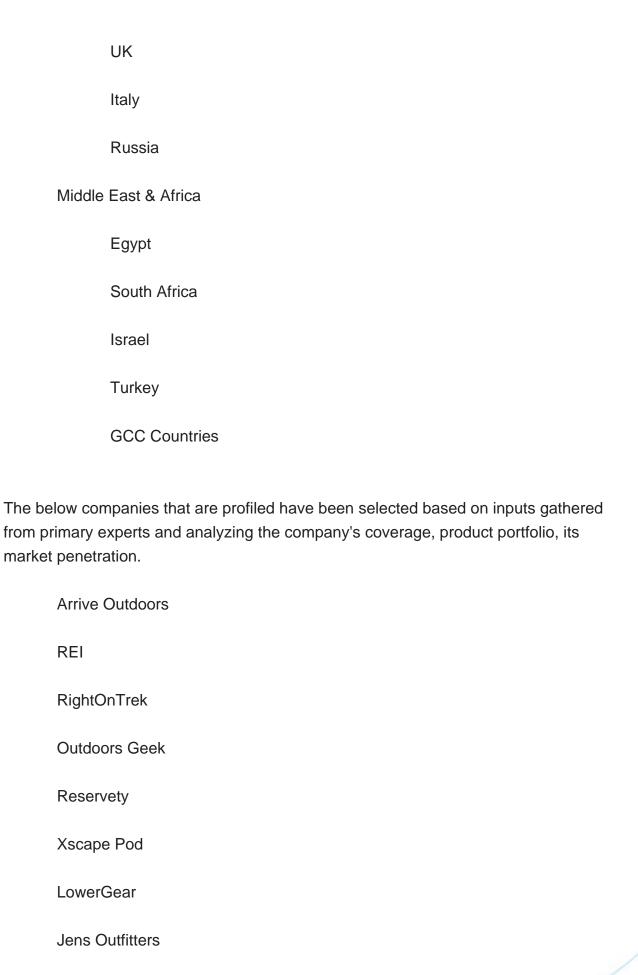
Backpack

Others



Segmentation by application			
Online			
Offline			
This report also splits the market by region:			
America	ns .		
l	United States		
(Canada		
N	Mexico		
E	Brazil		
APAC			
C	China		
	Japan		
ŀ	Korea		
5	Southeast Asia		
I	ndia		
A	Australia		
Europe			
C	Germany		
F	France		







Iceland Camping Equipment

rodana camping Equipment
Les Petits Montagnards
Go Camp
Treasure Island HK
Klook
Last Minute Gear
Overnight Adventures
Splitdy Boat
Outdoorhire
Mountain Side Gear Rental
Rentrax
Packlist
Rental Me This
Rent-a-Tent Canada
Basecamp Outdoor Gear
GOGO CAMP
Holimod
Coozie Outdoors
GeekWire
iCamping



Sanfo



List Of Tables

LIST OF TABLES

Table 1. Outdoor Camping Equipment Rental Market Size CAGR by Region (2018 VS 2022 VS 2029) & (\$ Millions)

Table 2. Major Players of Tent

Table 3. Major Players of Sleeping Bag

Table 4. Major Players of Cooking Utensils

Table 5. Major Players of Lighting Device

Table 6. Major Players of Hiking Shoes

Table 7. Major Players of Backpack

Table 8. Major Players of Others

Table 9. Outdoor Camping Equipment Rental Market Size CAGR by Type (2018 VS 2022 VS 2029) & (\$ Millions)

Table 10. Global Outdoor Camping Equipment Rental Market Size by Type (2018-2023) & (\$ Millions)

Table 11. Global Outdoor Camping Equipment Rental Market Size Market Share by Type (2018-2023)

Table 12. Outdoor Camping Equipment Rental Market Size CAGR by Application (2018 VS 2022 VS 2029) & (\$ Millions)

Table 13. Global Outdoor Camping Equipment Rental Market Size by Application (2018-2023) & (\$ Millions)

Table 14. Global Outdoor Camping Equipment Rental Market Size Market Share by Application (2018-2023)

Table 15. Global Outdoor Camping Equipment Rental Revenue by Players (2018-2023) & (\$ Millions)

Table 16. Global Outdoor Camping Equipment Rental Revenue Market Share by Player (2018-2023)

Table 17. Outdoor Camping Equipment Rental Key Players Head office and Products Offered

Table 18. Outdoor Camping Equipment Rental Concentration Ratio (CR3, CR5 and CR10) & (2021-2023)

Table 19. New Products and Potential Entrants

Table 20. Mergers & Acquisitions, Expansion

Table 21. Global Outdoor Camping Equipment Rental Market Size by Regions 2018-2023 & (\$ Millions)

Table 22. Global Outdoor Camping Equipment Rental Market Size Market Share by Regions (2018-2023)



Table 23. Global Outdoor Camping Equipment Rental Revenue by Country/Region (2018-2023) & (\$ millions)

Table 24. Global Outdoor Camping Equipment Rental Revenue Market Share by Country/Region (2018-2023)

Table 25. Americas Outdoor Camping Equipment Rental Market Size by Country (2018-2023) & (\$ Millions)

Table 26. Americas Outdoor Camping Equipment Rental Market Size Market Share by Country (2018-2023)

Table 27. Americas Outdoor Camping Equipment Rental Market Size by Type (2018-2023) & (\$ Millions)

Table 28. Americas Outdoor Camping Equipment Rental Market Size Market Share by Type (2018-2023)

Table 29. Americas Outdoor Camping Equipment Rental Market Size by Application (2018-2023) & (\$ Millions)

Table 30. Americas Outdoor Camping Equipment Rental Market Size Market Share by Application (2018-2023)

Table 31. APAC Outdoor Camping Equipment Rental Market Size by Region (2018-2023) & (\$ Millions)

Table 32. APAC Outdoor Camping Equipment Rental Market Size Market Share by Region (2018-2023)

Table 33. APAC Outdoor Camping Equipment Rental Market Size by Type (2018-2023) & (\$ Millions)

Table 34. APAC Outdoor Camping Equipment Rental Market Size Market Share by Type (2018-2023)

Table 35. APAC Outdoor Camping Equipment Rental Market Size by Application (2018-2023) & (\$ Millions)

Table 36. APAC Outdoor Camping Equipment Rental Market Size Market Share by Application (2018-2023)

Table 37. Europe Outdoor Camping Equipment Rental Market Size by Country (2018-2023) & (\$ Millions)

Table 38. Europe Outdoor Camping Equipment Rental Market Size Market Share by Country (2018-2023)

Table 39. Europe Outdoor Camping Equipment Rental Market Size by Type (2018-2023) & (\$ Millions)

Table 40. Europe Outdoor Camping Equipment Rental Market Size Market Share by Type (2018-2023)

Table 41. Europe Outdoor Camping Equipment Rental Market Size by Application (2018-2023) & (\$ Millions)

Table 42. Europe Outdoor Camping Equipment Rental Market Size Market Share by



Application (2018-2023)

Table 43. Middle East & Africa Outdoor Camping Equipment Rental Market Size by Region (2018-2023) & (\$ Millions)

Table 44. Middle East & Africa Outdoor Camping Equipment Rental Market Size Market Share by Region (2018-2023)

Table 45. Middle East & Africa Outdoor Camping Equipment Rental Market Size by Type (2018-2023) & (\$ Millions)

Table 46. Middle East & Africa Outdoor Camping Equipment Rental Market Size Market Share by Type (2018-2023)

Table 47. Middle East & Africa Outdoor Camping Equipment Rental Market Size by Application (2018-2023) & (\$ Millions)

Table 48. Middle East & Africa Outdoor Camping Equipment Rental Market Size Market Share by Application (2018-2023)

Table 49. Key Market Drivers & Growth Opportunities of Outdoor Camping Equipment Rental

Table 50. Key Market Challenges & Risks of Outdoor Camping Equipment Rental

Table 51. Key Industry Trends of Outdoor Camping Equipment Rental

Table 52. Global Outdoor Camping Equipment Rental Market Size Forecast by Regions (2024-2029) & (\$ Millions)

Table 53. Global Outdoor Camping Equipment Rental Market Size Market Share Forecast by Regions (2024-2029)

Table 54. Global Outdoor Camping Equipment Rental Market Size Forecast by Type (2024-2029) & (\$ Millions)

Table 55. Global Outdoor Camping Equipment Rental Market Size Forecast by Application (2024-2029) & (\$ Millions)

Table 56. Arrive Outdoors Details, Company Type, Outdoor Camping Equipment Rental Area Served and Its Competitors

Table 57. Arrive Outdoors Outdoor Camping Equipment Rental Product Offered

Table 58. Arrive Outdoors Outdoor Camping Equipment Rental Revenue (\$ million),

Gross Margin and Market Share (2018-2023)

Table 59. Arrive Outdoors Main Business

Table 60. Arrive Outdoors Latest Developments

Table 61. REI Details, Company Type, Outdoor Camping Equipment Rental Area Served and Its Competitors

Table 62. REI Outdoor Camping Equipment Rental Product Offered

Table 63. REI Main Business

Table 64. REI Outdoor Camping Equipment Rental Revenue (\$ million), Gross Margin and Market Share (2018-2023)

Table 65. REI Latest Developments



Table 66. RightOnTrek Details, Company Type, Outdoor Camping Equipment Rental Area Served and Its Competitors

Table 67. RightOnTrek Outdoor Camping Equipment Rental Product Offered

Table 68. RightOnTrek Main Business

Table 69. RightOnTrek Outdoor Camping Equipment Rental Revenue (\$ million), Gross Margin and Market Share (2018-2023)

Table 70. RightOnTrek Latest Developments

Table 71. Outdoors Geek Details, Company Type, Outdoor Camping Equipment Rental Area Served and Its Competitors

Table 72. Outdoors Geek Outdoor Camping Equipment Rental Product Offered

Table 73. Outdoors Geek Main Business

Table 74. Outdoors Geek Outdoor Camping Equipment Rental Revenue (\$ million),

Gross Margin and Market Share (2018-2023)

Table 75. Outdoors Geek Latest Developments

Table 76. Reservety Details, Company Type, Outdoor Camping Equipment Rental Area Served and Its Competitors

Table 77. Reservety Outdoor Camping Equipment Rental Product Offered

Table 78. Reservety Main Business

Table 79. Reservety Outdoor Camping Equipment Rental Revenue (\$ million), Gross Margin and Market Share (2018-2023)

Table 80. Reservety Latest Developments

Table 81. Xscape Pod Details, Company Type, Outdoor Camping Equipment Rental Area Served and Its Competitors

Table 82. Xscape Pod Outdoor Camping Equipment Rental Product Offered

Table 83. Xscape Pod Main Business

Table 84. Xscape Pod Outdoor Camping Equipment Rental Revenue (\$ million), Gross Margin and Market Share (2018-2023)

Table 85. Xscape Pod Latest Developments

Table 86. LowerGear Details, Company Type, Outdoor Camping Equipment Rental Area Served and Its Competitors

Table 87. LowerGear Outdoor Camping Equipment Rental Product Offered

Table 88. LowerGear Main Business

Table 89. LowerGear Outdoor Camping Equipment Rental Revenue (\$ million), Gross Margin and Market Share (2018-2023)

Table 90. LowerGear Latest Developments

Table 91. Jens Outfitters Details, Company Type, Outdoor Camping Equipment Rental Area Served and Its Competitors

Table 92. Jens Outfitters Outdoor Camping Equipment Rental Product Offered

Table 93. Jens Outfitters Main Business



Table 94. Jens Outfitters Outdoor Camping Equipment Rental Revenue (\$ million), Gross Margin and Market Share (2018-2023)

Table 95. Jens Outfitters Latest Developments

Table 96. Iceland Camping Equipment Details, Company Type, Outdoor Camping Equipment Rental Area Served and Its Competitors

Table 97. Iceland Camping Equipment Outdoor Camping Equipment Rental Product Offered

Table 98. Iceland Camping Equipment Main Business

Table 99. Iceland Camping Equipment Outdoor Camping Equipment Rental Revenue (\$ million), Gross Margin and Market Share (2018-2023)

Table 100. Iceland Camping Equipment Latest Developments

Table 101. Les Petits Montagnards Details, Company Type, Outdoor Camping

Equipment Rental Area Served and Its Competitors

Table 102. Les Petits Montagnards Outdoor Camping Equipment Rental Product Offered

Table 103. Les Petits Montagnards Main Business

Table 104. Les Petits Montagnards Outdoor Camping Equipment Rental Revenue (\$ million), Gross Margin and Market Share (2018-2023)

Table 105. Les Petits Montagnards Latest Developments

Table 106. Go Camp Details, Company Type, Outdoor Camping Equipment Rental Area Served and Its Competitors

Table 107. Go Camp Outdoor Camping Equipment Rental Product Offered

Table 108. Go Camp Outdoor Camping Equipment Rental Revenue (\$ million), Gross Margin and Market Share (2018-2023)

Table 109. Go Camp Main Business

Table 110. Go Camp Latest Developments

Table 111. Treasure Island HK Details, Company Type, Outdoor Camping Equipment Rental Area Served and Its Competitors

Table 112. Treasure Island HK Outdoor Camping Equipment Rental Product Offered

Table 113. Treasure Island HK Main Business

Table 114. Treasure Island HK Outdoor Camping Equipment Rental Revenue (\$ million), Gross Margin and Market Share (2018-2023)

Table 115. Treasure Island HK Latest Developments

Table 116. Klook Details, Company Type, Outdoor Camping Equipment Rental Area Served and Its Competitors

Table 117. Klook Outdoor Camping Equipment Rental Product Offered

Table 118. Klook Main Business

Table 119. Klook Outdoor Camping Equipment Rental Revenue (\$ million), Gross Margin and Market Share (2018-2023)



- Table 120. Klook Latest Developments
- Table 121. Last Minute Gear Details, Company Type, Outdoor Camping Equipment Rental Area Served and Its Competitors
- Table 122. Last Minute Gear Outdoor Camping Equipment Rental Product Offered
- Table 123. Last Minute Gear Main Business
- Table 124. Last Minute Gear Outdoor Camping Equipment Rental Revenue (\$ million),
- Gross Margin and Market Share (2018-2023)
- Table 125. Last Minute Gear Latest Developments
- Table 126. Overnight Adventures Details, Company Type, Outdoor Camping Equipment Rental Area Served and Its Competitors
- Table 127. Overnight Adventures Outdoor Camping Equipment Rental Product Offered
- Table 128. Overnight Adventures Main Business
- Table 129. Overnight Adventures Outdoor Camping Equipment Rental Revenue (\$ million), Gross Margin and Market Share (2018-2023)
- Table 130. Overnight Adventures Latest Developments
- Table 131. Splitdy Boat Details, Company Type, Outdoor Camping Equipment Rental Area Served and Its Competitors
- Table 132. Splitdy Boat Outdoor Camping Equipment Rental Product Offered
- Table 133. Splitdy Boat Main Business
- Table 134. Splitdy Boat Outdoor Camping Equipment Rental Revenue (\$ million), Gross Margin and Market Share (2018-2023)
- Table 135. Splitdy Boat Latest Developments
- Table 136. Outdoorhire Details, Company Type, Outdoor Camping Equipment Rental Area Served and Its Competitors
- Table 137. Outdoorhire Outdoor Camping Equipment Rental Product Offered
- Table 138. Outdoorhire Main Business
- Table 139. Outdoorhire Outdoor Camping Equipment Rental Revenue (\$ million), Gross Margin and Market Share (2018-2023)
- Table 140. Outdoorhire Latest Developments
- Table 141. Mountain Side Gear Rental Details, Company Type, Outdoor Camping Equipment Rental Area Served and Its Competitors
- Table 142. Mountain Side Gear Rental Outdoor Camping Equipment Rental Product Offered
- Table 143. Mountain Side Gear Rental Main Business
- Table 144. Mountain Side Gear Rental Outdoor Camping Equipment Rental Revenue (\$ million), Gross Margin and Market Share (2018-2023)
- Table 145. Mountain Side Gear Rental Latest Developments
- Table 146. Rentrax Details, Company Type, Outdoor Camping Equipment Rental Area Served and Its Competitors



- Table 147. Rentrax Outdoor Camping Equipment Rental Product Offered
- Table 148. Rentrax Main Business
- Table 149. Rentrax Outdoor Camping Equipment Rental Revenue (\$ million), Gross

Margin and Market Share (2018-2023)

- Table 150. Rentrax Latest Developments
- Table 151. Packlist Details, Company Type, Outdoor Camping Equipment Rental Area Served and Its Competitors
- Table 152. Packlist Outdoor Camping Equipment Rental Product Offered
- Table 153. Packlist Main Business
- Table 154. Packlist Outdoor Camping Equipment Rental Revenue (\$ million), Gross

Margin and Market Share (2018-2023)

- Table 155. Packlist Latest Developments
- Table 156. Rental Me This Details, Company Type, Outdoor Camping Equipment

Rental Area Served and Its Competitors

- Table 157. Rental Me This Outdoor Camping Equipment Rental Product Offered
- Table 158. Rental Me This Outdoor Camping Equipment Rental Revenue (\$ million),

Gross Margin and Market Share (2018-2023)

- Table 159. Rental Me This Main Business
- Table 160. Rental Me This Latest Developments
- Table 161. Rent-a-Tent Canada Details, Company Type, Outdoor Camping Equipment Rental Area Served and Its Competitors
- Table 162. Rent-a-Tent Canada Outdoor Camping Equipment Rental Product Offered
- Table 163. Rent-a-Tent Canada Main Business
- Table 164. Rent-a-Tent Canada Outdoor Camping Equipment Rental Revenue (\$

million), Gross Margin and Market Share (2018-2023)

- Table 165. Rent-a-Tent Canada Latest Developments
- Table 166. Basecamp Outdoor Gear Details, Company Type, Outdoor Camping

Equipment Rental Area Served and Its Competitors

- Table 167. Basecamp Outdoor Gear Outdoor Camping Equipment Rental Product Offered
- Table 168. Basecamp Outdoor Gear Main Business
- Table 169. Basecamp Outdoor Gear Outdoor Camping Equipment Rental Revenue (\$

million), Gross Margin and Market Share (2018-2023)

- Table 170. Basecamp Outdoor Gear Latest Developments
- Table 171. GOGO CAMP Details, Company Type, Outdoor Camping Equipment Rental Area Served and Its Competitors
- Table 172. GOGO CAMP Outdoor Camping Equipment Rental Product Offered
- Table 173. GOGO CAMP Main Business
- Table 174. GOGO CAMP Outdoor Camping Equipment Rental Revenue (\$ million),



Gross Margin and Market Share (2018-2023)

Table 175. GOGO CAMP Latest Developments

Table 176. Holimod Details, Company Type, Outdoor Camping Equipment Rental Area Served and Its Competitors

Table 177. Holimod Outdoor Camping Equipment Rental Product Offered

Table 178. Holimod Main Business

Table 179. Holimod Outdoor Camping Equipment Rental Revenue (\$ million), Gross Margin and Market Share (2018-2023)

Table 180. Holimod Latest Developments

Table 181. Coozie Outdoors Details, Company Type, Outdoor Camping Equipment Rental Area Served and Its Competitors

Table 182. Coozie Outdoors Outdoor Camping Equipment Rental Product Offered

Table 183. Coozie Outdoors Main Business

Table 184. Coozie Outdoors Outdoor Camping Equipment Rental Revenue (\$ million),

Gross Margin and Market Share (2018-2023)

Table 185. Coozie Outdoors Latest Developments

Table 186. GeekWire Details, Company Type, Outdoor Camping Equipment Rental Area Served and Its Competitors

Table 187. GeekWire Outdoor Camping Equipment Rental Product Offered

Table 188. GeekWire Main Business

Table 189. GeekWire Outdoor Camping Equipment Rental Revenue (\$ million), Gross Margin and Market Share (2018-2023)

Table 190. GeekWire Latest Developments

Table 191. iCamping Details, Company Type, Outdoor Camping Equipment Rental Area Served and Its Competitors

Table 192. iCamping Outdoor Camping Equipment Rental Product Offered

Table 193. iCamping Main Business

Table 194. iCamping Outdoor Camping Equipment Rental Revenue (\$ million), Gross Margin and Market Share (2018-2023)

Table 195. iCamping Latest Developments

Table 196. Sanfo Details, Company Type, Outdoor Camping Equipment Rental Area Served and Its Competitors

Table 197. Sanfo Outdoor Camping Equipment Rental Product Offered

Table 198. Sanfo Main Business

Table 199. Sanfo Outdoor Camping Equipment Rental Revenue (\$ million), Gross

Margin and Market Share (2018-2023)

Table 200. Sanfo Latest Developments



List Of Figures

LIST OF FIGURES

- Figure 1. Outdoor Camping Equipment Rental Report Years Considered
- Figure 2. Research Objectives
- Figure 3. Research Methodology
- Figure 4. Research Process and Data Source
- Figure 5. Global Outdoor Camping Equipment Rental Market Size Growth Rate 2018-2029 (\$ Millions)
- Figure 6. Outdoor Camping Equipment Rental Sales by Geographic Region (2018, 2022 & 2029) & (\$ millions)
- Figure 7. Outdoor Camping Equipment Rental Sales Market Share by Country/Region (2022)
- Figure 8. Outdoor Camping Equipment Rental Sales Market Share by Country/Region (2018, 2022 & 2029)
- Figure 9. Global Outdoor Camping Equipment Rental Market Size Market Share by Type in 2022
- Figure 10. Outdoor Camping Equipment Rental in Online
- Figure 11. Global Outdoor Camping Equipment Rental Market: Online (2018-2023) & (\$ Millions)
- Figure 12. Outdoor Camping Equipment Rental in Offline
- Figure 13. Global Outdoor Camping Equipment Rental Market: Offline (2018-2023) & (\$ Millions)
- Figure 14. Global Outdoor Camping Equipment Rental Market Size Market Share by Application in 2022
- Figure 15. Global Outdoor Camping Equipment Rental Revenue Market Share by Player in 2022
- Figure 16. Global Outdoor Camping Equipment Rental Market Size Market Share by Regions (2018-2023)
- Figure 17. Americas Outdoor Camping Equipment Rental Market Size 2018-2023 (\$ Millions)
- Figure 18. APAC Outdoor Camping Equipment Rental Market Size 2018-2023 (\$ Millions)
- Figure 19. Europe Outdoor Camping Equipment Rental Market Size 2018-2023 (\$ Millions)
- Figure 20. Middle East & Africa Outdoor Camping Equipment Rental Market Size 2018-2023 (\$ Millions)
- Figure 21. Americas Outdoor Camping Equipment Rental Value Market Share by



Country in 2022

Figure 22. United States Outdoor Camping Equipment Rental Market Size Growth 2018-2023 (\$ Millions)

Figure 23. Canada Outdoor Camping Equipment Rental Market Size Growth 2018-2023 (\$ Millions)

Figure 24. Mexico Outdoor Camping Equipment Rental Market Size Growth 2018-2023 (\$ Millions)

Figure 25. Brazil Outdoor Camping Equipment Rental Market Size Growth 2018-2023 (\$ Millions)

Figure 26. APAC Outdoor Camping Equipment Rental Market Size Market Share by Region in 2022

Figure 27. APAC Outdoor Camping Equipment Rental Market Size Market Share by Type in 2022

Figure 28. APAC Outdoor Camping Equipment Rental Market Size Market Share by Application in 2022

Figure 29. China Outdoor Camping Equipment Rental Market Size Growth 2018-2023 (\$ Millions)

Figure 30. Japan Outdoor Camping Equipment Rental Market Size Growth 2018-2023 (\$ Millions)

Figure 31. Korea Outdoor Camping Equipment Rental Market Size Growth 2018-2023 (\$ Millions)

Figure 32. Southeast Asia Outdoor Camping Equipment Rental Market Size Growth 2018-2023 (\$ Millions)

Figure 33. India Outdoor Camping Equipment Rental Market Size Growth 2018-2023 (\$ Millions)

Figure 34. Australia Outdoor Camping Equipment Rental Market Size Growth 2018-2023 (\$ Millions)

Figure 35. Europe Outdoor Camping Equipment Rental Market Size Market Share by Country in 2022

Figure 36. Europe Outdoor Camping Equipment Rental Market Size Market Share by Type (2018-2023)

Figure 37. Europe Outdoor Camping Equipment Rental Market Size Market Share by Application (2018-2023)

Figure 38. Germany Outdoor Camping Equipment Rental Market Size Growth 2018-2023 (\$ Millions)

Figure 39. France Outdoor Camping Equipment Rental Market Size Growth 2018-2023 (\$ Millions)

Figure 40. UK Outdoor Camping Equipment Rental Market Size Growth 2018-2023 (\$ Millions)



- Figure 41. Italy Outdoor Camping Equipment Rental Market Size Growth 2018-2023 (\$ Millions)
- Figure 42. Russia Outdoor Camping Equipment Rental Market Size Growth 2018-2023 (\$ Millions)
- Figure 43. Middle East & Africa Outdoor Camping Equipment Rental Market Size Market Share by Region (2018-2023)
- Figure 44. Middle East & Africa Outdoor Camping Equipment Rental Market Size Market Share by Type (2018-2023)
- Figure 45. Middle East & Africa Outdoor Camping Equipment Rental Market Size Market Share by Application (2018-2023)
- Figure 46. Egypt Outdoor Camping Equipment Rental Market Size Growth 2018-2023 (\$ Millions)
- Figure 47. South Africa Outdoor Camping Equipment Rental Market Size Growth 2018-2023 (\$ Millions)
- Figure 48. Israel Outdoor Camping Equipment Rental Market Size Growth 2018-2023 (\$ Millions)
- Figure 49. Turkey Outdoor Camping Equipment Rental Market Size Growth 2018-2023 (\$ Millions)
- Figure 50. GCC Country Outdoor Camping Equipment Rental Market Size Growth 2018-2023 (\$ Millions)
- Figure 51. Americas Outdoor Camping Equipment Rental Market Size 2024-2029 (\$ Millions)
- Figure 52. APAC Outdoor Camping Equipment Rental Market Size 2024-2029 (\$ Millions)
- Figure 53. Europe Outdoor Camping Equipment Rental Market Size 2024-2029 (\$ Millions)
- Figure 54. Middle East & Africa Outdoor Camping Equipment Rental Market Size 2024-2029 (\$ Millions)
- Figure 55. United States Outdoor Camping Equipment Rental Market Size 2024-2029 (\$ Millions)
- Figure 56. Canada Outdoor Camping Equipment Rental Market Size 2024-2029 (\$ Millions)
- Figure 57. Mexico Outdoor Camping Equipment Rental Market Size 2024-2029 (\$ Millions)
- Figure 58. Brazil Outdoor Camping Equipment Rental Market Size 2024-2029 (\$ Millions)
- Figure 59. China Outdoor Camping Equipment Rental Market Size 2024-2029 (\$ Millions)
- Figure 60. Japan Outdoor Camping Equipment Rental Market Size 2024-2029 (\$



Millions)

- Figure 61. Korea Outdoor Camping Equipment Rental Market Size 2024-2029 (\$ Millions)
- Figure 62. Southeast Asia Outdoor Camping Equipment Rental Market Size 2024-2029 (\$ Millions)
- Figure 63. India Outdoor Camping Equipment Rental Market Size 2024-2029 (\$ Millions)
- Figure 64. Australia Outdoor Camping Equipment Rental Market Size 2024-2029 (\$ Millions)
- Figure 65. Germany Outdoor Camping Equipment Rental Market Size 2024-2029 (\$ Millions)
- Figure 66. France Outdoor Camping Equipment Rental Market Size 2024-2029 (\$ Millions)
- Figure 67. UK Outdoor Camping Equipment Rental Market Size 2024-2029 (\$ Millions)
- Figure 68. Italy Outdoor Camping Equipment Rental Market Size 2024-2029 (\$ Millions)
- Figure 69. Russia Outdoor Camping Equipment Rental Market Size 2024-2029 (\$ Millions)
- Figure 70. Spain Outdoor Camping Equipment Rental Market Size 2024-2029 (\$ Millions)
- Figure 71. Egypt Outdoor Camping Equipment Rental Market Size 2024-2029 (\$ Millions)
- Figure 72. South Africa Outdoor Camping Equipment Rental Market Size 2024-2029 (\$ Millions)
- Figure 73. Israel Outdoor Camping Equipment Rental Market Size 2024-2029 (\$ Millions)
- Figure 74. Turkey Outdoor Camping Equipment Rental Market Size 2024-2029 (\$ Millions)
- Figure 75. GCC Countries Outdoor Camping Equipment Rental Market Size 2024-2029 (\$ Millions)
- Figure 76. Global Outdoor Camping Equipment Rental Market Size Market Share Forecast by Type (2024-2029)
- Figure 77. Global Outdoor Camping Equipment Rental Market Size Market Share Forecast by Application (2024-2029)



I would like to order

Product name: Global Outdoor Camping Equipment Rental Market Growth (Status and Outlook)

2023-2029

Product link: https://marketpublishers.com/r/G90A817052D7EN.html

Price: US\$ 3,660.00 (Single User License / Electronic Delivery)

If you want to order Corporate License or Hard Copy, please, contact our Customer

Service:

info@marketpublishers.com

Payment

First name:

To pay by Credit Card (Visa, MasterCard, American Express, PayPal), please, click button on product page https://marketpublishers.com/r/G90A817052D7EN.html

To pay by Wire Transfer, please, fill in your contact details in the form below:

Last name:	
Email:	
Company:	
Address:	
City:	
Zip code:	
Country:	
Tel:	
Fax:	
Your message:	
	**All fields are required
	Custumer signature

Please, note that by ordering from marketpublishers.com you are agreeing to our Terms & Conditions at https://marketpublishers.com/docs/terms.html

To place an order via fax simply print this form, fill in the information below and fax the completed form to +44 20 7900 3970



