

Global Outdoor Camping Cooler Box Market Growth 2024-2030

https://marketpublishers.com/r/G7CA2F7CCADBEN.html

Date: February 2024

Pages: 138

Price: US\$ 3,660.00 (Single User License)

ID: G7CA2F7CCADBEN

Abstracts

The report requires updating with new data and is sent in 48 hours after order is placed.

According to our LPI (LP Information) latest study, the global Outdoor Camping Cooler Box market size was valued at US\$ 939 million in 2023. With growing demand in downstream market, the Outdoor Camping Cooler Box is forecast to a readjusted size of US\$ 1301.3 million by 2030 with a CAGR of 4.8% during review period.

The research report highlights the growth potential of the global Outdoor Camping Cooler Box market. Outdoor Camping Cooler Box are expected to show stable growth in the future market. However, product differentiation, reducing costs, and supply chain optimization remain crucial for the widespread adoption of Outdoor Camping Cooler Box. Market players need to invest in research and development, forge strategic partnerships, and align their offerings with evolving consumer preferences to capitalize on the immense opportunities presented by the Outdoor Camping Cooler Box market.

A portable cooler is a camping accessory, which is a sub-segment of the outdoor equipment and sporting goods industry. This report aims to inform the reader about the Camping cooler industry, with a specific focus on coolers in the global market.

Driving Force

Increasing Outdoor Activities and Camping: The rising popularity of outdoor activities such as camping, hiking, fishing, and picnicking has fueled the demand for Camping Cooler Boxes. These boxes are essential for keeping food, beverages, and perishable items cool and fresh during outdoor adventures. As more people engage in outdoor activities, the demand for reliable and durable cooler boxes has increased.



Convenience and Portability: Camping Cooler Boxes are designed to be portable and easy to transport. They provide a convenient solution for keeping food and beverages cold while on the move. The availability of lightweight, compact, and feature-rich cooler box options has made it easier for outdoor enthusiasts to carry and store perishable items during their camping trips or outdoor adventures.

Market Trends

Lightweight and Compact Designs: Portability is a crucial factor for camping gear, including cooler boxes. There is a growing demand for lightweight and compact designs that are easy to carry and transport. Cooler boxes made from lightweight materials, such as soft-sided coolers with insulated fabrics or collapsible designs, are gaining popularity among campers and hikers who prioritize ease of use and mobility.

Rise of Electric Cooler Boxes: Electric cooler boxes, also known as portable refrigerators or thermoelectric coolers, are gaining popularity in the Camping Cooler Box market. These cooler boxes use electric power to cool or even freeze food and beverages. They offer the advantage of not requiring ice or regular ice replenishment. Electric cooler boxes cater to campers and outdoor enthusiasts who prioritize longer-term cooling capabilities and consistent temperature control.

Key Features:

The report on Outdoor Camping Cooler Box market reflects various aspects and provide valuable insights into the industry.

Market Size and Growth: The research report provide an overview of the current size and growth of the Outdoor Camping Cooler Box market. It may include historical data, market segmentation by Type (e.g., Metal Coolers, Plastic Coolers), and regional breakdowns.

Market Drivers and Challenges: The report can identify and analyse the factors driving the growth of the Outdoor Camping Cooler Box market, such as government regulations, environmental concerns, technological advancements, and changing consumer preferences. It can also highlight the challenges faced by the industry, including infrastructure limitations, range anxiety, and high upfront costs.

Competitive Landscape: The research report provides analysis of the competitive



landscape within the Outdoor Camping Cooler Box market. It includes profiles of key players, their market share, strategies, and product offerings. The report can also highlight emerging players and their potential impact on the market.

Technological Developments: The research report can delve into the latest technological developments in the Outdoor Camping Cooler Box industry. This include advancements in Outdoor Camping Cooler Box technology, Outdoor Camping Cooler Box new entrants, Outdoor Camping Cooler Box new investment, and other innovations that are shaping the future of Outdoor Camping Cooler Box.

Downstream Procumbent Preference: The report can shed light on customer procumbent behaviour and adoption trends in the Outdoor Camping Cooler Box market. It includes factors influencing customer 'purchasing decisions, preferences for Outdoor Camping Cooler Box product.

Government Policies and Incentives: The research report analyse the impact of government policies and incentives on the Outdoor Camping Cooler Box market. This may include an assessment of regulatory frameworks, subsidies, tax incentives, and other measures aimed at promoting Outdoor Camping Cooler Box market. The report also evaluates the effectiveness of these policies in driving market growth.

Environmental Impact and Sustainability: The research report assess the environmental impact and sustainability aspects of the Outdoor Camping Cooler Box market.

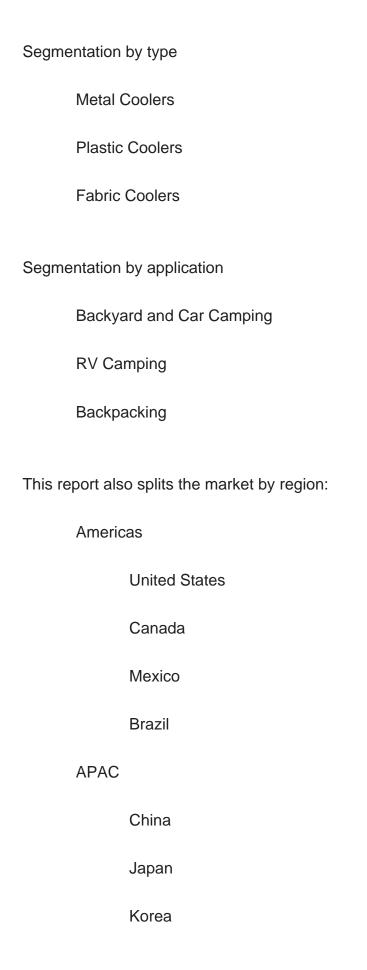
Market Forecasts and Future Outlook: Based on the analysis conducted, the research report provide market forecasts and outlook for the Outdoor Camping Cooler Box industry. This includes projections of market size, growth rates, regional trends, and predictions on technological advancements and policy developments.

Recommendations and Opportunities: The report conclude with recommendations for industry stakeholders, policymakers, and investors. It highlights potential opportunities for market players to capitalize on emerging trends, overcome challenges, and contribute to the growth and development of the Outdoor Camping Cooler Box market.

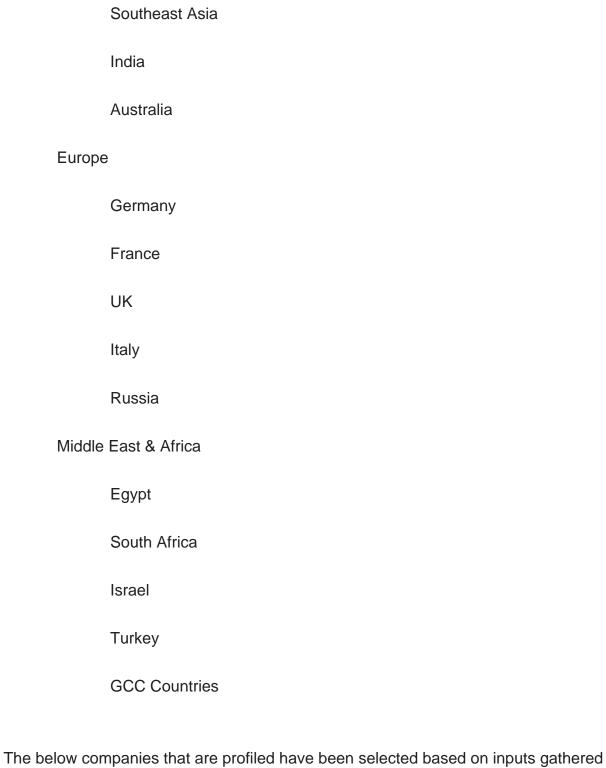
Market Segmentation:

Outdoor Camping Cooler Box market is split by Type and by Application. For the period 2019-2030, the growth among segments provides accurate calculations and forecasts for consumption value by Type, and by Application in terms of volume and value.







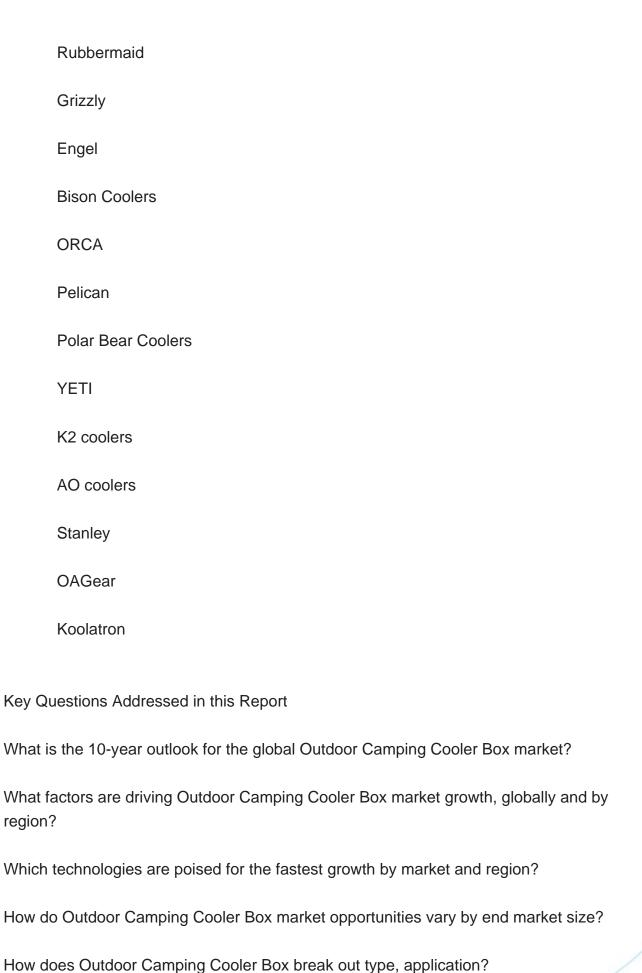


The below companies that are profiled have been selected based on inputs gathered from primary experts and analyzing the company's coverage, product portfolio, its market penetration.

Igloo

Coleman(Esky)





Global Outdoor Camping Cooler Box Market Growth 2024-2030



Contents

1 SCOPE OF THE REPORT

- 1.1 Market Introduction
- 1.2 Years Considered
- 1.3 Research Objectives
- 1.4 Market Research Methodology
- 1.5 Research Process and Data Source
- 1.6 Economic Indicators
- 1.7 Currency Considered
- 1.8 Market Estimation Caveats

2 EXECUTIVE SUMMARY

- 2.1 World Market Overview
 - 2.1.1 Global Outdoor Camping Cooler Box Annual Sales 2019-2030
- 2.1.2 World Current & Future Analysis for Outdoor Camping Cooler Box by Geographic Region, 2019, 2023 & 2030
- 2.1.3 World Current & Future Analysis for Outdoor Camping Cooler Box by Country/Region, 2019, 2023 & 2030
- 2.2 Outdoor Camping Cooler Box Segment by Type
 - 2.2.1 Metal Coolers
 - 2.2.2 Plastic Coolers
 - 2.2.3 Fabric Coolers
- 2.3 Outdoor Camping Cooler Box Sales by Type
 - 2.3.1 Global Outdoor Camping Cooler Box Sales Market Share by Type (2019-2024)
- 2.3.2 Global Outdoor Camping Cooler Box Revenue and Market Share by Type (2019-2024)
 - 2.3.3 Global Outdoor Camping Cooler Box Sale Price by Type (2019-2024)
- 2.4 Outdoor Camping Cooler Box Segment by Application
 - 2.4.1 Backyard and Car Camping
 - 2.4.2 RV Camping
 - 2.4.3 Backpacking
- 2.5 Outdoor Camping Cooler Box Sales by Application
- 2.5.1 Global Outdoor Camping Cooler Box Sale Market Share by Application (2019-2024)
- 2.5.2 Global Outdoor Camping Cooler Box Revenue and Market Share by Application (2019-2024)



2.5.3 Global Outdoor Camping Cooler Box Sale Price by Application (2019-2024)

3 GLOBAL OUTDOOR CAMPING COOLER BOX BY COMPANY

- 3.1 Global Outdoor Camping Cooler Box Breakdown Data by Company
 - 3.1.1 Global Outdoor Camping Cooler Box Annual Sales by Company (2019-2024)
- 3.1.2 Global Outdoor Camping Cooler Box Sales Market Share by Company (2019-2024)
- 3.2 Global Outdoor Camping Cooler Box Annual Revenue by Company (2019-2024)
 - 3.2.1 Global Outdoor Camping Cooler Box Revenue by Company (2019-2024)
- 3.2.2 Global Outdoor Camping Cooler Box Revenue Market Share by Company (2019-2024)
- 3.3 Global Outdoor Camping Cooler Box Sale Price by Company
- 3.4 Key Manufacturers Outdoor Camping Cooler Box Producing Area Distribution, Sales Area, Product Type
 - 3.4.1 Key Manufacturers Outdoor Camping Cooler Box Product Location Distribution
 - 3.4.2 Players Outdoor Camping Cooler Box Products Offered
- 3.5 Market Concentration Rate Analysis
 - 3.5.1 Competition Landscape Analysis
 - 3.5.2 Concentration Ratio (CR3, CR5 and CR10) & (2019-2024)
- 3.6 New Products and Potential Entrants
- 3.7 Mergers & Acquisitions, Expansion

4 WORLD HISTORIC REVIEW FOR OUTDOOR CAMPING COOLER BOX BY GEOGRAPHIC REGION

- 4.1 World Historic Outdoor Camping Cooler Box Market Size by Geographic Region (2019-2024)
- 4.1.1 Global Outdoor Camping Cooler Box Annual Sales by Geographic Region (2019-2024)
- 4.1.2 Global Outdoor Camping Cooler Box Annual Revenue by Geographic Region (2019-2024)
- 4.2 World Historic Outdoor Camping Cooler Box Market Size by Country/Region (2019-2024)
- 4.2.1 Global Outdoor Camping Cooler Box Annual Sales by Country/Region (2019-2024)
- 4.2.2 Global Outdoor Camping Cooler Box Annual Revenue by Country/Region (2019-2024)
- 4.3 Americas Outdoor Camping Cooler Box Sales Growth



- 4.4 APAC Outdoor Camping Cooler Box Sales Growth
- 4.5 Europe Outdoor Camping Cooler Box Sales Growth
- 4.6 Middle East & Africa Outdoor Camping Cooler Box Sales Growth

5 AMERICAS

- 5.1 Americas Outdoor Camping Cooler Box Sales by Country
 - 5.1.1 Americas Outdoor Camping Cooler Box Sales by Country (2019-2024)
 - 5.1.2 Americas Outdoor Camping Cooler Box Revenue by Country (2019-2024)
- 5.2 Americas Outdoor Camping Cooler Box Sales by Type
- 5.3 Americas Outdoor Camping Cooler Box Sales by Application
- 5.4 United States
- 5.5 Canada
- 5.6 Mexico
- 5.7 Brazil

6 APAC

- 6.1 APAC Outdoor Camping Cooler Box Sales by Region
 - 6.1.1 APAC Outdoor Camping Cooler Box Sales by Region (2019-2024)
 - 6.1.2 APAC Outdoor Camping Cooler Box Revenue by Region (2019-2024)
- 6.2 APAC Outdoor Camping Cooler Box Sales by Type
- 6.3 APAC Outdoor Camping Cooler Box Sales by Application
- 6.4 China
- 6.5 Japan
- 6.6 South Korea
- 6.7 Southeast Asia
- 6.8 India
- 6.9 Australia
- 6.10 China Taiwan

7 EUROPE

- 7.1 Europe Outdoor Camping Cooler Box by Country
 - 7.1.1 Europe Outdoor Camping Cooler Box Sales by Country (2019-2024)
 - 7.1.2 Europe Outdoor Camping Cooler Box Revenue by Country (2019-2024)
- 7.2 Europe Outdoor Camping Cooler Box Sales by Type
- 7.3 Europe Outdoor Camping Cooler Box Sales by Application
- 7.4 Germany



- 7.5 France
- 7.6 UK
- 7.7 Italy
- 7.8 Russia

8 MIDDLE EAST & AFRICA

- 8.1 Middle East & Africa Outdoor Camping Cooler Box by Country
- 8.1.1 Middle East & Africa Outdoor Camping Cooler Box Sales by Country (2019-2024)
- 8.1.2 Middle East & Africa Outdoor Camping Cooler Box Revenue by Country (2019-2024)
- 8.2 Middle East & Africa Outdoor Camping Cooler Box Sales by Type
- 8.3 Middle East & Africa Outdoor Camping Cooler Box Sales by Application
- 8.4 Egypt
- 8.5 South Africa
- 8.6 Israel
- 8.7 Turkey
- 8.8 GCC Countries

9 MARKET DRIVERS, CHALLENGES AND TRENDS

- 9.1 Market Drivers & Growth Opportunities
- 9.2 Market Challenges & Risks
- 9.3 Industry Trends

10 MANUFACTURING COST STRUCTURE ANALYSIS

- 10.1 Raw Material and Suppliers
- 10.2 Manufacturing Cost Structure Analysis of Outdoor Camping Cooler Box
- 10.3 Manufacturing Process Analysis of Outdoor Camping Cooler Box
- 10.4 Industry Chain Structure of Outdoor Camping Cooler Box

11 MARKETING, DISTRIBUTORS AND CUSTOMER

- 11.1 Sales Channel
 - 11.1.1 Direct Channels
 - 11.1.2 Indirect Channels
- 11.2 Outdoor Camping Cooler Box Distributors



11.3 Outdoor Camping Cooler Box Customer

12 WORLD FORECAST REVIEW FOR OUTDOOR CAMPING COOLER BOX BY GEOGRAPHIC REGION

- 12.1 Global Outdoor Camping Cooler Box Market Size Forecast by Region
- 12.1.1 Global Outdoor Camping Cooler Box Forecast by Region (2025-2030)
- 12.1.2 Global Outdoor Camping Cooler Box Annual Revenue Forecast by Region (2025-2030)
- 12.2 Americas Forecast by Country
- 12.3 APAC Forecast by Region
- 12.4 Europe Forecast by Country
- 12.5 Middle East & Africa Forecast by Country
- 12.6 Global Outdoor Camping Cooler Box Forecast by Type
- 12.7 Global Outdoor Camping Cooler Box Forecast by Application

13 KEY PLAYERS ANALYSIS

- 13.1 Igloo
 - 13.1.1 Igloo Company Information
 - 13.1.2 Igloo Outdoor Camping Cooler Box Product Portfolios and Specifications
- 13.1.3 Igloo Outdoor Camping Cooler Box Sales, Revenue, Price and Gross Margin (2019-2024)
 - 13.1.4 Igloo Main Business Overview
 - 13.1.5 Igloo Latest Developments
- 13.2 Coleman(Esky)
 - 13.2.1 Coleman(Esky) Company Information
- 13.2.2 Coleman(Esky) Outdoor Camping Cooler Box Product Portfolios and Specifications
- 13.2.3 Coleman(Esky) Outdoor Camping Cooler Box Sales, Revenue, Price and Gross Margin (2019-2024)
 - 13.2.4 Coleman(Esky) Main Business Overview
 - 13.2.5 Coleman(Esky) Latest Developments
- 13.3 Rubbermaid
- 13.3.1 Rubbermaid Company Information
- 13.3.2 Rubbermaid Outdoor Camping Cooler Box Product Portfolios and

Specifications

13.3.3 Rubbermaid Outdoor Camping Cooler Box Sales, Revenue, Price and Gross Margin (2019-2024)



- 13.3.4 Rubbermaid Main Business Overview
- 13.3.5 Rubbermaid Latest Developments
- 13.4 Grizzly
 - 13.4.1 Grizzly Company Information
 - 13.4.2 Grizzly Outdoor Camping Cooler Box Product Portfolios and Specifications
- 13.4.3 Grizzly Outdoor Camping Cooler Box Sales, Revenue, Price and Gross Margin (2019-2024)
 - 13.4.4 Grizzly Main Business Overview
 - 13.4.5 Grizzly Latest Developments
- 13.5 Engel
 - 13.5.1 Engel Company Information
 - 13.5.2 Engel Outdoor Camping Cooler Box Product Portfolios and Specifications
- 13.5.3 Engel Outdoor Camping Cooler Box Sales, Revenue, Price and Gross Margin (2019-2024)
 - 13.5.4 Engel Main Business Overview
 - 13.5.5 Engel Latest Developments
- 13.6 Bison Coolers
- 13.6.1 Bison Coolers Company Information
- 13.6.2 Bison Coolers Outdoor Camping Cooler Box Product Portfolios and Specifications
- 13.6.3 Bison Coolers Outdoor Camping Cooler Box Sales, Revenue, Price and Gross Margin (2019-2024)
 - 13.6.4 Bison Coolers Main Business Overview
 - 13.6.5 Bison Coolers Latest Developments
- 13.7 ORCA
 - 13.7.1 ORCA Company Information
 - 13.7.2 ORCA Outdoor Camping Cooler Box Product Portfolios and Specifications
- 13.7.3 ORCA Outdoor Camping Cooler Box Sales, Revenue, Price and Gross Margin (2019-2024)
 - 13.7.4 ORCA Main Business Overview
 - 13.7.5 ORCA Latest Developments
- 13.8 Pelican
 - 13.8.1 Pelican Company Information
 - 13.8.2 Pelican Outdoor Camping Cooler Box Product Portfolios and Specifications
- 13.8.3 Pelican Outdoor Camping Cooler Box Sales, Revenue, Price and Gross Margin (2019-2024)
 - 13.8.4 Pelican Main Business Overview
 - 13.8.5 Pelican Latest Developments
- 13.9 Polar Bear Coolers



- 13.9.1 Polar Bear Coolers Company Information
- 13.9.2 Polar Bear Coolers Outdoor Camping Cooler Box Product Portfolios and Specifications
- 13.9.3 Polar Bear Coolers Outdoor Camping Cooler Box Sales, Revenue, Price and Gross Margin (2019-2024)
 - 13.9.4 Polar Bear Coolers Main Business Overview
 - 13.9.5 Polar Bear Coolers Latest Developments
- 13.10 YETI
 - 13.10.1 YETI Company Information
 - 13.10.2 YETI Outdoor Camping Cooler Box Product Portfolios and Specifications
- 13.10.3 YETI Outdoor Camping Cooler Box Sales, Revenue, Price and Gross Margin (2019-2024)
 - 13.10.4 YETI Main Business Overview
 - 13.10.5 YETI Latest Developments
- 13.11 K2 coolers
 - 13.11.1 K2 coolers Company Information
 - 13.11.2 K2 coolers Outdoor Camping Cooler Box Product Portfolios and Specifications
- 13.11.3 K2 coolers Outdoor Camping Cooler Box Sales, Revenue, Price and Gross Margin (2019-2024)
 - 13.11.4 K2 coolers Main Business Overview
 - 13.11.5 K2 coolers Latest Developments
- 13.12 AO coolers
 - 13.12.1 AO coolers Company Information
- 13.12.2 AO coolers Outdoor Camping Cooler Box Product Portfolios and

Specifications

- 13.12.3 AO coolers Outdoor Camping Cooler Box Sales, Revenue, Price and Gross Margin (2019-2024)
 - 13.12.4 AO coolers Main Business Overview
 - 13.12.5 AO coolers Latest Developments
- 13.13 Stanley
 - 13.13.1 Stanley Company Information
 - 13.13.2 Stanley Outdoor Camping Cooler Box Product Portfolios and Specifications
- 13.13.3 Stanley Outdoor Camping Cooler Box Sales, Revenue, Price and Gross Margin (2019-2024)
 - 13.13.4 Stanley Main Business Overview
 - 13.13.5 Stanley Latest Developments
- 13.14 OAGear
- 13.14.1 OAGear Company Information
- 13.14.2 OAGear Outdoor Camping Cooler Box Product Portfolios and Specifications



- 13.14.3 OAGear Outdoor Camping Cooler Box Sales, Revenue, Price and Gross Margin (2019-2024)
 - 13.14.4 OAGear Main Business Overview
 - 13.14.5 OAGear Latest Developments
- 13.15 Koolatron
 - 13.15.1 Koolatron Company Information
 - 13.15.2 Koolatron Outdoor Camping Cooler Box Product Portfolios and Specifications
- 13.15.3 Koolatron Outdoor Camping Cooler Box Sales, Revenue, Price and Gross Margin (2019-2024)
 - 13.15.4 Koolatron Main Business Overview
 - 13.15.5 Koolatron Latest Developments

14 RESEARCH FINDINGS AND CONCLUSION



List Of Tables

LIST OF TABLES

- Table 1. Outdoor Camping Cooler Box Annual Sales CAGR by Geographic Region (2019, 2023 & 2030) & (\$ millions)
- Table 2. Outdoor Camping Cooler Box Annual Sales CAGR by Country/Region (2019, 2023 & 2030) & (\$ millions)
- Table 3. Major Players of Metal Coolers
- Table 4. Major Players of Plastic Coolers
- Table 5. Major Players of Fabric Coolers
- Table 6. Global Outdoor Camping Cooler Box Sales by Type (2019-2024) & (K Units)
- Table 7. Global Outdoor Camping Cooler Box Sales Market Share by Type (2019-2024)
- Table 8. Global Outdoor Camping Cooler Box Revenue by Type (2019-2024) & (\$million)
- Table 9. Global Outdoor Camping Cooler Box Revenue Market Share by Type (2019-2024)
- Table 10. Global Outdoor Camping Cooler Box Sale Price by Type (2019-2024) & (USD/Unit)
- Table 11. Global Outdoor Camping Cooler Box Sales by Application (2019-2024) & (K Units)
- Table 12. Global Outdoor Camping Cooler Box Sales Market Share by Application (2019-2024)
- Table 13. Global Outdoor Camping Cooler Box Revenue by Application (2019-2024)
- Table 14. Global Outdoor Camping Cooler Box Revenue Market Share by Application (2019-2024)
- Table 15. Global Outdoor Camping Cooler Box Sale Price by Application (2019-2024) & (USD/Unit)
- Table 16. Global Outdoor Camping Cooler Box Sales by Company (2019-2024) & (K Units)
- Table 17. Global Outdoor Camping Cooler Box Sales Market Share by Company (2019-2024)
- Table 18. Global Outdoor Camping Cooler Box Revenue by Company (2019-2024) (\$ Millions)
- Table 19. Global Outdoor Camping Cooler Box Revenue Market Share by Company (2019-2024)
- Table 20. Global Outdoor Camping Cooler Box Sale Price by Company (2019-2024) & (USD/Unit)
- Table 21. Key Manufacturers Outdoor Camping Cooler Box Producing Area Distribution



and Sales Area

Table 22. Players Outdoor Camping Cooler Box Products Offered

Table 23. Outdoor Camping Cooler Box Concentration Ratio (CR3, CR5 and CR10) & (2019-2024)

Table 24. New Products and Potential Entrants

Table 25. Mergers & Acquisitions, Expansion

Table 26. Global Outdoor Camping Cooler Box Sales by Geographic Region (2019-2024) & (K Units)

Table 27. Global Outdoor Camping Cooler Box Sales Market Share Geographic Region (2019-2024)

Table 28. Global Outdoor Camping Cooler Box Revenue by Geographic Region (2019-2024) & (\$ millions)

Table 29. Global Outdoor Camping Cooler Box Revenue Market Share by Geographic Region (2019-2024)

Table 30. Global Outdoor Camping Cooler Box Sales by Country/Region (2019-2024) & (K Units)

Table 31. Global Outdoor Camping Cooler Box Sales Market Share by Country/Region (2019-2024)

Table 32. Global Outdoor Camping Cooler Box Revenue by Country/Region (2019-2024) & (\$ millions)

Table 33. Global Outdoor Camping Cooler Box Revenue Market Share by Country/Region (2019-2024)

Table 34. Americas Outdoor Camping Cooler Box Sales by Country (2019-2024) & (K Units)

Table 35. Americas Outdoor Camping Cooler Box Sales Market Share by Country (2019-2024)

Table 36. Americas Outdoor Camping Cooler Box Revenue by Country (2019-2024) & (\$ Millions)

Table 37. Americas Outdoor Camping Cooler Box Revenue Market Share by Country (2019-2024)

Table 38. Americas Outdoor Camping Cooler Box Sales by Type (2019-2024) & (K Units)

Table 39. Americas Outdoor Camping Cooler Box Sales by Application (2019-2024) & (K Units)

Table 40. APAC Outdoor Camping Cooler Box Sales by Region (2019-2024) & (K Units)

Table 41. APAC Outdoor Camping Cooler Box Sales Market Share by Region (2019-2024)

Table 42. APAC Outdoor Camping Cooler Box Revenue by Region (2019-2024) & (\$ Millions)



- Table 43. APAC Outdoor Camping Cooler Box Revenue Market Share by Region (2019-2024)
- Table 44. APAC Outdoor Camping Cooler Box Sales by Type (2019-2024) & (K Units)
- Table 45. APAC Outdoor Camping Cooler Box Sales by Application (2019-2024) & (K Units)
- Table 46. Europe Outdoor Camping Cooler Box Sales by Country (2019-2024) & (K Units)
- Table 47. Europe Outdoor Camping Cooler Box Sales Market Share by Country (2019-2024)
- Table 48. Europe Outdoor Camping Cooler Box Revenue by Country (2019-2024) & (\$ Millions)
- Table 49. Europe Outdoor Camping Cooler Box Revenue Market Share by Country (2019-2024)
- Table 50. Europe Outdoor Camping Cooler Box Sales by Type (2019-2024) & (K Units)
- Table 51. Europe Outdoor Camping Cooler Box Sales by Application (2019-2024) & (K Units)
- Table 52. Middle East & Africa Outdoor Camping Cooler Box Sales by Country (2019-2024) & (K Units)
- Table 53. Middle East & Africa Outdoor Camping Cooler Box Sales Market Share by Country (2019-2024)
- Table 54. Middle East & Africa Outdoor Camping Cooler Box Revenue by Country (2019-2024) & (\$ Millions)
- Table 55. Middle East & Africa Outdoor Camping Cooler Box Revenue Market Share by Country (2019-2024)
- Table 56. Middle East & Africa Outdoor Camping Cooler Box Sales by Type (2019-2024) & (K Units)
- Table 57. Middle East & Africa Outdoor Camping Cooler Box Sales by Application (2019-2024) & (K Units)
- Table 58. Key Market Drivers & Growth Opportunities of Outdoor Camping Cooler Box
- Table 59. Key Market Challenges & Risks of Outdoor Camping Cooler Box
- Table 60. Key Industry Trends of Outdoor Camping Cooler Box
- Table 61. Outdoor Camping Cooler Box Raw Material
- Table 62. Key Suppliers of Raw Materials
- Table 63. Outdoor Camping Cooler Box Distributors List
- Table 64. Outdoor Camping Cooler Box Customer List
- Table 65. Global Outdoor Camping Cooler Box Sales Forecast by Region (2025-2030) & (K Units)
- Table 66. Global Outdoor Camping Cooler Box Revenue Forecast by Region (2025-2030) & (\$ millions)



Table 67. Americas Outdoor Camping Cooler Box Sales Forecast by Country (2025-2030) & (K Units)

Table 68. Americas Outdoor Camping Cooler Box Revenue Forecast by Country (2025-2030) & (\$ millions)

Table 69. APAC Outdoor Camping Cooler Box Sales Forecast by Region (2025-2030) & (K Units)

Table 70. APAC Outdoor Camping Cooler Box Revenue Forecast by Region (2025-2030) & (\$ millions)

Table 71. Europe Outdoor Camping Cooler Box Sales Forecast by Country (2025-2030) & (K Units)

Table 72. Europe Outdoor Camping Cooler Box Revenue Forecast by Country (2025-2030) & (\$ millions)

Table 73. Middle East & Africa Outdoor Camping Cooler Box Sales Forecast by Country (2025-2030) & (K Units)

Table 74. Middle East & Africa Outdoor Camping Cooler Box Revenue Forecast by Country (2025-2030) & (\$ millions)

Table 75. Global Outdoor Camping Cooler Box Sales Forecast by Type (2025-2030) & (K Units)

Table 76. Global Outdoor Camping Cooler Box Revenue Forecast by Type (2025-2030) & (\$ Millions)

Table 77. Global Outdoor Camping Cooler Box Sales Forecast by Application (2025-2030) & (K Units)

Table 78. Global Outdoor Camping Cooler Box Revenue Forecast by Application (2025-2030) & (\$ Millions)

Table 79. Igloo Basic Information, Outdoor Camping Cooler Box Manufacturing Base, Sales Area and Its Competitors

Table 80. Igloo Outdoor Camping Cooler Box Product Portfolios and Specifications

Table 81. Igloo Outdoor Camping Cooler Box Sales (K Units), Revenue (\$ Million), Price (USD/Unit) and Gross Margin (2019-2024)

Table 82. Igloo Main Business

Table 83. Igloo Latest Developments

Table 84. Coleman(Esky) Basic Information, Outdoor Camping Cooler Box

Manufacturing Base, Sales Area and Its Competitors

Table 85. Coleman(Esky) Outdoor Camping Cooler Box Product Portfolios and Specifications

Table 86. Coleman(Esky) Outdoor Camping Cooler Box Sales (K Units), Revenue (\$ Million), Price (USD/Unit) and Gross Margin (2019-2024)

Table 87. Coleman(Esky) Main Business

Table 88. Coleman(Esky) Latest Developments



Table 89. Rubbermaid Basic Information, Outdoor Camping Cooler Box Manufacturing Base, Sales Area and Its Competitors

Table 90. Rubbermaid Outdoor Camping Cooler Box Product Portfolios and Specifications

Table 91. Rubbermaid Outdoor Camping Cooler Box Sales (K Units), Revenue (\$ Million), Price (USD/Unit) and Gross Margin (2019-2024)

Table 92. Rubbermaid Main Business

Table 93. Rubbermaid Latest Developments

Table 94. Grizzly Basic Information, Outdoor Camping Cooler Box Manufacturing Base, Sales Area and Its Competitors

Table 95. Grizzly Outdoor Camping Cooler Box Product Portfolios and Specifications

Table 96. Grizzly Outdoor Camping Cooler Box Sales (K Units), Revenue (\$ Million),

Price (USD/Unit) and Gross Margin (2019-2024)

Table 97. Grizzly Main Business

Table 98. Grizzly Latest Developments

Table 99. Engel Basic Information, Outdoor Camping Cooler Box Manufacturing Base,

Sales Area and Its Competitors

Table 100. Engel Outdoor Camping Cooler Box Product Portfolios and Specifications

Table 101. Engel Outdoor Camping Cooler Box Sales (K Units), Revenue (\$ Million),

Price (USD/Unit) and Gross Margin (2019-2024)

Table 102. Engel Main Business

Table 103. Engel Latest Developments

Table 104. Bison Coolers Basic Information, Outdoor Camping Cooler Box

Manufacturing Base, Sales Area and Its Competitors

Table 105. Bison Coolers Outdoor Camping Cooler Box Product Portfolios and Specifications

Table 106. Bison Coolers Outdoor Camping Cooler Box Sales (K Units), Revenue (\$ Million), Price (USD/Unit) and Gross Margin (2019-2024)

Table 107. Bison Coolers Main Business

Table 108. Bison Coolers Latest Developments

Table 109. ORCA Basic Information, Outdoor Camping Cooler Box Manufacturing

Base, Sales Area and Its Competitors

Table 110. ORCA Outdoor Camping Cooler Box Product Portfolios and Specifications

Table 111. ORCA Outdoor Camping Cooler Box Sales (K Units), Revenue (\$ Million),

Price (USD/Unit) and Gross Margin (2019-2024)

Table 112. ORCA Main Business

Table 113. ORCA Latest Developments

Table 114. Pelican Basic Information, Outdoor Camping Cooler Box Manufacturing

Base, Sales Area and Its Competitors



Table 115. Pelican Outdoor Camping Cooler Box Product Portfolios and Specifications

Table 116. Pelican Outdoor Camping Cooler Box Sales (K Units), Revenue (\$ Million),

Price (USD/Unit) and Gross Margin (2019-2024)

Table 117. Pelican Main Business

Table 118. Pelican Latest Developments

Table 119. Polar Bear Coolers Basic Information, Outdoor Camping Cooler Box

Manufacturing Base, Sales Area and Its Competitors

Table 120. Polar Bear Coolers Outdoor Camping Cooler Box Product Portfolios and Specifications

Table 121. Polar Bear Coolers Outdoor Camping Cooler Box Sales (K Units), Revenue

(\$ Million), Price (USD/Unit) and Gross Margin (2019-2024)

Table 122. Polar Bear Coolers Main Business

Table 123. Polar Bear Coolers Latest Developments

Table 124. YETI Basic Information, Outdoor Camping Cooler Box Manufacturing Base,

Sales Area and Its Competitors

Table 125. YETI Outdoor Camping Cooler Box Product Portfolios and Specifications

Table 126. YETI Outdoor Camping Cooler Box Sales (K Units), Revenue (\$ Million),

Price (USD/Unit) and Gross Margin (2019-2024)

Table 127. YETI Main Business

Table 128. YETI Latest Developments

Table 129. K2 coolers Basic Information, Outdoor Camping Cooler Box Manufacturing

Base, Sales Area and Its Competitors

Table 130. K2 coolers Outdoor Camping Cooler Box Product Portfolios and

Specifications

Table 131. K2 coolers Outdoor Camping Cooler Box Sales (K Units), Revenue (\$

Million), Price (USD/Unit) and Gross Margin (2019-2024)

Table 132. K2 coolers Main Business

Table 133. K2 coolers Latest Developments

Table 134. AO coolers Basic Information, Outdoor Camping Cooler Box Manufacturing

Base, Sales Area and Its Competitors

Table 135. AO coolers Outdoor Camping Cooler Box Product Portfolios and

Specifications

Table 136. AO coolers Outdoor Camping Cooler Box Sales (K Units), Revenue (\$

Million), Price (USD/Unit) and Gross Margin (2019-2024)

Table 137. AO coolers Main Business

Table 138. AO coolers Latest Developments

Table 139. Stanley Basic Information, Outdoor Camping Cooler Box Manufacturing

Base, Sales Area and Its Competitors

Table 140. Stanley Outdoor Camping Cooler Box Product Portfolios and Specifications



Table 141. Stanley Outdoor Camping Cooler Box Sales (K Units), Revenue (\$ Million),

Price (USD/Unit) and Gross Margin (2019-2024)

Table 142. Stanley Main Business

Table 143. Stanley Latest Developments

Table 144. OAGear Basic Information, Outdoor Camping Cooler Box Manufacturing

Base, Sales Area and Its Competitors

Table 145. OAGear Outdoor Camping Cooler Box Product Portfolios and Specifications

Table 146. OAGear Outdoor Camping Cooler Box Sales (K Units), Revenue (\$ Million),

Price (USD/Unit) and Gross Margin (2019-2024)

Table 147. OAGear Main Business

Table 148. OAGear Latest Developments

Table 149. Koolatron Basic Information, Outdoor Camping Cooler Box Manufacturing

Base, Sales Area and Its Competitors

Table 150. Koolatron Outdoor Camping Cooler Box Product Portfolios and

Specifications

Table 151. Koolatron Outdoor Camping Cooler Box Sales (K Units), Revenue (\$

Million), Price (USD/Unit) and Gross Margin (2019-2024)

Table 152. Koolatron Main Business

Table 153. Koolatron Latest Developments



List Of Figures

LIST OF FIGURES

- Figure 1. Picture of Outdoor Camping Cooler Box
- Figure 2. Outdoor Camping Cooler Box Report Years Considered
- Figure 3. Research Objectives
- Figure 4. Research Methodology
- Figure 5. Research Process and Data Source
- Figure 6. Global Outdoor Camping Cooler Box Sales Growth Rate 2019-2030 (K Units)
- Figure 7. Global Outdoor Camping Cooler Box Revenue Growth Rate 2019-2030 (\$ Millions)
- Figure 8. Outdoor Camping Cooler Box Sales by Region (2019, 2023 & 2030) & (\$ Millions)
- Figure 9. Product Picture of Metal Coolers
- Figure 10. Product Picture of Plastic Coolers
- Figure 11. Product Picture of Fabric Coolers
- Figure 12. Global Outdoor Camping Cooler Box Sales Market Share by Type in 2023
- Figure 13. Global Outdoor Camping Cooler Box Revenue Market Share by Type (2019-2024)
- Figure 14. Outdoor Camping Cooler Box Consumed in Backyard and Car Camping
- Figure 15. Global Outdoor Camping Cooler Box Market: Backyard and Car Camping (2019-2024) & (K Units)
- Figure 16. Outdoor Camping Cooler Box Consumed in RV Camping
- Figure 17. Global Outdoor Camping Cooler Box Market: RV Camping (2019-2024) & (K Units)
- Figure 18. Outdoor Camping Cooler Box Consumed in Backpacking
- Figure 19. Global Outdoor Camping Cooler Box Market: Backpacking (2019-2024) & (K Units)
- Figure 20. Global Outdoor Camping Cooler Box Sales Market Share by Application (2023)
- Figure 21. Global Outdoor Camping Cooler Box Revenue Market Share by Application in 2023
- Figure 22. Outdoor Camping Cooler Box Sales Market by Company in 2023 (K Units)
- Figure 23. Global Outdoor Camping Cooler Box Sales Market Share by Company in 2023
- Figure 24. Outdoor Camping Cooler Box Revenue Market by Company in 2023 (\$ Million)
- Figure 25. Global Outdoor Camping Cooler Box Revenue Market Share by Company in



2023

- Figure 26. Global Outdoor Camping Cooler Box Sales Market Share by Geographic Region (2019-2024)
- Figure 27. Global Outdoor Camping Cooler Box Revenue Market Share by Geographic Region in 2023
- Figure 28. Americas Outdoor Camping Cooler Box Sales 2019-2024 (K Units)
- Figure 29. Americas Outdoor Camping Cooler Box Revenue 2019-2024 (\$ Millions)
- Figure 30. APAC Outdoor Camping Cooler Box Sales 2019-2024 (K Units)
- Figure 31. APAC Outdoor Camping Cooler Box Revenue 2019-2024 (\$ Millions)
- Figure 32. Europe Outdoor Camping Cooler Box Sales 2019-2024 (K Units)
- Figure 33. Europe Outdoor Camping Cooler Box Revenue 2019-2024 (\$ Millions)
- Figure 34. Middle East & Africa Outdoor Camping Cooler Box Sales 2019-2024 (K Units)
- Figure 35. Middle East & Africa Outdoor Camping Cooler Box Revenue 2019-2024 (\$ Millions)
- Figure 36. Americas Outdoor Camping Cooler Box Sales Market Share by Country in 2023
- Figure 37. Americas Outdoor Camping Cooler Box Revenue Market Share by Country in 2023
- Figure 38. Americas Outdoor Camping Cooler Box Sales Market Share by Type (2019-2024)
- Figure 39. Americas Outdoor Camping Cooler Box Sales Market Share by Application (2019-2024)
- Figure 40. United States Outdoor Camping Cooler Box Revenue Growth 2019-2024 (\$ Millions)
- Figure 41. Canada Outdoor Camping Cooler Box Revenue Growth 2019-2024 (\$ Millions)
- Figure 42. Mexico Outdoor Camping Cooler Box Revenue Growth 2019-2024 (\$ Millions)
- Figure 43. Brazil Outdoor Camping Cooler Box Revenue Growth 2019-2024 (\$ Millions)
- Figure 44. APAC Outdoor Camping Cooler Box Sales Market Share by Region in 2023
- Figure 45. APAC Outdoor Camping Cooler Box Revenue Market Share by Regions in 2023
- Figure 46. APAC Outdoor Camping Cooler Box Sales Market Share by Type (2019-2024)
- Figure 47. APAC Outdoor Camping Cooler Box Sales Market Share by Application (2019-2024)
- Figure 48. China Outdoor Camping Cooler Box Revenue Growth 2019-2024 (\$ Millions)
- Figure 49. Japan Outdoor Camping Cooler Box Revenue Growth 2019-2024 (\$ Millions)



- Figure 50. South Korea Outdoor Camping Cooler Box Revenue Growth 2019-2024 (\$ Millions)
- Figure 51. Southeast Asia Outdoor Camping Cooler Box Revenue Growth 2019-2024 (\$ Millions)
- Figure 52. India Outdoor Camping Cooler Box Revenue Growth 2019-2024 (\$ Millions)
- Figure 53. Australia Outdoor Camping Cooler Box Revenue Growth 2019-2024 (\$ Millions)
- Figure 54. China Taiwan Outdoor Camping Cooler Box Revenue Growth 2019-2024 (\$ Millions)
- Figure 55. Europe Outdoor Camping Cooler Box Sales Market Share by Country in 2023
- Figure 56. Europe Outdoor Camping Cooler Box Revenue Market Share by Country in 2023
- Figure 57. Europe Outdoor Camping Cooler Box Sales Market Share by Type (2019-2024)
- Figure 58. Europe Outdoor Camping Cooler Box Sales Market Share by Application (2019-2024)
- Figure 59. Germany Outdoor Camping Cooler Box Revenue Growth 2019-2024 (\$ Millions)
- Figure 60. France Outdoor Camping Cooler Box Revenue Growth 2019-2024 (\$ Millions)
- Figure 61. UK Outdoor Camping Cooler Box Revenue Growth 2019-2024 (\$ Millions)
- Figure 62. Italy Outdoor Camping Cooler Box Revenue Growth 2019-2024 (\$ Millions)
- Figure 63. Russia Outdoor Camping Cooler Box Revenue Growth 2019-2024 (\$ Millions)
- Figure 64. Middle East & Africa Outdoor Camping Cooler Box Sales Market Share by Country in 2023
- Figure 65. Middle East & Africa Outdoor Camping Cooler Box Revenue Market Share by Country in 2023
- Figure 66. Middle East & Africa Outdoor Camping Cooler Box Sales Market Share by Type (2019-2024)
- Figure 67. Middle East & Africa Outdoor Camping Cooler Box Sales Market Share by Application (2019-2024)
- Figure 68. Egypt Outdoor Camping Cooler Box Revenue Growth 2019-2024 (\$ Millions)
- Figure 69. South Africa Outdoor Camping Cooler Box Revenue Growth 2019-2024 (\$ Millions)
- Figure 70. Israel Outdoor Camping Cooler Box Revenue Growth 2019-2024 (\$ Millions)
- Figure 71. Turkey Outdoor Camping Cooler Box Revenue Growth 2019-2024 (\$ Millions)



- Figure 72. GCC Country Outdoor Camping Cooler Box Revenue Growth 2019-2024 (\$ Millions)
- Figure 73. Manufacturing Cost Structure Analysis of Outdoor Camping Cooler Box in 2023
- Figure 74. Manufacturing Process Analysis of Outdoor Camping Cooler Box
- Figure 75. Industry Chain Structure of Outdoor Camping Cooler Box
- Figure 76. Channels of Distribution
- Figure 77. Global Outdoor Camping Cooler Box Sales Market Forecast by Region (2025-2030)
- Figure 78. Global Outdoor Camping Cooler Box Revenue Market Share Forecast by Region (2025-2030)
- Figure 79. Global Outdoor Camping Cooler Box Sales Market Share Forecast by Type (2025-2030)
- Figure 80. Global Outdoor Camping Cooler Box Revenue Market Share Forecast by Type (2025-2030)
- Figure 81. Global Outdoor Camping Cooler Box Sales Market Share Forecast by Application (2025-2030)
- Figure 82. Global Outdoor Camping Cooler Box Revenue Market Share Forecast by Application (2025-2030)



I would like to order

Product name: Global Outdoor Camping Cooler Box Market Growth 2024-2030

Product link: https://marketpublishers.com/r/G7CA2F7CCADBEN.html

Price: US\$ 3,660.00 (Single User License / Electronic Delivery)

If you want to order Corporate License or Hard Copy, please, contact our Customer

Service:

info@marketpublishers.com

Payment

To pay by Credit Card (Visa, MasterCard, American Express, PayPal), please, click button on product page https://marketpublishers.com/r/G7CA2F7CCADBEN.html

To pay by Wire Transfer, please, fill in your contact details in the form below:

First name:	
Last name:	
Email:	
Company:	
Address:	
City:	
Zip code:	
Country:	
Tel:	
Fax:	
Your message:	
	**All fields are required
	Custumer signature

To place an order via fax simply print this form, fill in the information below and fax the completed form to +44 20 7900 3970

& Conditions at https://marketpublishers.com/docs/terms.html

Please, note that by ordering from marketpublishers.com you are agreeing to our Terms