

Global Outdoor Camera Monopod Market Growth 2023-2029

https://marketpublishers.com/r/G83952E1BA40EN.html

Date: October 2023

Pages: 105

Price: US\$ 3,660.00 (Single User License)

ID: G83952E1BA40EN

Abstracts

The report requires updating with new data and is sent in 48 hours after order is placed.

According to our LPI (LP Information) latest study, the global Outdoor Camera Monopod market size was valued at US\$ million in 2022. With growing demand in downstream market, the Outdoor Camera Monopod is forecast to a readjusted size of US\$ million by 2029 with a CAGR of % during review period.

The research report highlights the growth potential of the global Outdoor Camera Monopod market. Outdoor Camera Monopod are expected to show stable growth in the future market. However, product differentiation, reducing costs, and supply chain optimization remain crucial for the widespread adoption of Outdoor Camera Monopod. Market players need to invest in research and development, forge strategic partnerships, and align their offerings with evolving consumer preferences to capitalize on the immense opportunities presented by the Outdoor Camera Monopod market.

Key Features:

The report on Outdoor Camera Monopod market reflects various aspects and provide valuable insights into the industry.

Market Size and Growth: The research report provide an overview of the current size and growth of the Outdoor Camera Monopod market. It may include historical data, market segmentation by Type (e.g., Carbon Fiber Material, Aluminum Alloy Material), and regional breakdowns.

Market Drivers and Challenges: The report can identify and analyse the factors driving



the growth of the Outdoor Camera Monopod market, such as government regulations, environmental concerns, technological advancements, and changing consumer preferences. It can also highlight the challenges faced by the industry, including infrastructure limitations, range anxiety, and high upfront costs.

Competitive Landscape: The research report provides analysis of the competitive landscape within the Outdoor Camera Monopod market. It includes profiles of key players, their market share, strategies, and product offerings. The report can also highlight emerging players and their potential impact on the market.

Technological Developments: The research report can delve into the latest technological developments in the Outdoor Camera Monopod industry. This include advancements in Outdoor Camera Monopod technology, Outdoor Camera Monopod new entrants, Outdoor Camera Monopod new investment, and other innovations that are shaping the future of Outdoor Camera Monopod.

Downstream Procumbent Preference: The report can shed light on customer procumbent behaviour and adoption trends in the Outdoor Camera Monopod market. It includes factors influencing customer 'purchasing decisions, preferences for Outdoor Camera Monopod product.

Government Policies and Incentives: The research report analyse the impact of government policies and incentives on the Outdoor Camera Monopod market. This may include an assessment of regulatory frameworks, subsidies, tax incentives, and other measures aimed at promoting Outdoor Camera Monopod market. The report also evaluates the effectiveness of these policies in driving market growth.

Environmental Impact and Sustainability: The research report assess the environmental impact and sustainability aspects of the Outdoor Camera Monopod market.

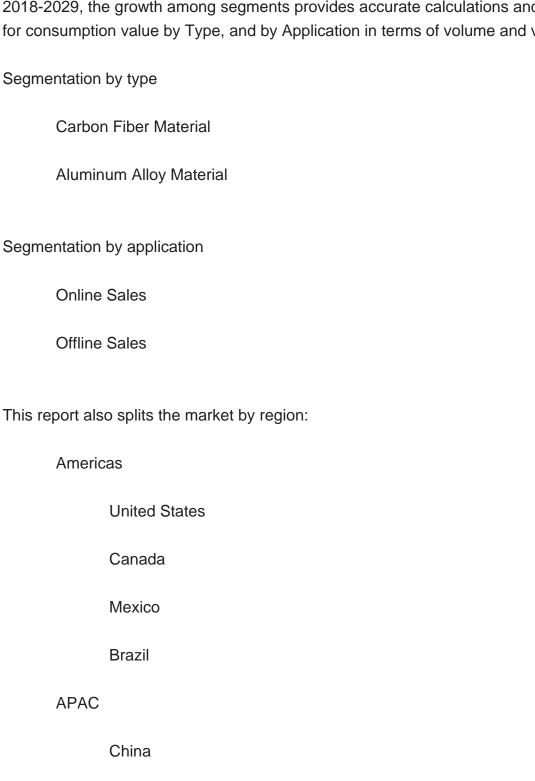
Market Forecasts and Future Outlook: Based on the analysis conducted, the research report provide market forecasts and outlook for the Outdoor Camera Monopod industry. This includes projections of market size, growth rates, regional trends, and predictions on technological advancements and policy developments.

Recommendations and Opportunities: The report conclude with recommendations for industry stakeholders, policymakers, and investors. It highlights potential opportunities for market players to capitalize on emerging trends, overcome challenges, and contribute to the growth and development of the Outdoor Camera Monopod market.



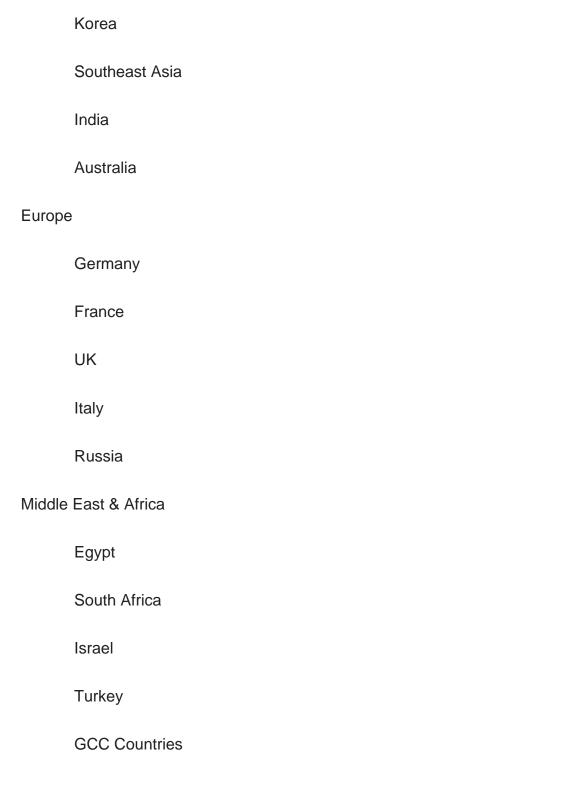
Market Segmentation:

Outdoor Camera Monopod market is split by Type and by Application. For the period 2018-2029, the growth among segments provides accurate calculations and forecasts for consumption value by Type, and by Application in terms of volume and value.



Japan

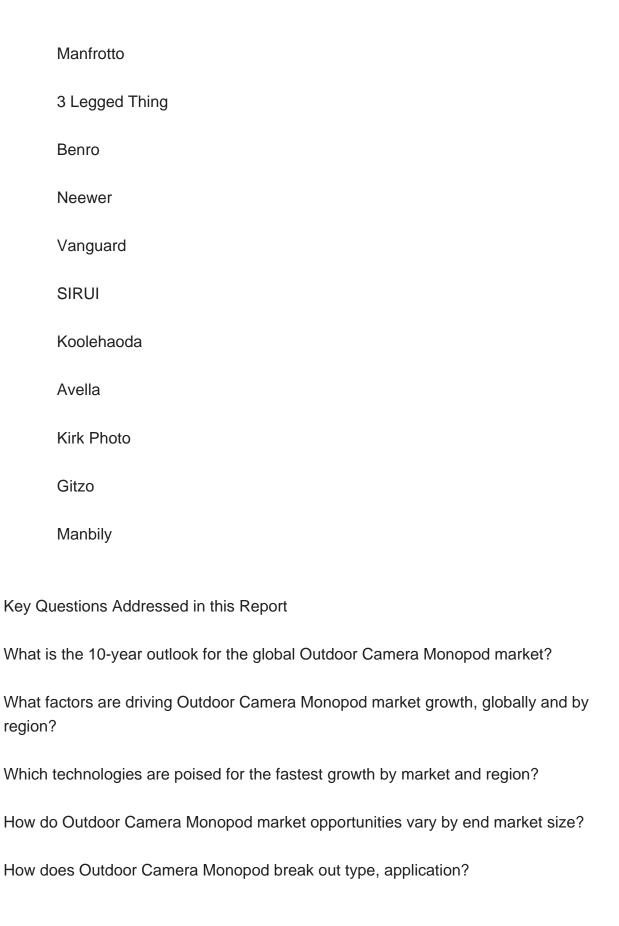




The below companies that are profiled have been selected based on inputs gathered from primary experts and analyzing the company's coverage, product portfolio, its market penetration.

Altura







Contents

1 SCOPE OF THE REPORT

- 1.1 Market Introduction
- 1.2 Years Considered
- 1.3 Research Objectives
- 1.4 Market Research Methodology
- 1.5 Research Process and Data Source
- 1.6 Economic Indicators
- 1.7 Currency Considered
- 1.8 Market Estimation Caveats

2 EXECUTIVE SUMMARY

- 2.1 World Market Overview
 - 2.1.1 Global Outdoor Camera Monopod Annual Sales 2018-2029
- 2.1.2 World Current & Future Analysis for Outdoor Camera Monopod by Geographic Region, 2018, 2022 & 2029
- 2.1.3 World Current & Future Analysis for Outdoor Camera Monopod by Country/Region, 2018, 2022 & 2029
- 2.2 Outdoor Camera Monopod Segment by Type
 - 2.2.1 Carbon Fiber Material
 - 2.2.2 Aluminum Alloy Material
- 2.3 Outdoor Camera Monopod Sales by Type
 - 2.3.1 Global Outdoor Camera Monopod Sales Market Share by Type (2018-2023)
- 2.3.2 Global Outdoor Camera Monopod Revenue and Market Share by Type (2018-2023)
- 2.3.3 Global Outdoor Camera Monopod Sale Price by Type (2018-2023)
- 2.4 Outdoor Camera Monopod Segment by Application
 - 2.4.1 Online Sales
 - 2.4.2 Offline Sales
- 2.5 Outdoor Camera Monopod Sales by Application
 - 2.5.1 Global Outdoor Camera Monopod Sale Market Share by Application (2018-2023)
- 2.5.2 Global Outdoor Camera Monopod Revenue and Market Share by Application (2018-2023)
 - 2.5.3 Global Outdoor Camera Monopod Sale Price by Application (2018-2023)

3 GLOBAL OUTDOOR CAMERA MONOPOD BY COMPANY



- 3.1 Global Outdoor Camera Monopod Breakdown Data by Company
 - 3.1.1 Global Outdoor Camera Monopod Annual Sales by Company (2018-2023)
 - 3.1.2 Global Outdoor Camera Monopod Sales Market Share by Company (2018-2023)
- 3.2 Global Outdoor Camera Monopod Annual Revenue by Company (2018-2023)
 - 3.2.1 Global Outdoor Camera Monopod Revenue by Company (2018-2023)
- 3.2.2 Global Outdoor Camera Monopod Revenue Market Share by Company (2018-2023)
- 3.3 Global Outdoor Camera Monopod Sale Price by Company
- 3.4 Key Manufacturers Outdoor Camera Monopod Producing Area Distribution, Sales Area, Product Type
 - 3.4.1 Key Manufacturers Outdoor Camera Monopod Product Location Distribution
- 3.4.2 Players Outdoor Camera Monopod Products Offered
- 3.5 Market Concentration Rate Analysis
 - 3.5.1 Competition Landscape Analysis
 - 3.5.2 Concentration Ratio (CR3, CR5 and CR10) & (2018-2023)
- 3.6 New Products and Potential Entrants
- 3.7 Mergers & Acquisitions, Expansion

4 WORLD HISTORIC REVIEW FOR OUTDOOR CAMERA MONOPOD BY GEOGRAPHIC REGION

- 4.1 World Historic Outdoor Camera Monopod Market Size by Geographic Region (2018-2023)
- 4.1.1 Global Outdoor Camera Monopod Annual Sales by Geographic Region (2018-2023)
- 4.1.2 Global Outdoor Camera Monopod Annual Revenue by Geographic Region (2018-2023)
- 4.2 World Historic Outdoor Camera Monopod Market Size by Country/Region (2018-2023)
 - 4.2.1 Global Outdoor Camera Monopod Annual Sales by Country/Region (2018-2023)
- 4.2.2 Global Outdoor Camera Monopod Annual Revenue by Country/Region (2018-2023)
- 4.3 Americas Outdoor Camera Monopod Sales Growth
- 4.4 APAC Outdoor Camera Monopod Sales Growth
- 4.5 Europe Outdoor Camera Monopod Sales Growth
- 4.6 Middle East & Africa Outdoor Camera Monopod Sales Growth

5 AMERICAS



- 5.1 Americas Outdoor Camera Monopod Sales by Country
 - 5.1.1 Americas Outdoor Camera Monopod Sales by Country (2018-2023)
 - 5.1.2 Americas Outdoor Camera Monopod Revenue by Country (2018-2023)
- 5.2 Americas Outdoor Camera Monopod Sales by Type
- 5.3 Americas Outdoor Camera Monopod Sales by Application
- 5.4 United States
- 5.5 Canada
- 5.6 Mexico
- 5.7 Brazil

6 APAC

- 6.1 APAC Outdoor Camera Monopod Sales by Region
- 6.1.1 APAC Outdoor Camera Monopod Sales by Region (2018-2023)
- 6.1.2 APAC Outdoor Camera Monopod Revenue by Region (2018-2023)
- 6.2 APAC Outdoor Camera Monopod Sales by Type
- 6.3 APAC Outdoor Camera Monopod Sales by Application
- 6.4 China
- 6.5 Japan
- 6.6 South Korea
- 6.7 Southeast Asia
- 6.8 India
- 6.9 Australia
- 6.10 China Taiwan

7 EUROPE

- 7.1 Europe Outdoor Camera Monopod by Country
 - 7.1.1 Europe Outdoor Camera Monopod Sales by Country (2018-2023)
 - 7.1.2 Europe Outdoor Camera Monopod Revenue by Country (2018-2023)
- 7.2 Europe Outdoor Camera Monopod Sales by Type
- 7.3 Europe Outdoor Camera Monopod Sales by Application
- 7.4 Germany
- 7.5 France
- 7.6 UK
- 7.7 Italy
- 7.8 Russia



8 MIDDLE EAST & AFRICA

- 8.1 Middle East & Africa Outdoor Camera Monopod by Country
 - 8.1.1 Middle East & Africa Outdoor Camera Monopod Sales by Country (2018-2023)
- 8.1.2 Middle East & Africa Outdoor Camera Monopod Revenue by Country (2018-2023)
- 8.2 Middle East & Africa Outdoor Camera Monopod Sales by Type
- 8.3 Middle East & Africa Outdoor Camera Monopod Sales by Application
- 8.4 Egypt
- 8.5 South Africa
- 8.6 Israel
- 8.7 Turkey
- 8.8 GCC Countries

9 MARKET DRIVERS, CHALLENGES AND TRENDS

- 9.1 Market Drivers & Growth Opportunities
- 9.2 Market Challenges & Risks
- 9.3 Industry Trends

10 MANUFACTURING COST STRUCTURE ANALYSIS

- 10.1 Raw Material and Suppliers
- 10.2 Manufacturing Cost Structure Analysis of Outdoor Camera Monopod
- 10.3 Manufacturing Process Analysis of Outdoor Camera Monopod
- 10.4 Industry Chain Structure of Outdoor Camera Monopod

11 MARKETING, DISTRIBUTORS AND CUSTOMER

- 11.1 Sales Channel
 - 11.1.1 Direct Channels
 - 11.1.2 Indirect Channels
- 11.2 Outdoor Camera Monopod Distributors
- 11.3 Outdoor Camera Monopod Customer

12 WORLD FORECAST REVIEW FOR OUTDOOR CAMERA MONOPOD BY GEOGRAPHIC REGION

12.1 Global Outdoor Camera Monopod Market Size Forecast by Region



- 12.1.1 Global Outdoor Camera Monopod Forecast by Region (2024-2029)
- 12.1.2 Global Outdoor Camera Monopod Annual Revenue Forecast by Region (2024-2029)
- 12.2 Americas Forecast by Country
- 12.3 APAC Forecast by Region
- 12.4 Europe Forecast by Country
- 12.5 Middle East & Africa Forecast by Country
- 12.6 Global Outdoor Camera Monopod Forecast by Type
- 12.7 Global Outdoor Camera Monopod Forecast by Application

13 KEY PLAYERS ANALYSIS

- 13.1 Altura
 - 13.1.1 Altura Company Information
- 13.1.2 Altura Outdoor Camera Monopod Product Portfolios and Specifications
- 13.1.3 Altura Outdoor Camera Monopod Sales, Revenue, Price and Gross Margin (2018-2023)
 - 13.1.4 Altura Main Business Overview
- 13.1.5 Altura Latest Developments
- 13.2 Manfrotto
 - 13.2.1 Manfrotto Company Information
 - 13.2.2 Manfrotto Outdoor Camera Monopod Product Portfolios and Specifications
- 13.2.3 Manfrotto Outdoor Camera Monopod Sales, Revenue, Price and Gross Margin (2018-2023)
 - 13.2.4 Manfrotto Main Business Overview
 - 13.2.5 Manfrotto Latest Developments
- 13.3 3 Legged Thing
- 13.3.1 3 Legged Thing Company Information
- 13.3.2 3 Legged Thing Outdoor Camera Monopod Product Portfolios and Specifications
- 13.3.3 3 Legged Thing Outdoor Camera Monopod Sales, Revenue, Price and Gross Margin (2018-2023)
 - 13.3.4 3 Legged Thing Main Business Overview
 - 13.3.5 3 Legged Thing Latest Developments
- 13.4 Benro
 - 13.4.1 Benro Company Information
 - 13.4.2 Benro Outdoor Camera Monopod Product Portfolios and Specifications
- 13.4.3 Benro Outdoor Camera Monopod Sales, Revenue, Price and Gross Margin (2018-2023)



- 13.4.4 Benro Main Business Overview
- 13.4.5 Benro Latest Developments
- 13.5 Neewer
 - 13.5.1 Neewer Company Information
 - 13.5.2 Neewer Outdoor Camera Monopod Product Portfolios and Specifications
- 13.5.3 Neewer Outdoor Camera Monopod Sales, Revenue, Price and Gross Margin (2018-2023)
 - 13.5.4 Neewer Main Business Overview
 - 13.5.5 Neewer Latest Developments
- 13.6 Vanguard
 - 13.6.1 Vanguard Company Information
 - 13.6.2 Vanguard Outdoor Camera Monopod Product Portfolios and Specifications
- 13.6.3 Vanguard Outdoor Camera Monopod Sales, Revenue, Price and Gross Margin (2018-2023)
 - 13.6.4 Vanguard Main Business Overview
 - 13.6.5 Vanguard Latest Developments
- 13.7 SIRUI
 - 13.7.1 SIRUI Company Information
 - 13.7.2 SIRUI Outdoor Camera Monopod Product Portfolios and Specifications
- 13.7.3 SIRUI Outdoor Camera Monopod Sales, Revenue, Price and Gross Margin (2018-2023)
 - 13.7.4 SIRUI Main Business Overview
 - 13.7.5 SIRUI Latest Developments
- 13.8 Koolehaoda
 - 13.8.1 Koolehaoda Company Information
 - 13.8.2 Koolehaoda Outdoor Camera Monopod Product Portfolios and Specifications
- 13.8.3 Koolehaoda Outdoor Camera Monopod Sales, Revenue, Price and Gross Margin (2018-2023)
 - 13.8.4 Koolehaoda Main Business Overview
 - 13.8.5 Koolehaoda Latest Developments
- 13.9 Avella
 - 13.9.1 Avella Company Information
 - 13.9.2 Avella Outdoor Camera Monopod Product Portfolios and Specifications
- 13.9.3 Avella Outdoor Camera Monopod Sales, Revenue, Price and Gross Margin (2018-2023)
 - 13.9.4 Avella Main Business Overview
 - 13.9.5 Avella Latest Developments
- 13.10 Kirk Photo
- 13.10.1 Kirk Photo Company Information



- 13.10.2 Kirk Photo Outdoor Camera Monopod Product Portfolios and Specifications
- 13.10.3 Kirk Photo Outdoor Camera Monopod Sales, Revenue, Price and Gross Margin (2018-2023)
 - 13.10.4 Kirk Photo Main Business Overview
 - 13.10.5 Kirk Photo Latest Developments
- 13.11 Gitzo
 - 13.11.1 Gitzo Company Information
 - 13.11.2 Gitzo Outdoor Camera Monopod Product Portfolios and Specifications
- 13.11.3 Gitzo Outdoor Camera Monopod Sales, Revenue, Price and Gross Margin (2018-2023)
 - 13.11.4 Gitzo Main Business Overview
 - 13.11.5 Gitzo Latest Developments
- 13.12 Manbily
 - 13.12.1 Manbily Company Information
 - 13.12.2 Manbily Outdoor Camera Monopod Product Portfolios and Specifications
- 13.12.3 Manbily Outdoor Camera Monopod Sales, Revenue, Price and Gross Margin (2018-2023)
 - 13.12.4 Manbily Main Business Overview
 - 13.12.5 Manbily Latest Developments

14 RESEARCH FINDINGS AND CONCLUSION



List Of Tables

LIST OF TABLES

- Table 1. Outdoor Camera Monopod Annual Sales CAGR by Geographic Region (2018, 2022 & 2029) & (\$ millions)
- Table 2. Outdoor Camera Monopod Annual Sales CAGR by Country/Region (2018, 2022 & 2029) & (\$ millions)
- Table 3. Major Players of Carbon Fiber Material
- Table 4. Major Players of Aluminum Alloy Material
- Table 5. Global Outdoor Camera Monopod Sales by Type (2018-2023) & (K Units)
- Table 6. Global Outdoor Camera Monopod Sales Market Share by Type (2018-2023)
- Table 7. Global Outdoor Camera Monopod Revenue by Type (2018-2023) & (\$ million)
- Table 8. Global Outdoor Camera Monopod Revenue Market Share by Type (2018-2023)
- Table 9. Global Outdoor Camera Monopod Sale Price by Type (2018-2023) & (US\$/Unit)
- Table 10. Global Outdoor Camera Monopod Sales by Application (2018-2023) & (K Units)
- Table 11. Global Outdoor Camera Monopod Sales Market Share by Application (2018-2023)
- Table 12. Global Outdoor Camera Monopod Revenue by Application (2018-2023)
- Table 13. Global Outdoor Camera Monopod Revenue Market Share by Application (2018-2023)
- Table 14. Global Outdoor Camera Monopod Sale Price by Application (2018-2023) & (US\$/Unit)
- Table 15. Global Outdoor Camera Monopod Sales by Company (2018-2023) & (K Units)
- Table 16. Global Outdoor Camera Monopod Sales Market Share by Company (2018-2023)
- Table 17. Global Outdoor Camera Monopod Revenue by Company (2018-2023) (\$ Millions)
- Table 18. Global Outdoor Camera Monopod Revenue Market Share by Company (2018-2023)
- Table 19. Global Outdoor Camera Monopod Sale Price by Company (2018-2023) & (US\$/Unit)
- Table 20. Key Manufacturers Outdoor Camera Monopod Producing Area Distribution and Sales Area
- Table 21. Players Outdoor Camera Monopod Products Offered



- Table 22. Outdoor Camera Monopod Concentration Ratio (CR3, CR5 and CR10) & (2018-2023)
- Table 23. New Products and Potential Entrants
- Table 24. Mergers & Acquisitions, Expansion
- Table 25. Global Outdoor Camera Monopod Sales by Geographic Region (2018-2023) & (K Units)
- Table 26. Global Outdoor Camera Monopod Sales Market Share Geographic Region (2018-2023)
- Table 27. Global Outdoor Camera Monopod Revenue by Geographic Region (2018-2023) & (\$ millions)
- Table 28. Global Outdoor Camera Monopod Revenue Market Share by Geographic Region (2018-2023)
- Table 29. Global Outdoor Camera Monopod Sales by Country/Region (2018-2023) & (K Units)
- Table 30. Global Outdoor Camera Monopod Sales Market Share by Country/Region (2018-2023)
- Table 31. Global Outdoor Camera Monopod Revenue by Country/Region (2018-2023) & (\$ millions)
- Table 32. Global Outdoor Camera Monopod Revenue Market Share by Country/Region (2018-2023)
- Table 33. Americas Outdoor Camera Monopod Sales by Country (2018-2023) & (K Units)
- Table 34. Americas Outdoor Camera Monopod Sales Market Share by Country (2018-2023)
- Table 35. Americas Outdoor Camera Monopod Revenue by Country (2018-2023) & (\$ Millions)
- Table 36. Americas Outdoor Camera Monopod Revenue Market Share by Country (2018-2023)
- Table 37. Americas Outdoor Camera Monopod Sales by Type (2018-2023) & (K Units)
- Table 38. Americas Outdoor Camera Monopod Sales by Application (2018-2023) & (K Units)
- Table 39. APAC Outdoor Camera Monopod Sales by Region (2018-2023) & (K Units)
- Table 40. APAC Outdoor Camera Monopod Sales Market Share by Region (2018-2023)
- Table 41. APAC Outdoor Camera Monopod Revenue by Region (2018-2023) & (\$ Millions)
- Table 42. APAC Outdoor Camera Monopod Revenue Market Share by Region (2018-2023)
- Table 43. APAC Outdoor Camera Monopod Sales by Type (2018-2023) & (K Units)
- Table 44. APAC Outdoor Camera Monopod Sales by Application (2018-2023) & (K



Units)

Table 45. Europe Outdoor Camera Monopod Sales by Country (2018-2023) & (K Units)

Table 46. Europe Outdoor Camera Monopod Sales Market Share by Country (2018-2023)

Table 47. Europe Outdoor Camera Monopod Revenue by Country (2018-2023) & (\$ Millions)

Table 48. Europe Outdoor Camera Monopod Revenue Market Share by Country (2018-2023)

Table 49. Europe Outdoor Camera Monopod Sales by Type (2018-2023) & (K Units)

Table 50. Europe Outdoor Camera Monopod Sales by Application (2018-2023) & (K Units)

Table 51. Middle East & Africa Outdoor Camera Monopod Sales by Country (2018-2023) & (K Units)

Table 52. Middle East & Africa Outdoor Camera Monopod Sales Market Share by Country (2018-2023)

Table 53. Middle East & Africa Outdoor Camera Monopod Revenue by Country (2018-2023) & (\$ Millions)

Table 54. Middle East & Africa Outdoor Camera Monopod Revenue Market Share by Country (2018-2023)

Table 55. Middle East & Africa Outdoor Camera Monopod Sales by Type (2018-2023) & (K Units)

Table 56. Middle East & Africa Outdoor Camera Monopod Sales by Application (2018-2023) & (K Units)

Table 57. Key Market Drivers & Growth Opportunities of Outdoor Camera Monopod

Table 58. Key Market Challenges & Risks of Outdoor Camera Monopod

Table 59. Key Industry Trends of Outdoor Camera Monopod

Table 60. Outdoor Camera Monopod Raw Material

Table 61. Key Suppliers of Raw Materials

Table 62. Outdoor Camera Monopod Distributors List

Table 63. Outdoor Camera Monopod Customer List

Table 64. Global Outdoor Camera Monopod Sales Forecast by Region (2024-2029) & (K Units)

Table 65. Global Outdoor Camera Monopod Revenue Forecast by Region (2024-2029) & (\$ millions)

Table 66. Americas Outdoor Camera Monopod Sales Forecast by Country (2024-2029) & (K Units)

Table 67. Americas Outdoor Camera Monopod Revenue Forecast by Country (2024-2029) & (\$ millions)

Table 68. APAC Outdoor Camera Monopod Sales Forecast by Region (2024-2029) &



(K Units)

Table 69. APAC Outdoor Camera Monopod Revenue Forecast by Region (2024-2029) & (\$ millions)

Table 70. Europe Outdoor Camera Monopod Sales Forecast by Country (2024-2029) & (K Units)

Table 71. Europe Outdoor Camera Monopod Revenue Forecast by Country (2024-2029) & (\$ millions)

Table 72. Middle East & Africa Outdoor Camera Monopod Sales Forecast by Country (2024-2029) & (K Units)

Table 73. Middle East & Africa Outdoor Camera Monopod Revenue Forecast by Country (2024-2029) & (\$ millions)

Table 74. Global Outdoor Camera Monopod Sales Forecast by Type (2024-2029) & (K Units)

Table 75. Global Outdoor Camera Monopod Revenue Forecast by Type (2024-2029) & (\$ Millions)

Table 76. Global Outdoor Camera Monopod Sales Forecast by Application (2024-2029) & (K Units)

Table 77. Global Outdoor Camera Monopod Revenue Forecast by Application (2024-2029) & (\$ Millions)

Table 78. Altura Basic Information, Outdoor Camera Monopod Manufacturing Base, Sales Area and Its Competitors

Table 79. Altura Outdoor Camera Monopod Product Portfolios and Specifications

Table 80. Altura Outdoor Camera Monopod Sales (K Units), Revenue (\$ Million), Price (US\$/Unit) and Gross Margin (2018-2023)

Table 81. Altura Main Business

Table 82. Altura Latest Developments

Table 83. Manfrotto Basic Information, Outdoor Camera Monopod Manufacturing Base, Sales Area and Its Competitors

Table 84. Manfrotto Outdoor Camera Monopod Product Portfolios and Specifications

Table 85. Manfrotto Outdoor Camera Monopod Sales (K Units), Revenue (\$ Million),

Price (US\$/Unit) and Gross Margin (2018-2023)

Table 86. Manfrotto Main Business

Table 87. Manfrotto Latest Developments

Table 88. 3 Legged Thing Basic Information, Outdoor Camera Monopod Manufacturing Base, Sales Area and Its Competitors

Table 89. 3 Legged Thing Outdoor Camera Monopod Product Portfolios and Specifications

Table 90. 3 Legged Thing Outdoor Camera Monopod Sales (K Units), Revenue (\$ Million), Price (US\$/Unit) and Gross Margin (2018-2023)



Table 91. 3 Legged Thing Main Business

Table 92. 3 Legged Thing Latest Developments

Table 93. Benro Basic Information, Outdoor Camera Monopod Manufacturing Base,

Sales Area and Its Competitors

Table 94. Benro Outdoor Camera Monopod Product Portfolios and Specifications

Table 95. Benro Outdoor Camera Monopod Sales (K Units), Revenue (\$ Million), Price

(US\$/Unit) and Gross Margin (2018-2023)

Table 96. Benro Main Business

Table 97. Benro Latest Developments

Table 98. Neewer Basic Information, Outdoor Camera Monopod Manufacturing Base,

Sales Area and Its Competitors

Table 99. Neewer Outdoor Camera Monopod Product Portfolios and Specifications

Table 100. Neewer Outdoor Camera Monopod Sales (K Units), Revenue (\$ Million),

Price (US\$/Unit) and Gross Margin (2018-2023)

Table 101. Neewer Main Business

Table 102. Neewer Latest Developments

Table 103. Vanguard Basic Information, Outdoor Camera Monopod Manufacturing

Base, Sales Area and Its Competitors

Table 104. Vanguard Outdoor Camera Monopod Product Portfolios and Specifications

Table 105. Vanguard Outdoor Camera Monopod Sales (K Units), Revenue (\$ Million),

Price (US\$/Unit) and Gross Margin (2018-2023)

Table 106. Vanguard Main Business

Table 107. Vanguard Latest Developments

Table 108. SIRUI Basic Information, Outdoor Camera Monopod Manufacturing Base,

Sales Area and Its Competitors

Table 109. SIRUI Outdoor Camera Monopod Product Portfolios and Specifications

Table 110. SIRUI Outdoor Camera Monopod Sales (K Units), Revenue (\$ Million), Price

(US\$/Unit) and Gross Margin (2018-2023)

Table 111. SIRUI Main Business

Table 112. SIRUI Latest Developments

Table 113. Koolehaoda Basic Information, Outdoor Camera Monopod Manufacturing

Base, Sales Area and Its Competitors

Table 114. Koolehaoda Outdoor Camera Monopod Product Portfolios and

Specifications

Table 115. Koolehaoda Outdoor Camera Monopod Sales (K Units), Revenue (\$ Million),

Price (US\$/Unit) and Gross Margin (2018-2023)

Table 116. Koolehaoda Main Business

Table 117. Koolehaoda Latest Developments

Table 118. Avella Basic Information, Outdoor Camera Monopod Manufacturing Base,



Sales Area and Its Competitors

Table 119. Avella Outdoor Camera Monopod Product Portfolios and Specifications

Table 120. Avella Outdoor Camera Monopod Sales (K Units), Revenue (\$ Million), Price

(US\$/Unit) and Gross Margin (2018-2023)

Table 121. Avella Main Business

Table 122. Avella Latest Developments

Table 123. Kirk Photo Basic Information, Outdoor Camera Monopod Manufacturing

Base, Sales Area and Its Competitors

Table 124. Kirk Photo Outdoor Camera Monopod Product Portfolios and Specifications

Table 125. Kirk Photo Outdoor Camera Monopod Sales (K Units), Revenue (\$ Million),

Price (US\$/Unit) and Gross Margin (2018-2023)

Table 126. Kirk Photo Main Business

Table 127. Kirk Photo Latest Developments

Table 128. Gitzo Basic Information, Outdoor Camera Monopod Manufacturing Base,

Sales Area and Its Competitors

Table 129. Gitzo Outdoor Camera Monopod Product Portfolios and Specifications

Table 130. Gitzo Outdoor Camera Monopod Sales (K Units), Revenue (\$ Million), Price

(US\$/Unit) and Gross Margin (2018-2023)

Table 131. Gitzo Main Business

Table 132. Gitzo Latest Developments

Table 133. Manbily Basic Information, Outdoor Camera Monopod Manufacturing Base,

Sales Area and Its Competitors

Table 134. Manbily Outdoor Camera Monopod Product Portfolios and Specifications

Table 135. Manbily Outdoor Camera Monopod Sales (K Units), Revenue (\$ Million),

Price (US\$/Unit) and Gross Margin (2018-2023)

Table 136. Manbily Main Business

Table 137. Manbily Latest Developments



List Of Figures

LIST OF FIGURES

- Figure 1. Picture of Outdoor Camera Monopod
- Figure 2. Outdoor Camera Monopod Report Years Considered
- Figure 3. Research Objectives
- Figure 4. Research Methodology
- Figure 5. Research Process and Data Source
- Figure 6. Global Outdoor Camera Monopod Sales Growth Rate 2018-2029 (K Units)
- Figure 7. Global Outdoor Camera Monopod Revenue Growth Rate 2018-2029 (\$ Millions)
- Figure 8. Outdoor Camera Monopod Sales by Region (2018, 2022 & 2029) & (\$ Millions)
- Figure 9. Product Picture of Carbon Fiber Material
- Figure 10. Product Picture of Aluminum Alloy Material
- Figure 11. Global Outdoor Camera Monopod Sales Market Share by Type in 2022
- Figure 12. Global Outdoor Camera Monopod Revenue Market Share by Type (2018-2023)
- Figure 13. Outdoor Camera Monopod Consumed in Online Sales
- Figure 14. Global Outdoor Camera Monopod Market: Online Sales (2018-2023) & (K Units)
- Figure 15. Outdoor Camera Monopod Consumed in Offline Sales
- Figure 16. Global Outdoor Camera Monopod Market: Offline Sales (2018-2023) & (K Units)
- Figure 17. Global Outdoor Camera Monopod Sales Market Share by Application (2022)
- Figure 18. Global Outdoor Camera Monopod Revenue Market Share by Application in 2022
- Figure 19. Outdoor Camera Monopod Sales Market by Company in 2022 (K Units)
- Figure 20. Global Outdoor Camera Monopod Sales Market Share by Company in 2022
- Figure 21. Outdoor Camera Monopod Revenue Market by Company in 2022 (\$ Million)
- Figure 22. Global Outdoor Camera Monopod Revenue Market Share by Company in 2022
- Figure 23. Global Outdoor Camera Monopod Sales Market Share by Geographic Region (2018-2023)
- Figure 24. Global Outdoor Camera Monopod Revenue Market Share by Geographic Region in 2022
- Figure 25. Americas Outdoor Camera Monopod Sales 2018-2023 (K Units)
- Figure 26. Americas Outdoor Camera Monopod Revenue 2018-2023 (\$ Millions)



- Figure 27. APAC Outdoor Camera Monopod Sales 2018-2023 (K Units)
- Figure 28. APAC Outdoor Camera Monopod Revenue 2018-2023 (\$ Millions)
- Figure 29. Europe Outdoor Camera Monopod Sales 2018-2023 (K Units)
- Figure 30. Europe Outdoor Camera Monopod Revenue 2018-2023 (\$ Millions)
- Figure 31. Middle East & Africa Outdoor Camera Monopod Sales 2018-2023 (K Units)
- Figure 32. Middle East & Africa Outdoor Camera Monopod Revenue 2018-2023 (\$ Millions)
- Figure 33. Americas Outdoor Camera Monopod Sales Market Share by Country in 2022
- Figure 34. Americas Outdoor Camera Monopod Revenue Market Share by Country in 2022
- Figure 35. Americas Outdoor Camera Monopod Sales Market Share by Type (2018-2023)
- Figure 36. Americas Outdoor Camera Monopod Sales Market Share by Application (2018-2023)
- Figure 37. United States Outdoor Camera Monopod Revenue Growth 2018-2023 (\$ Millions)
- Figure 38. Canada Outdoor Camera Monopod Revenue Growth 2018-2023 (\$ Millions)
- Figure 39. Mexico Outdoor Camera Monopod Revenue Growth 2018-2023 (\$ Millions)
- Figure 40. Brazil Outdoor Camera Monopod Revenue Growth 2018-2023 (\$ Millions)
- Figure 41. APAC Outdoor Camera Monopod Sales Market Share by Region in 2022
- Figure 42. APAC Outdoor Camera Monopod Revenue Market Share by Regions in 2022
- Figure 43. APAC Outdoor Camera Monopod Sales Market Share by Type (2018-2023)
- Figure 44. APAC Outdoor Camera Monopod Sales Market Share by Application (2018-2023)
- Figure 45. China Outdoor Camera Monopod Revenue Growth 2018-2023 (\$ Millions)
- Figure 46. Japan Outdoor Camera Monopod Revenue Growth 2018-2023 (\$ Millions)
- Figure 47. South Korea Outdoor Camera Monopod Revenue Growth 2018-2023 (\$ Millions)
- Figure 48. Southeast Asia Outdoor Camera Monopod Revenue Growth 2018-2023 (\$ Millions)
- Figure 49. India Outdoor Camera Monopod Revenue Growth 2018-2023 (\$ Millions)
- Figure 50. Australia Outdoor Camera Monopod Revenue Growth 2018-2023 (\$ Millions)
- Figure 51. China Taiwan Outdoor Camera Monopod Revenue Growth 2018-2023 (\$ Millions)
- Figure 52. Europe Outdoor Camera Monopod Sales Market Share by Country in 2022
- Figure 53. Europe Outdoor Camera Monopod Revenue Market Share by Country in 2022
- Figure 54. Europe Outdoor Camera Monopod Sales Market Share by Type (2018-2023)



- Figure 55. Europe Outdoor Camera Monopod Sales Market Share by Application (2018-2023)
- Figure 56. Germany Outdoor Camera Monopod Revenue Growth 2018-2023 (\$ Millions)
- Figure 57. France Outdoor Camera Monopod Revenue Growth 2018-2023 (\$ Millions)
- Figure 58. UK Outdoor Camera Monopod Revenue Growth 2018-2023 (\$ Millions)
- Figure 59. Italy Outdoor Camera Monopod Revenue Growth 2018-2023 (\$ Millions)
- Figure 60. Russia Outdoor Camera Monopod Revenue Growth 2018-2023 (\$ Millions)
- Figure 61. Middle East & Africa Outdoor Camera Monopod Sales Market Share by Country in 2022
- Figure 62. Middle East & Africa Outdoor Camera Monopod Revenue Market Share by Country in 2022
- Figure 63. Middle East & Africa Outdoor Camera Monopod Sales Market Share by Type (2018-2023)
- Figure 64. Middle East & Africa Outdoor Camera Monopod Sales Market Share by Application (2018-2023)
- Figure 65. Egypt Outdoor Camera Monopod Revenue Growth 2018-2023 (\$ Millions)
- Figure 66. South Africa Outdoor Camera Monopod Revenue Growth 2018-2023 (\$ Millions)
- Figure 67. Israel Outdoor Camera Monopod Revenue Growth 2018-2023 (\$ Millions)
- Figure 68. Turkey Outdoor Camera Monopod Revenue Growth 2018-2023 (\$ Millions)
- Figure 69. GCC Country Outdoor Camera Monopod Revenue Growth 2018-2023 (\$ Millions)
- Figure 70. Manufacturing Cost Structure Analysis of Outdoor Camera Monopod in 2022
- Figure 71. Manufacturing Process Analysis of Outdoor Camera Monopod
- Figure 72. Industry Chain Structure of Outdoor Camera Monopod
- Figure 73. Channels of Distribution
- Figure 74. Global Outdoor Camera Monopod Sales Market Forecast by Region (2024-2029)
- Figure 75. Global Outdoor Camera Monopod Revenue Market Share Forecast by Region (2024-2029)
- Figure 76. Global Outdoor Camera Monopod Sales Market Share Forecast by Type (2024-2029)
- Figure 77. Global Outdoor Camera Monopod Revenue Market Share Forecast by Type (2024-2029)
- Figure 78. Global Outdoor Camera Monopod Sales Market Share Forecast by Application (2024-2029)
- Figure 79. Global Outdoor Camera Monopod Revenue Market Share Forecast by Application (2024-2029)



I would like to order

Product name: Global Outdoor Camera Monopod Market Growth 2023-2029

Product link: https://marketpublishers.com/r/G83952E1BA40EN.html

Price: US\$ 3,660.00 (Single User License / Electronic Delivery)

If you want to order Corporate License or Hard Copy, please, contact our Customer

Service:

info@marketpublishers.com

Payment

To pay by Credit Card (Visa, MasterCard, American Express, PayPal), please, click button on product page https://marketpublishers.com/r/G83952E1BA40EN.html

To pay by Wire Transfer, please, fill in your contact details in the form below:

First name:	
Last name:	
Email:	
Company:	
Address:	
City:	
Zip code:	
Country:	
Tel:	
Fax:	
Your message:	
	**All fields are required
	Custumer signature

Please, note that by ordering from marketpublishers.com you are agreeing to our Terms & Conditions at https://marketpublishers.com/docs/terms.html

To place an order via fax simply print this form, fill in the information below and fax the completed form to +44 20 7900 3970