

# Global Organic Disinfectant Spray Market Growth 2023-2029

https://marketpublishers.com/r/G3017CD5DBB3EN.html

Date: July 2023

Pages: 109

Price: US\$ 3,660.00 (Single User License)

ID: G3017CD5DBB3EN

#### **Abstracts**

The report requires updating with new data and is sent in 48 hours after order is placed.

According to our (LP Info Research) latest study, the global Organic Disinfectant Spray market size was valued at US\$ 1680 million in 2022. With growing demand in downstream market and recovery from influence of COVID-19 and the Russia-Ukraine War, the Organic Disinfectant Spray is forecast to a readjusted size of US\$ 2744.2 million by 2029 with a CAGR of 7.3% during review period.

The research report highlights the growth potential of the global Organic Disinfectant Spray market. With recovery from influence of COVID-19 and the Russia-Ukraine War, Organic Disinfectant Spray are expected to show stable growth in the future market. However, product differentiation, reducing costs, and supply chain optimization remain crucial for the widespread adoption of Organic Disinfectant Spray. Market players need to invest in research and development, forge strategic partnerships, and align their offerings with evolving consumer preferences to capitalize on the immense opportunities presented by the Organic Disinfectant Spray market.

#### Key Features:

The report on Organic Disinfectant Spray market reflects various aspects and provide valuable insights into the industry.

Market Size and Growth: The research report provide an overview of the current size and growth of the Organic Disinfectant Spray market. It may include historical data, market segmentation by Type (e.g., Natural, Plant-Based), and regional breakdowns.



Market Drivers and Challenges: The report can identify and analyse the factors driving the growth of the Organic Disinfectant Spray market, such as government regulations, environmental concerns, technological advancements, and changing consumer preferences. It can also highlight the challenges faced by the industry, including infrastructure limitations, range anxiety, and high upfront costs.

Competitive Landscape: The research report provides analysis of the competitive landscape within the Organic Disinfectant Spray market. It includes profiles of key players, their market share, strategies, and product offerings. The report can also highlight emerging players and their potential impact on the market.

Technological Developments: The research report can delve into the latest technological developments in the Organic Disinfectant Spray industry. This include advancements in Organic Disinfectant Spray technology, Organic Disinfectant Spray new entrants, Organic Disinfectant Spray new investment, and other innovations that are shaping the future of Organic Disinfectant Spray.

Downstream Procumbent Preference: The report can shed light on customer procumbent behaviour and adoption trends in the Organic Disinfectant Spray market. It includes factors influencing customer 'purchasing decisions, preferences for Organic Disinfectant Spray product.

Government Policies and Incentives: The research report analyse the impact of government policies and incentives on the Organic Disinfectant Spray market. This may include an assessment of regulatory frameworks, subsidies, tax incentives, and other measures aimed at promoting Organic Disinfectant Spray market. The report also evaluates the effectiveness of these policies in driving market growth.

Environmental Impact and Sustainability: The research report assess the environmental impact and sustainability aspects of the Organic Disinfectant Spray market.

Market Forecasts and Future Outlook: Based on the analysis conducted, the research report provide market forecasts and outlook for the Organic Disinfectant Spray industry. This includes projections of market size, growth rates, regional trends, and predictions on technological advancements and policy developments.

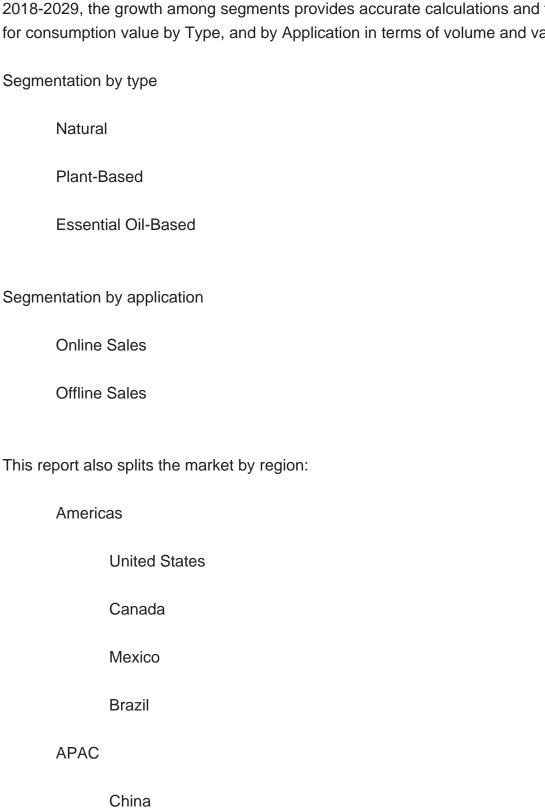
Recommendations and Opportunities: The report conclude with recommendations for industry stakeholders, policymakers, and investors. It highlights potential opportunities for market players to capitalize on emerging trends, overcome challenges, and



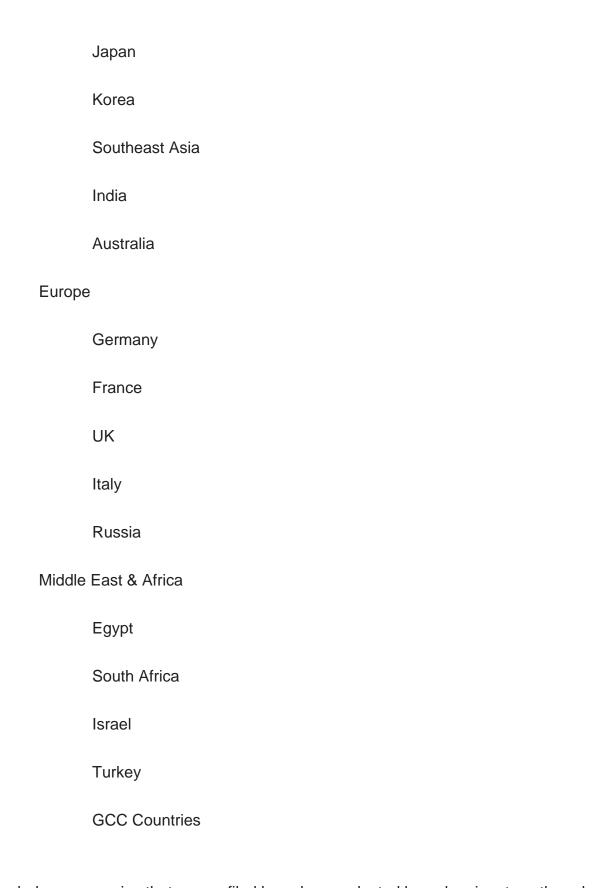
contribute to the growth and development of the Organic Disinfectant Spray market.

Market Segmentation:

Organic Disinfectant Spray market is split by Type and by Application. For the period 2018-2029, the growth among segments provides accurate calculations and forecasts for consumption value by Type, and by Application in terms of volume and value.

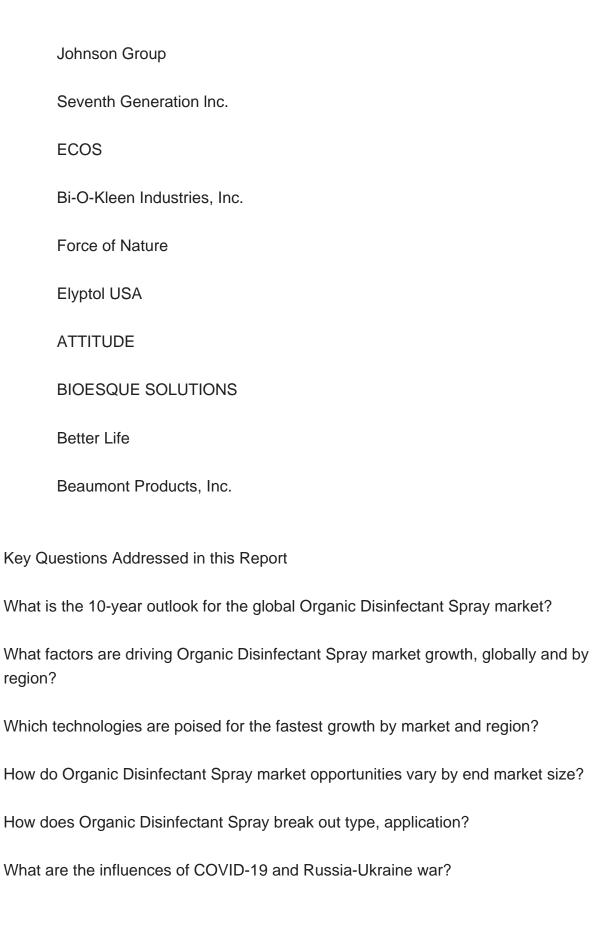






The below companies that are profiled have been selected based on inputs gathered from primary experts and analyzing the company's coverage, product portfolio, its market penetration.







#### **Contents**

#### 1 SCOPE OF THE REPORT

- 1.1 Market Introduction
- 1.2 Years Considered
- 1.3 Research Objectives
- 1.4 Market Research Methodology
- 1.5 Research Process and Data Source
- 1.6 Economic Indicators
- 1.7 Currency Considered
- 1.8 Market Estimation Caveats

#### 2 EXECUTIVE SUMMARY

- 2.1 World Market Overview
  - 2.1.1 Global Organic Disinfectant Spray Annual Sales 2018-2029
- 2.1.2 World Current & Future Analysis for Organic Disinfectant Spray by Geographic Region, 2018, 2022 & 2029
- 2.1.3 World Current & Future Analysis for Organic Disinfectant Spray by Country/Region, 2018, 2022 & 2029
- 2.2 Organic Disinfectant Spray Segment by Type
  - 2.2.1 Natural
  - 2.2.2 Plant-Based
  - 2.2.3 Essential Oil-Based
- 2.3 Organic Disinfectant Spray Sales by Type
  - 2.3.1 Global Organic Disinfectant Spray Sales Market Share by Type (2018-2023)
- 2.3.2 Global Organic Disinfectant Spray Revenue and Market Share by Type (2018-2023)
- 2.3.3 Global Organic Disinfectant Spray Sale Price by Type (2018-2023)
- 2.4 Organic Disinfectant Spray Segment by Application
  - 2.4.1 Online Sales
  - 2.4.2 Offline Sales
- 2.5 Organic Disinfectant Spray Sales by Application
  - 2.5.1 Global Organic Disinfectant Spray Sale Market Share by Application (2018-2023)
- 2.5.2 Global Organic Disinfectant Spray Revenue and Market Share by Application (2018-2023)
  - 2.5.3 Global Organic Disinfectant Spray Sale Price by Application (2018-2023)



#### **3 GLOBAL ORGANIC DISINFECTANT SPRAY BY COMPANY**

- 3.1 Global Organic Disinfectant Spray Breakdown Data by Company
  - 3.1.1 Global Organic Disinfectant Spray Annual Sales by Company (2018-2023)
- 3.1.2 Global Organic Disinfectant Spray Sales Market Share by Company (2018-2023)
- 3.2 Global Organic Disinfectant Spray Annual Revenue by Company (2018-2023)
  - 3.2.1 Global Organic Disinfectant Spray Revenue by Company (2018-2023)
- 3.2.2 Global Organic Disinfectant Spray Revenue Market Share by Company (2018-2023)
- 3.3 Global Organic Disinfectant Spray Sale Price by Company
- 3.4 Key Manufacturers Organic Disinfectant Spray Producing Area Distribution, Sales Area, Product Type
  - 3.4.1 Key Manufacturers Organic Disinfectant Spray Product Location Distribution
  - 3.4.2 Players Organic Disinfectant Spray Products Offered
- 3.5 Market Concentration Rate Analysis
  - 3.5.1 Competition Landscape Analysis
  - 3.5.2 Concentration Ratio (CR3, CR5 and CR10) & (2018-2023)
- 3.6 New Products and Potential Entrants
- 3.7 Mergers & Acquisitions, Expansion

## 4 WORLD HISTORIC REVIEW FOR ORGANIC DISINFECTANT SPRAY BY GEOGRAPHIC REGION

- 4.1 World Historic Organic Disinfectant Spray Market Size by Geographic Region (2018-2023)
- 4.1.1 Global Organic Disinfectant Spray Annual Sales by Geographic Region (2018-2023)
- 4.1.2 Global Organic Disinfectant Spray Annual Revenue by Geographic Region (2018-2023)
- 4.2 World Historic Organic Disinfectant Spray Market Size by Country/Region (2018-2023)
  - 4.2.1 Global Organic Disinfectant Spray Annual Sales by Country/Region (2018-2023)
- 4.2.2 Global Organic Disinfectant Spray Annual Revenue by Country/Region (2018-2023)
- 4.3 Americas Organic Disinfectant Spray Sales Growth
- 4.4 APAC Organic Disinfectant Spray Sales Growth
- 4.5 Europe Organic Disinfectant Spray Sales Growth
- 4.6 Middle East & Africa Organic Disinfectant Spray Sales Growth



#### **5 AMERICAS**

- 5.1 Americas Organic Disinfectant Spray Sales by Country
  - 5.1.1 Americas Organic Disinfectant Spray Sales by Country (2018-2023)
  - 5.1.2 Americas Organic Disinfectant Spray Revenue by Country (2018-2023)
- 5.2 Americas Organic Disinfectant Spray Sales by Type
- 5.3 Americas Organic Disinfectant Spray Sales by Application
- 5.4 United States
- 5.5 Canada
- 5.6 Mexico
- 5.7 Brazil

#### 6 APAC

- 6.1 APAC Organic Disinfectant Spray Sales by Region
  - 6.1.1 APAC Organic Disinfectant Spray Sales by Region (2018-2023)
  - 6.1.2 APAC Organic Disinfectant Spray Revenue by Region (2018-2023)
- 6.2 APAC Organic Disinfectant Spray Sales by Type
- 6.3 APAC Organic Disinfectant Spray Sales by Application
- 6.4 China
- 6.5 Japan
- 6.6 South Korea
- 6.7 Southeast Asia
- 6.8 India
- 6.9 Australia
- 6.10 China Taiwan

#### **7 EUROPE**

- 7.1 Europe Organic Disinfectant Spray by Country
- 7.1.1 Europe Organic Disinfectant Spray Sales by Country (2018-2023)
- 7.1.2 Europe Organic Disinfectant Spray Revenue by Country (2018-2023)
- 7.2 Europe Organic Disinfectant Spray Sales by Type
- 7.3 Europe Organic Disinfectant Spray Sales by Application
- 7.4 Germany
- 7.5 France
- 7.6 UK
- 7.7 Italy
- 7.8 Russia



#### **8 MIDDLE EAST & AFRICA**

- 8.1 Middle East & Africa Organic Disinfectant Spray by Country
  - 8.1.1 Middle East & Africa Organic Disinfectant Spray Sales by Country (2018-2023)
- 8.1.2 Middle East & Africa Organic Disinfectant Spray Revenue by Country (2018-2023)
- 8.2 Middle East & Africa Organic Disinfectant Spray Sales by Type
- 8.3 Middle East & Africa Organic Disinfectant Spray Sales by Application
- 8.4 Egypt
- 8.5 South Africa
- 8.6 Israel
- 8.7 Turkey
- 8.8 GCC Countries

#### 9 MARKET DRIVERS, CHALLENGES AND TRENDS

- 9.1 Market Drivers & Growth Opportunities
- 9.2 Market Challenges & Risks
- 9.3 Industry Trends

#### 10 MANUFACTURING COST STRUCTURE ANALYSIS

- 10.1 Raw Material and Suppliers
- 10.2 Manufacturing Cost Structure Analysis of Organic Disinfectant Spray
- 10.3 Manufacturing Process Analysis of Organic Disinfectant Spray
- 10.4 Industry Chain Structure of Organic Disinfectant Spray

#### 11 MARKETING, DISTRIBUTORS AND CUSTOMER

- 11.1 Sales Channel
  - 11.1.1 Direct Channels
  - 11.1.2 Indirect Channels
- 11.2 Organic Disinfectant Spray Distributors
- 11.3 Organic Disinfectant Spray Customer

# 12 WORLD FORECAST REVIEW FOR ORGANIC DISINFECTANT SPRAY BY GEOGRAPHIC REGION



- 12.1 Global Organic Disinfectant Spray Market Size Forecast by Region
  - 12.1.1 Global Organic Disinfectant Spray Forecast by Region (2024-2029)
- 12.1.2 Global Organic Disinfectant Spray Annual Revenue Forecast by Region (2024-2029)
- 12.2 Americas Forecast by Country
- 12.3 APAC Forecast by Region
- 12.4 Europe Forecast by Country
- 12.5 Middle East & Africa Forecast by Country
- 12.6 Global Organic Disinfectant Spray Forecast by Type
- 12.7 Global Organic Disinfectant Spray Forecast by Application

#### 13 KEY PLAYERS ANALYSIS

- 13.1 Johnson Group
  - 13.1.1 Johnson Group Company Information
- 13.1.2 Johnson Group Organic Disinfectant Spray Product Portfolios and Specifications
- 13.1.3 Johnson Group Organic Disinfectant Spray Sales, Revenue, Price and Gross Margin (2018-2023)
  - 13.1.4 Johnson Group Main Business Overview
  - 13.1.5 Johnson Group Latest Developments
- 13.2 Seventh Generation Inc.
  - 13.2.1 Seventh Generation Inc. Company Information
- 13.2.2 Seventh Generation Inc. Organic Disinfectant Spray Product Portfolios and Specifications
- 13.2.3 Seventh Generation Inc. Organic Disinfectant Spray Sales, Revenue, Price and Gross Margin (2018-2023)
- 13.2.4 Seventh Generation Inc. Main Business Overview
- 13.2.5 Seventh Generation Inc. Latest Developments
- 13.3 ECOS
  - 13.3.1 ECOS Company Information
  - 13.3.2 ECOS Organic Disinfectant Spray Product Portfolios and Specifications
- 13.3.3 ECOS Organic Disinfectant Spray Sales, Revenue, Price and Gross Margin (2018-2023)
  - 13.3.4 ECOS Main Business Overview
  - 13.3.5 ECOS Latest Developments
- 13.4 Bi-O-Kleen Industries, Inc.
  - 13.4.1 Bi-O-Kleen Industries, Inc. Company Information
- 13.4.2 Bi-O-Kleen Industries, Inc. Organic Disinfectant Spray Product Portfolios and



#### Specifications

- 13.4.3 Bi-O-Kleen Industries, Inc. Organic Disinfectant Spray Sales, Revenue, Price and Gross Margin (2018-2023)
  - 13.4.4 Bi-O-Kleen Industries, Inc. Main Business Overview
  - 13.4.5 Bi-O-Kleen Industries, Inc. Latest Developments
- 13.5 Force of Nature
  - 13.5.1 Force of Nature Company Information
- 13.5.2 Force of Nature Organic Disinfectant Spray Product Portfolios and Specifications
- 13.5.3 Force of Nature Organic Disinfectant Spray Sales, Revenue, Price and Gross Margin (2018-2023)
  - 13.5.4 Force of Nature Main Business Overview
  - 13.5.5 Force of Nature Latest Developments
- 13.6 Elyptol USA
  - 13.6.1 Elyptol USA Company Information
  - 13.6.2 Elyptol USA Organic Disinfectant Spray Product Portfolios and Specifications
- 13.6.3 Elyptol USA Organic Disinfectant Spray Sales, Revenue, Price and Gross Margin (2018-2023)
  - 13.6.4 Elyptol USA Main Business Overview
  - 13.6.5 Elyptol USA Latest Developments
- 13.7 ATTITUDE
  - 13.7.1 ATTITUDE Company Information
  - 13.7.2 ATTITUDE Organic Disinfectant Spray Product Portfolios and Specifications
- 13.7.3 ATTITUDE Organic Disinfectant Spray Sales, Revenue, Price and Gross Margin (2018-2023)
  - 13.7.4 ATTITUDE Main Business Overview
  - 13.7.5 ATTITUDE Latest Developments
- 13.8 BIOESQUE SOLUTIONS
  - 13.8.1 BIOESQUE SOLUTIONS Company Information
- 13.8.2 BIOESQUE SOLUTIONS Organic Disinfectant Spray Product Portfolios and Specifications
- 13.8.3 BIOESQUE SOLUTIONS Organic Disinfectant Spray Sales, Revenue, Price and Gross Margin (2018-2023)
  - 13.8.4 BIOESQUE SOLUTIONS Main Business Overview
  - 13.8.5 BIOESQUE SOLUTIONS Latest Developments
- 13.9 Better Life
  - 13.9.1 Better Life Company Information
  - 13.9.2 Better Life Organic Disinfectant Spray Product Portfolios and Specifications
- 13.9.3 Better Life Organic Disinfectant Spray Sales, Revenue, Price and Gross Margin



#### (2018-2023)

- 13.9.4 Better Life Main Business Overview
- 13.9.5 Better Life Latest Developments
- 13.10 Beaumont Products, Inc.
  - 13.10.1 Beaumont Products, Inc. Company Information
- 13.10.2 Beaumont Products, Inc. Organic Disinfectant Spray Product Portfolios and Specifications
- 13.10.3 Beaumont Products, Inc. Organic Disinfectant Spray Sales, Revenue, Price and Gross Margin (2018-2023)
  - 13.10.4 Beaumont Products, Inc. Main Business Overview
  - 13.10.5 Beaumont Products, Inc. Latest Developments

#### 14 RESEARCH FINDINGS AND CONCLUSION



#### **List Of Tables**

#### LIST OF TABLES

- Table 1. Organic Disinfectant Spray Annual Sales CAGR by Geographic Region (2018, 2022 & 2029) & (\$ millions)
- Table 2. Organic Disinfectant Spray Annual Sales CAGR by Country/Region (2018, 2022 & 2029) & (\$ millions)
- Table 3. Major Players of Natural
- Table 4. Major Players of Plant-Based
- Table 5. Major Players of Essential Oil-Based
- Table 6. Global Organic Disinfectant Spray Sales by Type (2018-2023) & (K Units)
- Table 7. Global Organic Disinfectant Spray Sales Market Share by Type (2018-2023)
- Table 8. Global Organic Disinfectant Spray Revenue by Type (2018-2023) & (\$ million)
- Table 9. Global Organic Disinfectant Spray Revenue Market Share by Type (2018-2023)
- Table 10. Global Organic Disinfectant Spray Sale Price by Type (2018-2023) & (US\$/Unit)
- Table 11. Global Organic Disinfectant Spray Sales by Application (2018-2023) & (K Units)
- Table 12. Global Organic Disinfectant Spray Sales Market Share by Application (2018-2023)
- Table 13. Global Organic Disinfectant Spray Revenue by Application (2018-2023)
- Table 14. Global Organic Disinfectant Spray Revenue Market Share by Application (2018-2023)
- Table 15. Global Organic Disinfectant Spray Sale Price by Application (2018-2023) & (US\$/Unit)
- Table 16. Global Organic Disinfectant Spray Sales by Company (2018-2023) & (K Units)
- Table 17. Global Organic Disinfectant Spray Sales Market Share by Company (2018-2023)
- Table 18. Global Organic Disinfectant Spray Revenue by Company (2018-2023) (\$ Millions)
- Table 19. Global Organic Disinfectant Spray Revenue Market Share by Company (2018-2023)
- Table 20. Global Organic Disinfectant Spray Sale Price by Company (2018-2023) & (US\$/Unit)
- Table 21. Key Manufacturers Organic Disinfectant Spray Producing Area Distribution and Sales Area



- Table 22. Players Organic Disinfectant Spray Products Offered
- Table 23. Organic Disinfectant Spray Concentration Ratio (CR3, CR5 and CR10) & (2018-2023)
- Table 24. New Products and Potential Entrants
- Table 25. Mergers & Acquisitions, Expansion
- Table 26. Global Organic Disinfectant Spray Sales by Geographic Region (2018-2023) & (K Units)
- Table 27. Global Organic Disinfectant Spray Sales Market Share Geographic Region (2018-2023)
- Table 28. Global Organic Disinfectant Spray Revenue by Geographic Region (2018-2023) & (\$ millions)
- Table 29. Global Organic Disinfectant Spray Revenue Market Share by Geographic Region (2018-2023)
- Table 30. Global Organic Disinfectant Spray Sales by Country/Region (2018-2023) & (K Units)
- Table 31. Global Organic Disinfectant Spray Sales Market Share by Country/Region (2018-2023)
- Table 32. Global Organic Disinfectant Spray Revenue by Country/Region (2018-2023) & (\$ millions)
- Table 33. Global Organic Disinfectant Spray Revenue Market Share by Country/Region (2018-2023)
- Table 34. Americas Organic Disinfectant Spray Sales by Country (2018-2023) & (K Units)
- Table 35. Americas Organic Disinfectant Spray Sales Market Share by Country (2018-2023)
- Table 36. Americas Organic Disinfectant Spray Revenue by Country (2018-2023) & (\$ Millions)
- Table 37. Americas Organic Disinfectant Spray Revenue Market Share by Country (2018-2023)
- Table 38. Americas Organic Disinfectant Spray Sales by Type (2018-2023) & (K Units)
- Table 39. Americas Organic Disinfectant Spray Sales by Application (2018-2023) & (K Units)
- Table 40. APAC Organic Disinfectant Spray Sales by Region (2018-2023) & (K Units)
- Table 41. APAC Organic Disinfectant Spray Sales Market Share by Region (2018-2023)
- Table 42. APAC Organic Disinfectant Spray Revenue by Region (2018-2023) & (\$ Millions)
- Table 43. APAC Organic Disinfectant Spray Revenue Market Share by Region (2018-2023)
- Table 44. APAC Organic Disinfectant Spray Sales by Type (2018-2023) & (K Units)



- Table 45. APAC Organic Disinfectant Spray Sales by Application (2018-2023) & (K Units)
- Table 46. Europe Organic Disinfectant Spray Sales by Country (2018-2023) & (K Units)
- Table 47. Europe Organic Disinfectant Spray Sales Market Share by Country (2018-2023)
- Table 48. Europe Organic Disinfectant Spray Revenue by Country (2018-2023) & (\$ Millions)
- Table 49. Europe Organic Disinfectant Spray Revenue Market Share by Country (2018-2023)
- Table 50. Europe Organic Disinfectant Spray Sales by Type (2018-2023) & (K Units)
- Table 51. Europe Organic Disinfectant Spray Sales by Application (2018-2023) & (K Units)
- Table 52. Middle East & Africa Organic Disinfectant Spray Sales by Country (2018-2023) & (K Units)
- Table 53. Middle East & Africa Organic Disinfectant Spray Sales Market Share by Country (2018-2023)
- Table 54. Middle East & Africa Organic Disinfectant Spray Revenue by Country (2018-2023) & (\$ Millions)
- Table 55. Middle East & Africa Organic Disinfectant Spray Revenue Market Share by Country (2018-2023)
- Table 56. Middle East & Africa Organic Disinfectant Spray Sales by Type (2018-2023) & (K Units)
- Table 57. Middle East & Africa Organic Disinfectant Spray Sales by Application (2018-2023) & (K Units)
- Table 58. Key Market Drivers & Growth Opportunities of Organic Disinfectant Spray
- Table 59. Key Market Challenges & Risks of Organic Disinfectant Spray
- Table 60. Key Industry Trends of Organic Disinfectant Spray
- Table 61. Organic Disinfectant Spray Raw Material
- Table 62. Key Suppliers of Raw Materials
- Table 63. Organic Disinfectant Spray Distributors List
- Table 64. Organic Disinfectant Spray Customer List
- Table 65. Global Organic Disinfectant Spray Sales Forecast by Region (2024-2029) & (K Units)
- Table 66. Global Organic Disinfectant Spray Revenue Forecast by Region (2024-2029) & (\$ millions)
- Table 67. Americas Organic Disinfectant Spray Sales Forecast by Country (2024-2029) & (K Units)
- Table 68. Americas Organic Disinfectant Spray Revenue Forecast by Country (2024-2029) & (\$ millions)



Table 69. APAC Organic Disinfectant Spray Sales Forecast by Region (2024-2029) & (K Units)

Table 70. APAC Organic Disinfectant Spray Revenue Forecast by Region (2024-2029) & (\$ millions)

Table 71. Europe Organic Disinfectant Spray Sales Forecast by Country (2024-2029) & (K Units)

Table 72. Europe Organic Disinfectant Spray Revenue Forecast by Country (2024-2029) & (\$ millions)

Table 73. Middle East & Africa Organic Disinfectant Spray Sales Forecast by Country (2024-2029) & (K Units)

Table 74. Middle East & Africa Organic Disinfectant Spray Revenue Forecast by Country (2024-2029) & (\$ millions)

Table 75. Global Organic Disinfectant Spray Sales Forecast by Type (2024-2029) & (K Units)

Table 76. Global Organic Disinfectant Spray Revenue Forecast by Type (2024-2029) & (\$ Millions)

Table 77. Global Organic Disinfectant Spray Sales Forecast by Application (2024-2029) & (K Units)

Table 78. Global Organic Disinfectant Spray Revenue Forecast by Application (2024-2029) & (\$ Millions)

Table 79. Johnson Group Basic Information, Organic Disinfectant Spray Manufacturing Base, Sales Area and Its Competitors

Table 80. Johnson Group Organic Disinfectant Spray Product Portfolios and Specifications

Table 81. Johnson Group Organic Disinfectant Spray Sales (K Units), Revenue (\$ Million), Price (US\$/Unit) and Gross Margin (2018-2023)

Table 82. Johnson Group Main Business

Table 83. Johnson Group Latest Developments

Table 84. Seventh Generation Inc. Basic Information, Organic Disinfectant Spray Manufacturing Base, Sales Area and Its Competitors

Table 85. Seventh Generation Inc. Organic Disinfectant Spray Product Portfolios and Specifications

Table 86. Seventh Generation Inc. Organic Disinfectant Spray Sales (K Units), Revenue (\$ Million), Price (US\$/Unit) and Gross Margin (2018-2023)

Table 87. Seventh Generation Inc. Main Business

Table 88. Seventh Generation Inc. Latest Developments

Table 89. ECOS Basic Information, Organic Disinfectant Spray Manufacturing Base, Sales Area and Its Competitors

Table 90. ECOS Organic Disinfectant Spray Product Portfolios and Specifications



Table 91. ECOS Organic Disinfectant Spray Sales (K Units), Revenue (\$ Million), Price (US\$/Unit) and Gross Margin (2018-2023)

Table 92. ECOS Main Business

Table 93. ECOS Latest Developments

Table 94. Bi-O-Kleen Industries, Inc. Basic Information, Organic Disinfectant Spray Manufacturing Base, Sales Area and Its Competitors

Table 95. Bi-O-Kleen Industries, Inc. Organic Disinfectant Spray Product Portfolios and Specifications

Table 96. Bi-O-Kleen Industries, Inc. Organic Disinfectant Spray Sales (K Units),

Revenue (\$ Million), Price (US\$/Unit) and Gross Margin (2018-2023)

Table 97. Bi-O-Kleen Industries, Inc. Main Business

Table 98. Bi-O-Kleen Industries, Inc. Latest Developments

Table 99. Force of Nature Basic Information, Organic Disinfectant Spray Manufacturing

Base, Sales Area and Its Competitors

Table 100. Force of Nature Organic Disinfectant Spray Product Portfolios and Specifications

Table 101. Force of Nature Organic Disinfectant Spray Sales (K Units), Revenue (\$ Million), Price (US\$/Unit) and Gross Margin (2018-2023)

Table 102. Force of Nature Main Business

Table 103. Force of Nature Latest Developments

Table 104. Elyptol USA Basic Information, Organic Disinfectant Spray Manufacturing

Base, Sales Area and Its Competitors

Table 105. Elyptol USA Organic Disinfectant Spray Product Portfolios and Specifications

Table 106. Elyptol USA Organic Disinfectant Spray Sales (K Units), Revenue (\$ Million),

Price (US\$/Unit) and Gross Margin (2018-2023)

Table 107. Elyptol USA Main Business

Table 108. Elyptol USA Latest Developments

Table 109. ATTITUDE Basic Information, Organic Disinfectant Spray Manufacturing

Base, Sales Area and Its Competitors

Table 110. ATTITUDE Organic Disinfectant Spray Product Portfolios and Specifications

Table 111. ATTITUDE Organic Disinfectant Spray Sales (K Units), Revenue (\$ Million),

Price (US\$/Unit) and Gross Margin (2018-2023)

Table 112. ATTITUDE Main Business

Table 113. ATTITUDE Latest Developments

Table 114. BIOESQUE SOLUTIONS Basic Information, Organic Disinfectant Spray

Manufacturing Base, Sales Area and Its Competitors

Table 115. BIOESQUE SOLUTIONS Organic Disinfectant Spray Product Portfolios and Specifications



Table 116. BIOESQUE SOLUTIONS Organic Disinfectant Spray Sales (K Units),

Revenue (\$ Million), Price (US\$/Unit) and Gross Margin (2018-2023)

Table 117. BIOESQUE SOLUTIONS Main Business

Table 118. BIOESQUE SOLUTIONS Latest Developments

Table 119. Better Life Basic Information, Organic Disinfectant Spray Manufacturing

Base, Sales Area and Its Competitors

Table 120. Better Life Organic Disinfectant Spray Product Portfolios and Specifications

Table 121. Better Life Organic Disinfectant Spray Sales (K Units), Revenue (\$ Million),

Price (US\$/Unit) and Gross Margin (2018-2023)

Table 122. Better Life Main Business

Table 123. Better Life Latest Developments

Table 124. Beaumont Products, Inc. Basic Information, Organic Disinfectant Spray

Manufacturing Base, Sales Area and Its Competitors

Table 125. Beaumont Products, Inc. Organic Disinfectant Spray Product Portfolios and Specifications

Table 126. Beaumont Products, Inc. Organic Disinfectant Spray Sales (K Units),

Revenue (\$ Million), Price (US\$/Unit) and Gross Margin (2018-2023)

Table 127. Beaumont Products, Inc. Main Business

Table 128. Beaumont Products, Inc. Latest Developments



### **List Of Figures**

#### **LIST OF FIGURES**

- Figure 1. Picture of Organic Disinfectant Spray
- Figure 2. Organic Disinfectant Spray Report Years Considered
- Figure 3. Research Objectives
- Figure 4. Research Methodology
- Figure 5. Research Process and Data Source
- Figure 6. Global Organic Disinfectant Spray Sales Growth Rate 2018-2029 (K Units)
- Figure 7. Global Organic Disinfectant Spray Revenue Growth Rate 2018-2029 (\$ Millions)
- Figure 8. Organic Disinfectant Spray Sales by Region (2018, 2022 & 2029) & (\$ Millions)
- Figure 9. Product Picture of Natural
- Figure 10. Product Picture of Plant-Based
- Figure 11. Product Picture of Essential Oil-Based
- Figure 12. Global Organic Disinfectant Spray Sales Market Share by Type in 2022
- Figure 13. Global Organic Disinfectant Spray Revenue Market Share by Type (2018-2023)
- Figure 14. Organic Disinfectant Spray Consumed in Online Sales
- Figure 15. Global Organic Disinfectant Spray Market: Online Sales (2018-2023) & (K Units)
- Figure 16. Organic Disinfectant Spray Consumed in Offline Sales
- Figure 17. Global Organic Disinfectant Spray Market: Offline Sales (2018-2023) & (K Units)
- Figure 18. Global Organic Disinfectant Spray Sales Market Share by Application (2022)
- Figure 19. Global Organic Disinfectant Spray Revenue Market Share by Application in 2022
- Figure 20. Organic Disinfectant Spray Sales Market by Company in 2022 (K Units)
- Figure 21. Global Organic Disinfectant Spray Sales Market Share by Company in 2022
- Figure 22. Organic Disinfectant Spray Revenue Market by Company in 2022 (\$ Million)
- Figure 23. Global Organic Disinfectant Spray Revenue Market Share by Company in 2022
- Figure 24. Global Organic Disinfectant Spray Sales Market Share by Geographic Region (2018-2023)
- Figure 25. Global Organic Disinfectant Spray Revenue Market Share by Geographic Region in 2022
- Figure 26. Americas Organic Disinfectant Spray Sales 2018-2023 (K Units)



- Figure 27. Americas Organic Disinfectant Spray Revenue 2018-2023 (\$ Millions)
- Figure 28. APAC Organic Disinfectant Spray Sales 2018-2023 (K Units)
- Figure 29. APAC Organic Disinfectant Spray Revenue 2018-2023 (\$ Millions)
- Figure 30. Europe Organic Disinfectant Spray Sales 2018-2023 (K Units)
- Figure 31. Europe Organic Disinfectant Spray Revenue 2018-2023 (\$ Millions)
- Figure 32. Middle East & Africa Organic Disinfectant Spray Sales 2018-2023 (K Units)
- Figure 33. Middle East & Africa Organic Disinfectant Spray Revenue 2018-2023 (\$ Millions)
- Figure 34. Americas Organic Disinfectant Spray Sales Market Share by Country in 2022
- Figure 35. Americas Organic Disinfectant Spray Revenue Market Share by Country in 2022
- Figure 36. Americas Organic Disinfectant Spray Sales Market Share by Type (2018-2023)
- Figure 37. Americas Organic Disinfectant Spray Sales Market Share by Application (2018-2023)
- Figure 38. United States Organic Disinfectant Spray Revenue Growth 2018-2023 (\$ Millions)
- Figure 39. Canada Organic Disinfectant Spray Revenue Growth 2018-2023 (\$ Millions)
- Figure 40. Mexico Organic Disinfectant Spray Revenue Growth 2018-2023 (\$ Millions)
- Figure 41. Brazil Organic Disinfectant Spray Revenue Growth 2018-2023 (\$ Millions)
- Figure 42. APAC Organic Disinfectant Spray Sales Market Share by Region in 2022.
- Figure 43. APAC Organic Disinfectant Spray Revenue Market Share by Regions in 2022
- Figure 44. APAC Organic Disinfectant Spray Sales Market Share by Type (2018-2023)
- Figure 45. APAC Organic Disinfectant Spray Sales Market Share by Application (2018-2023)
- Figure 46. China Organic Disinfectant Spray Revenue Growth 2018-2023 (\$ Millions)
- Figure 47. Japan Organic Disinfectant Spray Revenue Growth 2018-2023 (\$ Millions)
- Figure 48. South Korea Organic Disinfectant Spray Revenue Growth 2018-2023 (\$ Millions)
- Figure 49. Southeast Asia Organic Disinfectant Spray Revenue Growth 2018-2023 (\$ Millions)
- Figure 50. India Organic Disinfectant Spray Revenue Growth 2018-2023 (\$ Millions)
- Figure 51. Australia Organic Disinfectant Spray Revenue Growth 2018-2023 (\$ Millions)
- Figure 52. China Taiwan Organic Disinfectant Spray Revenue Growth 2018-2023 (\$ Millions)
- Figure 53. Europe Organic Disinfectant Spray Sales Market Share by Country in 2022
- Figure 54. Europe Organic Disinfectant Spray Revenue Market Share by Country in 2022



- Figure 55. Europe Organic Disinfectant Spray Sales Market Share by Type (2018-2023)
- Figure 56. Europe Organic Disinfectant Spray Sales Market Share by Application (2018-2023)
- Figure 57. Germany Organic Disinfectant Spray Revenue Growth 2018-2023 (\$ Millions)
- Figure 58. France Organic Disinfectant Spray Revenue Growth 2018-2023 (\$ Millions)
- Figure 59. UK Organic Disinfectant Spray Revenue Growth 2018-2023 (\$ Millions)
- Figure 60. Italy Organic Disinfectant Spray Revenue Growth 2018-2023 (\$ Millions)
- Figure 61. Russia Organic Disinfectant Spray Revenue Growth 2018-2023 (\$ Millions)
- Figure 62. Middle East & Africa Organic Disinfectant Spray Sales Market Share by Country in 2022
- Figure 63. Middle East & Africa Organic Disinfectant Spray Revenue Market Share by Country in 2022
- Figure 64. Middle East & Africa Organic Disinfectant Spray Sales Market Share by Type (2018-2023)
- Figure 65. Middle East & Africa Organic Disinfectant Spray Sales Market Share by Application (2018-2023)
- Figure 66. Egypt Organic Disinfectant Spray Revenue Growth 2018-2023 (\$ Millions)
- Figure 67. South Africa Organic Disinfectant Spray Revenue Growth 2018-2023 (\$ Millions)
- Figure 68. Israel Organic Disinfectant Spray Revenue Growth 2018-2023 (\$ Millions)
- Figure 69. Turkey Organic Disinfectant Spray Revenue Growth 2018-2023 (\$ Millions)
- Figure 70. GCC Country Organic Disinfectant Spray Revenue Growth 2018-2023 (\$ Millions)
- Figure 71. Manufacturing Cost Structure Analysis of Organic Disinfectant Spray in 2022
- Figure 72. Manufacturing Process Analysis of Organic Disinfectant Spray
- Figure 73. Industry Chain Structure of Organic Disinfectant Spray
- Figure 74. Channels of Distribution
- Figure 75. Global Organic Disinfectant Spray Sales Market Forecast by Region (2024-2029)
- Figure 76. Global Organic Disinfectant Spray Revenue Market Share Forecast by Region (2024-2029)
- Figure 77. Global Organic Disinfectant Spray Sales Market Share Forecast by Type (2024-2029)
- Figure 78. Global Organic Disinfectant Spray Revenue Market Share Forecast by Type (2024-2029)
- Figure 79. Global Organic Disinfectant Spray Sales Market Share Forecast by Application (2024-2029)
- Figure 80. Global Organic Disinfectant Spray Revenue Market Share Forecast by



Application (2024-2029)



#### I would like to order

Product name: Global Organic Disinfectant Spray Market Growth 2023-2029

Product link: <a href="https://marketpublishers.com/r/G3017CD5DBB3EN.html">https://marketpublishers.com/r/G3017CD5DBB3EN.html</a>

Price: US\$ 3,660.00 (Single User License / Electronic Delivery)

If you want to order Corporate License or Hard Copy, please, contact our Customer

Service:

info@marketpublishers.com

### **Payment**

To pay by Credit Card (Visa, MasterCard, American Express, PayPal), please, click button on product page <a href="https://marketpublishers.com/r/G3017CD5DBB3EN.html">https://marketpublishers.com/r/G3017CD5DBB3EN.html</a>

To pay by Wire Transfer, please, fill in your contact details in the form below:

First name:		
Last name:		
Email:		
Company:		
Address:		
City:		
Zip code:		
Country:		
Tel:		
Fax:		
Your message:		
	**All fields are required	
	Custumer signature	

To place an order via fax simply print this form, fill in the information below and fax the completed form to +44 20 7900 3970

& Conditions at https://marketpublishers.com/docs/terms.html

Please, note that by ordering from marketpublishers.com you are agreeing to our Terms