

Global Optical Power Laser Market Growth 2024-2030

https://marketpublishers.com/r/G1B77990ABE3EN.html

Date: July 2024

Pages: 155

Price: US\$ 3,660.00 (Single User License)

ID: G1B77990ABE3EN

Abstracts

The report requires updating with new data and is sent in 48 hours after order is placed.

The global Optical Power Laser market size is projected to grow from US\$ million in 2024 to US\$ million in 2030; it is expected to grow at a CAGR of %from 2024 to 2030.

LP Information, Inc. (LPI) 'newest research report, the "Optical Power Laser Industry Forecast" looks at past sales and reviews total world Optical Power Laser sales in 2023, providing a comprehensive analysis by region and market sector of projected Optical Power Laser sales for 2024 through 2030. With Optical Power Laser sales broken down by region, market sector and sub-sector, this report provides a detailed analysis in US\$ millions of the world Optical Power Laser industry.

This Insight Report provides a comprehensive analysis of the global Optical Power Laser landscape and highlights key trends related to product segmentation, company formation, revenue, and market share, latest development, and M&A activity. This report also analyzes the strategies of leading global companies with a focus on Optical Power Laser portfolios and capabilities, market entry strategies, market positions, and geographic footprints, to better understand these firms' unique position in an accelerating global Optical Power Laser market.

This Insight Report evaluates the key market trends, drivers, and affecting factors shaping the global outlook for Optical Power Laser and breaks down the forecast by Type, by Application, geography, and market size to highlight emerging pockets of opportunity. With a transparent methodology based on hundreds of bottom-up qualitative and quantitative market inputs, this study forecast offers a highly nuanced view of the current state and future trajectory in the global Optical Power Laser.

United States market for Optical Power Laser is estimated to increase from US\$ million



in 2023 to US\$ million by 2030, at a CAGR of % from 2024 through 2030.


China market for Optical Power Laser is estimated to increase from US\$ million in 2023 to US\$ million by 2030, at a CAGR of % from 2024 through 2030.

Europe market for Optical Power Laser is estimated to increase from US\$ million in 2023 to US\$ million by 2030, at a CAGR of % from 2024 through 2030.

Global key Optical Power Laser players cover IPG Photonics, Coherent, Han's Laser, Lumentum, Raycus Laser, etc. In terms of revenue, the global two largest companies occupied for a share nearly

% in 2023.

This report presents a comprehensive overview, market shares, and growth opportunities of Optical Power Laser market by product type, application, key manufacturers and key regions and countries.



Military



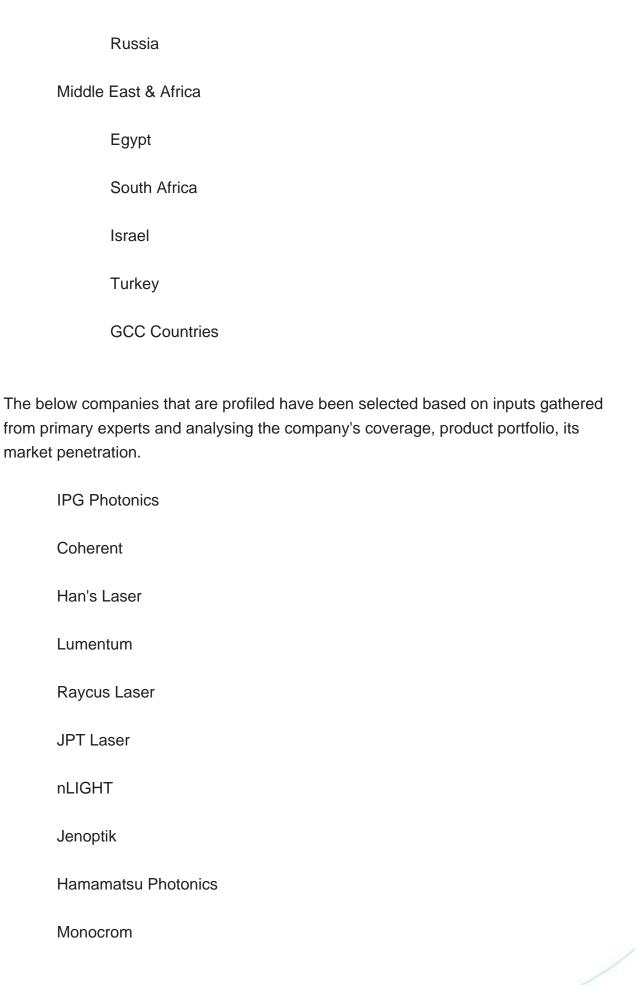
Other

This report a	lso sp	lits th	e mark	cet by	region:

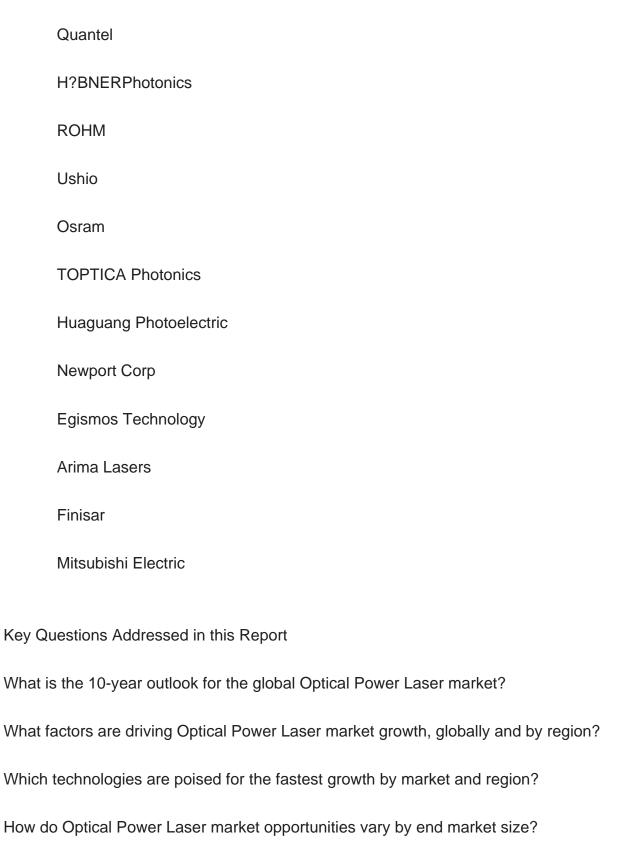
his report also splits the market by region:				
Americas				
	United States			
	Canada			
	Mexico			
	Brazil			
APAC				
	China			
	Japan			
	Korea			
	Southeast Asia			
	India			
	Australia			
Europe				
	Germany			
	France			
	UK			

Italy









How does Optical Power Laser break out by Type, by Application?



Contents

1 SCOPE OF THE REPORT

- 1.1 Market Introduction
- 1.2 Years Considered
- 1.3 Research Objectives
- 1.4 Market Research Methodology
- 1.5 Research Process and Data Source
- 1.6 Economic Indicators
- 1.7 Currency Considered
- 1.8 Market Estimation Caveats

2 EXECUTIVE SUMMARY

- 2.1 World Market Overview
 - 2.1.1 Global Optical Power Laser Annual Sales 2019-2030
- 2.1.2 World Current & Future Analysis for Optical Power Laser by Geographic Region, 2019, 2023 & 2030
- 2.1.3 World Current & Future Analysis for Optical Power Laser by Country/Region, 2019, 2023 & 2030
- 2.2 Optical Power Laser Segment by Type
 - 2.2.1 Solid State Laser
 - 2.2.2 Fiber Laser
 - 2.2.3 Semiconductor Laser
 - 2.2.4 Other
- 2.3 Optical Power Laser Sales by Type
 - 2.3.1 Global Optical Power Laser Sales Market Share by Type (2019-2024)
 - 2.3.2 Global Optical Power Laser Revenue and Market Share by Type (2019-2024)
 - 2.3.3 Global Optical Power Laser Sale Price by Type (2019-2024)
- 2.4 Optical Power Laser Segment by Application
 - 2.4.1 Industrial
 - 2.4.2 Medical
 - 2.4.3 Telecommunication
 - 2.4.4 Military
 - 2.4.5 Other
- 2.5 Optical Power Laser Sales by Application
 - 2.5.1 Global Optical Power Laser Sale Market Share by Application (2019-2024)
 - 2.5.2 Global Optical Power Laser Revenue and Market Share by Application



(2019-2024)

2.5.3 Global Optical Power Laser Sale Price by Application (2019-2024)

3 GLOBAL BY COMPANY

- 3.1 Global Optical Power Laser Breakdown Data by Company
 - 3.1.1 Global Optical Power Laser Annual Sales by Company (2019-2024)
- 3.1.2 Global Optical Power Laser Sales Market Share by Company (2019-2024)
- 3.2 Global Optical Power Laser Annual Revenue by Company (2019-2024)
 - 3.2.1 Global Optical Power Laser Revenue by Company (2019-2024)
 - 3.2.2 Global Optical Power Laser Revenue Market Share by Company (2019-2024)
- 3.3 Global Optical Power Laser Sale Price by Company
- 3.4 Key Manufacturers Optical Power Laser Producing Area Distribution, Sales Area, Product Type
 - 3.4.1 Key Manufacturers Optical Power Laser Product Location Distribution
 - 3.4.2 Players Optical Power Laser Products Offered
- 3.5 Market Concentration Rate Analysis
 - 3.5.1 Competition Landscape Analysis
 - 3.5.2 Concentration Ratio (CR3, CR5 and CR10) & (2019-2024)
- 3.6 New Products and Potential Entrants
- 3.7 Market M&A Activity & Strategy

4 WORLD HISTORIC REVIEW FOR OPTICAL POWER LASER BY GEOGRAPHIC REGION

- 4.1 World Historic Optical Power Laser Market Size by Geographic Region (2019-2024)
- 4.1.1 Global Optical Power Laser Annual Sales by Geographic Region (2019-2024)
- 4.1.2 Global Optical Power Laser Annual Revenue by Geographic Region (2019-2024)
- 4.2 World Historic Optical Power Laser Market Size by Country/Region (2019-2024)
- 4.2.1 Global Optical Power Laser Annual Sales by Country/Region (2019-2024)
- 4.2.2 Global Optical Power Laser Annual Revenue by Country/Region (2019-2024)
- 4.3 Americas Optical Power Laser Sales Growth
- 4.4 APAC Optical Power Laser Sales Growth
- 4.5 Europe Optical Power Laser Sales Growth
- 4.6 Middle East & Africa Optical Power Laser Sales Growth

5 AMERICAS

5.1 Americas Optical Power Laser Sales by Country



- 5.1.1 Americas Optical Power Laser Sales by Country (2019-2024)
- 5.1.2 Americas Optical Power Laser Revenue by Country (2019-2024)
- 5.2 Americas Optical Power Laser Sales by Type (2019-2024)
- 5.3 Americas Optical Power Laser Sales by Application (2019-2024)
- 5.4 United States
- 5.5 Canada
- 5.6 Mexico
- 5.7 Brazil

6 APAC

- 6.1 APAC Optical Power Laser Sales by Region
 - 6.1.1 APAC Optical Power Laser Sales by Region (2019-2024)
- 6.1.2 APAC Optical Power Laser Revenue by Region (2019-2024)
- 6.2 APAC Optical Power Laser Sales by Type (2019-2024)
- 6.3 APAC Optical Power Laser Sales by Application (2019-2024)
- 6.4 China
- 6.5 Japan
- 6.6 South Korea
- 6.7 Southeast Asia
- 6.8 India
- 6.9 Australia
- 6.10 China Taiwan

7 EUROPE

- 7.1 Europe Optical Power Laser by Country
 - 7.1.1 Europe Optical Power Laser Sales by Country (2019-2024)
 - 7.1.2 Europe Optical Power Laser Revenue by Country (2019-2024)
- 7.2 Europe Optical Power Laser Sales by Type (2019-2024)
- 7.3 Europe Optical Power Laser Sales by Application (2019-2024)
- 7.4 Germany
- 7.5 France
- 7.6 UK
- 7.7 Italy
- 7.8 Russia

8 MIDDLE EAST & AFRICA



- 8.1 Middle East & Africa Optical Power Laser by Country
 - 8.1.1 Middle East & Africa Optical Power Laser Sales by Country (2019-2024)
 - 8.1.2 Middle East & Africa Optical Power Laser Revenue by Country (2019-2024)
- 8.2 Middle East & Africa Optical Power Laser Sales by Type (2019-2024)
- 8.3 Middle East & Africa Optical Power Laser Sales by Application (2019-2024)
- 8.4 Egypt
- 8.5 South Africa
- 8.6 Israel
- 8.7 Turkey
- 8.8 GCC Countries

9 MARKET DRIVERS, CHALLENGES AND TRENDS

- 9.1 Market Drivers & Growth Opportunities
- 9.2 Market Challenges & Risks
- 9.3 Industry Trends

10 MANUFACTURING COST STRUCTURE ANALYSIS

- 10.1 Raw Material and Suppliers
- 10.2 Manufacturing Cost Structure Analysis of Optical Power Laser
- 10.3 Manufacturing Process Analysis of Optical Power Laser
- 10.4 Industry Chain Structure of Optical Power Laser

11 MARKETING, DISTRIBUTORS AND CUSTOMER

- 11.1 Sales Channel
 - 11.1.1 Direct Channels
 - 11.1.2 Indirect Channels
- 11.2 Optical Power Laser Distributors
- 11.3 Optical Power Laser Customer

12 WORLD FORECAST REVIEW FOR OPTICAL POWER LASER BY GEOGRAPHIC REGION

- 12.1 Global Optical Power Laser Market Size Forecast by Region
 - 12.1.1 Global Optical Power Laser Forecast by Region (2025-2030)
 - 12.1.2 Global Optical Power Laser Annual Revenue Forecast by Region (2025-2030)
- 12.2 Americas Forecast by Country (2025-2030)



- 12.3 APAC Forecast by Region (2025-2030)
- 12.4 Europe Forecast by Country (2025-2030)
- 12.5 Middle East & Africa Forecast by Country (2025-2030)
- 12.6 Global Optical Power Laser Forecast by Type (2025-2030)
- 12.7 Global Optical Power Laser Forecast by Application (2025-2030)

13 KEY PLAYERS ANALYSIS

- 13.1 IPG Photonics
 - 13.1.1 IPG Photonics Company Information
 - 13.1.2 IPG Photonics Optical Power Laser Product Portfolios and Specifications
- 13.1.3 IPG Photonics Optical Power Laser Sales, Revenue, Price and Gross Margin (2019-2024)
 - 13.1.4 IPG Photonics Main Business Overview
 - 13.1.5 IPG Photonics Latest Developments
- 13.2 Coherent
 - 13.2.1 Coherent Company Information
 - 13.2.2 Coherent Optical Power Laser Product Portfolios and Specifications
- 13.2.3 Coherent Optical Power Laser Sales, Revenue, Price and Gross Margin (2019-2024)
- 13.2.4 Coherent Main Business Overview
- 13.2.5 Coherent Latest Developments
- 13.3 Han's Laser
 - 13.3.1 Han's Laser Company Information
 - 13.3.2 Han's Laser Optical Power Laser Product Portfolios and Specifications
- 13.3.3 Han's Laser Optical Power Laser Sales, Revenue, Price and Gross Margin (2019-2024)
 - 13.3.4 Han's Laser Main Business Overview
 - 13.3.5 Han's Laser Latest Developments
- 13.4 Lumentum
 - 13.4.1 Lumentum Company Information
 - 13.4.2 Lumentum Optical Power Laser Product Portfolios and Specifications
- 13.4.3 Lumentum Optical Power Laser Sales, Revenue, Price and Gross Margin (2019-2024)
 - 13.4.4 Lumentum Main Business Overview
 - 13.4.5 Lumentum Latest Developments
- 13.5 Raycus Laser
 - 13.5.1 Raycus Laser Company Information
 - 13.5.2 Raycus Laser Optical Power Laser Product Portfolios and Specifications



- 13.5.3 Raycus Laser Optical Power Laser Sales, Revenue, Price and Gross Margin (2019-2024)
- 13.5.4 Raycus Laser Main Business Overview
- 13.5.5 Raycus Laser Latest Developments
- 13.6 JPT Laser
 - 13.6.1 JPT Laser Company Information
 - 13.6.2 JPT Laser Optical Power Laser Product Portfolios and Specifications
- 13.6.3 JPT Laser Optical Power Laser Sales, Revenue, Price and Gross Margin (2019-2024)
 - 13.6.4 JPT Laser Main Business Overview
 - 13.6.5 JPT Laser Latest Developments
- 13.7 nLIGHT
- 13.7.1 nLIGHT Company Information
- 13.7.2 nLIGHT Optical Power Laser Product Portfolios and Specifications
- 13.7.3 nLIGHT Optical Power Laser Sales, Revenue, Price and Gross Margin (2019-2024)
 - 13.7.4 nLIGHT Main Business Overview
 - 13.7.5 nLIGHT Latest Developments
- 13.8 Jenoptik
 - 13.8.1 Jenoptik Company Information
 - 13.8.2 Jenoptik Optical Power Laser Product Portfolios and Specifications
- 13.8.3 Jenoptik Optical Power Laser Sales, Revenue, Price and Gross Margin (2019-2024)
 - 13.8.4 Jenoptik Main Business Overview
 - 13.8.5 Jenoptik Latest Developments
- 13.9 Hamamatsu Photonics
 - 13.9.1 Hamamatsu Photonics Company Information
- 13.9.2 Hamamatsu Photonics Optical Power Laser Product Portfolios and Specifications
- 13.9.3 Hamamatsu Photonics Optical Power Laser Sales, Revenue, Price and Gross Margin (2019-2024)
 - 13.9.4 Hamamatsu Photonics Main Business Overview
 - 13.9.5 Hamamatsu Photonics Latest Developments
- 13.10 Monocrom
- 13.10.1 Monocrom Company Information
- 13.10.2 Monocrom Optical Power Laser Product Portfolios and Specifications
- 13.10.3 Monocrom Optical Power Laser Sales, Revenue, Price and Gross Margin (2019-2024)
 - 13.10.4 Monocrom Main Business Overview



- 13.10.5 Monocrom Latest Developments
- 13.11 Quantel
 - 13.11.1 Quantel Company Information
 - 13.11.2 Quantel Optical Power Laser Product Portfolios and Specifications
- 13.11.3 Quantel Optical Power Laser Sales, Revenue, Price and Gross Margin (2019-2024)
 - 13.11.4 Quantel Main Business Overview
 - 13.11.5 Quantel Latest Developments
- 13.12 H?BNERPhotonics
 - 13.12.1 H?BNERPhotonics Company Information
 - 13.12.2 H?BNERPhotonics Optical Power Laser Product Portfolios and Specifications
- 13.12.3 H?BNERPhotonics Optical Power Laser Sales, Revenue, Price and Gross Margin (2019-2024)
 - 13.12.4 H?BNERPhotonics Main Business Overview
 - 13.12.5 H?BNERPhotonics Latest Developments
- 13.13 ROHM
 - 13.13.1 ROHM Company Information
 - 13.13.2 ROHM Optical Power Laser Product Portfolios and Specifications
- 13.13.3 ROHM Optical Power Laser Sales, Revenue, Price and Gross Margin (2019-2024)
 - 13.13.4 ROHM Main Business Overview
 - 13.13.5 ROHM Latest Developments
- 13.14 Ushio
 - 13.14.1 Ushio Company Information
 - 13.14.2 Ushio Optical Power Laser Product Portfolios and Specifications
- 13.14.3 Ushio Optical Power Laser Sales, Revenue, Price and Gross Margin (2019-2024)
 - 13.14.4 Ushio Main Business Overview
 - 13.14.5 Ushio Latest Developments
- 13.15 Osram
 - 13.15.1 Osram Company Information
 - 13.15.2 Osram Optical Power Laser Product Portfolios and Specifications
- 13.15.3 Osram Optical Power Laser Sales, Revenue, Price and Gross Margin (2019-2024)
 - 13.15.4 Osram Main Business Overview
 - 13.15.5 Osram Latest Developments
- 13.16 TOPTICA Photonics
- 13.16.1 TOPTICA Photonics Company Information
- 13.16.2 TOPTICA Photonics Optical Power Laser Product Portfolios and



Specifications

- 13.16.3 TOPTICA Photonics Optical Power Laser Sales, Revenue, Price and Gross Margin (2019-2024)
 - 13.16.4 TOPTICA Photonics Main Business Overview
 - 13.16.5 TOPTICA Photonics Latest Developments
- 13.17 Huaguang Photoelectric
 - 13.17.1 Huaguang Photoelectric Company Information
- 13.17.2 Huaguang Photoelectric Optical Power Laser Product Portfolios and Specifications
- 13.17.3 Huaguang Photoelectric Optical Power Laser Sales, Revenue, Price and Gross Margin (2019-2024)
 - 13.17.4 Huaguang Photoelectric Main Business Overview
 - 13.17.5 Huaguang Photoelectric Latest Developments
- 13.18 Newport Corp
 - 13.18.1 Newport Corp Company Information
 - 13.18.2 Newport Corp Optical Power Laser Product Portfolios and Specifications
- 13.18.3 Newport Corp Optical Power Laser Sales, Revenue, Price and Gross Margin (2019-2024)
 - 13.18.4 Newport Corp Main Business Overview
 - 13.18.5 Newport Corp Latest Developments
- 13.19 Egismos Technology
 - 13.19.1 Egismos Technology Company Information
- 13.19.2 Egismos Technology Optical Power Laser Product Portfolios and Specifications
- 13.19.3 Egismos Technology Optical Power Laser Sales, Revenue, Price and Gross Margin (2019-2024)
 - 13.19.4 Egismos Technology Main Business Overview
 - 13.19.5 Egismos Technology Latest Developments
- 13.20 Arima Lasers
 - 13.20.1 Arima Lasers Company Information
 - 13.20.2 Arima Lasers Optical Power Laser Product Portfolios and Specifications
- 13.20.3 Arima Lasers Optical Power Laser Sales, Revenue, Price and Gross Margin (2019-2024)
 - 13.20.4 Arima Lasers Main Business Overview
 - 13.20.5 Arima Lasers Latest Developments
- 13.21 Finisar
 - 13.21.1 Finisar Company Information
 - 13.21.2 Finisar Optical Power Laser Product Portfolios and Specifications
 - 13.21.3 Finisar Optical Power Laser Sales, Revenue, Price and Gross Margin



(2019-2024)

- 13.21.4 Finisar Main Business Overview
- 13.21.5 Finisar Latest Developments
- 13.22 Mitsubishi Electric
 - 13.22.1 Mitsubishi Electric Company Information
 - 13.22.2 Mitsubishi Electric Optical Power Laser Product Portfolios and Specifications
- 13.22.3 Mitsubishi Electric Optical Power Laser Sales, Revenue, Price and Gross
- Margin (2019-2024)
 - 13.22.4 Mitsubishi Electric Main Business Overview
 - 13.22.5 Mitsubishi Electric Latest Developments

14 RESEARCH FINDINGS AND CONCLUSION



List Of Tables

LIST OF TABLES

- Table 1. Optical Power Laser Annual Sales CAGR by Geographic Region (2019, 2023
- & 2030) & (\$ millions)
- Table 2. Optical Power Laser Annual Sales CAGR by Country/Region (2019, 2023 &
- 2030) & (\$ millions)
- Table 3. Major Players of Solid State Laser
- Table 4. Major Players of Fiber Laser
- Table 5. Major Players of Semiconductor Laser
- Table 6. Major Players of Other
- Table 7. Global Optical Power Laser Sales by Type (2019-2024) & (K Units)
- Table 8. Global Optical Power Laser Sales Market Share by Type (2019-2024)
- Table 9. Global Optical Power Laser Revenue by Type (2019-2024) & (\$ million)
- Table 10. Global Optical Power Laser Revenue Market Share by Type (2019-2024)
- Table 11. Global Optical Power Laser Sale Price by Type (2019-2024) & (US\$/Unit)
- Table 12. Global Optical Power Laser Sale by Application (2019-2024) & (K Units)
- Table 13. Global Optical Power Laser Sale Market Share by Application (2019-2024)
- Table 14. Global Optical Power Laser Revenue by Application (2019-2024) & (\$ million)
- Table 15. Global Optical Power Laser Revenue Market Share by Application (2019-2024)
- Table 16. Global Optical Power Laser Sale Price by Application (2019-2024) & (US\$/Unit)
- Table 17. Global Optical Power Laser Sales by Company (2019-2024) & (K Units)
- Table 18. Global Optical Power Laser Sales Market Share by Company (2019-2024)
- Table 19. Global Optical Power Laser Revenue by Company (2019-2024) & (\$ millions)
- Table 20. Global Optical Power Laser Revenue Market Share by Company (2019-2024)
- Table 21. Global Optical Power Laser Sale Price by Company (2019-2024) & (US\$/Unit)
- Table 22. Key Manufacturers Optical Power Laser Producing Area Distribution and Sales Area
- Table 23. Players Optical Power Laser Products Offered
- Table 24. Optical Power Laser Concentration Ratio (CR3, CR5 and CR10) & (2019-2024)
- Table 25. New Products and Potential Entrants
- Table 26. Market M&A Activity & Strategy
- Table 27. Global Optical Power Laser Sales by Geographic Region (2019-2024) & (K Units)
- Table 28. Global Optical Power Laser Sales Market Share Geographic Region



(2019-2024)

- Table 29. Global Optical Power Laser Revenue by Geographic Region (2019-2024) & (\$millions)
- Table 30. Global Optical Power Laser Revenue Market Share by Geographic Region (2019-2024)
- Table 31. Global Optical Power Laser Sales by Country/Region (2019-2024) & (K Units)
- Table 32. Global Optical Power Laser Sales Market Share by Country/Region (2019-2024)
- Table 33. Global Optical Power Laser Revenue by Country/Region (2019-2024) & (\$ millions)
- Table 34. Global Optical Power Laser Revenue Market Share by Country/Region (2019-2024)
- Table 35. Americas Optical Power Laser Sales by Country (2019-2024) & (K Units)
- Table 36. Americas Optical Power Laser Sales Market Share by Country (2019-2024)
- Table 37. Americas Optical Power Laser Revenue by Country (2019-2024) & (\$ millions)
- Table 38. Americas Optical Power Laser Sales by Type (2019-2024) & (K Units)
- Table 39. Americas Optical Power Laser Sales by Application (2019-2024) & (K Units)
- Table 40. APAC Optical Power Laser Sales by Region (2019-2024) & (K Units)
- Table 41. APAC Optical Power Laser Sales Market Share by Region (2019-2024)
- Table 42. APAC Optical Power Laser Revenue by Region (2019-2024) & (\$ millions)
- Table 43. APAC Optical Power Laser Sales by Type (2019-2024) & (K Units)
- Table 44. APAC Optical Power Laser Sales by Application (2019-2024) & (K Units)
- Table 45. Europe Optical Power Laser Sales by Country (2019-2024) & (K Units)
- Table 46. Europe Optical Power Laser Revenue by Country (2019-2024) & (\$ millions)
- Table 47. Europe Optical Power Laser Sales by Type (2019-2024) & (K Units)
- Table 48. Europe Optical Power Laser Sales by Application (2019-2024) & (K Units)
- Table 49. Middle East & Africa Optical Power Laser Sales by Country (2019-2024) & (K Units)
- Table 50. Middle East & Africa Optical Power Laser Revenue Market Share by Country (2019-2024)
- Table 51. Middle East & Africa Optical Power Laser Sales by Type (2019-2024) & (K Units)
- Table 52. Middle East & Africa Optical Power Laser Sales by Application (2019-2024) & (K Units)
- Table 53. Key Market Drivers & Growth Opportunities of Optical Power Laser
- Table 54. Key Market Challenges & Risks of Optical Power Laser
- Table 55. Key Industry Trends of Optical Power Laser
- Table 56. Optical Power Laser Raw Material



- Table 57. Key Suppliers of Raw Materials
- Table 58. Optical Power Laser Distributors List
- Table 59. Optical Power Laser Customer List
- Table 60. Global Optical Power Laser Sales Forecast by Region (2025-2030) & (K Units)
- Table 61. Global Optical Power Laser Revenue Forecast by Region (2025-2030) & (\$ millions)
- Table 62. Americas Optical Power Laser Sales Forecast by Country (2025-2030) & (K Units)
- Table 63. Americas Optical Power Laser Annual Revenue Forecast by Country (2025-2030) & (\$ millions)
- Table 64. APAC Optical Power Laser Sales Forecast by Region (2025-2030) & (K Units)
- Table 65. APAC Optical Power Laser Annual Revenue Forecast by Region (2025-2030) & (\$ millions)
- Table 66. Europe Optical Power Laser Sales Forecast by Country (2025-2030) & (K Units)
- Table 67. Europe Optical Power Laser Revenue Forecast by Country (2025-2030) & (\$ millions)
- Table 68. Middle East & Africa Optical Power Laser Sales Forecast by Country (2025-2030) & (K Units)
- Table 69. Middle East & Africa Optical Power Laser Revenue Forecast by Country (2025-2030) & (\$ millions)
- Table 70. Global Optical Power Laser Sales Forecast by Type (2025-2030) & (K Units)
- Table 71. Global Optical Power Laser Revenue Forecast by Type (2025-2030) & (\$ millions)
- Table 72. Global Optical Power Laser Sales Forecast by Application (2025-2030) & (K Units)
- Table 73. Global Optical Power Laser Revenue Forecast by Application (2025-2030) & (\$ millions)
- Table 74. IPG Photonics Basic Information, Optical Power Laser Manufacturing Base, Sales Area and Its Competitors
- Table 75. IPG Photonics Optical Power Laser Product Portfolios and Specifications
- Table 76. IPG Photonics Optical Power Laser Sales (K Units), Revenue (\$ Million),
- Price (US\$/Unit) and Gross Margin (2019-2024)
- Table 77. IPG Photonics Main Business
- Table 78. IPG Photonics Latest Developments
- Table 79. Coherent Basic Information, Optical Power Laser Manufacturing Base, Sales Area and Its Competitors



Table 80. Coherent Optical Power Laser Product Portfolios and Specifications

Table 81. Coherent Optical Power Laser Sales (K Units), Revenue (\$ Million), Price (US\$/Unit) and Gross Margin (2019-2024)

Table 82. Coherent Main Business

Table 83. Coherent Latest Developments

Table 84. Han's Laser Basic Information, Optical Power Laser Manufacturing Base,

Sales Area and Its Competitors

Table 85. Han's Laser Optical Power Laser Product Portfolios and Specifications

Table 86. Han's Laser Optical Power Laser Sales (K Units), Revenue (\$ Million), Price (US\$/Unit) and Gross Margin (2019-2024)

Table 87. Han's Laser Main Business

Table 88. Han's Laser Latest Developments

Table 89. Lumentum Basic Information, Optical Power Laser Manufacturing Base, Sales Area and Its Competitors

Table 90. Lumentum Optical Power Laser Product Portfolios and Specifications

Table 91. Lumentum Optical Power Laser Sales (K Units), Revenue (\$ Million), Price (US\$/Unit) and Gross Margin (2019-2024)

Table 92. Lumentum Main Business

Table 93. Lumentum Latest Developments

Table 94. Raycus Laser Basic Information, Optical Power Laser Manufacturing Base,

Sales Area and Its Competitors

Table 95. Raycus Laser Optical Power Laser Product Portfolios and Specifications

Table 96. Raycus Laser Optical Power Laser Sales (K Units), Revenue (\$ Million), Price (US\$/Unit) and Gross Margin (2019-2024)

Table 97. Raycus Laser Main Business

Table 98. Raycus Laser Latest Developments

Table 99. JPT Laser Basic Information, Optical Power Laser Manufacturing Base, Sales Area and Its Competitors

Table 100. JPT Laser Optical Power Laser Product Portfolios and Specifications

Table 101. JPT Laser Optical Power Laser Sales (K Units), Revenue (\$ Million), Price (US\$/Unit) and Gross Margin (2019-2024)

Table 102. JPT Laser Main Business

Table 103. JPT Laser Latest Developments

Table 104. nLIGHT Basic Information, Optical Power Laser Manufacturing Base, Sales Area and Its Competitors

Table 105. nLIGHT Optical Power Laser Product Portfolios and Specifications

Table 106. nLIGHT Optical Power Laser Sales (K Units), Revenue (\$ Million), Price

(US\$/Unit) and Gross Margin (2019-2024)

Table 107. nLIGHT Main Business



Table 108. nLIGHT Latest Developments

Table 109. Jenoptik Basic Information, Optical Power Laser Manufacturing Base, Sales Area and Its Competitors

Table 110. Jenoptik Optical Power Laser Product Portfolios and Specifications

Table 111. Jenoptik Optical Power Laser Sales (K Units), Revenue (\$ Million), Price (US\$/Unit) and Gross Margin (2019-2024)

Table 112. Jenoptik Main Business

Table 113. Jenoptik Latest Developments

Table 114. Hamamatsu Photonics Basic Information, Optical Power Laser

Manufacturing Base, Sales Area and Its Competitors

Table 115. Hamamatsu Photonics Optical Power Laser Product Portfolios and Specifications

Table 116. Hamamatsu Photonics Optical Power Laser Sales (K Units), Revenue (\$

Million), Price (US\$/Unit) and Gross Margin (2019-2024)

Table 117. Hamamatsu Photonics Main Business

Table 118. Hamamatsu Photonics Latest Developments

Table 119. Monocrom Basic Information, Optical Power Laser Manufacturing Base,

Sales Area and Its Competitors

Table 120. Monocrom Optical Power Laser Product Portfolios and Specifications

Table 121. Monocrom Optical Power Laser Sales (K Units), Revenue (\$ Million), Price (US\$/Unit) and Gross Margin (2019-2024)

Table 122. Monocrom Main Business

Table 123. Monocrom Latest Developments

Table 124. Quantel Basic Information, Optical Power Laser Manufacturing Base, Sales Area and Its Competitors

Table 125. Quantel Optical Power Laser Product Portfolios and Specifications

Table 126. Quantel Optical Power Laser Sales (K Units), Revenue (\$ Million), Price (US\$/Unit) and Gross Margin (2019-2024)

Table 127. Quantel Main Business

Table 128. Quantel Latest Developments

Table 129. H?BNERPhotonics Basic Information, Optical Power Laser Manufacturing

Base, Sales Area and Its Competitors

Table 130. H?BNERPhotonics Optical Power Laser Product Portfolios and Specifications

Table 131. H?BNERPhotonics Optical Power Laser Sales (K Units), Revenue (\$

Million), Price (US\$/Unit) and Gross Margin (2019-2024)

Table 132. H?BNERPhotonics Main Business

Table 133. H?BNERPhotonics Latest Developments

Table 134. ROHM Basic Information, Optical Power Laser Manufacturing Base, Sales



Area and Its Competitors

Table 135. ROHM Optical Power Laser Product Portfolios and Specifications

Table 136. ROHM Optical Power Laser Sales (K Units), Revenue (\$ Million), Price

(US\$/Unit) and Gross Margin (2019-2024)

Table 137. ROHM Main Business

Table 138. ROHM Latest Developments

Table 139. Ushio Basic Information, Optical Power Laser Manufacturing Base, Sales

Area and Its Competitors

Table 140. Ushio Optical Power Laser Product Portfolios and Specifications

Table 141. Ushio Optical Power Laser Sales (K Units), Revenue (\$ Million), Price

(US\$/Unit) and Gross Margin (2019-2024)

Table 142. Ushio Main Business

Table 143. Ushio Latest Developments

Table 144. Osram Basic Information, Optical Power Laser Manufacturing Base, Sales

Area and Its Competitors

Table 145. Osram Optical Power Laser Product Portfolios and Specifications

Table 146. Osram Optical Power Laser Sales (K Units), Revenue (\$ Million), Price

(US\$/Unit) and Gross Margin (2019-2024)

Table 147. Osram Main Business

Table 148. Osram Latest Developments

Table 149. TOPTICA Photonics Basic Information, Optical Power Laser Manufacturing

Base, Sales Area and Its Competitors

Table 150. TOPTICA Photonics Optical Power Laser Product Portfolios and

Specifications

Table 151. TOPTICA Photonics Optical Power Laser Sales (K Units), Revenue (\$

Million), Price (US\$/Unit) and Gross Margin (2019-2024)

Table 152. TOPTICA Photonics Main Business

Table 153. TOPTICA Photonics Latest Developments

Table 154. Huaguang Photoelectric Basic Information, Optical Power Laser

Manufacturing Base, Sales Area and Its Competitors

Table 155. Huaguang Photoelectric Optical Power Laser Product Portfolios and

Specifications

Table 156. Huaguang Photoelectric Optical Power Laser Sales (K Units), Revenue (\$

Million), Price (US\$/Unit) and Gross Margin (2019-2024)

Table 157. Huaguang Photoelectric Main Business

Table 158. Huaguang Photoelectric Latest Developments

Table 159. Newport Corp Basic Information, Optical Power Laser Manufacturing Base,

Sales Area and Its Competitors

Table 160. Newport Corp Optical Power Laser Product Portfolios and Specifications



Table 161. Newport Corp Optical Power Laser Sales (K Units), Revenue (\$ Million),

Price (US\$/Unit) and Gross Margin (2019-2024)

Table 162. Newport Corp Main Business

Table 163. Newport Corp Latest Developments

Table 164. Egismos Technology Basic Information, Optical Power Laser Manufacturing

Base, Sales Area and Its Competitors

Table 165. Egismos Technology Optical Power Laser Product Portfolios and

Specifications

Table 166. Egismos Technology Optical Power Laser Sales (K Units), Revenue (\$

Million), Price (US\$/Unit) and Gross Margin (2019-2024)

Table 167. Egismos Technology Main Business

Table 168. Egismos Technology Latest Developments

Table 169. Arima Lasers Basic Information, Optical Power Laser Manufacturing Base,

Sales Area and Its Competitors

Table 170. Arima Lasers Optical Power Laser Product Portfolios and Specifications

Table 171. Arima Lasers Optical Power Laser Sales (K Units), Revenue (\$ Million),

Price (US\$/Unit) and Gross Margin (2019-2024)

Table 172. Arima Lasers Main Business

Table 173. Arima Lasers Latest Developments

Table 174. Finisar Basic Information, Optical Power Laser Manufacturing Base, Sales

Area and Its Competitors

Table 175. Finisar Optical Power Laser Product Portfolios and Specifications

Table 176. Finisar Optical Power Laser Sales (K Units), Revenue (\$ Million), Price

(US\$/Unit) and Gross Margin (2019-2024)

Table 177. Finisar Main Business

Table 178. Finisar Latest Developments

Table 179. Mitsubishi Electric Basic Information, Optical Power Laser Manufacturing

Base, Sales Area and Its Competitors

Table 180. Mitsubishi Electric Optical Power Laser Product Portfolios and Specifications

Table 181. Mitsubishi Electric Optical Power Laser Sales (K Units), Revenue (\$ Million),

Price (US\$/Unit) and Gross Margin (2019-2024)

Table 182. Mitsubishi Electric Main Business

Table 183. Mitsubishi Electric Latest Developments



List Of Figures

LIST OF FIGURES

- Figure 1. Picture of Optical Power Laser
- Figure 2. Optical Power Laser Report Years Considered
- Figure 3. Research Objectives
- Figure 4. Research Methodology
- Figure 5. Research Process and Data Source
- Figure 6. Global Optical Power Laser Sales Growth Rate 2019-2030 (K Units)
- Figure 7. Global Optical Power Laser Revenue Growth Rate 2019-2030 (\$ millions)
- Figure 8. Optical Power Laser Sales by Geographic Region (2019, 2023 & 2030) & (\$ millions)
- Figure 9. Optical Power Laser Sales Market Share by Country/Region (2023)
- Figure 10. Optical Power Laser Sales Market Share by Country/Region (2019, 2023 & 2030)
- Figure 11. Product Picture of Solid State Laser
- Figure 12. Product Picture of Fiber Laser
- Figure 13. Product Picture of Semiconductor Laser
- Figure 14. Product Picture of Other
- Figure 15. Global Optical Power Laser Sales Market Share by Type in 2023
- Figure 16. Global Optical Power Laser Revenue Market Share by Type (2019-2024)
- Figure 17. Optical Power Laser Consumed in Industrial
- Figure 18. Global Optical Power Laser Market: Industrial (2019-2024) & (K Units)
- Figure 19. Optical Power Laser Consumed in Medical
- Figure 20. Global Optical Power Laser Market: Medical (2019-2024) & (K Units)
- Figure 21. Optical Power Laser Consumed in Telecommunication
- Figure 22. Global Optical Power Laser Market: Telecommunication (2019-2024) & (K Units)
- Figure 23. Optical Power Laser Consumed in Military
- Figure 24. Global Optical Power Laser Market: Military (2019-2024) & (K Units)
- Figure 25. Optical Power Laser Consumed in Other
- Figure 26. Global Optical Power Laser Market: Other (2019-2024) & (K Units)
- Figure 27. Global Optical Power Laser Sale Market Share by Application (2023)
- Figure 28. Global Optical Power Laser Revenue Market Share by Application in 2023
- Figure 29. Optical Power Laser Sales by Company in 2023 (K Units)
- Figure 30. Global Optical Power Laser Sales Market Share by Company in 2023
- Figure 31. Optical Power Laser Revenue by Company in 2023 (\$ millions)
- Figure 32. Global Optical Power Laser Revenue Market Share by Company in 2023



Figure 33. Global Optical Power Laser Sales Market Share by Geographic Region (2019-2024)

Figure 34. Global Optical Power Laser Revenue Market Share by Geographic Region in 2023

Figure 35. Americas Optical Power Laser Sales 2019-2024 (K Units)

Figure 36. Americas Optical Power Laser Revenue 2019-2024 (\$ millions)

Figure 37. APAC Optical Power Laser Sales 2019-2024 (K Units)

Figure 38. APAC Optical Power Laser Revenue 2019-2024 (\$ millions)

Figure 39. Europe Optical Power Laser Sales 2019-2024 (K Units)

Figure 40. Europe Optical Power Laser Revenue 2019-2024 (\$ millions)

Figure 41. Middle East & Africa Optical Power Laser Sales 2019-2024 (K Units)

Figure 42. Middle East & Africa Optical Power Laser Revenue 2019-2024 (\$ millions)

Figure 43. Americas Optical Power Laser Sales Market Share by Country in 2023

Figure 44. Americas Optical Power Laser Revenue Market Share by Country (2019-2024)

Figure 45. Americas Optical Power Laser Sales Market Share by Type (2019-2024)

Figure 46. Americas Optical Power Laser Sales Market Share by Application (2019-2024)

Figure 47. United States Optical Power Laser Revenue Growth 2019-2024 (\$ millions)

Figure 48. Canada Optical Power Laser Revenue Growth 2019-2024 (\$ millions)

Figure 49. Mexico Optical Power Laser Revenue Growth 2019-2024 (\$ millions)

Figure 50. Brazil Optical Power Laser Revenue Growth 2019-2024 (\$ millions)

Figure 51. APAC Optical Power Laser Sales Market Share by Region in 2023

Figure 52. APAC Optical Power Laser Revenue Market Share by Region (2019-2024)

Figure 53. APAC Optical Power Laser Sales Market Share by Type (2019-2024)

Figure 54. APAC Optical Power Laser Sales Market Share by Application (2019-2024)

Figure 55. China Optical Power Laser Revenue Growth 2019-2024 (\$ millions)

Figure 56. Japan Optical Power Laser Revenue Growth 2019-2024 (\$ millions)

Figure 57. South Korea Optical Power Laser Revenue Growth 2019-2024 (\$ millions)

Figure 58. Southeast Asia Optical Power Laser Revenue Growth 2019-2024 (\$ millions)

Figure 59. India Optical Power Laser Revenue Growth 2019-2024 (\$ millions)

Figure 60. Australia Optical Power Laser Revenue Growth 2019-2024 (\$ millions)

Figure 61. China Taiwan Optical Power Laser Revenue Growth 2019-2024 (\$ millions)

Figure 62. Europe Optical Power Laser Sales Market Share by Country in 2023

Figure 63. Europe Optical Power Laser Revenue Market Share by Country (2019-2024)

Figure 64. Europe Optical Power Laser Sales Market Share by Type (2019-2024)

Figure 65. Europe Optical Power Laser Sales Market Share by Application (2019-2024)

Figure 66. Germany Optical Power Laser Revenue Growth 2019-2024 (\$ millions)

Figure 67. France Optical Power Laser Revenue Growth 2019-2024 (\$ millions)



- Figure 68. UK Optical Power Laser Revenue Growth 2019-2024 (\$ millions)
- Figure 69. Italy Optical Power Laser Revenue Growth 2019-2024 (\$ millions)
- Figure 70. Russia Optical Power Laser Revenue Growth 2019-2024 (\$ millions)
- Figure 71. Middle East & Africa Optical Power Laser Sales Market Share by Country (2019-2024)
- Figure 72. Middle East & Africa Optical Power Laser Sales Market Share by Type (2019-2024)
- Figure 73. Middle East & Africa Optical Power Laser Sales Market Share by Application (2019-2024)
- Figure 74. Egypt Optical Power Laser Revenue Growth 2019-2024 (\$ millions)
- Figure 75. South Africa Optical Power Laser Revenue Growth 2019-2024 (\$ millions)
- Figure 76. Israel Optical Power Laser Revenue Growth 2019-2024 (\$ millions)
- Figure 77. Turkey Optical Power Laser Revenue Growth 2019-2024 (\$ millions)
- Figure 78. GCC Countries Optical Power Laser Revenue Growth 2019-2024 (\$ millions)
- Figure 79. Manufacturing Cost Structure Analysis of Optical Power Laser in 2023
- Figure 80. Manufacturing Process Analysis of Optical Power Laser
- Figure 81. Industry Chain Structure of Optical Power Laser
- Figure 82. Channels of Distribution
- Figure 83. Global Optical Power Laser Sales Market Forecast by Region (2025-2030)
- Figure 84. Global Optical Power Laser Revenue Market Share Forecast by Region (2025-2030)
- Figure 85. Global Optical Power Laser Sales Market Share Forecast by Type (2025-2030)
- Figure 86. Global Optical Power Laser Revenue Market Share Forecast by Type (2025-2030)
- Figure 87. Global Optical Power Laser Sales Market Share Forecast by Application (2025-2030)
- Figure 88. Global Optical Power Laser Revenue Market Share Forecast by Application (2025-2030)



I would like to order

Product name: Global Optical Power Laser Market Growth 2024-2030
Product link: https://marketpublishers.com/r/G1B77990ABE3EN.html

Price: US\$ 3,660.00 (Single User License / Electronic Delivery)

If you want to order Corporate License or Hard Copy, please, contact our Customer

Service:

info@marketpublishers.com

Payment

To pay by Credit Card (Visa, MasterCard, American Express, PayPal), please, click button on product page https://marketpublishers.com/r/G1B77990ABE3EN.html

To pay by Wire Transfer, please, fill in your contact details in the form below:

First name:	
Last name:	
Email:	
Company:	
Address:	
City:	
Zip code:	
Country:	
Tel:	
Fax:	
Your message:	
	**All fields are required
	Custumer signature

Please, note that by ordering from marketpublishers.com you are agreeing to our Terms & Conditions at https://marketpublishers.com/docs/terms.html

To place an order via fax simply print this form, fill in the information below and fax the completed form to +44 20 7900 3970