

Global Open Loop Stepper Drive Market Growth 2023-2029

https://marketpublishers.com/r/G05A379E5026EN.html

Date: November 2023

Pages: 106

Price: US\$ 3,660.00 (Single User License)

ID: G05A379E5026EN

Abstracts

The report requires updating with new data and is sent in 48 hours after order is placed.

According to our LPI (LP Information) latest study, the global Open Loop Stepper Drive market size was valued at US\$ million in 2022. With growing demand in downstream market, the Open Loop Stepper Drive is forecast to a readjusted size of US\$ million by 2029 with a CAGR of % during review period.

The research report highlights the growth potential of the global Open Loop Stepper Drive market. Open Loop Stepper Drive are expected to show stable growth in the future market. However, product differentiation, reducing costs, and supply chain optimization remain crucial for the widespread adoption of Open Loop Stepper Drive. Market players need to invest in research and development, forge strategic partnerships, and align their offerings with evolving consumer preferences to capitalize on the immense opportunities presented by the Open Loop Stepper Drive market.

Key Features:

The report on Open Loop Stepper Drive market reflects various aspects and provide valuable insights into the industry.

Market Size and Growth: The research report provide an overview of the current size and growth of the Open Loop Stepper Drive market. It may include historical data, market segmentation by Type (e.g., DC Drives, AC Drives), and regional breakdowns.

Market Drivers and Challenges: The report can identify and analyse the factors driving the growth of the Open Loop Stepper Drive market, such as government regulations,



environmental concerns, technological advancements, and changing consumer preferences. It can also highlight the challenges faced by the industry, including infrastructure limitations, range anxiety, and high upfront costs.

Competitive Landscape: The research report provides analysis of the competitive landscape within the Open Loop Stepper Drive market. It includes profiles of key players, their market share, strategies, and product offerings. The report can also highlight emerging players and their potential impact on the market.

Technological Developments: The research report can delve into the latest technological developments in the Open Loop Stepper Drive industry. This include advancements in Open Loop Stepper Drive technology, Open Loop Stepper Drive new entrants, Open Loop Stepper Drive new investment, and other innovations that are shaping the future of Open Loop Stepper Drive.

Downstream Procumbent Preference: The report can shed light on customer procumbent behaviour and adoption trends in the Open Loop Stepper Drive market. It includes factors influencing customer 'purchasing decisions, preferences for Open Loop Stepper Drive product.

Government Policies and Incentives: The research report analyse the impact of government policies and incentives on the Open Loop Stepper Drive market. This may include an assessment of regulatory frameworks, subsidies, tax incentives, and other measures aimed at promoting Open Loop Stepper Drive market. The report also evaluates the effectiveness of these policies in driving market growth.

Environmental Impact and Sustainability: The research report assess the environmental impact and sustainability aspects of the Open Loop Stepper Drive market.

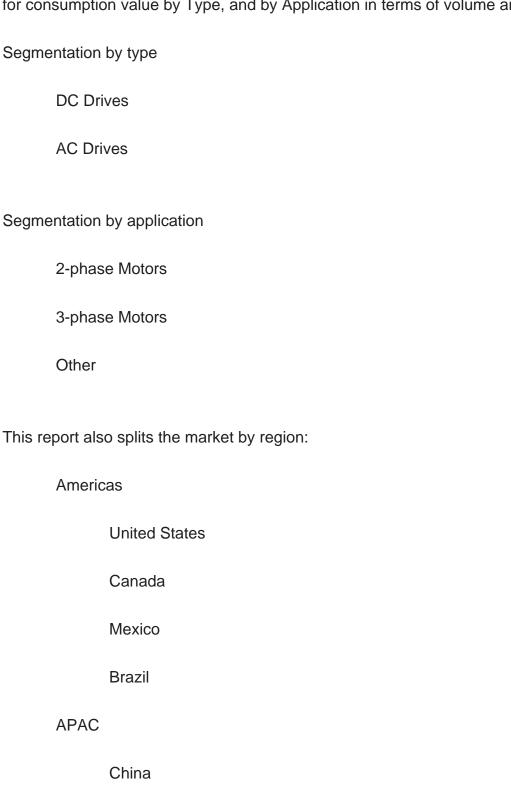
Market Forecasts and Future Outlook: Based on the analysis conducted, the research report provide market forecasts and outlook for the Open Loop Stepper Drive industry. This includes projections of market size, growth rates, regional trends, and predictions on technological advancements and policy developments.

Recommendations and Opportunities: The report conclude with recommendations for industry stakeholders, policymakers, and investors. It highlights potential opportunities for market players to capitalize on emerging trends, overcome challenges, and contribute to the growth and development of the Open Loop Stepper Drive market.



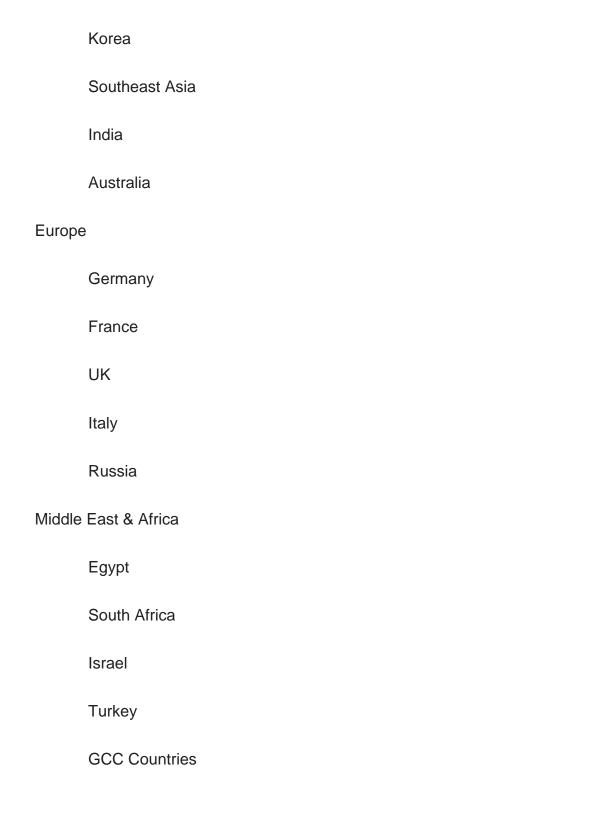
Market Segmentation:

Open Loop Stepper Drive market is split by Type and by Application. For the period 2018-2029, the growth among segments provides accurate calculations and forecasts for consumption value by Type, and by Application in terms of volume and value.



Japan





The below companies that are profiled have been selected based on inputs gathered from primary experts and analyzing the company's coverage, product portfolio, its market penetration.

Kollmorgen



Schneider Electric		
Applied Motion		
Omega Engineering		
Leadshine		
LAM Technologies		
Ever Elettronica		
Advanced Micro Controls		
Motion Control Products		
MOONS'		
Haydon Kerk Motion Solutions		
Oriental Motor		
Key Questions Addressed in this Report		
What is the 10-year outlook for the global Open Loop Stepper Drive market?		
What factors are driving Open Loop Stepper Drive market growth, globally and by region?		
Which technologies are poised for the fastest growth by market and region?		
How do Open Loop Stepper Drive market opportunities vary by end market size?		
How does Open Loop Stepper Drive break out type, application?		



Contents

The report requires updating with new data and is sent in 48 hours after order is placed.

According to our LPI (LP Information) latest study, the global Open Loop Stepper Drive market size was valued at US\$ million in 2022. With growing demand in downstream market, the Open Loop Stepper Drive is forecast to a readjusted size of US\$ million by 2029 with a CAGR of % during review period.

The research report highlights the growth potential of the global Open Loop Stepper Drive market. Open Loop Stepper Drive are expected to show stable growth in the future market. However, product differentiation, reducing costs, and supply chain optimization remain crucial for the widespread adoption of Open Loop Stepper Drive. Market players need to invest in research and development, forge strategic partnerships, and align their offerings with evolving consumer preferences to capitalize on the immense opportunities presented by the Open Loop Stepper Drive market.

Key Features:

The report on Open Loop Stepper Drive market reflects various aspects and provide valuable insights into the industry.

Market Size and Growth: The research report provide an overview of the current size and growth of the Open Loop Stepper Drive market. It may include historical data, market segmentation by Type (e.g., DC Drives, AC Drives), and regional breakdowns.

Market Drivers and Challenges: The report can identify and analyse the factors driving the growth of the Open Loop Stepper Drive market, such as government regulations, environmental concerns, technological advancements, and changing consumer preferences. It can also highlight the challenges faced by the industry, including infrastructure limitations, range anxiety, and high upfront costs.

Competitive Landscape: The research report provides analysis of the competitive landscape within the Open Loop Stepper Drive market. It includes profiles of key players, their market share, strategies, and product offerings. The report can also highlight emerging players and their potential impact on the market.

Technological Developments: The research report can delve into the latest



technological developments in the Open Loop Stepper Drive industry. This include advancements in Open Loop Stepper Drive technology, Open Loop Stepper Drive new entrants, Open Loop Stepper Drive new investment, and other innovations that are shaping the future of Open Loop Stepper Drive.

Downstream Procumbent Preference: The report can shed light on customer procumbent behaviour and adoption trends in the Open Loop Stepper Drive market. It includes factors influencing customer 'purchasing decisions, preferences for Open Loop Stepper Drive product.

Government Policies and Incentives: The research report analyse the impact of government policies and incentives on the Open Loop Stepper Drive market. This may include an assessment of regulatory frameworks, subsidies, tax incentives, and other measures aimed at promoting Open Loop Stepper Drive market. The report also evaluates the effectiveness of these policies in driving market growth.

Environmental Impact and Sustainability: The research report assess the environmental impact and sustainability aspects of the Open Loop Stepper Drive market.

Market Forecasts and Future Outlook: Based on the analysis conducted, the research report provide market forecasts and outlook for the Open Loop Stepper Drive industry. This includes projections of market size, growth rates, regional trends, and predictions on technological advancements and policy developments.

Recommendations and Opportunities: The report conclude with recommendations for industry stakeholders, policymakers, and investors. It highlights potential opportunities for market players to capitalize on emerging trends, overcome challenges, and contribute to the growth and development of the Open Loop Stepper Drive market.

Market Segmentation:

Open Loop Stepper Drive market is split by Type and by Application. For the period 2018-2029, the growth among segments provides accurate calculations and forecasts for consumption value by Type, and by Application in terms of volume and value.

Segmentation by type

DC Drives

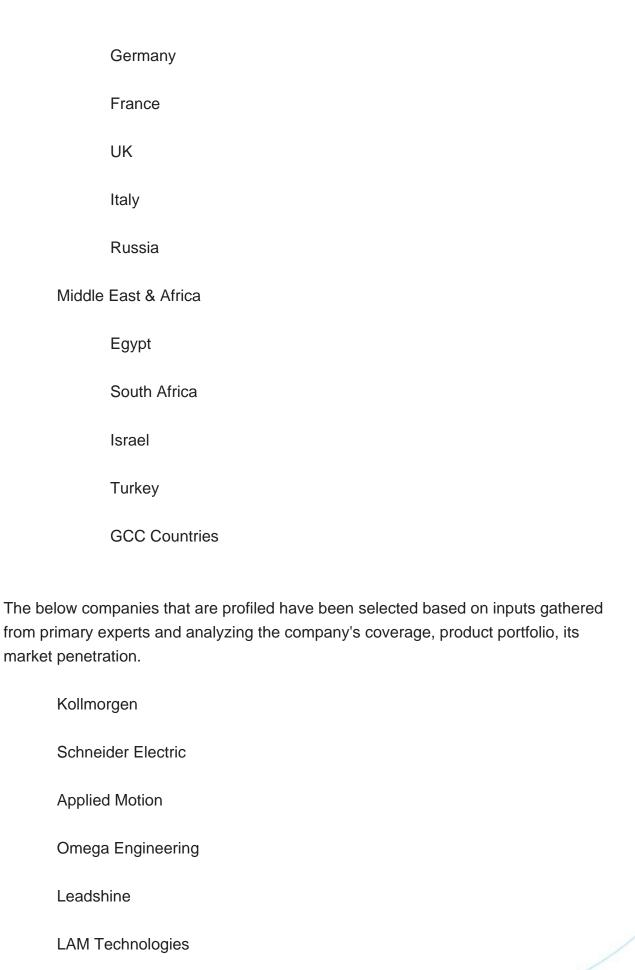


AC Drives

Segmentation	by application
2-phas	e Motors
3-phas	e Motors
Other	
This report alse	o splits the market by region:
Americ	as
	United States
	Canada
	Mexico
	Brazil
APAC	
	China
	Japan
	Korea
	Southeast Asia
	India
	Australia

Europe







Ever Elettronica

Advanced Micro Controls
Motion Control Products
MOONS'
Haydon Kerk Motion Solutions
Oriental Motor
Key Questions Addressed in this Report
What is the 10-year outlook for the global Open Loop Stepper Drive market?
What factors are driving Open Loop Stepper Drive market growth, globally and by region?
Which technologies are poised for the fastest growth by market and region?

How do Open Loop Stepper Drive market opportunities vary by end market size?

How does Open Loop Stepper Drive break out type, application?



List Of Tables

LIST OF TABLES

- Table 1. Open Loop Stepper Drive Annual Sales CAGR by Geographic Region (2018, 2022 & 2029) & (\$ millions)
- Table 2. Open Loop Stepper Drive Annual Sales CAGR by Country/Region (2018, 2022 & 2029) & (\$ millions)
- Table 3. Major Players of DC Drives
- Table 4. Major Players of AC Drives
- Table 5. Global Open Loop Stepper Drive Sales by Type (2018-2023) & (K Units)
- Table 6. Global Open Loop Stepper Drive Sales Market Share by Type (2018-2023)
- Table 7. Global Open Loop Stepper Drive Revenue by Type (2018-2023) & (\$ million)
- Table 8. Global Open Loop Stepper Drive Revenue Market Share by Type (2018-2023)
- Table 9. Global Open Loop Stepper Drive Sale Price by Type (2018-2023) & (US\$/Unit)
- Table 10. Global Open Loop Stepper Drive Sales by Application (2018-2023) & (K Units)
- Table 11. Global Open Loop Stepper Drive Sales Market Share by Application (2018-2023)
- Table 12. Global Open Loop Stepper Drive Revenue by Application (2018-2023)
- Table 13. Global Open Loop Stepper Drive Revenue Market Share by Application (2018-2023)
- Table 14. Global Open Loop Stepper Drive Sale Price by Application (2018-2023) & (US\$/Unit)
- Table 15. Global Open Loop Stepper Drive Sales by Company (2018-2023) & (K Units)
- Table 16. Global Open Loop Stepper Drive Sales Market Share by Company (2018-2023)
- Table 17. Global Open Loop Stepper Drive Revenue by Company (2018-2023) (\$ Millions)
- Table 18. Global Open Loop Stepper Drive Revenue Market Share by Company (2018-2023)
- Table 19. Global Open Loop Stepper Drive Sale Price by Company (2018-2023) & (US\$/Unit)
- Table 20. Key Manufacturers Open Loop Stepper Drive Producing Area Distribution and Sales Area
- Table 21. Players Open Loop Stepper Drive Products Offered
- Table 22. Open Loop Stepper Drive Concentration Ratio (CR3, CR5 and CR10) & (2018-2023)
- Table 23. New Products and Potential Entrants



- Table 24. Mergers & Acquisitions, Expansion
- Table 25. Global Open Loop Stepper Drive Sales by Geographic Region (2018-2023) & (K Units)
- Table 26. Global Open Loop Stepper Drive Sales Market Share Geographic Region (2018-2023)
- Table 27. Global Open Loop Stepper Drive Revenue by Geographic Region (2018-2023) & (\$ millions)
- Table 28. Global Open Loop Stepper Drive Revenue Market Share by Geographic Region (2018-2023)
- Table 29. Global Open Loop Stepper Drive Sales by Country/Region (2018-2023) & (K Units)
- Table 30. Global Open Loop Stepper Drive Sales Market Share by Country/Region (2018-2023)
- Table 31. Global Open Loop Stepper Drive Revenue by Country/Region (2018-2023) & (\$ millions)
- Table 32. Global Open Loop Stepper Drive Revenue Market Share by Country/Region (2018-2023)
- Table 33. Americas Open Loop Stepper Drive Sales by Country (2018-2023) & (K Units)
- Table 34. Americas Open Loop Stepper Drive Sales Market Share by Country (2018-2023)
- Table 35. Americas Open Loop Stepper Drive Revenue by Country (2018-2023) & (\$ Millions)
- Table 36. Americas Open Loop Stepper Drive Revenue Market Share by Country (2018-2023)
- Table 37. Americas Open Loop Stepper Drive Sales by Type (2018-2023) & (K Units)
- Table 38. Americas Open Loop Stepper Drive Sales by Application (2018-2023) & (K Units)
- Table 39. APAC Open Loop Stepper Drive Sales by Region (2018-2023) & (K Units)
- Table 40. APAC Open Loop Stepper Drive Sales Market Share by Region (2018-2023)
- Table 41. APAC Open Loop Stepper Drive Revenue by Region (2018-2023) & (\$ Millions)
- Table 42. APAC Open Loop Stepper Drive Revenue Market Share by Region (2018-2023)
- Table 43. APAC Open Loop Stepper Drive Sales by Type (2018-2023) & (K Units)
- Table 44. APAC Open Loop Stepper Drive Sales by Application (2018-2023) & (K Units)
- Table 45. Europe Open Loop Stepper Drive Sales by Country (2018-2023) & (K Units)
- Table 46. Europe Open Loop Stepper Drive Sales Market Share by Country (2018-2023)
- Table 47. Europe Open Loop Stepper Drive Revenue by Country (2018-2023) & (\$



Millions)

- Table 48. Europe Open Loop Stepper Drive Revenue Market Share by Country (2018-2023)
- Table 49. Europe Open Loop Stepper Drive Sales by Type (2018-2023) & (K Units)
- Table 50. Europe Open Loop Stepper Drive Sales by Application (2018-2023) & (K Units)
- Table 51. Middle East & Africa Open Loop Stepper Drive Sales by Country (2018-2023) & (K Units)
- Table 52. Middle East & Africa Open Loop Stepper Drive Sales Market Share by Country (2018-2023)
- Table 53. Middle East & Africa Open Loop Stepper Drive Revenue by Country (2018-2023) & (\$ Millions)
- Table 54. Middle East & Africa Open Loop Stepper Drive Revenue Market Share by Country (2018-2023)
- Table 55. Middle East & Africa Open Loop Stepper Drive Sales by Type (2018-2023) & (K Units)
- Table 56. Middle East & Africa Open Loop Stepper Drive Sales by Application (2018-2023) & (K Units)
- Table 57. Key Market Drivers & Growth Opportunities of Open Loop Stepper Drive
- Table 58. Key Market Challenges & Risks of Open Loop Stepper Drive
- Table 59. Key Industry Trends of Open Loop Stepper Drive
- Table 60. Open Loop Stepper Drive Raw Material
- Table 61. Key Suppliers of Raw Materials
- Table 62. Open Loop Stepper Drive Distributors List
- Table 63. Open Loop Stepper Drive Customer List
- Table 64. Global Open Loop Stepper Drive Sales Forecast by Region (2024-2029) & (K Units)
- Table 65. Global Open Loop Stepper Drive Revenue Forecast by Region (2024-2029) & (\$ millions)
- Table 66. Americas Open Loop Stepper Drive Sales Forecast by Country (2024-2029) & (K Units)
- Table 67. Americas Open Loop Stepper Drive Revenue Forecast by Country (2024-2029) & (\$ millions)
- Table 68. APAC Open Loop Stepper Drive Sales Forecast by Region (2024-2029) & (K Units)
- Table 69. APAC Open Loop Stepper Drive Revenue Forecast by Region (2024-2029) & (\$ millions)
- Table 70. Europe Open Loop Stepper Drive Sales Forecast by Country (2024-2029) & (K Units)



Table 71. Europe Open Loop Stepper Drive Revenue Forecast by Country (2024-2029) & (\$ millions)

Table 72. Middle East & Africa Open Loop Stepper Drive Sales Forecast by Country (2024-2029) & (K Units)

Table 73. Middle East & Africa Open Loop Stepper Drive Revenue Forecast by Country (2024-2029) & (\$ millions)

Table 74. Global Open Loop Stepper Drive Sales Forecast by Type (2024-2029) & (K Units)

Table 75. Global Open Loop Stepper Drive Revenue Forecast by Type (2024-2029) & (\$ Millions)

Table 76. Global Open Loop Stepper Drive Sales Forecast by Application (2024-2029) & (K Units)

Table 77. Global Open Loop Stepper Drive Revenue Forecast by Application (2024-2029) & (\$ Millions)

Table 78. Kollmorgen Basic Information, Open Loop Stepper Drive Manufacturing Base, Sales Area and Its Competitors

Table 79. Kollmorgen Open Loop Stepper Drive Product Portfolios and Specifications

Table 80. Kollmorgen Open Loop Stepper Drive Sales (K Units), Revenue (\$ Million),

Price (US\$/Unit) and Gross Margin (2018-2023)

Table 81. Kollmorgen Main Business

Table 82. Kollmorgen Latest Developments

Table 83. Schneider Electric Basic Information, Open Loop Stepper Drive

Manufacturing Base, Sales Area and Its Competitors

Table 84. Schneider Electric Open Loop Stepper Drive Product Portfolios and Specifications

Table 85. Schneider Electric Open Loop Stepper Drive Sales (K Units), Revenue (\$ Million), Price (US\$/Unit) and Gross Margin (2018-2023)

Table 86. Schneider Electric Main Business

Table 87. Schneider Electric Latest Developments

Table 88. Applied Motion Basic Information, Open Loop Stepper Drive Manufacturing Base, Sales Area and Its Competitors

Table 89. Applied Motion Open Loop Stepper Drive Product Portfolios and Specifications

Table 90. Applied Motion Open Loop Stepper Drive Sales (K Units), Revenue (\$ Million), Price (US\$/Unit) and Gross Margin (2018-2023)

Table 91. Applied Motion Main Business

Table 92. Applied Motion Latest Developments

Table 93. Omega Engineering Basic Information, Open Loop Stepper Drive Manufacturing Base, Sales Area and Its Competitors



Table 94. Omega Engineering Open Loop Stepper Drive Product Portfolios and Specifications

Table 95. Omega Engineering Open Loop Stepper Drive Sales (K Units), Revenue (\$ Million), Price (US\$/Unit) and Gross Margin (2018-2023)

Table 96. Omega Engineering Main Business

Table 97. Omega Engineering Latest Developments

Table 98. Leadshine Basic Information, Open Loop Stepper Drive Manufacturing Base,

Sales Area and Its Competitors

Table 99. Leadshine Open Loop Stepper Drive Product Portfolios and Specifications

Table 100. Leadshine Open Loop Stepper Drive Sales (K Units), Revenue (\$ Million),

Price (US\$/Unit) and Gross Margin (2018-2023)

Table 101. Leadshine Main Business

Table 102. Leadshine Latest Developments

Table 103. LAM Technologies Basic Information, Open Loop Stepper Drive

Manufacturing Base, Sales Area and Its Competitors

Table 104. LAM Technologies Open Loop Stepper Drive Product Portfolios and Specifications

Table 105. LAM Technologies Open Loop Stepper Drive Sales (K Units), Revenue (\$ Million), Price (US\$/Unit) and Gross Margin (2018-2023)

Table 106. LAM Technologies Main Business

Table 107. LAM Technologies Latest Developments

Table 108. Ever Elettronica Basic Information, Open Loop Stepper Drive Manufacturing Base, Sales Area and Its Competitors

Table 109. Ever Elettronica Open Loop Stepper Drive Product Portfolios and Specifications

Table 110. Ever Elettronica Open Loop Stepper Drive Sales (K Units), Revenue (\$ Million), Price (US\$/Unit) and Gross Margin (2018-2023)

Table 111. Ever Elettronica Main Business

Table 112. Ever Elettronica Latest Developments

Table 113. Advanced Micro Controls Basic Information, Open Loop Stepper Drive Manufacturing Base, Sales Area and Its Competitors

Table 114. Advanced Micro Controls Open Loop Stepper Drive Product Portfolios and Specifications

Table 115. Advanced Micro Controls Open Loop Stepper Drive Sales (K Units),

Revenue (\$ Million), Price (US\$/Unit) and Gross Margin (2018-2023)

Table 116. Advanced Micro Controls Main Business

Table 117. Advanced Micro Controls Latest Developments

Table 118. Motion Control Products Basic Information, Open Loop Stepper Drive Manufacturing Base, Sales Area and Its Competitors



Table 119. Motion Control Products Open Loop Stepper Drive Product Portfolios and Specifications

Table 120. Motion Control Products Open Loop Stepper Drive Sales (K Units), Revenue (\$ Million), Price (US\$/Unit) and Gross Margin (2018-2023)

Table 121. Motion Control Products Main Business

Table 122. Motion Control Products Latest Developments

Table 123. MOONS' Basic Information, Open Loop Stepper Drive Manufacturing Base,

Sales Area and Its Competitors

Table 124. MOONS' Open Loop Stepper Drive Product Portfolios and Specifications

Table 125. MOONS' Open Loop Stepper Drive Sales (K Units), Revenue (\$ Million),

Price (US\$/Unit) and Gross Margin (2018-2023)

Table 126. MOONS' Main Business

Table 127. MOONS' Latest Developments

Table 128. Haydon Kerk Motion Solutions Basic Information, Open Loop Stepper Drive Manufacturing Base, Sales Area and Its Competitors

Table 129. Haydon Kerk Motion Solutions Open Loop Stepper Drive Product Portfolios and Specifications

Table 130. Haydon Kerk Motion Solutions Open Loop Stepper Drive Sales (K Units),

Revenue (\$ Million), Price (US\$/Unit) and Gross Margin (2018-2023)

Table 131. Haydon Kerk Motion Solutions Main Business

Table 132. Haydon Kerk Motion Solutions Latest Developments

Table 133. Oriental Motor Basic Information, Open Loop Stepper Drive Manufacturing Base, Sales Area and Its Competitors

Table 134. Oriental Motor Open Loop Stepper Drive Product Portfolios and Specifications

Table 135. Oriental Motor Open Loop Stepper Drive Sales (K Units), Revenue (\$

Million), Price (US\$/Unit) and Gross Margin (2018-2023)

Table 136. Oriental Motor Main Business

Table 137. Oriental Motor Latest Developments



List Of Figures

LIST OF FIGURES

- Figure 1. Picture of Open Loop Stepper Drive
- Figure 2. Open Loop Stepper Drive Report Years Considered
- Figure 3. Research Objectives
- Figure 4. Research Methodology
- Figure 5. Research Process and Data Source
- Figure 6. Global Open Loop Stepper Drive Sales Growth Rate 2018-2029 (K Units)
- Figure 7. Global Open Loop Stepper Drive Revenue Growth Rate 2018-2029 (\$ Millions)
- Figure 8. Open Loop Stepper Drive Sales by Region (2018, 2022 & 2029) & (\$ Millions)
- Figure 9. Product Picture of DC Drives
- Figure 10. Product Picture of AC Drives
- Figure 11. Global Open Loop Stepper Drive Sales Market Share by Type in 2022
- Figure 12. Global Open Loop Stepper Drive Revenue Market Share by Type (2018-2023)
- Figure 13. Open Loop Stepper Drive Consumed in 2-phase Motors
- Figure 14. Global Open Loop Stepper Drive Market: 2-phase Motors (2018-2023) & (K Units)
- Figure 15. Open Loop Stepper Drive Consumed in 3-phase Motors
- Figure 16. Global Open Loop Stepper Drive Market: 3-phase Motors (2018-2023) & (K Units)
- Figure 17. Open Loop Stepper Drive Consumed in Other
- Figure 18. Global Open Loop Stepper Drive Market: Other (2018-2023) & (K Units)
- Figure 19. Global Open Loop Stepper Drive Sales Market Share by Application (2022)
- Figure 20. Global Open Loop Stepper Drive Revenue Market Share by Application in 2022
- Figure 21. Open Loop Stepper Drive Sales Market by Company in 2022 (K Units)
- Figure 22. Global Open Loop Stepper Drive Sales Market Share by Company in 2022
- Figure 23. Open Loop Stepper Drive Revenue Market by Company in 2022 (\$ Million)
- Figure 24. Global Open Loop Stepper Drive Revenue Market Share by Company in 2022
- Figure 25. Global Open Loop Stepper Drive Sales Market Share by Geographic Region (2018-2023)
- Figure 26. Global Open Loop Stepper Drive Revenue Market Share by Geographic Region in 2022
- Figure 27. Americas Open Loop Stepper Drive Sales 2018-2023 (K Units)



- Figure 28. Americas Open Loop Stepper Drive Revenue 2018-2023 (\$ Millions)
- Figure 29. APAC Open Loop Stepper Drive Sales 2018-2023 (K Units)
- Figure 30. APAC Open Loop Stepper Drive Revenue 2018-2023 (\$ Millions)
- Figure 31. Europe Open Loop Stepper Drive Sales 2018-2023 (K Units)
- Figure 32. Europe Open Loop Stepper Drive Revenue 2018-2023 (\$ Millions)
- Figure 33. Middle East & Africa Open Loop Stepper Drive Sales 2018-2023 (K Units)
- Figure 34. Middle East & Africa Open Loop Stepper Drive Revenue 2018-2023 (\$ Millions)
- Figure 35. Americas Open Loop Stepper Drive Sales Market Share by Country in 2022
- Figure 36. Americas Open Loop Stepper Drive Revenue Market Share by Country in 2022
- Figure 37. Americas Open Loop Stepper Drive Sales Market Share by Type (2018-2023)
- Figure 38. Americas Open Loop Stepper Drive Sales Market Share by Application (2018-2023)
- Figure 39. United States Open Loop Stepper Drive Revenue Growth 2018-2023 (\$ Millions)
- Figure 40. Canada Open Loop Stepper Drive Revenue Growth 2018-2023 (\$ Millions)
- Figure 41. Mexico Open Loop Stepper Drive Revenue Growth 2018-2023 (\$ Millions)
- Figure 42. Brazil Open Loop Stepper Drive Revenue Growth 2018-2023 (\$ Millions)
- Figure 43. APAC Open Loop Stepper Drive Sales Market Share by Region in 2022
- Figure 44. APAC Open Loop Stepper Drive Revenue Market Share by Regions in 2022
- Figure 45. APAC Open Loop Stepper Drive Sales Market Share by Type (2018-2023)
- Figure 46. APAC Open Loop Stepper Drive Sales Market Share by Application (2018-2023)
- Figure 47. China Open Loop Stepper Drive Revenue Growth 2018-2023 (\$ Millions)
- Figure 48. Japan Open Loop Stepper Drive Revenue Growth 2018-2023 (\$ Millions)
- Figure 49. South Korea Open Loop Stepper Drive Revenue Growth 2018-2023 (\$ Millions)
- Figure 50. Southeast Asia Open Loop Stepper Drive Revenue Growth 2018-2023 (\$ Millions)
- Figure 51. India Open Loop Stepper Drive Revenue Growth 2018-2023 (\$ Millions)
- Figure 52. Australia Open Loop Stepper Drive Revenue Growth 2018-2023 (\$ Millions)
- Figure 53. China Taiwan Open Loop Stepper Drive Revenue Growth 2018-2023 (\$ Millions)
- Figure 54. Europe Open Loop Stepper Drive Sales Market Share by Country in 2022
- Figure 55. Europe Open Loop Stepper Drive Revenue Market Share by Country in 2022
- Figure 56. Europe Open Loop Stepper Drive Sales Market Share by Type (2018-2023)
- Figure 57. Europe Open Loop Stepper Drive Sales Market Share by Application



(2018-2023)

- Figure 58. Germany Open Loop Stepper Drive Revenue Growth 2018-2023 (\$ Millions)
- Figure 59. France Open Loop Stepper Drive Revenue Growth 2018-2023 (\$ Millions)
- Figure 60. UK Open Loop Stepper Drive Revenue Growth 2018-2023 (\$ Millions)
- Figure 61. Italy Open Loop Stepper Drive Revenue Growth 2018-2023 (\$ Millions)
- Figure 62. Russia Open Loop Stepper Drive Revenue Growth 2018-2023 (\$ Millions)
- Figure 63. Middle East & Africa Open Loop Stepper Drive Sales Market Share by Country in 2022
- Figure 64. Middle East & Africa Open Loop Stepper Drive Revenue Market Share by Country in 2022
- Figure 65. Middle East & Africa Open Loop Stepper Drive Sales Market Share by Type (2018-2023)
- Figure 66. Middle East & Africa Open Loop Stepper Drive Sales Market Share by Application (2018-2023)
- Figure 67. Egypt Open Loop Stepper Drive Revenue Growth 2018-2023 (\$ Millions)
- Figure 68. South Africa Open Loop Stepper Drive Revenue Growth 2018-2023 (\$ Millions)
- Figure 69. Israel Open Loop Stepper Drive Revenue Growth 2018-2023 (\$ Millions)
- Figure 70. Turkey Open Loop Stepper Drive Revenue Growth 2018-2023 (\$ Millions)
- Figure 71. GCC Country Open Loop Stepper Drive Revenue Growth 2018-2023 (\$ Millions)
- Figure 72. Manufacturing Cost Structure Analysis of Open Loop Stepper Drive in 2022
- Figure 73. Manufacturing Process Analysis of Open Loop Stepper Drive
- Figure 74. Industry Chain Structure of Open Loop Stepper Drive
- Figure 75. Channels of Distribution
- Figure 76. Global Open Loop Stepper Drive Sales Market Forecast by Region (2024-2029)
- Figure 77. Global Open Loop Stepper Drive Revenue Market Share Forecast by Region (2024-2029)
- Figure 78. Global Open Loop Stepper Drive Sales Market Share Forecast by Type (2024-2029)
- Figure 79. Global Open Loop Stepper Drive Revenue Market Share Forecast by Type (2024-2029)
- Figure 80. Global Open Loop Stepper Drive Sales Market Share Forecast by Application (2024-2029)
- Figure 81. Global Open Loop Stepper Drive Revenue Market Share Forecast by Application (2024-2029)



I would like to order

Product name: Global Open Loop Stepper Drive Market Growth 2023-2029

Product link: https://marketpublishers.com/r/G05A379E5026EN.html

Price: US\$ 3,660.00 (Single User License / Electronic Delivery)

If you want to order Corporate License or Hard Copy, please, contact our Customer

Service:

info@marketpublishers.com

Payment

To pay by Credit Card (Visa, MasterCard, American Express, PayPal), please, click button on product page https://marketpublishers.com/r/G05A379E5026EN.html

To pay by Wire Transfer, please, fill in your contact details in the form below:

First name:	
Last name:	
Email:	
Company:	
Address:	
City:	
Zip code:	
Country:	
Tel:	
Fax:	
Your message:	
	**All fields are required
	Custumer signature

Please, note that by ordering from marketpublishers.com you are agreeing to our Terms & Conditions at https://marketpublishers.com/docs/terms.html

To place an order via fax simply print this form, fill in the information below and fax the completed form to +44 20 7900 3970