

# Global Open Die Forging Press Market Growth 2018-2023

https://marketpublishers.com/r/GEC203EF467EN.html

Date: December 2018

Pages: 177

Price: US\$ 3,660.00 (Single User License)

ID: GEC203EF467EN

# **Abstracts**

The report requires updating with new data and is sent in 48 hours after order is placed.

According to this study, over the next five years the Open Die Forging Press market will register a xx% CAGR in terms of revenue, the global market size will reach US\$ xx million by 2023, from US\$ xx million in 2017. In particular, this report presents the global market share (sales and revenue) of key companies in Open Die Forging Press business, shared in Chapter 3.

This report presents a comprehensive overview, market shares, and growth opportunities of Open Die Forging Press market by product type, application, key manufacturers and key regions and countries.

This study considers the Open Die Forging Press value and volume generated from the sales of the following segments:

Segmentation by product type: breakdown data from 2013 to 2018, in Section 2.3; and forecast to 2023 in section 11.7.

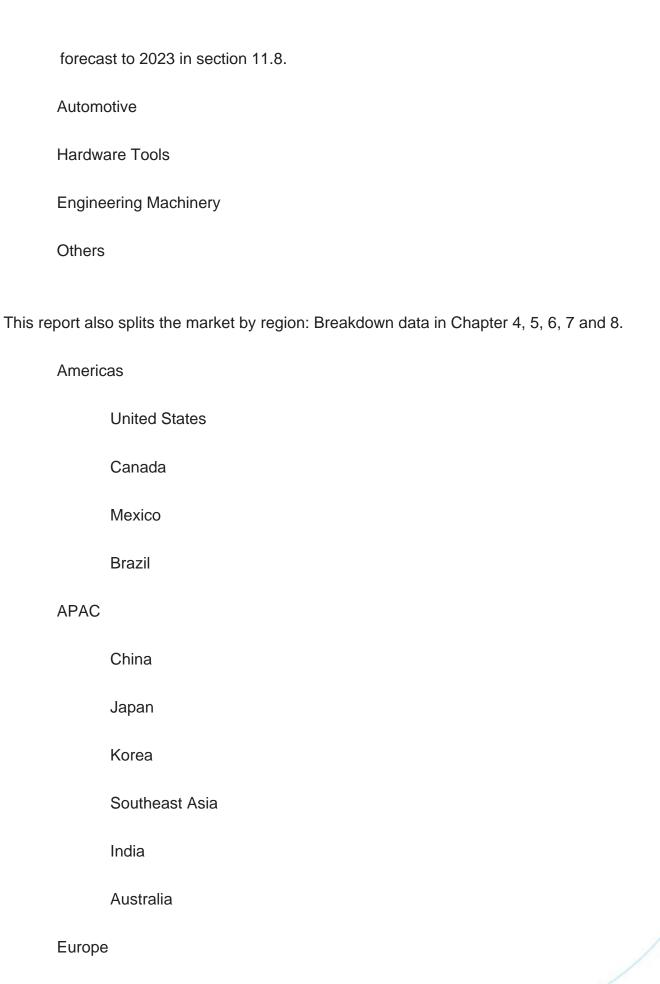
Push-down Forging Presses

Pull-down Type Forging Presses

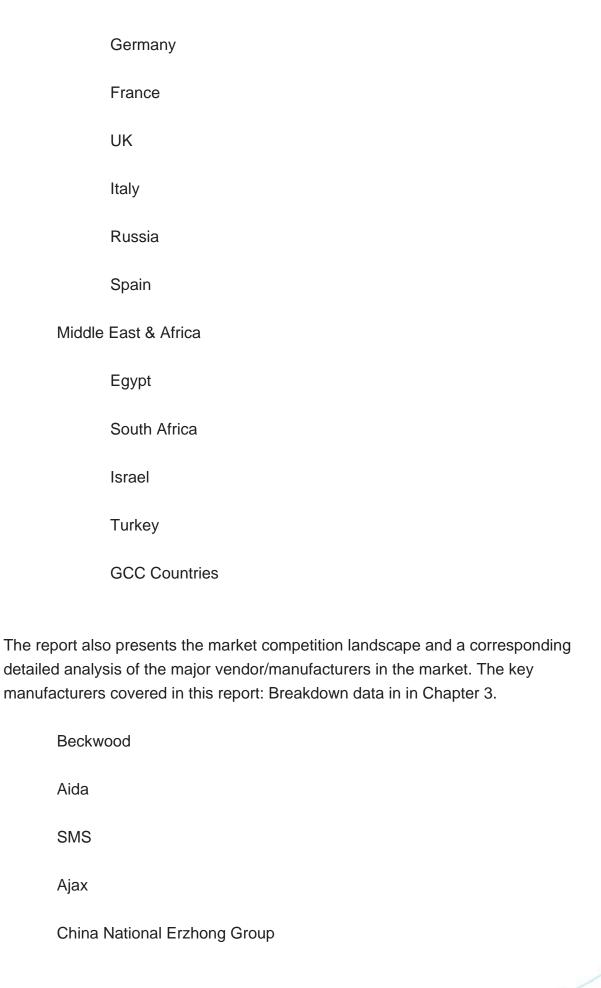
Others

Segmentation by application: breakdown data from 2013 to 2018, in Section 2.4; and

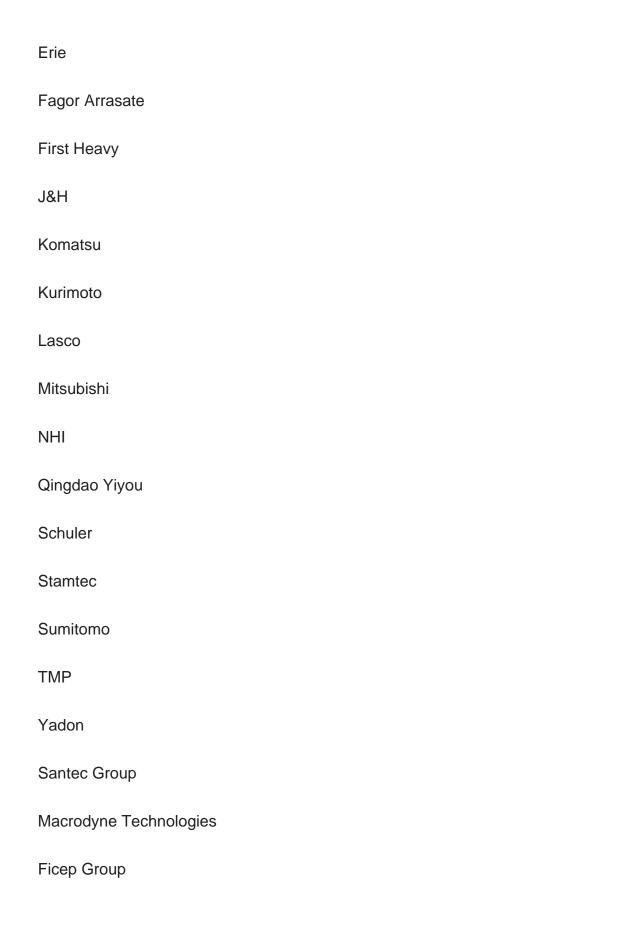












In addition, this report discusses the key drivers influencing market growth, opportunities, the challenges and the risks faced by key manufacturers and the market



as a whole. It also analyzes key emerging trends and their impact on present and future development.

#### **RESEARCH OBJECTIVES**

To study and analyze the global Open Die Forging Press consumption (value & volume) by key regions/countries, product type and application, history data from 2013 to 2017, and forecast to 2023.

To understand the structure of Open Die Forging Press market by identifying its various subsegments.

Focuses on the key global Open Die Forging Press manufacturers, to define, describe and analyze the sales volume, value, market share, market competition landscape, SWOT analysis and development plans in next few years.

To analyze the Open Die Forging Press with respect to individual growth trends, future prospects, and their contribution to the total market.

To share detailed information about the key factors influencing the growth of the market (growth potential, opportunities, drivers, industry-specific challenges and risks).

To project the consumption of Open Die Forging Press submarkets, with respect to key regions (along with their respective key countries).

To analyze competitive developments such as expansions, agreements, new product launches, and acquisitions in the market.

To strategically profile the key players and comprehensively analyze their growth strategies.



# **Contents**

# 2018-2023 GLOBAL OPEN DIE FORGING PRESS CONSUMPTION MARKET REPORT

### 1 SCOPE OF THE REPORT

- 1.1 Market Introduction
- 1.2 Research Objectives
- 1.3 Years Considered
- 1.4 Market Research Methodology
- 1.5 Economic Indicators
- 1.6 Currency Considered

#### **2 EXECUTIVE SUMMARY**

- 2.1 World Market Overview
  - 2.1.1 Global Open Die Forging Press Consumption 2013-2023
  - 2.1.2 Open Die Forging Press Consumption CAGR by Region
- 2.2 Open Die Forging Press Segment by Type
  - 2.2.1 Push-down Forging Presses
  - 2.2.2 Pull-down Type Forging Presses
  - 2.2.3 Others
- 2.3 Open Die Forging Press Consumption by Type
  - 2.3.1 Global Open Die Forging Press Consumption Market Share by Type (2013-2018)
- 2.3.2 Global Open Die Forging Press Revenue and Market Share by Type (2013-2018)
- 2.3.3 Global Open Die Forging Press Sale Price by Type (2013-2018)
- 2.4 Open Die Forging Press Segment by Application
  - 2.4.1 Automotive
  - 2.4.2 Hardware Tools
  - 2.4.3 Engineering Machinery
  - 2.4.4 Others
- 2.5 Open Die Forging Press Consumption by Application
- 2.5.1 Global Open Die Forging Press Consumption Market Share by Application (2013-2018)
- 2.5.2 Global Open Die Forging Press Value and Market Share by Application (2013-2018)
  - 2.5.3 Global Open Die Forging Press Sale Price by Application (2013-2018)



# **3 GLOBAL OPEN DIE FORGING PRESS BY PLAYERS**

- 3.1 Global Open Die Forging Press Sales Market Share by Players
  - 3.1.1 Global Open Die Forging Press Sales by Players (2016-2018)
  - 3.1.2 Global Open Die Forging Press Sales Market Share by Players (2016-2018)
- 3.2 Global Open Die Forging Press Revenue Market Share by Players
  - 3.2.1 Global Open Die Forging Press Revenue by Players (2016-2018)
  - 3.2.2 Global Open Die Forging Press Revenue Market Share by Players (2016-2018)
- 3.3 Global Open Die Forging Press Sale Price by Players
- 3.4 Global Open Die Forging Press Manufacturing Base Distribution, Sales Area, Product Types by Players
- 3.4.1 Global Open Die Forging Press Manufacturing Base Distribution and Sales Area by Players
  - 3.4.2 Players Open Die Forging Press Products Offered
- 3.5 Market Concentration Rate Analysis
  - 3.5.1 Competition Landscape Analysis
  - 3.5.2 Concentration Ratio (CR3, CR5 and CR10) (2016-2018)
- 3.6 New Products and Potential Entrants
- 3.7 Mergers & Acquisitions, Expansion

# **4 OPEN DIE FORGING PRESS BY REGIONS**

- 4.1 Open Die Forging Press by Regions
  - 4.1.1 Global Open Die Forging Press Consumption by Regions
  - 4.1.2 Global Open Die Forging Press Value by Regions
- 4.2 Americas Open Die Forging Press Consumption Growth
- 4.3 APAC Open Die Forging Press Consumption Growth
- 4.4 Europe Open Die Forging Press Consumption Growth
- 4.5 Middle East & Africa Open Die Forging Press Consumption Growth

#### **5 AMERICAS**

- 5.1 Americas Open Die Forging Press Consumption by Countries
  - 5.1.1 Americas Open Die Forging Press Consumption by Countries (2013-2018)
  - 5.1.2 Americas Open Die Forging Press Value by Countries (2013-2018)
- 5.2 Americas Open Die Forging Press Consumption by Type
- 5.3 Americas Open Die Forging Press Consumption by Application
- 5.4 United States



- 5.5 Canada
- 5.6 Mexico
- 5.7 Key Economic Indicators of Few Americas Countries

#### 6 APAC

- 6.1 APAC Open Die Forging Press Consumption by Countries
  - 6.1.1 APAC Open Die Forging Press Consumption by Countries (2013-2018)
  - 6.1.2 APAC Open Die Forging Press Value by Countries (2013-2018)
- 6.2 APAC Open Die Forging Press Consumption by Type
- 6.3 APAC Open Die Forging Press Consumption by Application
- 6.4 China
- 6.5 Japan
- 6.6 Korea
- 6.7 Southeast Asia
- 6.8 India
- 6.9 Australia
- 6.10 Key Economic Indicators of Few APAC Countries

# **7 EUROPE**

- 7.1 Europe Open Die Forging Press by Countries
  - 7.1.1 Europe Open Die Forging Press Consumption by Countries (2013-2018)
  - 7.1.2 Europe Open Die Forging Press Value by Countries (2013-2018)
- 7.2 Europe Open Die Forging Press Consumption by Type
- 7.3 Europe Open Die Forging Press Consumption by Application
- 7.4 Germany
- 7.5 France
- 7.6 UK
- 7.7 Italy
- 7.8 Russia
- 7.9 Spain
- 7.10 Key Economic Indicators of Few Europe Countries

# **8 MIDDLE EAST & AFRICA**

- 8.1 Middle East & Africa Open Die Forging Press by Countries
- 8.1.1 Middle East & Africa Open Die Forging Press Consumption by Countries (2013-2018)



- 8.1.2 Middle East & Africa Open Die Forging Press Value by Countries (2013-2018)
- 8.2 Middle East & Africa Open Die Forging Press Consumption by Type
- 8.3 Middle East & Africa Open Die Forging Press Consumption by Application
- 8.4 Egypt
- 8.5 South Africa
- 8.6 Israel
- 8.7 Turkey
- 8.8 GCC Countries

# 9 MARKET DRIVERS, CHALLENGES AND TRENDS

- 9.1 Market Drivers and Impact
  - 9.1.1 Growing Demand from Key Regions
  - 9.1.2 Growing Demand from Key Applications and Potential Industries
- 9.2 Market Challenges and Impact
- 9.3 Market Trends

# 10 MARKETING, DISTRIBUTORS AND CUSTOMER

- 10.1 Sales Channel
  - 10.1.1 Direct Marketing
- 10.1.2 Indirect Marketing
- 10.2 Open Die Forging Press Distributors
- 10.3 Open Die Forging Press Customer

#### 11 GLOBAL OPEN DIE FORGING PRESS MARKET FORECAST

- 11.1 Global Open Die Forging Press Consumption Forecast (2018-2023)
- 11.2 Global Open Die Forging Press Forecast by Regions
  - 11.2.1 Global Open Die Forging Press Forecast by Regions (2018-2023)
  - 11.2.2 Global Open Die Forging Press Value Forecast by Regions (2018-2023)
  - 11.2.3 Americas Consumption Forecast
  - 11.2.4 APAC Consumption Forecast
- 11.2.5 Europe Consumption Forecast
- 11.2.6 Middle East & Africa Consumption Forecast
- 11.3 Americas Forecast by Countries
- 11.3.1 United States Market Forecast
- 11.3.2 Canada Market Forecast
- 11.3.3 Mexico Market Forecast



- 11.3.4 Brazil Market Forecast
- 11.4 APAC Forecast by Countries
  - 11.4.1 China Market Forecast
  - 11.4.2 Japan Market Forecast
  - 11.4.3 Korea Market Forecast
  - 11.4.4 Southeast Asia Market Forecast
  - 11.4.5 India Market Forecast
  - 11.4.6 Australia Market Forecast
- 11.5 Europe Forecast by Countries
  - 11.5.1 Germany Market Forecast
  - 11.5.2 France Market Forecast
  - 11.5.3 UK Market Forecast
  - 11.5.4 Italy Market Forecast
  - 11.5.5 Russia Market Forecast
  - 11.5.6 Spain Market Forecast
- 11.6 Middle East & Africa Forecast by Countries
  - 11.6.1 Egypt Market Forecast
  - 11.6.2 South Africa Market Forecast
  - 11.6.3 Israel Market Forecast
  - 11.6.4 Turkey Market Forecast
  - 11.6.5 GCC Countries Market Forecast
- 11.7 Global Open Die Forging Press Forecast by Type
- 11.8 Global Open Die Forging Press Forecast by Application

#### 12 KEY PLAYERS ANALYSIS

- 12.1 Beckwood
  - 12.1.1 Company Details
  - 12.1.2 Open Die Forging Press Product Offered
- 12.1.3 Beckwood Open Die Forging Press Sales, Revenue, Price and Gross Margin (2016-2018)
  - 12.1.4 Main Business Overview
  - 12.1.5 Beckwood News
- 12.2 Aida
- 12.2.1 Company Details
- 12.2.2 Open Die Forging Press Product Offered
- 12.2.3 Aida Open Die Forging Press Sales, Revenue, Price and Gross Margin (2016-2018)
  - 12.2.4 Main Business Overview



- 12.2.5 Aida News
- 12.3 SMS
  - 12.3.1 Company Details
  - 12.3.2 Open Die Forging Press Product Offered
- 12.3.3 SMS Open Die Forging Press Sales, Revenue, Price and Gross Margin
- (2016-2018)
  - 12.3.4 Main Business Overview
  - 12.3.5 SMS News
- 12.4 Ajax
  - 12.4.1 Company Details
  - 12.4.2 Open Die Forging Press Product Offered
- 12.4.3 Ajax Open Die Forging Press Sales, Revenue, Price and Gross Margin (2016-2018)
  - 12.4.4 Main Business Overview
  - 12.4.5 Ajax News
- 12.5 China National Erzhong Group
  - 12.5.1 Company Details
  - 12.5.2 Open Die Forging Press Product Offered
- 12.5.3 China National Erzhong Group Open Die Forging Press Sales, Revenue, Price and Gross Margin (2016-2018)
  - 12.5.4 Main Business Overview
  - 12.5.5 China National Erzhong Group News
- 12.6 Erie
  - 12.6.1 Company Details
  - 12.6.2 Open Die Forging Press Product Offered
- 12.6.3 Erie Open Die Forging Press Sales, Revenue, Price and Gross Margin (2016-2018)
- 12.6.4 Main Business Overview
- 12.6.5 Erie News
- 12.7 Fagor Arrasate
  - 12.7.1 Company Details
  - 12.7.2 Open Die Forging Press Product Offered
- 12.7.3 Fagor Arrasate Open Die Forging Press Sales, Revenue, Price and Gross Margin (2016-2018)
  - 12.7.4 Main Business Overview
  - 12.7.5 Fagor Arrasate News
- 12.8 First Heavy
  - 12.8.1 Company Details
  - 12.8.2 Open Die Forging Press Product Offered



- 12.8.3 First Heavy Open Die Forging Press Sales, Revenue, Price and Gross Margin (2016-2018)
  - 12.8.4 Main Business Overview
  - 12.8.5 First Heavy News
- 12.9 J&H
  - 12.9.1 Company Details
  - 12.9.2 Open Die Forging Press Product Offered
- 12.9.3 J&H Open Die Forging Press Sales, Revenue, Price and Gross Margin (2016-2018)
  - 12.9.4 Main Business Overview
  - 12.9.5 J&H News
- 12.10 Komatsu
  - 12.10.1 Company Details
  - 12.10.2 Open Die Forging Press Product Offered
- 12.10.3 Komatsu Open Die Forging Press Sales, Revenue, Price and Gross Margin (2016-2018)
  - 12.10.4 Main Business Overview
  - 12.10.5 Komatsu News
- 12.11 Kurimoto
- 12.12 Lasco
- 12.13 Mitsubishi
- 12.14 NHI
- 12.15 Qingdao Yiyou
- 12.16 Schuler
- 12.17 Stamtec
- 12.18 Sumitomo
- 12.19 TMP
- 12.20 Yadon
- 12.21 Santec Group
- 12.22 Macrodyne Technologies
- 12.23 Ficep Group

# 13 RESEARCH FINDINGS AND CONCLUSION



# **List Of Tables**

#### LIST OF TABLES AND FIGURES

Figure Picture of Open Die Forging Press

Table Product Specifications of Open Die Forging Press

Figure Open Die Forging Press Report Years Considered

Figure Market Research Methodology

Figure Global Open Die Forging Press Consumption Growth Rate 2013-2023 (Units)

Figure Global Open Die Forging Press Value Growth Rate 2013-2023 (\$ Millions)

Table Open Die Forging Press Consumption CAGR by Region 2013-2023 (\$ Millions)

Figure Product Picture of Push-down Forging Presses

Table Major Players of Push-down Forging Presses

Figure Product Picture of Pull-down Type Forging Presses

Table Major Players of Pull-down Type Forging Presses

Figure Product Picture of Others

**Table Major Players of Others** 

Table Global Consumption Sales by Type (2013-2018)

Table Global Open Die Forging Press Consumption Market Share by Type (2013-2018)

Figure Global Open Die Forging Press Consumption Market Share by Type (2013-2018)

Table Global Open Die Forging Press Revenue by Type (2013-2018) (\$ million)

Table Global Open Die Forging Press Value Market Share by Type (2013-2018) (\$ Millions)

Figure Global Open Die Forging Press Value Market Share by Type (2013-2018)

Table Global Open Die Forging Press Sale Price by Type (2013-2018)

Figure Open Die Forging Press Consumed in Automotive

Figure Global Open Die Forging Press Market: Automotive (2013-2018) (Units)

Figure Global Open Die Forging Press Market: Automotive (2013-2018) (\$ Millions)

Figure Global Automotive YoY Growth (\$ Millions)

Figure Open Die Forging Press Consumed in Hardware Tools

Figure Global Open Die Forging Press Market: Hardware Tools (2013-2018) (Units)

Figure Global Open Die Forging Press Market: Hardware Tools (2013-2018) (\$ Millions)

Figure Global Hardware Tools YoY Growth (\$ Millions)

Figure Open Die Forging Press Consumed in Engineering Machinery

Figure Global Open Die Forging Press Market: Engineering Machinery (2013-2018)

(Units)

Figure Global Open Die Forging Press Market: Engineering Machinery (2013-2018) (\$ Millions)



Figure Global Engineering Machinery YoY Growth (\$ Millions)

Figure Open Die Forging Press Consumed in Others

Figure Global Open Die Forging Press Market: Others (2013-2018) (Units)

Figure Global Open Die Forging Press Market: Others (2013-2018) (\$ Millions)

Figure Global Others YoY Growth (\$ Millions)

Table Global Consumption Sales by Application (2013-2018)

Table Global Open Die Forging Press Consumption Market Share by Application (2013-2018)

Figure Global Open Die Forging Press Consumption Market Share by Application (2013-2018)

Table Global Open Die Forging Press Value by Application (2013-2018)

Table Global Open Die Forging Press Value Market Share by Application (2013-2018)

Figure Global Open Die Forging Press Value Market Share by Application (2013-2018)

Table Global Open Die Forging Press Sale Price by Application (2013-2018)

Table Global Open Die Forging Press Sales by Players (2016-2018) (Units)

Table Global Open Die Forging Press Sales Market Share by Players (2016-2018)

Figure Global Open Die Forging Press Sales Market Share by Players in 2016

Figure Global Open Die Forging Press Sales Market Share by Players in 2017

Table Global Open Die Forging Press Revenue by Players (2016-2018) (\$ Millions)

Table Global Open Die Forging Press Revenue Market Share by Players (2016-2018)

Figure Global Open Die Forging Press Revenue Market Share by Players in 2016

Figure Global Open Die Forging Press Revenue Market Share by Players in 2017

Table Global Open Die Forging Press Sale Price by Players (2016-2018)

Figure Global Open Die Forging Press Sale Price by Players in 2017

Table Global Open Die Forging Press Manufacturing Base Distribution and Sales Area by Players

Table Players Open Die Forging Press Products Offered

Table Open Die Forging Press Concentration Ratio (CR3, CR5 and CR10) (2016-2018)

Table Global Open Die Forging Press Consumption by Regions 2013-2018 (Units)

Table Global Open Die Forging Press Consumption Market Share by Regions 2013-2018

Figure Global Open Die Forging Press Consumption Market Share by Regions 2013-2018

Table Global Open Die Forging Press Value by Regions 2013-2018 (\$ Millions)

Table Global Open Die Forging Press Value Market Share by Regions 2013-2018

Figure Global Open Die Forging Press Value Market Share by Regions 2013-2018

Figure Americas Open Die Forging Press Consumption 2013-2018 (Units)

Figure Americas Open Die Forging Press Value 2013-2018 (\$ Millions)

Figure APAC Open Die Forging Press Consumption 2013-2018 (Units)



Figure APAC Open Die Forging Press Value 2013-2018 (\$ Millions)

Figure Europe Open Die Forging Press Consumption 2013-2018 (Units)

Figure Europe Open Die Forging Press Value 2013-2018 (\$ Millions)

Figure Middle East & Africa Open Die Forging Press Consumption 2013-2018 (Units)

Figure Middle East & Africa Open Die Forging Press Value 2013-2018 (\$ Millions)

Table Americas Open Die Forging Press Consumption by Countries (2013-2018) (Units)

Table Americas Open Die Forging Press Consumption Market Share by Countries (2013-2018)

Figure Americas Open Die Forging Press Consumption Market Share by Countries in 2017

Table Americas Open Die Forging Press Value by Countries (2013-2018) (\$ Millions)
Table Americas Open Die Forging Press Value Market Share by Countries (2013-2018)
Figure Americas Open Die Forging Press Value Market Share by Countries in 2017
Table Americas Open Die Forging Press Consumption by Type (2013-2018) (Units)
Table Americas Open Die Forging Press Consumption Market Share by Type (2013-2018)

Figure Americas Open Die Forging Press Consumption Market Share by Type in 2017 Table Americas Open Die Forging Press Consumption by Application (2013-2018) (Units)

Table Americas Open Die Forging Press Consumption Market Share by Application (2013-2018)

Figure Americas Open Die Forging Press Consumption Market Share by Application in 2017

Figure United States Open Die Forging Press Consumption Growth 2013-2018 (Units)

Figure United States Open Die Forging Press Value Growth 2013-2018 (\$ Millions)

Figure Canada Open Die Forging Press Consumption Growth 2013-2018 (Units)

Figure Canada Open Die Forging Press Value Growth 2013-2018 (\$ Millions)

Figure Mexico Open Die Forging Press Consumption Growth 2013-2018 (Units)

Figure Mexico Open Die Forging Press Value Growth 2013-2018 (\$ Millions)

Table APAC Open Die Forging Press Consumption by Countries (2013-2018) (Units)

Table APAC Open Die Forging Press Consumption Market Share by Countries (2013-2018)

Figure APAC Open Die Forging Press Consumption Market Share by Countries in 2017 Table APAC Open Die Forging Press Value by Countries (2013-2018) (\$ Millions)

Table APAC Open Die Forging Press Value Market Share by Countries (2013-2018)

Figure APAC Open Die Forging Press Value Market Share by Countries in 2017

Table APAC Open Die Forging Press Consumption by Type (2013-2018) (Units)

Table APAC Open Die Forging Press Consumption Market Share by Type (2013-2018)

Figure APAC Open Die Forging Press Consumption Market Share by Type in 2017



Table APAC Open Die Forging Press Consumption by Application (2013-2018) (Units) Table APAC Open Die Forging Press Consumption Market Share by Application (2013-2018)

Figure APAC Open Die Forging Press Consumption Market Share by Application in 2017

Figure China Open Die Forging Press Consumption Growth 2013-2018 (Units)

Figure China Open Die Forging Press Value Growth 2013-2018 (\$ Millions)

Figure Japan Open Die Forging Press Consumption Growth 2013-2018 (Units)

Figure Japan Open Die Forging Press Value Growth 2013-2018 (\$ Millions)

Figure Korea Open Die Forging Press Consumption Growth 2013-2018 (Units)

Figure Korea Open Die Forging Press Value Growth 2013-2018 (\$ Millions)

Figure Southeast Asia Open Die Forging Press Consumption Growth 2013-2018 (Units)

Figure Southeast Asia Open Die Forging Press Value Growth 2013-2018 (\$ Millions)

Figure India Open Die Forging Press Consumption Growth 2013-2018 (Units)

Figure India Open Die Forging Press Value Growth 2013-2018 (\$ Millions)

Figure Australia Open Die Forging Press Consumption Growth 2013-2018 (Units)

Figure Australia Open Die Forging Press Value Growth 2013-2018 (\$ Millions)

Table Europe Open Die Forging Press Consumption by Countries (2013-2018) (Units)

Table Europe Open Die Forging Press Consumption Market Share by Countries (2013-2018)

Figure Europe Open Die Forging Press Consumption Market Share by Countries in 2017

Table Europe Open Die Forging Press Value by Countries (2013-2018) (\$ Millions)

Table Europe Open Die Forging Press Value Market Share by Countries (2013-2018)

Figure Europe Open Die Forging Press Value Market Share by Countries in 2017

Table Europe Open Die Forging Press Consumption by Type (2013-2018) (Units)

Table Europe Open Die Forging Press Consumption Market Share by Type (2013-2018)

Figure Europe Open Die Forging Press Consumption Market Share by Type in 2017
Table Europe Open Die Forging Press Consumption by Application (2013-2018) (Units)
Table Europe Open Die Forging Press Consumption Market Share by Application (2013-2018)

Figure Europe Open Die Forging Press Consumption Market Share by Application in 2017

Figure Germany Open Die Forging Press Consumption Growth 2013-2018 (Units)

Figure Germany Open Die Forging Press Value Growth 2013-2018 (\$ Millions)

Figure France Open Die Forging Press Consumption Growth 2013-2018 (Units)

Figure France Open Die Forging Press Value Growth 2013-2018 (\$ Millions)

Figure UK Open Die Forging Press Consumption Growth 2013-2018 (Units)



Figure UK Open Die Forging Press Value Growth 2013-2018 (\$ Millions)

Figure Italy Open Die Forging Press Consumption Growth 2013-2018 (Units)

Figure Italy Open Die Forging Press Value Growth 2013-2018 (\$ Millions)

Figure Russia Open Die Forging Press Consumption Growth 2013-2018 (Units)

Figure Russia Open Die Forging Press Value Growth 2013-2018 (\$ Millions)

Figure Spain Open Die Forging Press Consumption Growth 2013-2018 (Units)

Figure Spain Open Die Forging Press Value Growth 2013-2018 (\$ Millions)

Table Middle East & Africa Open Die Forging Press Consumption by Countries (2013-2018) (Units)

Table Middle East & Africa Open Die Forging Press Consumption Market Share by Countries (2013-2018)

Figure Middle East & Africa Open Die Forging Press Consumption Market Share by Countries in 2017

Table Middle East & Africa Open Die Forging Press Value by Countries (2013-2018) (\$ Millions)

Table Middle East & Africa Open Die Forging Press Value Market Share by Countries (2013-2018)

Figure Middle East & Africa Open Die Forging Press Value Market Share by Countries in 2017

Table Middle East & Africa Open Die Forging Press Consumption by Type (2013-2018) (Units)

Table Middle East & Africa Open Die Forging Press Consumption Market Share by Type (2013-2018)

Figure Middle East & Africa Open Die Forging Press Consumption Market Share by Type in 2017

Table Middle East & Africa Open Die Forging Press Consumption by Application (2013-2018) (Units)

Table Middle East & Africa Open Die Forging Press Consumption Market Share by Application (2013-2018)

Figure Middle East & Africa Open Die Forging Press Consumption Market Share by Application in 2017

Figure Egypt Open Die Forging Press Consumption Growth 2013-2018 (Units)

Figure Egypt Open Die Forging Press Value Growth 2013-2018 (\$ Millions)

Figure South Africa Open Die Forging Press Consumption Growth 2013-2018 (Units)

Figure South Africa Open Die Forging Press Value Growth 2013-2018 (\$ Millions)

Figure Israel Open Die Forging Press Consumption Growth 2013-2018 (Units)

Figure Israel Open Die Forging Press Value Growth 2013-2018 (\$ Millions)

Figure Turkey Open Die Forging Press Consumption Growth 2013-2018 (Units)

Figure Turkey Open Die Forging Press Value Growth 2013-2018 (\$ Millions)



Figure GCC Countries Open Die Forging Press Consumption Growth 2013-2018 (Units)

Figure GCC Countries Open Die Forging Press Value Growth 2013-2018 (\$ Millions)

Table Open Die Forging Press Distributors List

Table Open Die Forging Press Customer List

Figure Global Open Die Forging Press Consumption Growth Rate Forecast (2018-2023) (Units)

Figure Global Open Die Forging Press Value Growth Rate Forecast (2018-2023) (\$ Millions)

Table Global Open Die Forging Press Consumption Forecast by Countries (2018-2023) (Units)

Table Global Open Die Forging Press Consumption Market Forecast by Regions Table Global Open Die Forging Press Value Forecast by Countries (2018-2023) (\$ Millions)

Table Global Open Die Forging Press Value Market Share Forecast by Regions

Figure Americas Open Die Forging Press Consumption 2018-2023 (Units)

Figure Americas Open Die Forging Press Value 2018-2023 (\$ Millions)

Figure APAC Open Die Forging Press Consumption 2018-2023 (Units)

Figure APAC Open Die Forging Press Value 2018-2023 (\$ Millions)

Figure Europe Open Die Forging Press Consumption 2018-2023 (Units)

Figure Europe Open Die Forging Press Value 2018-2023 (\$ Millions)

Figure Middle East & Africa Open Die Forging Press Consumption 2018-2023 (Units)

Figure Middle East & Africa Open Die Forging Press Value 2018-2023 (\$ Millions)

Figure United States Open Die Forging Press Consumption 2018-2023 (Units)

Figure United States Open Die Forging Press Value 2018-2023 (\$ Millions)

Figure Canada Open Die Forging Press Consumption 2018-2023 (Units)

Figure Canada Open Die Forging Press Value 2018-2023 (\$ Millions)

Figure Mexico Open Die Forging Press Consumption 2018-2023 (Units)

Figure Mexico Open Die Forging Press Value 2018-2023 (\$ Millions)

Figure Brazil Open Die Forging Press Consumption 2018-2023 (Units)

Figure Brazil Open Die Forging Press Value 2018-2023 (\$ Millions)

Figure China Open Die Forging Press Consumption 2018-2023 (Units)

Figure China Open Die Forging Press Value 2018-2023 (\$ Millions)

Figure Japan Open Die Forging Press Consumption 2018-2023 (Units)

Figure Japan Open Die Forging Press Value 2018-2023 (\$ Millions)

Figure Korea Open Die Forging Press Consumption 2018-2023 (Units)

Figure Korea Open Die Forging Press Value 2018-2023 (\$ Millions)

Figure Southeast Asia Open Die Forging Press Consumption 2018-2023 (Units)

Figure Southeast Asia Open Die Forging Press Value 2018-2023 (\$ Millions)

Figure India Open Die Forging Press Consumption 2018-2023 (Units)



Figure India Open Die Forging Press Value 2018-2023 (\$ Millions)

Figure Australia Open Die Forging Press Consumption 2018-2023 (Units)

Figure Australia Open Die Forging Press Value 2018-2023 (\$ Millions)

Figure Germany Open Die Forging Press Consumption 2018-2023 (Units)

Figure Germany Open Die Forging Press Value 2018-2023 (\$ Millions)

Figure France Open Die Forging Press Consumption 2018-2023 (Units)

Figure France Open Die Forging Press Value 2018-2023 (\$ Millions)

Figure UK Open Die Forging Press Consumption 2018-2023 (Units)

Figure UK Open Die Forging Press Value 2018-2023 (\$ Millions)

Figure Italy Open Die Forging Press Consumption 2018-2023 (Units)

Figure Italy Open Die Forging Press Value 2018-2023 (\$ Millions)

Figure Russia Open Die Forging Press Consumption 2018-2023 (Units)

Figure Russia Open Die Forging Press Value 2018-2023 (\$ Millions)

Figure Spain Open Die Forging Press Consumption 2018-2023 (Units)

Figure Spain Open Die Forging Press Value 2018-2023 (\$ Millions)

Figure Egypt Open Die Forging Press Consumption 2018-2023 (Units)

Figure Egypt Open Die Forging Press Value 2018-2023 (\$ Millions)

Figure South Africa Open Die Forging Press Consumption 2018-2023 (Units)

Figure South Africa Open Die Forging Press Value 2018-2023 (\$ Millions)

Figure Israel Open Die Forging Press Consumption 2018-2023 (Units)

Figure Israel Open Die Forging Press Value 2018-2023 (\$ Millions)

Figure Turkey Open Die Forging Press Consumption 2018-2023 (Units)

Figure Turkey Open Die Forging Press Value 2018-2023 (\$ Millions)

Figure GCC Countries Open Die Forging Press Consumption 2018-2023 (Units)

Figure GCC Countries Open Die Forging Press Value 2018-2023 (\$ Millions)

Table Global Open Die Forging Press Consumption Forecast by Type (2018-2023) (Units)

Table Global Open Die Forging Press Consumption Market Share Forecast by Type (2018-2023)

Table Global Open Die Forging Press Value Forecast by Type (2018-2023) (\$ Millions)

Table Global Open Die Forging Press Value Market Share Forecast by Type (2018-2023)

Table Global Open Die Forging Press Consumption Forecast by Application (2018-2023) (Units)

Table Global Open Die Forging Press Consumption Market Share Forecast by Application (2018-2023)

Table Global Open Die Forging Press Value Forecast by Application (2018-2023) (\$ Millions)

Table Global Open Die Forging Press Value Market Share Forecast by Application



(2018-2023)

Table Beckwood Basic Information, Manufacturing Base, Sales Area and Its Competitors

Table Beckwood Open Die Forging Press Sales, Revenue, Price and Gross Margin (2016-2018)

Figure Beckwood Open Die Forging Press Market Share (2016-2018)

Table Aida Basic Information, Manufacturing Base, Sales Area and Its Competitors Table Aida Open Die Forging Press Sales, Revenue, Price and Gross Margin (2016-2018)

Figure Aida Open Die Forging Press Market Share (2016-2018)

Table SMS Basic Information, Manufacturing Base, Sales Area and Its Competitors Table SMS Open Die Forging Press Sales, Revenue, Price and Gross Margin (2016-2018)

Figure SMS Open Die Forging Press Market Share (2016-2018)

Table Ajax Basic Information, Manufacturing Base, Sales Area and Its Competitors Table Ajax Open Die Forging Press Sales, Revenue, Price and Gross Margin (2016-2018)

Figure Ajax Open Die Forging Press Market Share (2016-2018)

Table China National Erzhong Group Basic Information, Manufacturing Base, Sales Area and Its Competitors

Table China National Erzhong Group Open Die Forging Press Sales, Revenue, Price and Gross Margin (2016-2018)

Figure China National Erzhong Group Open Die Forging Press Market Share (2016-2018)

Table Erie Basic Information, Manufacturing Base, Sales Area and Its Competitors Table Erie Open Die Forging Press Sales, Revenue, Price and Gross Margin (2016-2018)

Figure Erie Open Die Forging Press Market Share (2016-2018)

Table Fagor Arrasate Basic Information, Manufacturing Base, Sales Area and Its Competitors

Table Fagor Arrasate Open Die Forging Press Sales, Revenue, Price and Gross Margin (2016-2018)

Figure Fagor Arrasate Open Die Forging Press Market Share (2016-2018)

Table First Heavy Basic Information, Manufacturing Base, Sales Area and Its Competitors

Table First Heavy Open Die Forging Press Sales, Revenue, Price and Gross Margin (2016-2018)

Figure First Heavy Open Die Forging Press Market Share (2016-2018)

Table J&H Basic Information, Manufacturing Base, Sales Area and Its Competitors



Table J&H Open Die Forging Press Sales, Revenue, Price and Gross Margin (2016-2018)

Figure J&H Open Die Forging Press Market Share (2016-2018)

Table Komatsu Basic Information, Manufacturing Base, Sales Area and Its Competitors Table Komatsu Open Die Forging Press Sales, Revenue, Price and Gross Margin (2016-2018)

Figure Komatsu Open Die Forging Press Market Share (2016-2018)

Table Kurimoto Basic Information, Manufacturing Base, Sales Area and Its Competitors Table Lasco Basic Information, Manufacturing Base, Sales Area and Its Competitors Table Mitsubishi Basic Information, Manufacturing Base, Sales Area and Its Competitors

Table NHI Basic Information, Manufacturing Base, Sales Area and Its Competitors Table Qingdao Yiyou Basic Information, Manufacturing Base, Sales Area and Its Competitors

Table Schuler Basic Information, Manufacturing Base, Sales Area and Its Competitors Table Stamtec Basic Information, Manufacturing Base, Sales Area and Its Competitors Table Sumitomo Basic Information, Manufacturing Base, Sales Area and Its Competitors

Table TMP Basic Information, Manufacturing Base, Sales Area and Its Competitors
Table Yadon Basic Information, Manufacturing Base, Sales Area and Its Competitors
Table Santec Group Basic Information, Manufacturing Base, Sales Area and Its
Competitors

Table Macrodyne Technologies Basic Information, Manufacturing Base, Sales Area and Its Competitors

Table Ficep Group Basic Information, Manufacturing Base, Sales Area and Its Competitors



# I would like to order

Product name: Global Open Die Forging Press Market Growth 2018-2023

Product link: <a href="https://marketpublishers.com/r/GEC203EF467EN.html">https://marketpublishers.com/r/GEC203EF467EN.html</a>

Price: US\$ 3,660.00 (Single User License / Electronic Delivery)

If you want to order Corporate License or Hard Copy, please, contact our Customer

Service:

info@marketpublishers.com

# **Payment**

To pay by Credit Card (Visa, MasterCard, American Express, PayPal), please, click button on product page <a href="https://marketpublishers.com/r/GEC203EF467EN.html">https://marketpublishers.com/r/GEC203EF467EN.html</a>

To pay by Wire Transfer, please, fill in your contact details in the form below:

First name:		
Last name:		
Email:		
Company:		
Address:		
City:		
Zip code:		
Country:		
Tel:		
Fax:		
Your message:		
	**All fields are required	
	Custumer signature	

Please, note that by ordering from marketpublishers.com you are agreeing to our Terms & Conditions at <a href="https://marketpublishers.com/docs/terms.html">https://marketpublishers.com/docs/terms.html</a>

To place an order via fax simply print this form, fill in the information below and fax the completed form to +44 20 7900 3970