

Global One-Way Spot Expander Market Growth 2023-2029

https://marketpublishers.com/r/G247E70B47BAEN.html

Date: June 2023

Pages: 115

Price: US\$ 3,660.00 (Single User License)

ID: G247E70B47BAEN

Abstracts

The report requires updating with new data and is sent in 48 hours after order is placed.

The global One-Way Spot Expander market size is projected to grow from US\$ million in 2022 to US\$ million in 2029; it is expected to grow at a CAGR of % from 2023 to 2029.

United States market for One-Way Spot Expander is estimated to increase from US\$ million in 2022 to US\$ million by 2029, at a CAGR of % from 2023 through 2029.

China market for One-Way Spot Expander is estimated to increase from US\$ million in 2022 to US\$ million by 2029, at a CAGR of % from 2023 through 2029.

Europe market for One-Way Spot Expander is estimated to increase from US\$ million in 2022 to US\$ million by 2029, at a CAGR of % from 2023 through 2029.

Global key One-Way Spot Expander players cover Thorlabs, Newport Corporation, Lumentum Holdings Inc., Fujitsu Optical Components, Oclaro, Inc., Finisar Corporation, JDS Uniphase Corporation, Ciena Corporation and Fujikura Ltd., etc. In terms of revenue, the global two largest companies occupied for a share nearly % in 2022.

A unidirectional spot expander is an optical component used to expand a unidirectional spot into a multi-directional spot. It usually consists of a lens and a prism. The lens is used to focus the light, and the prism is used to disperse the light, so that the spot can be expanded into multiple directions. The working principle of the one-way spot expander is to focus the one-way light into one point through the lens, and then spread the point into multiple directions through the prism. Due to the different refraction angles



of the prisms, the light rays in different directions will have different deflection angles, thereby realizing the expansion of the light spot. By adjusting the parameters of the lens and prism, the expansion degree and direction of the light spot can be controlled. Unidirectional spot expanders are widely used in laser processing, optical measurement, optical communication and other fields. It can expand the unidirectional laser spot into multiple directions, so that the laser can cover a larger area, thereby improving processing efficiency and measurement accuracy. At the same time, the unidirectional spot expander can also be used in optical communication systems to expand unidirectional optical signals into multiple directions, improving the reliability and stability of signal transmission.

LPI (LP Information)' newest research report, the "One-Way Spot Expander Industry Forecast" looks at past sales and reviews total world One-Way Spot Expander sales in 2022, providing a comprehensive analysis by region and market sector of projected One-Way Spot Expander sales for 2023 through 2029. With One-Way Spot Expander sales broken down by region, market sector and sub-sector, this report provides a detailed analysis in US\$ millions of the world One-Way Spot Expander industry.

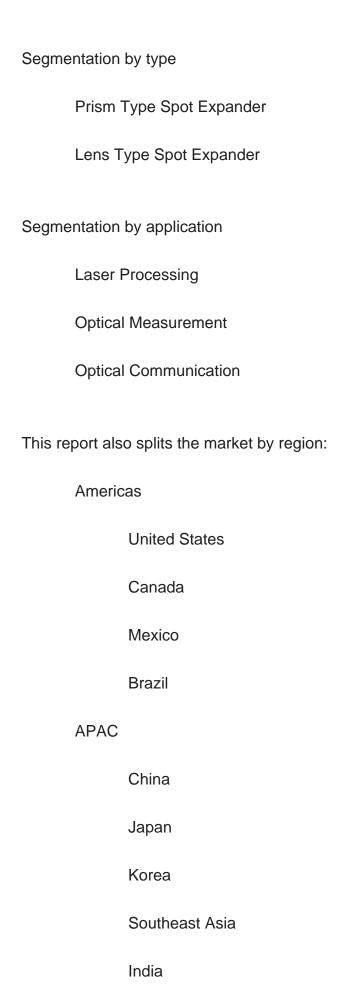
This Insight Report provides a comprehensive analysis of the global One-Way Spot Expander landscape and highlights key trends related to product segmentation, company formation, revenue, and market share, latest development, and M&A activity. This report also analyzes the strategies of leading global companies with a focus on One-Way Spot Expander portfolios and capabilities, market entry strategies, market positions, and geographic footprints, to better understand these firms' unique position in an accelerating global One-Way Spot Expander market.

This Insight Report evaluates the key market trends, drivers, and affecting factors shaping the global outlook for One-Way Spot Expander and breaks down the forecast by type, by application, geography, and market size to highlight emerging pockets of opportunity. With a transparent methodology based on hundreds of bottom-up qualitative and quantitative market inputs, this study forecast offers a highly nuanced view of the current state and future trajectory in the global One-Way Spot Expander.

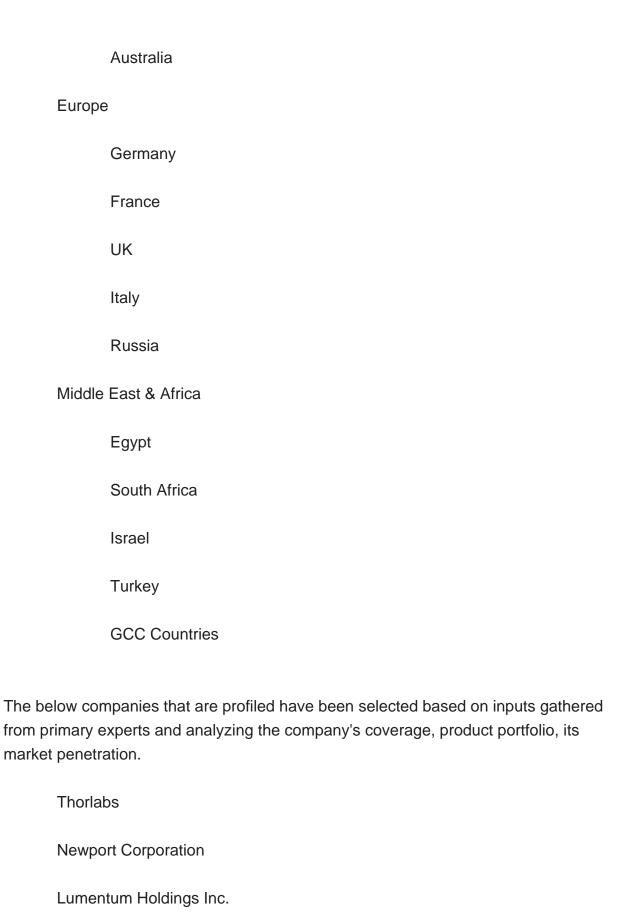
This report presents a comprehensive overview, market shares, and growth opportunities of One-Way Spot Expander market by product type, application, key manufacturers and key regions and countries.

Market Segmentation:



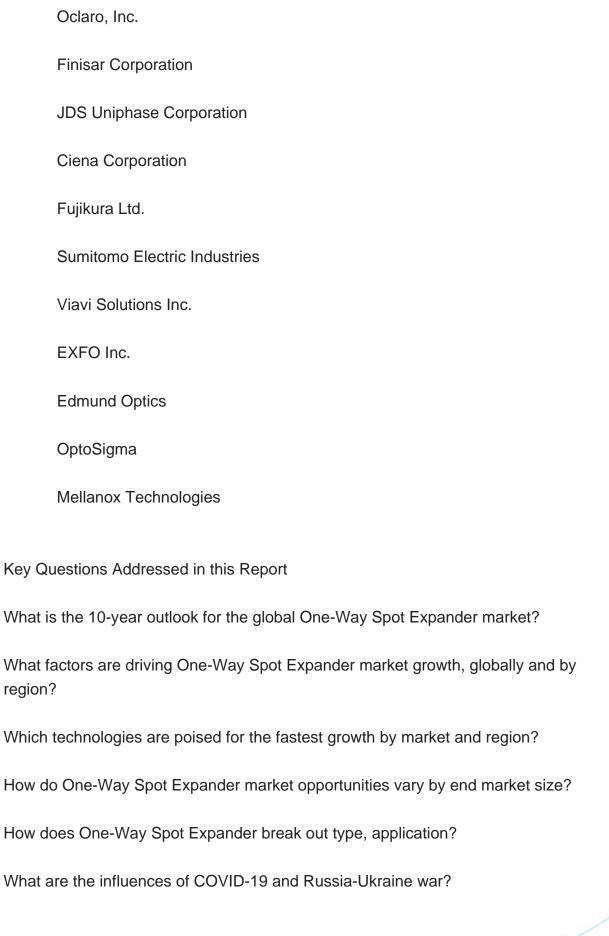






Fujitsu Optical Components







Contents

1 SCOPE OF THE REPORT

- 1.1 Market Introduction
- 1.2 Years Considered
- 1.3 Research Objectives
- 1.4 Market Research Methodology
- 1.5 Research Process and Data Source
- 1.6 Economic Indicators
- 1.7 Currency Considered
- 1.8 Market Estimation Caveats

2 EXECUTIVE SUMMARY

- 2.1 World Market Overview
- 2.1.1 Global One-Way Spot Expander Annual Sales 2018-2029
- 2.1.2 World Current & Future Analysis for One-Way Spot Expander by Geographic Region, 2018, 2022 & 2029
- 2.1.3 World Current & Future Analysis for One-Way Spot Expander by Country/Region, 2018, 2022 & 2029
- 2.2 One-Way Spot Expander Segment by Type
 - 2.2.1 Prism Type Spot Expander
 - 2.2.2 Lens Type Spot Expander
- 2.3 One-Way Spot Expander Sales by Type
 - 2.3.1 Global One-Way Spot Expander Sales Market Share by Type (2018-2023)
- 2.3.2 Global One-Way Spot Expander Revenue and Market Share by Type (2018-2023)
- 2.3.3 Global One-Way Spot Expander Sale Price by Type (2018-2023)
- 2.4 One-Way Spot Expander Segment by Application
 - 2.4.1 Laser Processing
 - 2.4.2 Optical Measurement
 - 2.4.3 Optical Communication
- 2.5 One-Way Spot Expander Sales by Application
 - 2.5.1 Global One-Way Spot Expander Sale Market Share by Application (2018-2023)
- 2.5.2 Global One-Way Spot Expander Revenue and Market Share by Application (2018-2023)
 - 2.5.3 Global One-Way Spot Expander Sale Price by Application (2018-2023)



3 GLOBAL ONE-WAY SPOT EXPANDER BY COMPANY

- 3.1 Global One-Way Spot Expander Breakdown Data by Company
 - 3.1.1 Global One-Way Spot Expander Annual Sales by Company (2018-2023)
- 3.1.2 Global One-Way Spot Expander Sales Market Share by Company (2018-2023)
- 3.2 Global One-Way Spot Expander Annual Revenue by Company (2018-2023)
 - 3.2.1 Global One-Way Spot Expander Revenue by Company (2018-2023)
- 3.2.2 Global One-Way Spot Expander Revenue Market Share by Company (2018-2023)
- 3.3 Global One-Way Spot Expander Sale Price by Company
- 3.4 Key Manufacturers One-Way Spot Expander Producing Area Distribution, Sales Area, Product Type
 - 3.4.1 Key Manufacturers One-Way Spot Expander Product Location Distribution
 - 3.4.2 Players One-Way Spot Expander Products Offered
- 3.5 Market Concentration Rate Analysis
 - 3.5.1 Competition Landscape Analysis
 - 3.5.2 Concentration Ratio (CR3, CR5 and CR10) & (2018-2023)
- 3.6 New Products and Potential Entrants
- 3.7 Mergers & Acquisitions, Expansion

4 WORLD HISTORIC REVIEW FOR ONE-WAY SPOT EXPANDER BY GEOGRAPHIC REGION

- 4.1 World Historic One-Way Spot Expander Market Size by Geographic Region (2018-2023)
- 4.1.1 Global One-Way Spot Expander Annual Sales by Geographic Region (2018-2023)
- 4.1.2 Global One-Way Spot Expander Annual Revenue by Geographic Region (2018-2023)
- 4.2 World Historic One-Way Spot Expander Market Size by Country/Region (2018-2023)
 - 4.2.1 Global One-Way Spot Expander Annual Sales by Country/Region (2018-2023)
- 4.2.2 Global One-Way Spot Expander Annual Revenue by Country/Region (2018-2023)
- 4.3 Americas One-Way Spot Expander Sales Growth
- 4.4 APAC One-Way Spot Expander Sales Growth
- 4.5 Europe One-Way Spot Expander Sales Growth
- 4.6 Middle East & Africa One-Way Spot Expander Sales Growth



5 AMERICAS

- 5.1 Americas One-Way Spot Expander Sales by Country
 - 5.1.1 Americas One-Way Spot Expander Sales by Country (2018-2023)
 - 5.1.2 Americas One-Way Spot Expander Revenue by Country (2018-2023)
- 5.2 Americas One-Way Spot Expander Sales by Type
- 5.3 Americas One-Way Spot Expander Sales by Application
- 5.4 United States
- 5.5 Canada
- 5.6 Mexico
- 5.7 Brazil

6 APAC

- 6.1 APAC One-Way Spot Expander Sales by Region
 - 6.1.1 APAC One-Way Spot Expander Sales by Region (2018-2023)
 - 6.1.2 APAC One-Way Spot Expander Revenue by Region (2018-2023)
- 6.2 APAC One-Way Spot Expander Sales by Type
- 6.3 APAC One-Way Spot Expander Sales by Application
- 6.4 China
- 6.5 Japan
- 6.6 South Korea
- 6.7 Southeast Asia
- 6.8 India
- 6.9 Australia
- 6.10 China Taiwan

7 EUROPE

- 7.1 Europe One-Way Spot Expander by Country
 - 7.1.1 Europe One-Way Spot Expander Sales by Country (2018-2023)
 - 7.1.2 Europe One-Way Spot Expander Revenue by Country (2018-2023)
- 7.2 Europe One-Way Spot Expander Sales by Type
- 7.3 Europe One-Way Spot Expander Sales by Application
- 7.4 Germany
- 7.5 France
- 7.6 UK
- 7.7 Italy
- 7.8 Russia



8 MIDDLE EAST & AFRICA

- 8.1 Middle East & Africa One-Way Spot Expander by Country
 - 8.1.1 Middle East & Africa One-Way Spot Expander Sales by Country (2018-2023)
 - 8.1.2 Middle East & Africa One-Way Spot Expander Revenue by Country (2018-2023)
- 8.2 Middle East & Africa One-Way Spot Expander Sales by Type
- 8.3 Middle East & Africa One-Way Spot Expander Sales by Application
- 8.4 Egypt
- 8.5 South Africa
- 8.6 Israel
- 8.7 Turkey
- 8.8 GCC Countries

9 MARKET DRIVERS, CHALLENGES AND TRENDS

- 9.1 Market Drivers & Growth Opportunities
- 9.2 Market Challenges & Risks
- 9.3 Industry Trends

10 MANUFACTURING COST STRUCTURE ANALYSIS

- 10.1 Raw Material and Suppliers
- 10.2 Manufacturing Cost Structure Analysis of One-Way Spot Expander
- 10.3 Manufacturing Process Analysis of One-Way Spot Expander
- 10.4 Industry Chain Structure of One-Way Spot Expander

11 MARKETING, DISTRIBUTORS AND CUSTOMER

- 11.1 Sales Channel
 - 11.1.1 Direct Channels
- 11.1.2 Indirect Channels
- 11.2 One-Way Spot Expander Distributors
- 11.3 One-Way Spot Expander Customer

12 WORLD FORECAST REVIEW FOR ONE-WAY SPOT EXPANDER BY GEOGRAPHIC REGION

12.1 Global One-Way Spot Expander Market Size Forecast by Region



- 12.1.1 Global One-Way Spot Expander Forecast by Region (2024-2029)
- 12.1.2 Global One-Way Spot Expander Annual Revenue Forecast by Region (2024-2029)
- 12.2 Americas Forecast by Country
- 12.3 APAC Forecast by Region
- 12.4 Europe Forecast by Country
- 12.5 Middle East & Africa Forecast by Country
- 12.6 Global One-Way Spot Expander Forecast by Type
- 12.7 Global One-Way Spot Expander Forecast by Application

13 KEY PLAYERS ANALYSIS

- 13.1 Thorlabs
 - 13.1.1 Thorlabs Company Information
 - 13.1.2 Thorlabs One-Way Spot Expander Product Portfolios and Specifications
- 13.1.3 Thorlabs One-Way Spot Expander Sales, Revenue, Price and Gross Margin (2018-2023)
 - 13.1.4 Thorlabs Main Business Overview
 - 13.1.5 Thorlabs Latest Developments
- 13.2 Newport Corporation
 - 13.2.1 Newport Corporation Company Information
- 13.2.2 Newport Corporation One-Way Spot Expander Product Portfolios and Specifications
- 13.2.3 Newport Corporation One-Way Spot Expander Sales, Revenue, Price and Gross Margin (2018-2023)
 - 13.2.4 Newport Corporation Main Business Overview
 - 13.2.5 Newport Corporation Latest Developments
- 13.3 Lumentum Holdings Inc.
 - 13.3.1 Lumentum Holdings Inc. Company Information
- 13.3.2 Lumentum Holdings Inc. One-Way Spot Expander Product Portfolios and Specifications
- 13.3.3 Lumentum Holdings Inc. One-Way Spot Expander Sales, Revenue, Price and Gross Margin (2018-2023)
 - 13.3.4 Lumentum Holdings Inc. Main Business Overview
 - 13.3.5 Lumentum Holdings Inc. Latest Developments
- 13.4 Fujitsu Optical Components
 - 13.4.1 Fujitsu Optical Components Company Information
- 13.4.2 Fujitsu Optical Components One-Way Spot Expander Product Portfolios and Specifications



- 13.4.3 Fujitsu Optical Components One-Way Spot Expander Sales, Revenue, Price and Gross Margin (2018-2023)
 - 13.4.4 Fujitsu Optical Components Main Business Overview
 - 13.4.5 Fujitsu Optical Components Latest Developments
- 13.5 Oclaro, Inc.
 - 13.5.1 Oclaro, Inc. Company Information
 - 13.5.2 Oclaro, Inc. One-Way Spot Expander Product Portfolios and Specifications
- 13.5.3 Oclaro, Inc. One-Way Spot Expander Sales, Revenue, Price and Gross Margin (2018-2023)
 - 13.5.4 Oclaro, Inc. Main Business Overview
 - 13.5.5 Oclaro, Inc. Latest Developments
- 13.6 Finisar Corporation
 - 13.6.1 Finisar Corporation Company Information
- 13.6.2 Finisar Corporation One-Way Spot Expander Product Portfolios and Specifications
- 13.6.3 Finisar Corporation One-Way Spot Expander Sales, Revenue, Price and Gross Margin (2018-2023)
 - 13.6.4 Finisar Corporation Main Business Overview
 - 13.6.5 Finisar Corporation Latest Developments
- 13.7 JDS Uniphase Corporation
 - 13.7.1 JDS Uniphase Corporation Company Information
- 13.7.2 JDS Uniphase Corporation One-Way Spot Expander Product Portfolios and Specifications
- 13.7.3 JDS Uniphase Corporation One-Way Spot Expander Sales, Revenue, Price and Gross Margin (2018-2023)
 - 13.7.4 JDS Uniphase Corporation Main Business Overview
 - 13.7.5 JDS Uniphase Corporation Latest Developments
- 13.8 Ciena Corporation
 - 13.8.1 Ciena Corporation Company Information
- 13.8.2 Ciena Corporation One-Way Spot Expander Product Portfolios and Specifications
- 13.8.3 Ciena Corporation One-Way Spot Expander Sales, Revenue, Price and Gross Margin (2018-2023)
 - 13.8.4 Ciena Corporation Main Business Overview
 - 13.8.5 Ciena Corporation Latest Developments
- 13.9 Fujikura Ltd.
 - 13.9.1 Fujikura Ltd. Company Information
- 13.9.2 Fujikura Ltd. One-Way Spot Expander Product Portfolios and Specifications
- 13.9.3 Fujikura Ltd. One-Way Spot Expander Sales, Revenue, Price and Gross Margin



(2018-2023)

- 13.9.4 Fujikura Ltd. Main Business Overview
- 13.9.5 Fujikura Ltd. Latest Developments
- 13.10 Sumitomo Electric Industries
 - 13.10.1 Sumitomo Electric Industries Company Information
- 13.10.2 Sumitomo Electric Industries One-Way Spot Expander Product Portfolios and Specifications
- 13.10.3 Sumitomo Electric Industries One-Way Spot Expander Sales, Revenue, Price and Gross Margin (2018-2023)
 - 13.10.4 Sumitomo Electric Industries Main Business Overview
 - 13.10.5 Sumitomo Electric Industries Latest Developments
- 13.11 Viavi Solutions Inc.
 - 13.11.1 Viavi Solutions Inc. Company Information
- 13.11.2 Viavi Solutions Inc. One-Way Spot Expander Product Portfolios and Specifications
- 13.11.3 Viavi Solutions Inc. One-Way Spot Expander Sales, Revenue, Price and Gross Margin (2018-2023)
 - 13.11.4 Viavi Solutions Inc. Main Business Overview
 - 13.11.5 Viavi Solutions Inc. Latest Developments
- 13.12 EXFO Inc.
 - 13.12.1 EXFO Inc. Company Information
 - 13.12.2 EXFO Inc. One-Way Spot Expander Product Portfolios and Specifications
- 13.12.3 EXFO Inc. One-Way Spot Expander Sales, Revenue, Price and Gross Margin (2018-2023)
 - 13.12.4 EXFO Inc. Main Business Overview
 - 13.12.5 EXFO Inc. Latest Developments
- 13.13 Edmund Optics
 - 13.13.1 Edmund Optics Company Information
 - 13.13.2 Edmund Optics One-Way Spot Expander Product Portfolios and Specifications
- 13.13.3 Edmund Optics One-Way Spot Expander Sales, Revenue, Price and Gross Margin (2018-2023)
 - 13.13.4 Edmund Optics Main Business Overview
 - 13.13.5 Edmund Optics Latest Developments
- 13.14 OptoSigma
 - 13.14.1 OptoSigma Company Information
 - 13.14.2 OptoSigma One-Way Spot Expander Product Portfolios and Specifications
- 13.14.3 OptoSigma One-Way Spot Expander Sales, Revenue, Price and Gross Margin (2018-2023)
 - 13.14.4 OptoSigma Main Business Overview



- 13.14.5 OptoSigma Latest Developments
- 13.15 Mellanox Technologies
 - 13.15.1 Mellanox Technologies Company Information
- 13.15.2 Mellanox Technologies One-Way Spot Expander Product Portfolios and Specifications
- 13.15.3 Mellanox Technologies One-Way Spot Expander Sales, Revenue, Price and Gross Margin (2018-2023)
 - 13.15.4 Mellanox Technologies Main Business Overview
 - 13.15.5 Mellanox Technologies Latest Developments

14 RESEARCH FINDINGS AND CONCLUSION



List Of Tables

LIST OF TABLES

- Table 1. One-Way Spot Expander Annual Sales CAGR by Geographic Region (2018, 2022 & 2029) & (\$ millions)
- Table 2. One-Way Spot Expander Annual Sales CAGR by Country/Region (2018, 2022 & 2029) & (\$ millions)
- Table 3. Major Players of Prism Type Spot Expander
- Table 4. Major Players of Lens Type Spot Expander
- Table 5. Global One-Way Spot Expander Sales by Type (2018-2023) & (K Units)
- Table 6. Global One-Way Spot Expander Sales Market Share by Type (2018-2023)
- Table 7. Global One-Way Spot Expander Revenue by Type (2018-2023) & (\$ million)
- Table 8. Global One-Way Spot Expander Revenue Market Share by Type (2018-2023)
- Table 9. Global One-Way Spot Expander Sale Price by Type (2018-2023) & (US\$/Unit)
- Table 10. Global One-Way Spot Expander Sales by Application (2018-2023) & (K Units)
- Table 11. Global One-Way Spot Expander Sales Market Share by Application (2018-2023)
- Table 12. Global One-Way Spot Expander Revenue by Application (2018-2023)
- Table 13. Global One-Way Spot Expander Revenue Market Share by Application (2018-2023)
- Table 14. Global One-Way Spot Expander Sale Price by Application (2018-2023) & (US\$/Unit)
- Table 15. Global One-Way Spot Expander Sales by Company (2018-2023) & (K Units)
- Table 16. Global One-Way Spot Expander Sales Market Share by Company (2018-2023)
- Table 17. Global One-Way Spot Expander Revenue by Company (2018-2023) (\$ Millions)
- Table 18. Global One-Way Spot Expander Revenue Market Share by Company (2018-2023)
- Table 19. Global One-Way Spot Expander Sale Price by Company (2018-2023) & (US\$/Unit)
- Table 20. Key Manufacturers One-Way Spot Expander Producing Area Distribution and Sales Area
- Table 21. Players One-Way Spot Expander Products Offered
- Table 22. One-Way Spot Expander Concentration Ratio (CR3, CR5 and CR10) & (2018-2023)
- Table 23. New Products and Potential Entrants
- Table 24. Mergers & Acquisitions, Expansion



- Table 25. Global One-Way Spot Expander Sales by Geographic Region (2018-2023) & (K Units)
- Table 26. Global One-Way Spot Expander Sales Market Share Geographic Region (2018-2023)
- Table 27. Global One-Way Spot Expander Revenue by Geographic Region (2018-2023) & (\$ millions)
- Table 28. Global One-Way Spot Expander Revenue Market Share by Geographic Region (2018-2023)
- Table 29. Global One-Way Spot Expander Sales by Country/Region (2018-2023) & (K Units)
- Table 30. Global One-Way Spot Expander Sales Market Share by Country/Region (2018-2023)
- Table 31. Global One-Way Spot Expander Revenue by Country/Region (2018-2023) & (\$ millions)
- Table 32. Global One-Way Spot Expander Revenue Market Share by Country/Region (2018-2023)
- Table 33. Americas One-Way Spot Expander Sales by Country (2018-2023) & (K Units)
- Table 34. Americas One-Way Spot Expander Sales Market Share by Country (2018-2023)
- Table 35. Americas One-Way Spot Expander Revenue by Country (2018-2023) & (\$ Millions)
- Table 36. Americas One-Way Spot Expander Revenue Market Share by Country (2018-2023)
- Table 37. Americas One-Way Spot Expander Sales by Type (2018-2023) & (K Units)
- Table 38. Americas One-Way Spot Expander Sales by Application (2018-2023) & (K Units)
- Table 39. APAC One-Way Spot Expander Sales by Region (2018-2023) & (K Units)
- Table 40. APAC One-Way Spot Expander Sales Market Share by Region (2018-2023)
- Table 41. APAC One-Way Spot Expander Revenue by Region (2018-2023) & (\$ Millions)
- Table 42. APAC One-Way Spot Expander Revenue Market Share by Region (2018-2023)
- Table 43. APAC One-Way Spot Expander Sales by Type (2018-2023) & (K Units)
- Table 44. APAC One-Way Spot Expander Sales by Application (2018-2023) & (K Units)
- Table 45. Europe One-Way Spot Expander Sales by Country (2018-2023) & (K Units)
- Table 46. Europe One-Way Spot Expander Sales Market Share by Country (2018-2023)
- Table 47. Europe One-Way Spot Expander Revenue by Country (2018-2023) & (\$ Millions)
- Table 48. Europe One-Way Spot Expander Revenue Market Share by Country



(2018-2023)

Table 49. Europe One-Way Spot Expander Sales by Type (2018-2023) & (K Units)

Table 50. Europe One-Way Spot Expander Sales by Application (2018-2023) & (K Units)

Table 51. Middle East & Africa One-Way Spot Expander Sales by Country (2018-2023) & (K Units)

Table 52. Middle East & Africa One-Way Spot Expander Sales Market Share by Country (2018-2023)

Table 53. Middle East & Africa One-Way Spot Expander Revenue by Country (2018-2023) & (\$ Millions)

Table 54. Middle East & Africa One-Way Spot Expander Revenue Market Share by Country (2018-2023)

Table 55. Middle East & Africa One-Way Spot Expander Sales by Type (2018-2023) & (K Units)

Table 56. Middle East & Africa One-Way Spot Expander Sales by Application (2018-2023) & (K Units)

Table 57. Key Market Drivers & Growth Opportunities of One-Way Spot Expander

Table 58. Key Market Challenges & Risks of One-Way Spot Expander

Table 59. Key Industry Trends of One-Way Spot Expander

Table 60. One-Way Spot Expander Raw Material

Table 61. Key Suppliers of Raw Materials

Table 62. One-Way Spot Expander Distributors List

Table 63. One-Way Spot Expander Customer List

Table 64. Global One-Way Spot Expander Sales Forecast by Region (2024-2029) & (K Units)

Table 65. Global One-Way Spot Expander Revenue Forecast by Region (2024-2029) & (\$ millions)

Table 66. Americas One-Way Spot Expander Sales Forecast by Country (2024-2029) & (K Units)

Table 67. Americas One-Way Spot Expander Revenue Forecast by Country (2024-2029) & (\$ millions)

Table 68. APAC One-Way Spot Expander Sales Forecast by Region (2024-2029) & (K Units)

Table 69. APAC One-Way Spot Expander Revenue Forecast by Region (2024-2029) & (\$ millions)

Table 70. Europe One-Way Spot Expander Sales Forecast by Country (2024-2029) & (K Units)

Table 71. Europe One-Way Spot Expander Revenue Forecast by Country (2024-2029) & (\$ millions)



Table 72. Middle East & Africa One-Way Spot Expander Sales Forecast by Country (2024-2029) & (K Units)

Table 73. Middle East & Africa One-Way Spot Expander Revenue Forecast by Country (2024-2029) & (\$ millions)

Table 74. Global One-Way Spot Expander Sales Forecast by Type (2024-2029) & (K Units)

Table 75. Global One-Way Spot Expander Revenue Forecast by Type (2024-2029) & (\$ Millions)

Table 76. Global One-Way Spot Expander Sales Forecast by Application (2024-2029) & (K Units)

Table 77. Global One-Way Spot Expander Revenue Forecast by Application (2024-2029) & (\$ Millions)

Table 78. Thorlabs Basic Information, One-Way Spot Expander Manufacturing Base, Sales Area and Its Competitors

Table 79. Thorlabs One-Way Spot Expander Product Portfolios and Specifications

Table 80. Thorlabs One-Way Spot Expander Sales (K Units), Revenue (\$ Million), Price (US\$/Unit) and Gross Margin (2018-2023)

Table 81. Thorlabs Main Business

Table 82. Thorlabs Latest Developments

Table 83. Newport Corporation Basic Information, One-Way Spot Expander Manufacturing Base, Sales Area and Its Competitors

Table 84. Newport Corporation One-Way Spot Expander Product Portfolios and Specifications

Table 85. Newport Corporation One-Way Spot Expander Sales (K Units), Revenue (\$ Million), Price (US\$/Unit) and Gross Margin (2018-2023)

Table 86. Newport Corporation Main Business

Table 87. Newport Corporation Latest Developments

Table 88. Lumentum Holdings Inc. Basic Information, One-Way Spot Expander Manufacturing Base, Sales Area and Its Competitors

Table 89. Lumentum Holdings Inc. One-Way Spot Expander Product Portfolios and Specifications

Table 90. Lumentum Holdings Inc. One-Way Spot Expander Sales (K Units), Revenue (\$ Million), Price (US\$/Unit) and Gross Margin (2018-2023)

Table 91. Lumentum Holdings Inc. Main Business

Table 92. Lumentum Holdings Inc. Latest Developments

Table 93. Fujitsu Optical Components Basic Information, One-Way Spot Expander Manufacturing Base, Sales Area and Its Competitors

Table 94. Fujitsu Optical Components One-Way Spot Expander Product Portfolios and Specifications



Table 95. Fujitsu Optical Components One-Way Spot Expander Sales (K Units),

Revenue (\$ Million), Price (US\$/Unit) and Gross Margin (2018-2023)

Table 96. Fujitsu Optical Components Main Business

Table 97. Fujitsu Optical Components Latest Developments

Table 98. Oclaro, Inc. Basic Information, One-Way Spot Expander Manufacturing Base, Sales Area and Its Competitors

Table 99. Oclaro, Inc. One-Way Spot Expander Product Portfolios and Specifications

Table 100. Oclaro, Inc. One-Way Spot Expander Sales (K Units), Revenue (\$ Million),

Price (US\$/Unit) and Gross Margin (2018-2023)

Table 101. Oclaro, Inc. Main Business

Table 102. Oclaro, Inc. Latest Developments

Table 103. Finisar Corporation Basic Information, One-Way Spot Expander

Manufacturing Base, Sales Area and Its Competitors

Table 104. Finisar Corporation One-Way Spot Expander Product Portfolios and Specifications

Table 105. Finisar Corporation One-Way Spot Expander Sales (K Units), Revenue (\$

Million), Price (US\$/Unit) and Gross Margin (2018-2023)

Table 106. Finisar Corporation Main Business

Table 107. Finisar Corporation Latest Developments

Table 108. JDS Uniphase Corporation Basic Information, One-Way Spot Expander

Manufacturing Base, Sales Area and Its Competitors

Table 109. JDS Uniphase Corporation One-Way Spot Expander Product Portfolios and Specifications

Table 110. JDS Uniphase Corporation One-Way Spot Expander Sales (K Units),

Revenue (\$ Million), Price (US\$/Unit) and Gross Margin (2018-2023)

Table 111. JDS Uniphase Corporation Main Business

Table 112. JDS Uniphase Corporation Latest Developments

Table 113. Ciena Corporation Basic Information, One-Way Spot Expander

Manufacturing Base, Sales Area and Its Competitors

Table 114. Ciena Corporation One-Way Spot Expander Product Portfolios and Specifications

Table 115. Ciena Corporation One-Way Spot Expander Sales (K Units), Revenue (\$

Million), Price (US\$/Unit) and Gross Margin (2018-2023)

Table 116. Ciena Corporation Main Business

Table 117. Ciena Corporation Latest Developments

Table 118. Fujikura Ltd. Basic Information, One-Way Spot Expander Manufacturing

Base, Sales Area and Its Competitors

Table 119. Fujikura Ltd. One-Way Spot Expander Product Portfolios and Specifications

Table 120. Fujikura Ltd. One-Way Spot Expander Sales (K Units), Revenue (\$ Million),



Price (US\$/Unit) and Gross Margin (2018-2023)

Table 121. Fujikura Ltd. Main Business

Table 122. Fujikura Ltd. Latest Developments

Table 123. Sumitomo Electric Industries Basic Information, One-Way Spot Expander Manufacturing Base, Sales Area and Its Competitors

Table 124. Sumitomo Electric Industries One-Way Spot Expander Product Portfolios and Specifications

Table 125. Sumitomo Electric Industries One-Way Spot Expander Sales (K Units),

Revenue (\$ Million), Price (US\$/Unit) and Gross Margin (2018-2023)

Table 126. Sumitomo Electric Industries Main Business

Table 127. Sumitomo Electric Industries Latest Developments

Table 128. Viavi Solutions Inc. Basic Information, One-Way Spot Expander

Manufacturing Base, Sales Area and Its Competitors

Table 129. Viavi Solutions Inc. One-Way Spot Expander Product Portfolios and Specifications

Table 130. Viavi Solutions Inc. One-Way Spot Expander Sales (K Units), Revenue (\$ Million), Price (US\$/Unit) and Gross Margin (2018-2023)

Table 131. Viavi Solutions Inc. Main Business

Table 132. Viavi Solutions Inc. Latest Developments

Table 133. EXFO Inc. Basic Information, One-Way Spot Expander Manufacturing Base,

Sales Area and Its Competitors

Table 134. EXFO Inc. One-Way Spot Expander Product Portfolios and Specifications

Table 135. EXFO Inc. One-Way Spot Expander Sales (K Units), Revenue (\$ Million),

Price (US\$/Unit) and Gross Margin (2018-2023)

Table 136. EXFO Inc. Main Business

Table 137. EXFO Inc. Latest Developments

Table 138. Edmund Optics Basic Information, One-Way Spot Expander Manufacturing

Base, Sales Area and Its Competitors

Table 139. Edmund Optics One-Way Spot Expander Product Portfolios and Specifications

Table 140. Edmund Optics One-Way Spot Expander Sales (K Units), Revenue (\$

Million), Price (US\$/Unit) and Gross Margin (2018-2023)

Table 141. Edmund Optics Main Business

Table 142. Edmund Optics Latest Developments

Table 143. OptoSigma Basic Information, One-Way Spot Expander Manufacturing

Base, Sales Area and Its Competitors

Table 144. OptoSigma One-Way Spot Expander Product Portfolios and Specifications

Table 145. OptoSigma One-Way Spot Expander Sales (K Units), Revenue (\$ Million),

Price (US\$/Unit) and Gross Margin (2018-2023)



Table 146. OptoSigma Main Business

Table 147. OptoSigma Latest Developments

Table 148. Mellanox Technologies Basic Information, One-Way Spot Expander

Manufacturing Base, Sales Area and Its Competitors

Table 149. Mellanox Technologies One-Way Spot Expander Product Portfolios and Specifications

Table 150. Mellanox Technologies One-Way Spot Expander Sales (K Units), Revenue (\$ Million), Price (US\$/Unit) and Gross Margin (2018-2023)

Table 151. Mellanox Technologies Main Business

Table 152. Mellanox Technologies Latest Developments



List Of Figures

LIST OF FIGURES

- Figure 1. Picture of One-Way Spot Expander
- Figure 2. One-Way Spot Expander Report Years Considered
- Figure 3. Research Objectives
- Figure 4. Research Methodology
- Figure 5. Research Process and Data Source
- Figure 6. Global One-Way Spot Expander Sales Growth Rate 2018-2029 (K Units)
- Figure 7. Global One-Way Spot Expander Revenue Growth Rate 2018-2029 (\$ Millions)
- Figure 8. One-Way Spot Expander Sales by Region (2018, 2022 & 2029) & (\$ Millions)
- Figure 9. Product Picture of Prism Type Spot Expander
- Figure 10. Product Picture of Lens Type Spot Expander
- Figure 11. Global One-Way Spot Expander Sales Market Share by Type in 2022
- Figure 12. Global One-Way Spot Expander Revenue Market Share by Type (2018-2023)
- Figure 13. One-Way Spot Expander Consumed in Laser Processing
- Figure 14. Global One-Way Spot Expander Market: Laser Processing (2018-2023) & (K Units)
- Figure 15. One-Way Spot Expander Consumed in Optical Measurement
- Figure 16. Global One-Way Spot Expander Market: Optical Measurement (2018-2023) & (K Units)
- Figure 17. One-Way Spot Expander Consumed in Optical Communication
- Figure 18. Global One-Way Spot Expander Market: Optical Communication (2018-2023) & (K Units)
- Figure 19. Global One-Way Spot Expander Sales Market Share by Application (2022)
- Figure 20. Global One-Way Spot Expander Revenue Market Share by Application in 2022
- Figure 21. One-Way Spot Expander Sales Market by Company in 2022 (K Units)
- Figure 22. Global One-Way Spot Expander Sales Market Share by Company in 2022
- Figure 23. One-Way Spot Expander Revenue Market by Company in 2022 (\$ Million)
- Figure 24. Global One-Way Spot Expander Revenue Market Share by Company in 2022
- Figure 25. Global One-Way Spot Expander Sales Market Share by Geographic Region (2018-2023)
- Figure 26. Global One-Way Spot Expander Revenue Market Share by Geographic Region in 2022
- Figure 27. Americas One-Way Spot Expander Sales 2018-2023 (K Units)



- Figure 28. Americas One-Way Spot Expander Revenue 2018-2023 (\$ Millions)
- Figure 29. APAC One-Way Spot Expander Sales 2018-2023 (K Units)
- Figure 30. APAC One-Way Spot Expander Revenue 2018-2023 (\$ Millions)
- Figure 31. Europe One-Way Spot Expander Sales 2018-2023 (K Units)
- Figure 32. Europe One-Way Spot Expander Revenue 2018-2023 (\$ Millions)
- Figure 33. Middle East & Africa One-Way Spot Expander Sales 2018-2023 (K Units)
- Figure 34. Middle East & Africa One-Way Spot Expander Revenue 2018-2023 (\$ Millions)
- Figure 35. Americas One-Way Spot Expander Sales Market Share by Country in 2022
- Figure 36. Americas One-Way Spot Expander Revenue Market Share by Country in 2022
- Figure 37. Americas One-Way Spot Expander Sales Market Share by Type (2018-2023)
- Figure 38. Americas One-Way Spot Expander Sales Market Share by Application (2018-2023)
- Figure 39. United States One-Way Spot Expander Revenue Growth 2018-2023 (\$ Millions)
- Figure 40. Canada One-Way Spot Expander Revenue Growth 2018-2023 (\$ Millions)
- Figure 41. Mexico One-Way Spot Expander Revenue Growth 2018-2023 (\$ Millions)
- Figure 42. Brazil One-Way Spot Expander Revenue Growth 2018-2023 (\$ Millions)
- Figure 43. APAC One-Way Spot Expander Sales Market Share by Region in 2022
- Figure 44. APAC One-Way Spot Expander Revenue Market Share by Regions in 2022
- Figure 45. APAC One-Way Spot Expander Sales Market Share by Type (2018-2023)
- Figure 46. APAC One-Way Spot Expander Sales Market Share by Application (2018-2023)
- Figure 47. China One-Way Spot Expander Revenue Growth 2018-2023 (\$ Millions)
- Figure 48. Japan One-Way Spot Expander Revenue Growth 2018-2023 (\$ Millions)
- Figure 49. South Korea One-Way Spot Expander Revenue Growth 2018-2023 (\$ Millions)
- Figure 50. Southeast Asia One-Way Spot Expander Revenue Growth 2018-2023 (\$ Millions)
- Figure 51. India One-Way Spot Expander Revenue Growth 2018-2023 (\$ Millions)
- Figure 52. Australia One-Way Spot Expander Revenue Growth 2018-2023 (\$ Millions)
- Figure 53. China Taiwan One-Way Spot Expander Revenue Growth 2018-2023 (\$ Millions)
- Figure 54. Europe One-Way Spot Expander Sales Market Share by Country in 2022
- Figure 55. Europe One-Way Spot Expander Revenue Market Share by Country in 2022
- Figure 56. Europe One-Way Spot Expander Sales Market Share by Type (2018-2023)
- Figure 57. Europe One-Way Spot Expander Sales Market Share by Application (2018-2023)



- Figure 58. Germany One-Way Spot Expander Revenue Growth 2018-2023 (\$ Millions)
- Figure 59. France One-Way Spot Expander Revenue Growth 2018-2023 (\$ Millions)
- Figure 60. UK One-Way Spot Expander Revenue Growth 2018-2023 (\$ Millions)
- Figure 61. Italy One-Way Spot Expander Revenue Growth 2018-2023 (\$ Millions)
- Figure 62. Russia One-Way Spot Expander Revenue Growth 2018-2023 (\$ Millions)
- Figure 63. Middle East & Africa One-Way Spot Expander Sales Market Share by Country in 2022
- Figure 64. Middle East & Africa One-Way Spot Expander Revenue Market Share by Country in 2022
- Figure 65. Middle East & Africa One-Way Spot Expander Sales Market Share by Type (2018-2023)
- Figure 66. Middle East & Africa One-Way Spot Expander Sales Market Share by Application (2018-2023)
- Figure 67. Egypt One-Way Spot Expander Revenue Growth 2018-2023 (\$ Millions)
- Figure 68. South Africa One-Way Spot Expander Revenue Growth 2018-2023 (\$ Millions)
- Figure 69. Israel One-Way Spot Expander Revenue Growth 2018-2023 (\$ Millions)
- Figure 70. Turkey One-Way Spot Expander Revenue Growth 2018-2023 (\$ Millions)
- Figure 71. GCC Country One-Way Spot Expander Revenue Growth 2018-2023 (\$ Millions)
- Figure 72. Manufacturing Cost Structure Analysis of One-Way Spot Expander in 2022
- Figure 73. Manufacturing Process Analysis of One-Way Spot Expander
- Figure 74. Industry Chain Structure of One-Way Spot Expander
- Figure 75. Channels of Distribution
- Figure 76. Global One-Way Spot Expander Sales Market Forecast by Region (2024-2029)
- Figure 77. Global One-Way Spot Expander Revenue Market Share Forecast by Region (2024-2029)
- Figure 78. Global One-Way Spot Expander Sales Market Share Forecast by Type (2024-2029)
- Figure 79. Global One-Way Spot Expander Revenue Market Share Forecast by Type (2024-2029)
- Figure 80. Global One-Way Spot Expander Sales Market Share Forecast by Application (2024-2029)
- Figure 81. Global One-Way Spot Expander Revenue Market Share Forecast by Application (2024-2029)



I would like to order

Product name: Global One-Way Spot Expander Market Growth 2023-2029

Product link: https://marketpublishers.com/r/G247E70B47BAEN.html

Price: US\$ 3,660.00 (Single User License / Electronic Delivery)

If you want to order Corporate License or Hard Copy, please, contact our Customer

Service:

info@marketpublishers.com

Payment

To pay by Credit Card (Visa, MasterCard, American Express, PayPal), please, click button on product page https://marketpublishers.com/r/G247E70B47BAEN.html

To pay by Wire Transfer, please, fill in your contact details in the form below:

First name:		
Last name:		
Email:		
Company:		
Address:		
City:		
Zip code:		
Country:		
Tel:		
Fax:		
Your message:		
	**All fields are required	
	Custumer signature	

Please, note that by ordering from marketpublishers.com you are agreeing to our Terms & Conditions at https://marketpublishers.com/docs/terms.html

To place an order via fax simply print this form, fill in the information below and fax the completed form to +44 20 7900 3970