

# Global On-Dash Mounted Camera Market Growth 2023-2029

https://marketpublishers.com/r/GB96090DC895EN.html

Date: October 2023

Pages: 140

Price: US\$ 3,660.00 (Single User License)

ID: GB96090DC895EN

# **Abstracts**

The report requires updating with new data and is sent in 48 hours after order is placed.

According to our LPI (LP Information) latest study, the global On-Dash Mounted Camera market size was valued at US\$ million in 2022. With growing demand in downstream market, the On-Dash Mounted Camera is forecast to a readjusted size of US\$ million by 2029 with a CAGR of % during review period.

The research report highlights the growth potential of the global On-Dash Mounted Camera market. On-Dash Mounted Camera are expected to show stable growth in the future market. However, product differentiation, reducing costs, and supply chain optimization remain crucial for the widespread adoption of On-Dash Mounted Camera. Market players need to invest in research and development, forge strategic partnerships, and align their offerings with evolving consumer preferences to capitalize on the immense opportunities presented by the On-Dash Mounted Camera market.

# Key Features:

The report on On-Dash Mounted Camera market reflects various aspects and provide valuable insights into the industry.

Market Size and Growth: The research report provide an overview of the current size and growth of the On-Dash Mounted Camera market. It may include historical data, market segmentation by Type (e.g., Single Channel, Multi-Channel), and regional breakdowns.

Market Drivers and Challenges: The report can identify and analyse the factors driving



the growth of the On-Dash Mounted Camera market, such as government regulations, environmental concerns, technological advancements, and changing consumer preferences. It can also highlight the challenges faced by the industry, including infrastructure limitations, range anxiety, and high upfront costs.

Competitive Landscape: The research report provides analysis of the competitive landscape within the On-Dash Mounted Camera market. It includes profiles of key players, their market share, strategies, and product offerings. The report can also highlight emerging players and their potential impact on the market.

Technological Developments: The research report can delve into the latest technological developments in the On-Dash Mounted Camera industry. This include advancements in On-Dash Mounted Camera technology, On-Dash Mounted Camera new entrants, On-Dash Mounted Camera new investment, and other innovations that are shaping the future of On-Dash Mounted Camera.

Downstream Procumbent Preference: The report can shed light on customer procumbent behaviour and adoption trends in the On-Dash Mounted Camera market. It includes factors influencing customer 'purchasing decisions, preferences for On-Dash Mounted Camera product.

Government Policies and Incentives: The research report analyse the impact of government policies and incentives on the On-Dash Mounted Camera market. This may include an assessment of regulatory frameworks, subsidies, tax incentives, and other measures aimed at promoting On-Dash Mounted Camera market. The report also evaluates the effectiveness of these policies in driving market growth.

Environmental Impact and Sustainability: The research report assess the environmental impact and sustainability aspects of the On-Dash Mounted Camera market.

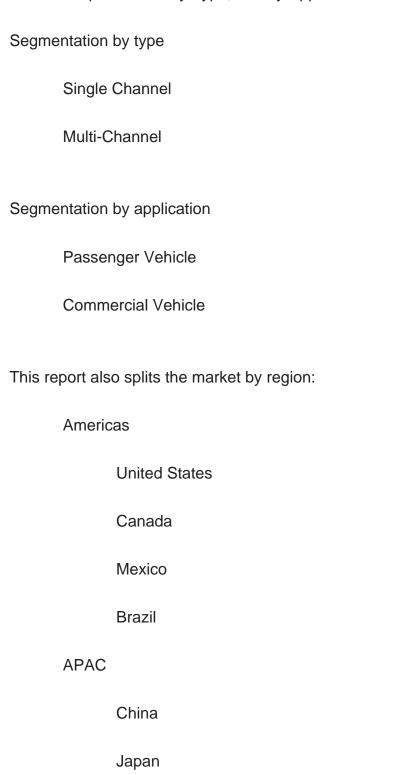
Market Forecasts and Future Outlook: Based on the analysis conducted, the research report provide market forecasts and outlook for the On-Dash Mounted Camera industry. This includes projections of market size, growth rates, regional trends, and predictions on technological advancements and policy developments.

Recommendations and Opportunities: The report conclude with recommendations for industry stakeholders, policymakers, and investors. It highlights potential opportunities for market players to capitalize on emerging trends, overcome challenges, and contribute to the growth and development of the On-Dash Mounted Camera market.

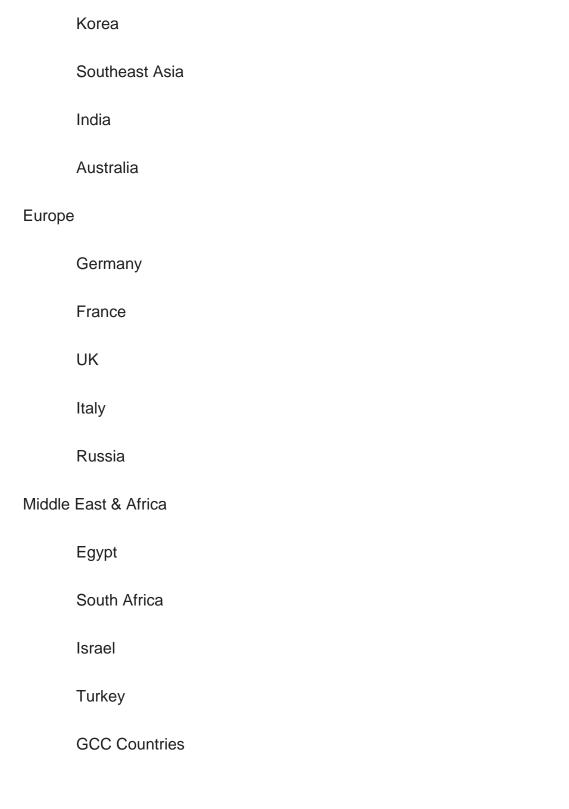


# Market Segmentation:

On-Dash Mounted Camera market is split by Type and by Application. For the period 2018-2029, the growth among segments provides accurate calculations and forecasts for consumption value by Type, and by Application in terms of volume and value.



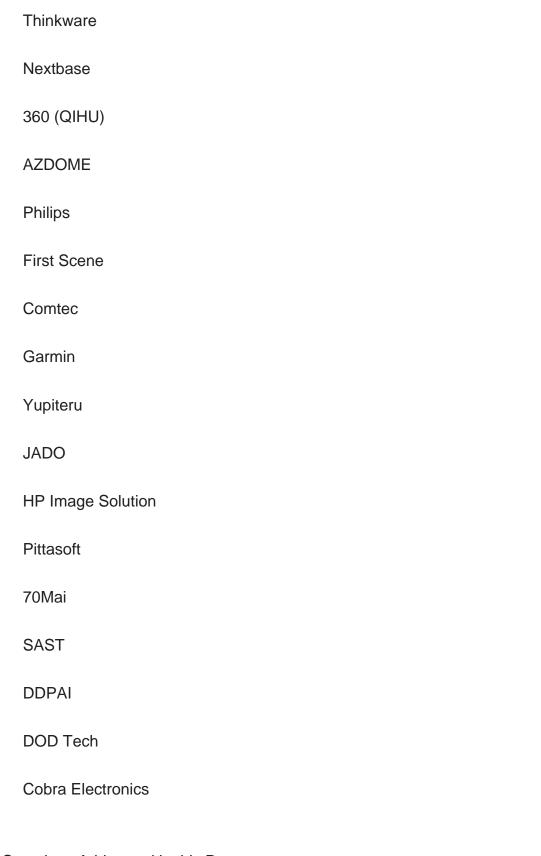




The below companies that are profiled have been selected based on inputs gathered from primary experts and analyzing the company's coverage, product portfolio, its market penetration.

Kenwood





Key Questions Addressed in this Report

What is the 10-year outlook for the global On-Dash Mounted Camera market?



What factors are driving On-Dash Mounted Camera market growth, globally and by region?

Which technologies are poised for the fastest growth by market and region?

How do On-Dash Mounted Camera market opportunities vary by end market size?

How does On-Dash Mounted Camera break out type, application?



# **Contents**

#### 1 SCOPE OF THE REPORT

- 1.1 Market Introduction
- 1.2 Years Considered
- 1.3 Research Objectives
- 1.4 Market Research Methodology
- 1.5 Research Process and Data Source
- 1.6 Economic Indicators
- 1.7 Currency Considered
- 1.8 Market Estimation Caveats

#### **2 EXECUTIVE SUMMARY**

- 2.1 World Market Overview
  - 2.1.1 Global On-Dash Mounted Camera Annual Sales 2018-2029
- 2.1.2 World Current & Future Analysis for On-Dash Mounted Camera by Geographic Region, 2018, 2022 & 2029
- 2.1.3 World Current & Future Analysis for On-Dash Mounted Camera by Country/Region, 2018, 2022 & 2029
- 2.2 On-Dash Mounted Camera Segment by Type
  - 2.2.1 Single Channel
  - 2.2.2 Multi-Channel
- 2.3 On-Dash Mounted Camera Sales by Type
  - 2.3.1 Global On-Dash Mounted Camera Sales Market Share by Type (2018-2023)
- 2.3.2 Global On-Dash Mounted Camera Revenue and Market Share by Type (2018-2023)
  - 2.3.3 Global On-Dash Mounted Camera Sale Price by Type (2018-2023)
- 2.4 On-Dash Mounted Camera Segment by Application
  - 2.4.1 Passenger Vehicle
  - 2.4.2 Commercial Vehicle
- 2.5 On-Dash Mounted Camera Sales by Application
- 2.5.1 Global On-Dash Mounted Camera Sale Market Share by Application (2018-2023)
- 2.5.2 Global On-Dash Mounted Camera Revenue and Market Share by Application (2018-2023)
- 2.5.3 Global On-Dash Mounted Camera Sale Price by Application (2018-2023)



#### 3 GLOBAL ON-DASH MOUNTED CAMERA BY COMPANY

- 3.1 Global On-Dash Mounted Camera Breakdown Data by Company
  - 3.1.1 Global On-Dash Mounted Camera Annual Sales by Company (2018-2023)
- 3.1.2 Global On-Dash Mounted Camera Sales Market Share by Company (2018-2023)
- 3.2 Global On-Dash Mounted Camera Annual Revenue by Company (2018-2023)
  - 3.2.1 Global On-Dash Mounted Camera Revenue by Company (2018-2023)
- 3.2.2 Global On-Dash Mounted Camera Revenue Market Share by Company (2018-2023)
- 3.3 Global On-Dash Mounted Camera Sale Price by Company
- 3.4 Key Manufacturers On-Dash Mounted Camera Producing Area Distribution, Sales Area, Product Type
  - 3.4.1 Key Manufacturers On-Dash Mounted Camera Product Location Distribution
  - 3.4.2 Players On-Dash Mounted Camera Products Offered
- 3.5 Market Concentration Rate Analysis
  - 3.5.1 Competition Landscape Analysis
  - 3.5.2 Concentration Ratio (CR3, CR5 and CR10) & (2018-2023)
- 3.6 New Products and Potential Entrants
- 3.7 Mergers & Acquisitions, Expansion

# 4 WORLD HISTORIC REVIEW FOR ON-DASH MOUNTED CAMERA BY GEOGRAPHIC REGION

- 4.1 World Historic On-Dash Mounted Camera Market Size by Geographic Region (2018-2023)
- 4.1.1 Global On-Dash Mounted Camera Annual Sales by Geographic Region (2018-2023)
- 4.1.2 Global On-Dash Mounted Camera Annual Revenue by Geographic Region (2018-2023)
- 4.2 World Historic On-Dash Mounted Camera Market Size by Country/Region (2018-2023)
  - 4.2.1 Global On-Dash Mounted Camera Annual Sales by Country/Region (2018-2023)
- 4.2.2 Global On-Dash Mounted Camera Annual Revenue by Country/Region (2018-2023)
- 4.3 Americas On-Dash Mounted Camera Sales Growth
- 4.4 APAC On-Dash Mounted Camera Sales Growth
- 4.5 Europe On-Dash Mounted Camera Sales Growth
- 4.6 Middle East & Africa On-Dash Mounted Camera Sales Growth



# **5 AMERICAS**

- 5.1 Americas On-Dash Mounted Camera Sales by Country
  - 5.1.1 Americas On-Dash Mounted Camera Sales by Country (2018-2023)
  - 5.1.2 Americas On-Dash Mounted Camera Revenue by Country (2018-2023)
- 5.2 Americas On-Dash Mounted Camera Sales by Type
- 5.3 Americas On-Dash Mounted Camera Sales by Application
- 5.4 United States
- 5.5 Canada
- 5.6 Mexico
- 5.7 Brazil

#### 6 APAC

- 6.1 APAC On-Dash Mounted Camera Sales by Region
  - 6.1.1 APAC On-Dash Mounted Camera Sales by Region (2018-2023)
  - 6.1.2 APAC On-Dash Mounted Camera Revenue by Region (2018-2023)
- 6.2 APAC On-Dash Mounted Camera Sales by Type
- 6.3 APAC On-Dash Mounted Camera Sales by Application
- 6.4 China
- 6.5 Japan
- 6.6 South Korea
- 6.7 Southeast Asia
- 6.8 India
- 6.9 Australia
- 6.10 China Taiwan

### **7 EUROPE**

- 7.1 Europe On-Dash Mounted Camera by Country
  - 7.1.1 Europe On-Dash Mounted Camera Sales by Country (2018-2023)
- 7.1.2 Europe On-Dash Mounted Camera Revenue by Country (2018-2023)
- 7.2 Europe On-Dash Mounted Camera Sales by Type
- 7.3 Europe On-Dash Mounted Camera Sales by Application
- 7.4 Germany
- 7.5 France
- 7.6 UK
- 7.7 Italy
- 7.8 Russia



#### 8 MIDDLE EAST & AFRICA

- 8.1 Middle East & Africa On-Dash Mounted Camera by Country
  - 8.1.1 Middle East & Africa On-Dash Mounted Camera Sales by Country (2018-2023)
- 8.1.2 Middle East & Africa On-Dash Mounted Camera Revenue by Country (2018-2023)
- 8.2 Middle East & Africa On-Dash Mounted Camera Sales by Type
- 8.3 Middle East & Africa On-Dash Mounted Camera Sales by Application
- 8.4 Egypt
- 8.5 South Africa
- 8.6 Israel
- 8.7 Turkey
- 8.8 GCC Countries

# 9 MARKET DRIVERS, CHALLENGES AND TRENDS

- 9.1 Market Drivers & Growth Opportunities
- 9.2 Market Challenges & Risks
- 9.3 Industry Trends

# 10 MANUFACTURING COST STRUCTURE ANALYSIS

- 10.1 Raw Material and Suppliers
- 10.2 Manufacturing Cost Structure Analysis of On-Dash Mounted Camera
- 10.3 Manufacturing Process Analysis of On-Dash Mounted Camera
- 10.4 Industry Chain Structure of On-Dash Mounted Camera

# 11 MARKETING, DISTRIBUTORS AND CUSTOMER

- 11.1 Sales Channel
  - 11.1.1 Direct Channels
  - 11.1.2 Indirect Channels
- 11.2 On-Dash Mounted Camera Distributors
- 11.3 On-Dash Mounted Camera Customer

# 12 WORLD FORECAST REVIEW FOR ON-DASH MOUNTED CAMERA BY GEOGRAPHIC REGION



- 12.1 Global On-Dash Mounted Camera Market Size Forecast by Region
  - 12.1.1 Global On-Dash Mounted Camera Forecast by Region (2024-2029)
- 12.1.2 Global On-Dash Mounted Camera Annual Revenue Forecast by Region (2024-2029)
- 12.2 Americas Forecast by Country
- 12.3 APAC Forecast by Region
- 12.4 Europe Forecast by Country
- 12.5 Middle East & Africa Forecast by Country
- 12.6 Global On-Dash Mounted Camera Forecast by Type
- 12.7 Global On-Dash Mounted Camera Forecast by Application

#### 13 KEY PLAYERS ANALYSIS

- 13.1 Kenwood
  - 13.1.1 Kenwood Company Information
- 13.1.2 Kenwood On-Dash Mounted Camera Product Portfolios and Specifications
- 13.1.3 Kenwood On-Dash Mounted Camera Sales, Revenue, Price and Gross Margin (2018-2023)
  - 13.1.4 Kenwood Main Business Overview
  - 13.1.5 Kenwood Latest Developments
- 13.2 Thinkware
  - 13.2.1 Thinkware Company Information
  - 13.2.2 Thinkware On-Dash Mounted Camera Product Portfolios and Specifications
- 13.2.3 Thinkware On-Dash Mounted Camera Sales, Revenue, Price and Gross Margin (2018-2023)
  - 13.2.4 Thinkware Main Business Overview
  - 13.2.5 Thinkware Latest Developments
- 13.3 Nextbase
  - 13.3.1 Nextbase Company Information
  - 13.3.2 Nextbase On-Dash Mounted Camera Product Portfolios and Specifications
- 13.3.3 Nextbase On-Dash Mounted Camera Sales, Revenue, Price and Gross Margin (2018-2023)
  - 13.3.4 Nextbase Main Business Overview
  - 13.3.5 Nextbase Latest Developments
- 13.4 360 (QIHU)
  - 13.4.1 360 (QIHU) Company Information
  - 13.4.2 360 (QIHU) On-Dash Mounted Camera Product Portfolios and Specifications
- 13.4.3 360 (QIHU) On-Dash Mounted Camera Sales, Revenue, Price and Gross Margin (2018-2023)



- 13.4.4 360 (QIHU) Main Business Overview
- 13.4.5 360 (QIHU) Latest Developments
- 13.5 AZDOME
  - 13.5.1 AZDOME Company Information
  - 13.5.2 AZDOME On-Dash Mounted Camera Product Portfolios and Specifications
- 13.5.3 AZDOME On-Dash Mounted Camera Sales, Revenue, Price and Gross Margin (2018-2023)
  - 13.5.4 AZDOME Main Business Overview
  - 13.5.5 AZDOME Latest Developments
- 13.6 Philips
- 13.6.1 Philips Company Information
- 13.6.2 Philips On-Dash Mounted Camera Product Portfolios and Specifications
- 13.6.3 Philips On-Dash Mounted Camera Sales, Revenue, Price and Gross Margin (2018-2023)
  - 13.6.4 Philips Main Business Overview
  - 13.6.5 Philips Latest Developments
- 13.7 First Scene
  - 13.7.1 First Scene Company Information
  - 13.7.2 First Scene On-Dash Mounted Camera Product Portfolios and Specifications
- 13.7.3 First Scene On-Dash Mounted Camera Sales, Revenue, Price and Gross Margin (2018-2023)
  - 13.7.4 First Scene Main Business Overview
  - 13.7.5 First Scene Latest Developments
- 13.8 Comtec
  - 13.8.1 Comtec Company Information
  - 13.8.2 Comtec On-Dash Mounted Camera Product Portfolios and Specifications
- 13.8.3 Comtec On-Dash Mounted Camera Sales, Revenue, Price and Gross Margin (2018-2023)
  - 13.8.4 Comtec Main Business Overview
  - 13.8.5 Comtec Latest Developments
- 13.9 Garmin
  - 13.9.1 Garmin Company Information
  - 13.9.2 Garmin On-Dash Mounted Camera Product Portfolios and Specifications
- 13.9.3 Garmin On-Dash Mounted Camera Sales, Revenue, Price and Gross Margin (2018-2023)
  - 13.9.4 Garmin Main Business Overview
  - 13.9.5 Garmin Latest Developments
- 13.10 Yupiteru
- 13.10.1 Yupiteru Company Information



- 13.10.2 Yupiteru On-Dash Mounted Camera Product Portfolios and Specifications
- 13.10.3 Yupiteru On-Dash Mounted Camera Sales, Revenue, Price and Gross Margin (2018-2023)
  - 13.10.4 Yupiteru Main Business Overview
  - 13.10.5 Yupiteru Latest Developments
- 13.11 JADO
  - 13.11.1 JADO Company Information
  - 13.11.2 JADO On-Dash Mounted Camera Product Portfolios and Specifications
- 13.11.3 JADO On-Dash Mounted Camera Sales, Revenue, Price and Gross Margin (2018-2023)
  - 13.11.4 JADO Main Business Overview
  - 13.11.5 JADO Latest Developments
- 13.12 HP Image Solution
  - 13.12.1 HP Image Solution Company Information
- 13.12.2 HP Image Solution On-Dash Mounted Camera Product Portfolios and Specifications
- 13.12.3 HP Image Solution On-Dash Mounted Camera Sales, Revenue, Price and Gross Margin (2018-2023)
  - 13.12.4 HP Image Solution Main Business Overview
  - 13.12.5 HP Image Solution Latest Developments
- 13.13 Pittasoft
  - 13.13.1 Pittasoft Company Information
  - 13.13.2 Pittasoft On-Dash Mounted Camera Product Portfolios and Specifications
- 13.13.3 Pittasoft On-Dash Mounted Camera Sales, Revenue, Price and Gross Margin (2018-2023)
  - 13.13.4 Pittasoft Main Business Overview
  - 13.13.5 Pittasoft Latest Developments
- 13.14 70Mai
  - 13.14.1 70Mai Company Information
  - 13.14.2 70Mai On-Dash Mounted Camera Product Portfolios and Specifications
- 13.14.3 70Mai On-Dash Mounted Camera Sales, Revenue, Price and Gross Margin (2018-2023)
  - 13.14.4 70Mai Main Business Overview
  - 13.14.5 70Mai Latest Developments
- 13.15 SAST
  - 13.15.1 SAST Company Information
  - 13.15.2 SAST On-Dash Mounted Camera Product Portfolios and Specifications
- 13.15.3 SAST On-Dash Mounted Camera Sales, Revenue, Price and Gross Margin (2018-2023)



- 13.15.4 SAST Main Business Overview
- 13.15.5 SAST Latest Developments
- 13.16 DDPAI
  - 13.16.1 DDPAI Company Information
  - 13.16.2 DDPAI On-Dash Mounted Camera Product Portfolios and Specifications
- 13.16.3 DDPAI On-Dash Mounted Camera Sales, Revenue, Price and Gross Margin (2018-2023)
  - 13.16.4 DDPAI Main Business Overview
  - 13.16.5 DDPAI Latest Developments
- 13.17 DOD Tech
  - 13.17.1 DOD Tech Company Information
  - 13.17.2 DOD Tech On-Dash Mounted Camera Product Portfolios and Specifications
- 13.17.3 DOD Tech On-Dash Mounted Camera Sales, Revenue, Price and Gross Margin (2018-2023)
  - 13.17.4 DOD Tech Main Business Overview
  - 13.17.5 DOD Tech Latest Developments
- 13.18 Cobra Electronics
  - 13.18.1 Cobra Electronics Company Information
- 13.18.2 Cobra Electronics On-Dash Mounted Camera Product Portfolios and Specifications
- 13.18.3 Cobra Electronics On-Dash Mounted Camera Sales, Revenue, Price and Gross Margin (2018-2023)
  - 13.18.4 Cobra Electronics Main Business Overview
  - 13.18.5 Cobra Electronics Latest Developments

# 14 RESEARCH FINDINGS AND CONCLUSION



# **List Of Tables**

### LIST OF TABLES

- Table 1. On-Dash Mounted Camera Annual Sales CAGR by Geographic Region (2018, 2022 & 2029) & (\$ millions)
- Table 2. On-Dash Mounted Camera Annual Sales CAGR by Country/Region (2018, 2022 & 2029) & (\$ millions)
- Table 3. Major Players of Single Channel
- Table 4. Major Players of Multi-Channel
- Table 5. Global On-Dash Mounted Camera Sales by Type (2018-2023) & (K Units)
- Table 6. Global On-Dash Mounted Camera Sales Market Share by Type (2018-2023)
- Table 7. Global On-Dash Mounted Camera Revenue by Type (2018-2023) & (\$ million)
- Table 8. Global On-Dash Mounted Camera Revenue Market Share by Type (2018-2023)
- Table 9. Global On-Dash Mounted Camera Sale Price by Type (2018-2023) & (US\$/Unit)
- Table 10. Global On-Dash Mounted Camera Sales by Application (2018-2023) & (K Units)
- Table 11. Global On-Dash Mounted Camera Sales Market Share by Application (2018-2023)
- Table 12. Global On-Dash Mounted Camera Revenue by Application (2018-2023)
- Table 13. Global On-Dash Mounted Camera Revenue Market Share by Application (2018-2023)
- Table 14. Global On-Dash Mounted Camera Sale Price by Application (2018-2023) & (US\$/Unit)
- Table 15. Global On-Dash Mounted Camera Sales by Company (2018-2023) & (K Units)
- Table 16. Global On-Dash Mounted Camera Sales Market Share by Company (2018-2023)
- Table 17. Global On-Dash Mounted Camera Revenue by Company (2018-2023) (\$ Millions)
- Table 18. Global On-Dash Mounted Camera Revenue Market Share by Company (2018-2023)
- Table 19. Global On-Dash Mounted Camera Sale Price by Company (2018-2023) & (US\$/Unit)
- Table 20. Key Manufacturers On-Dash Mounted Camera Producing Area Distribution and Sales Area
- Table 21. Players On-Dash Mounted Camera Products Offered



- Table 22. On-Dash Mounted Camera Concentration Ratio (CR3, CR5 and CR10) & (2018-2023)
- Table 23. New Products and Potential Entrants
- Table 24. Mergers & Acquisitions, Expansion
- Table 25. Global On-Dash Mounted Camera Sales by Geographic Region (2018-2023) & (K Units)
- Table 26. Global On-Dash Mounted Camera Sales Market Share Geographic Region (2018-2023)
- Table 27. Global On-Dash Mounted Camera Revenue by Geographic Region (2018-2023) & (\$ millions)
- Table 28. Global On-Dash Mounted Camera Revenue Market Share by Geographic Region (2018-2023)
- Table 29. Global On-Dash Mounted Camera Sales by Country/Region (2018-2023) & (K Units)
- Table 30. Global On-Dash Mounted Camera Sales Market Share by Country/Region (2018-2023)
- Table 31. Global On-Dash Mounted Camera Revenue by Country/Region (2018-2023) & (\$ millions)
- Table 32. Global On-Dash Mounted Camera Revenue Market Share by Country/Region (2018-2023)
- Table 33. Americas On-Dash Mounted Camera Sales by Country (2018-2023) & (K Units)
- Table 34. Americas On-Dash Mounted Camera Sales Market Share by Country (2018-2023)
- Table 35. Americas On-Dash Mounted Camera Revenue by Country (2018-2023) & (\$ Millions)
- Table 36. Americas On-Dash Mounted Camera Revenue Market Share by Country (2018-2023)
- Table 37. Americas On-Dash Mounted Camera Sales by Type (2018-2023) & (K Units)
- Table 38. Americas On-Dash Mounted Camera Sales by Application (2018-2023) & (K Units)
- Table 39. APAC On-Dash Mounted Camera Sales by Region (2018-2023) & (K Units)
- Table 40. APAC On-Dash Mounted Camera Sales Market Share by Region (2018-2023)
- Table 41. APAC On-Dash Mounted Camera Revenue by Region (2018-2023) & (\$ Millions)
- Table 42. APAC On-Dash Mounted Camera Revenue Market Share by Region (2018-2023)
- Table 43. APAC On-Dash Mounted Camera Sales by Type (2018-2023) & (K Units)



- Table 44. APAC On-Dash Mounted Camera Sales by Application (2018-2023) & (K Units)
- Table 45. Europe On-Dash Mounted Camera Sales by Country (2018-2023) & (K Units)
- Table 46. Europe On-Dash Mounted Camera Sales Market Share by Country (2018-2023)
- Table 47. Europe On-Dash Mounted Camera Revenue by Country (2018-2023) & (\$ Millions)
- Table 48. Europe On-Dash Mounted Camera Revenue Market Share by Country (2018-2023)
- Table 49. Europe On-Dash Mounted Camera Sales by Type (2018-2023) & (K Units)
- Table 50. Europe On-Dash Mounted Camera Sales by Application (2018-2023) & (K Units)
- Table 51. Middle East & Africa On-Dash Mounted Camera Sales by Country (2018-2023) & (K Units)
- Table 52. Middle East & Africa On-Dash Mounted Camera Sales Market Share by Country (2018-2023)
- Table 53. Middle East & Africa On-Dash Mounted Camera Revenue by Country (2018-2023) & (\$ Millions)
- Table 54. Middle East & Africa On-Dash Mounted Camera Revenue Market Share by Country (2018-2023)
- Table 55. Middle East & Africa On-Dash Mounted Camera Sales by Type (2018-2023) & (K Units)
- Table 56. Middle East & Africa On-Dash Mounted Camera Sales by Application (2018-2023) & (K Units)
- Table 57. Key Market Drivers & Growth Opportunities of On-Dash Mounted Camera
- Table 58. Key Market Challenges & Risks of On-Dash Mounted Camera
- Table 59. Key Industry Trends of On-Dash Mounted Camera
- Table 60. On-Dash Mounted Camera Raw Material
- Table 61. Key Suppliers of Raw Materials
- Table 62. On-Dash Mounted Camera Distributors List
- Table 63. On-Dash Mounted Camera Customer List
- Table 64. Global On-Dash Mounted Camera Sales Forecast by Region (2024-2029) & (K Units)
- Table 65. Global On-Dash Mounted Camera Revenue Forecast by Region (2024-2029) & (\$ millions)
- Table 66. Americas On-Dash Mounted Camera Sales Forecast by Country (2024-2029) & (K Units)
- Table 67. Americas On-Dash Mounted Camera Revenue Forecast by Country (2024-2029) & (\$ millions)



Table 68. APAC On-Dash Mounted Camera Sales Forecast by Region (2024-2029) & (K Units)

Table 69. APAC On-Dash Mounted Camera Revenue Forecast by Region (2024-2029) & (\$ millions)

Table 70. Europe On-Dash Mounted Camera Sales Forecast by Country (2024-2029) & (K Units)

Table 71. Europe On-Dash Mounted Camera Revenue Forecast by Country (2024-2029) & (\$ millions)

Table 72. Middle East & Africa On-Dash Mounted Camera Sales Forecast by Country (2024-2029) & (K Units)

Table 73. Middle East & Africa On-Dash Mounted Camera Revenue Forecast by Country (2024-2029) & (\$ millions)

Table 74. Global On-Dash Mounted Camera Sales Forecast by Type (2024-2029) & (K Units)

Table 75. Global On-Dash Mounted Camera Revenue Forecast by Type (2024-2029) & (\$ Millions)

Table 76. Global On-Dash Mounted Camera Sales Forecast by Application (2024-2029) & (K Units)

Table 77. Global On-Dash Mounted Camera Revenue Forecast by Application (2024-2029) & (\$ Millions)

Table 78. Kenwood Basic Information, On-Dash Mounted Camera Manufacturing Base, Sales Area and Its Competitors

Table 79. Kenwood On-Dash Mounted Camera Product Portfolios and Specifications

Table 80. Kenwood On-Dash Mounted Camera Sales (K Units), Revenue (\$ Million),

Price (US\$/Unit) and Gross Margin (2018-2023)

Table 81. Kenwood Main Business

Table 82. Kenwood Latest Developments

Table 83. Thinkware Basic Information, On-Dash Mounted Camera Manufacturing

Base, Sales Area and Its Competitors

Table 84. Thinkware On-Dash Mounted Camera Product Portfolios and Specifications

Table 85. Thinkware On-Dash Mounted Camera Sales (K Units), Revenue (\$ Million),

Price (US\$/Unit) and Gross Margin (2018-2023)

Table 86. Thinkware Main Business

Table 87. Thinkware Latest Developments

Table 88. Nextbase Basic Information, On-Dash Mounted Camera Manufacturing Base, Sales Area and Its Competitors

Table 89. Nextbase On-Dash Mounted Camera Product Portfolios and Specifications

Table 90. Nextbase On-Dash Mounted Camera Sales (K Units), Revenue (\$ Million),

Price (US\$/Unit) and Gross Margin (2018-2023)



Table 91. Nextbase Main Business

Table 92. Nextbase Latest Developments

Table 93. 360 (QIHU) Basic Information, On-Dash Mounted Camera Manufacturing

Base, Sales Area and Its Competitors

Table 94. 360 (QIHU) On-Dash Mounted Camera Product Portfolios and Specifications

Table 95. 360 (QIHU) On-Dash Mounted Camera Sales (K Units), Revenue (\$ Million),

Price (US\$/Unit) and Gross Margin (2018-2023)

Table 96. 360 (QIHU) Main Business

Table 97. 360 (QIHU) Latest Developments

Table 98. AZDOME Basic Information, On-Dash Mounted Camera Manufacturing Base,

Sales Area and Its Competitors

Table 99. AZDOME On-Dash Mounted Camera Product Portfolios and Specifications

Table 100. AZDOME On-Dash Mounted Camera Sales (K Units), Revenue (\$ Million),

Price (US\$/Unit) and Gross Margin (2018-2023)

Table 101. AZDOME Main Business

Table 102. AZDOME Latest Developments

Table 103. Philips Basic Information, On-Dash Mounted Camera Manufacturing Base,

Sales Area and Its Competitors

Table 104. Philips On-Dash Mounted Camera Product Portfolios and Specifications

Table 105. Philips On-Dash Mounted Camera Sales (K Units), Revenue (\$ Million),

Price (US\$/Unit) and Gross Margin (2018-2023)

Table 106. Philips Main Business

Table 107. Philips Latest Developments

Table 108. First Scene Basic Information, On-Dash Mounted Camera Manufacturing

Base, Sales Area and Its Competitors

Table 109. First Scene On-Dash Mounted Camera Product Portfolios and Specifications

Table 110. First Scene On-Dash Mounted Camera Sales (K Units), Revenue (\$ Million),

Price (US\$/Unit) and Gross Margin (2018-2023)

Table 111. First Scene Main Business

Table 112. First Scene Latest Developments

Table 113. Comtec Basic Information, On-Dash Mounted Camera Manufacturing Base,

Sales Area and Its Competitors

Table 114. Comtec On-Dash Mounted Camera Product Portfolios and Specifications

Table 115. Comtec On-Dash Mounted Camera Sales (K Units), Revenue (\$ Million),

Price (US\$/Unit) and Gross Margin (2018-2023)

Table 116. Comtec Main Business

Table 117. Comtec Latest Developments

Table 118. Garmin Basic Information, On-Dash Mounted Camera Manufacturing Base,

Sales Area and Its Competitors



Table 119. Garmin On-Dash Mounted Camera Product Portfolios and Specifications

Table 120. Garmin On-Dash Mounted Camera Sales (K Units), Revenue (\$ Million),

Price (US\$/Unit) and Gross Margin (2018-2023)

Table 121. Garmin Main Business

Table 122. Garmin Latest Developments

Table 123. Yupiteru Basic Information, On-Dash Mounted Camera Manufacturing Base,

Sales Area and Its Competitors

Table 124. Yupiteru On-Dash Mounted Camera Product Portfolios and Specifications

Table 125. Yupiteru On-Dash Mounted Camera Sales (K Units), Revenue (\$ Million),

Price (US\$/Unit) and Gross Margin (2018-2023)

Table 126. Yupiteru Main Business

Table 127. Yupiteru Latest Developments

Table 128. JADO Basic Information, On-Dash Mounted Camera Manufacturing Base,

Sales Area and Its Competitors

Table 129. JADO On-Dash Mounted Camera Product Portfolios and Specifications

Table 130. JADO On-Dash Mounted Camera Sales (K Units), Revenue (\$ Million), Price

(US\$/Unit) and Gross Margin (2018-2023)

Table 131. JADO Main Business

Table 132. JADO Latest Developments

Table 133. HP Image Solution Basic Information, On-Dash Mounted Camera

Manufacturing Base, Sales Area and Its Competitors

Table 134. HP Image Solution On-Dash Mounted Camera Product Portfolios and

Specifications

Table 135. HP Image Solution On-Dash Mounted Camera Sales (K Units), Revenue (\$

Million), Price (US\$/Unit) and Gross Margin (2018-2023)

Table 136. HP Image Solution Main Business

Table 137. HP Image Solution Latest Developments

Table 138. Pittasoft Basic Information, On-Dash Mounted Camera Manufacturing Base,

Sales Area and Its Competitors

Table 139. Pittasoft On-Dash Mounted Camera Product Portfolios and Specifications

Table 140. Pittasoft On-Dash Mounted Camera Sales (K Units), Revenue (\$ Million),

Price (US\$/Unit) and Gross Margin (2018-2023)

Table 141. Pittasoft Main Business

Table 142. Pittasoft Latest Developments

Table 143. 70Mai Basic Information, On-Dash Mounted Camera Manufacturing Base,

Sales Area and Its Competitors

Table 144. 70Mai On-Dash Mounted Camera Product Portfolios and Specifications

Table 145. 70Mai On-Dash Mounted Camera Sales (K Units), Revenue (\$ Million), Price

(US\$/Unit) and Gross Margin (2018-2023)



Table 146. 70Mai Main Business

Table 147. 70Mai Latest Developments

Table 148. SAST Basic Information, On-Dash Mounted Camera Manufacturing Base,

Sales Area and Its Competitors

Table 149. SAST On-Dash Mounted Camera Product Portfolios and Specifications

Table 150. SAST On-Dash Mounted Camera Sales (K Units), Revenue (\$ Million), Price

(US\$/Unit) and Gross Margin (2018-2023)

Table 151. SAST Main Business

Table 152. SAST Latest Developments

Table 153. DDPAI Basic Information, On-Dash Mounted Camera Manufacturing Base,

Sales Area and Its Competitors

Table 154. DDPAI On-Dash Mounted Camera Product Portfolios and Specifications

Table 155. DDPAI On-Dash Mounted Camera Sales (K Units), Revenue (\$ Million),

Price (US\$/Unit) and Gross Margin (2018-2023)

Table 156. DDPAI Main Business

Table 157. DDPAI Latest Developments

Table 158. DOD Tech Basic Information, On-Dash Mounted Camera Manufacturing

Base, Sales Area and Its Competitors

Table 159. DOD Tech On-Dash Mounted Camera Product Portfolios and Specifications

Table 160. DOD Tech On-Dash Mounted Camera Sales (K Units), Revenue (\$ Million),

Price (US\$/Unit) and Gross Margin (2018-2023)

Table 161. DOD Tech Main Business

Table 162. DOD Tech Latest Developments

Table 163. Cobra Electronics Basic Information, On-Dash Mounted Camera

Manufacturing Base, Sales Area and Its Competitors

Table 164. Cobra Electronics On-Dash Mounted Camera Product Portfolios and

**Specifications** 

Table 165. Cobra Electronics On-Dash Mounted Camera Sales (K Units), Revenue (\$

Million), Price (US\$/Unit) and Gross Margin (2018-2023)

Table 166. Cobra Electronics Main Business

Table 167. Cobra Electronics Latest Developments



# **List Of Figures**

### LIST OF FIGURES

- Figure 1. Picture of On-Dash Mounted Camera
- Figure 2. On-Dash Mounted Camera Report Years Considered
- Figure 3. Research Objectives
- Figure 4. Research Methodology
- Figure 5. Research Process and Data Source
- Figure 6. Global On-Dash Mounted Camera Sales Growth Rate 2018-2029 (K Units)
- Figure 7. Global On-Dash Mounted Camera Revenue Growth Rate 2018-2029 (\$ Millions)
- Figure 8. On-Dash Mounted Camera Sales by Region (2018, 2022 & 2029) & (\$ Millions)
- Figure 9. Product Picture of Single Channel
- Figure 10. Product Picture of Multi-Channel
- Figure 11. Global On-Dash Mounted Camera Sales Market Share by Type in 2022
- Figure 12. Global On-Dash Mounted Camera Revenue Market Share by Type (2018-2023)
- Figure 13. On-Dash Mounted Camera Consumed in Passenger Vehicle
- Figure 14. Global On-Dash Mounted Camera Market: Passenger Vehicle (2018-2023) & (K Units)
- Figure 15. On-Dash Mounted Camera Consumed in Commercial Vehicle
- Figure 16. Global On-Dash Mounted Camera Market: Commercial Vehicle (2018-2023) & (K Units)
- Figure 17. Global On-Dash Mounted Camera Sales Market Share by Application (2022)
- Figure 18. Global On-Dash Mounted Camera Revenue Market Share by Application in 2022
- Figure 19. On-Dash Mounted Camera Sales Market by Company in 2022 (K Units)
- Figure 20. Global On-Dash Mounted Camera Sales Market Share by Company in 2022
- Figure 21. On-Dash Mounted Camera Revenue Market by Company in 2022 (\$ Million)
- Figure 22. Global On-Dash Mounted Camera Revenue Market Share by Company in 2022
- Figure 23. Global On-Dash Mounted Camera Sales Market Share by Geographic Region (2018-2023)
- Figure 24. Global On-Dash Mounted Camera Revenue Market Share by Geographic Region in 2022
- Figure 25. Americas On-Dash Mounted Camera Sales 2018-2023 (K Units)
- Figure 26. Americas On-Dash Mounted Camera Revenue 2018-2023 (\$ Millions)



- Figure 27. APAC On-Dash Mounted Camera Sales 2018-2023 (K Units)
- Figure 28. APAC On-Dash Mounted Camera Revenue 2018-2023 (\$ Millions)
- Figure 29. Europe On-Dash Mounted Camera Sales 2018-2023 (K Units)
- Figure 30. Europe On-Dash Mounted Camera Revenue 2018-2023 (\$ Millions)
- Figure 31. Middle East & Africa On-Dash Mounted Camera Sales 2018-2023 (K Units)
- Figure 32. Middle East & Africa On-Dash Mounted Camera Revenue 2018-2023 (\$ Millions)
- Figure 33. Americas On-Dash Mounted Camera Sales Market Share by Country in 2022
- Figure 34. Americas On-Dash Mounted Camera Revenue Market Share by Country in 2022
- Figure 35. Americas On-Dash Mounted Camera Sales Market Share by Type (2018-2023)
- Figure 36. Americas On-Dash Mounted Camera Sales Market Share by Application (2018-2023)
- Figure 37. United States On-Dash Mounted Camera Revenue Growth 2018-2023 (\$ Millions)
- Figure 38. Canada On-Dash Mounted Camera Revenue Growth 2018-2023 (\$ Millions)
- Figure 39. Mexico On-Dash Mounted Camera Revenue Growth 2018-2023 (\$ Millions)
- Figure 40. Brazil On-Dash Mounted Camera Revenue Growth 2018-2023 (\$ Millions)
- Figure 41. APAC On-Dash Mounted Camera Sales Market Share by Region in 2022
- Figure 42. APAC On-Dash Mounted Camera Revenue Market Share by Regions in 2022
- Figure 43. APAC On-Dash Mounted Camera Sales Market Share by Type (2018-2023)
- Figure 44. APAC On-Dash Mounted Camera Sales Market Share by Application (2018-2023)
- Figure 45. China On-Dash Mounted Camera Revenue Growth 2018-2023 (\$ Millions)
- Figure 46. Japan On-Dash Mounted Camera Revenue Growth 2018-2023 (\$ Millions)
- Figure 47. South Korea On-Dash Mounted Camera Revenue Growth 2018-2023 (\$ Millions)
- Figure 48. Southeast Asia On-Dash Mounted Camera Revenue Growth 2018-2023 (\$ Millions)
- Figure 49. India On-Dash Mounted Camera Revenue Growth 2018-2023 (\$ Millions)
- Figure 50. Australia On-Dash Mounted Camera Revenue Growth 2018-2023 (\$ Millions)
- Figure 51. China Taiwan On-Dash Mounted Camera Revenue Growth 2018-2023 (\$ Millions)
- Figure 52. Europe On-Dash Mounted Camera Sales Market Share by Country in 2022
- Figure 53. Europe On-Dash Mounted Camera Revenue Market Share by Country in 2022
- Figure 54. Europe On-Dash Mounted Camera Sales Market Share by Type (2018-2023)



- Figure 55. Europe On-Dash Mounted Camera Sales Market Share by Application (2018-2023)
- Figure 56. Germany On-Dash Mounted Camera Revenue Growth 2018-2023 (\$ Millions)
- Figure 57. France On-Dash Mounted Camera Revenue Growth 2018-2023 (\$ Millions)
- Figure 58. UK On-Dash Mounted Camera Revenue Growth 2018-2023 (\$ Millions)
- Figure 59. Italy On-Dash Mounted Camera Revenue Growth 2018-2023 (\$ Millions)
- Figure 60. Russia On-Dash Mounted Camera Revenue Growth 2018-2023 (\$ Millions)
- Figure 61. Middle East & Africa On-Dash Mounted Camera Sales Market Share by Country in 2022
- Figure 62. Middle East & Africa On-Dash Mounted Camera Revenue Market Share by Country in 2022
- Figure 63. Middle East & Africa On-Dash Mounted Camera Sales Market Share by Type (2018-2023)
- Figure 64. Middle East & Africa On-Dash Mounted Camera Sales Market Share by Application (2018-2023)
- Figure 65. Egypt On-Dash Mounted Camera Revenue Growth 2018-2023 (\$ Millions)
- Figure 66. South Africa On-Dash Mounted Camera Revenue Growth 2018-2023 (\$ Millions)
- Figure 67. Israel On-Dash Mounted Camera Revenue Growth 2018-2023 (\$ Millions)
- Figure 68. Turkey On-Dash Mounted Camera Revenue Growth 2018-2023 (\$ Millions)
- Figure 69. GCC Country On-Dash Mounted Camera Revenue Growth 2018-2023 (\$ Millions)
- Figure 70. Manufacturing Cost Structure Analysis of On-Dash Mounted Camera in 2022
- Figure 71. Manufacturing Process Analysis of On-Dash Mounted Camera
- Figure 72. Industry Chain Structure of On-Dash Mounted Camera
- Figure 73. Channels of Distribution
- Figure 74. Global On-Dash Mounted Camera Sales Market Forecast by Region (2024-2029)
- Figure 75. Global On-Dash Mounted Camera Revenue Market Share Forecast by Region (2024-2029)
- Figure 76. Global On-Dash Mounted Camera Sales Market Share Forecast by Type (2024-2029)
- Figure 77. Global On-Dash Mounted Camera Revenue Market Share Forecast by Type (2024-2029)
- Figure 78. Global On-Dash Mounted Camera Sales Market Share Forecast by Application (2024-2029)
- Figure 79. Global On-Dash Mounted Camera Revenue Market Share Forecast by Application (2024-2029)



# I would like to order

Product name: Global On-Dash Mounted Camera Market Growth 2023-2029

Product link: https://marketpublishers.com/r/GB96090DC895EN.html

Price: US\$ 3,660.00 (Single User License / Electronic Delivery)

If you want to order Corporate License or Hard Copy, please, contact our Customer

Service:

info@marketpublishers.com

# **Payment**

First name: Last name:

To pay by Credit Card (Visa, MasterCard, American Express, PayPal), please, click button on product page <a href="https://marketpublishers.com/r/GB96090DC895EN.html">https://marketpublishers.com/r/GB96090DC895EN.html</a>

To pay by Wire Transfer, please, fill in your contact details in the form below:

Email:	
Company:	
Address:	
City:	
Zip code:	
Country:	
Tel:	
Fax:	
Your message:	
	**All fields are required
	Custumer signature

Please, note that by ordering from marketpublishers.com you are agreeing to our Terms & Conditions at <a href="https://marketpublishers.com/docs/terms.html">https://marketpublishers.com/docs/terms.html</a>

To place an order via fax simply print this form, fill in the information below and fax the completed form to +44 20 7900 3970