

Global On-board Forklift Truck Scale Market Growth 2024-2030

https://marketpublishers.com/r/G161D3355D01EN.html

Date: April 2024

Pages: 132

Price: US\$ 3,660.00 (Single User License)

ID: G161D3355D01EN

Abstracts

The report requires updating with new data and is sent in 48 hours after order is placed.

An on-board forklift truck scale is a weighing system that is integrated directly into a forklift truck. It allows for the weighing of loads while they are being lifted or transported by the forklift. The scale typically consists of load cells that are installed in the forklift's forks or carriage, a display unit that provides weight readings, and a data management system that records and stores the weight data. The on-board forklift truck scale eliminates the need for separate weighing equipment or processes, as the weighing can be done directly on the forklift. This saves time and increases efficiency in material handling operations. It also helps in preventing overloading of the forklift, which can lead to accidents and damage to the equipment.

The global On-board Forklift Truck Scale market size is projected to grow from US\$ million in 2023 to US\$ million in 2030; it is expected to grow at a CAGR of % from 2024 to 2030.

LP Information, Inc. (LPI) 'newest research report, the "On-board Forklift Truck Scale Industry Forecast" looks at past sales and reviews total world On-board Forklift Truck Scale sales in 2023, providing a comprehensive analysis by region and market sector of projected On-board Forklift Truck Scale sales for 2024 through 2030. With On-board Forklift Truck Scale sales broken down by region, market sector and sub-sector, this report provides a detailed analysis in US\$ millions of the world On-board Forklift Truck Scale industry.

This Insight Report provides a comprehensive analysis of the global On-board Forklift Truck Scale landscape and highlights key trends related to product segmentation,



company formation, revenue, and market share, latest development, and M&A activity. This report also analyzes the strategies of leading global companies with a focus on On-board Forklift Truck Scale portfolios and capabilities, market entry strategies, market positions, and geographic footprints, to better understand these firms' unique position in an accelerating global On-board Forklift Truck Scale market.

This Insight Report evaluates the key market trends, drivers, and affecting factors shaping the global outlook for On-board Forklift Truck Scale and breaks down the forecast by Type, by Application, geography, and market size to highlight emerging pockets of opportunity. With a transparent methodology based on hundreds of bottom-up qualitative and quantitative market inputs, this study forecast offers a highly nuanced view of the current state and future trajectory in the global On-board Forklift Truck Scale.

The on-board forklift truck scale market is expected to grow significantly in the coming years. This technology allows forklift operators to weigh loads directly on the truck, eliminating the need for separate weighing scales and reducing time and effort. Major sales regions for on-board forklift truck scales include North America, Europe, Asia Pacific, Latin America, and the Middle East and Africa. North America is expected to dominate the market due to the presence of a large number of manufacturing and logistics industries in the region. Europe is also a significant market for on-board forklift truck scales, driven by the increasing adoption of advanced technologies in the manufacturing sector.In terms of market concentration, the on-board forklift truck scale market is fragmented with the presence of several players. These companies are focusing on product innovation and strategic partnerships to gain a competitive edge in the market. Additionally, there are several regional and local players in the market, contributing to the overall market competition.

This report presents a comprehensive overview, market shares, and growth opportunities of On-board Forklift Truck Scale market by product type, application, key manufacturers and key regions and countries.

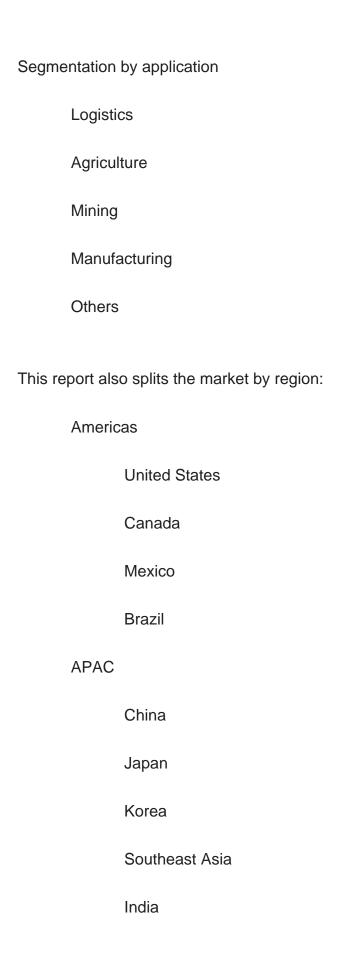
Segmentation by type

Below 500Kg

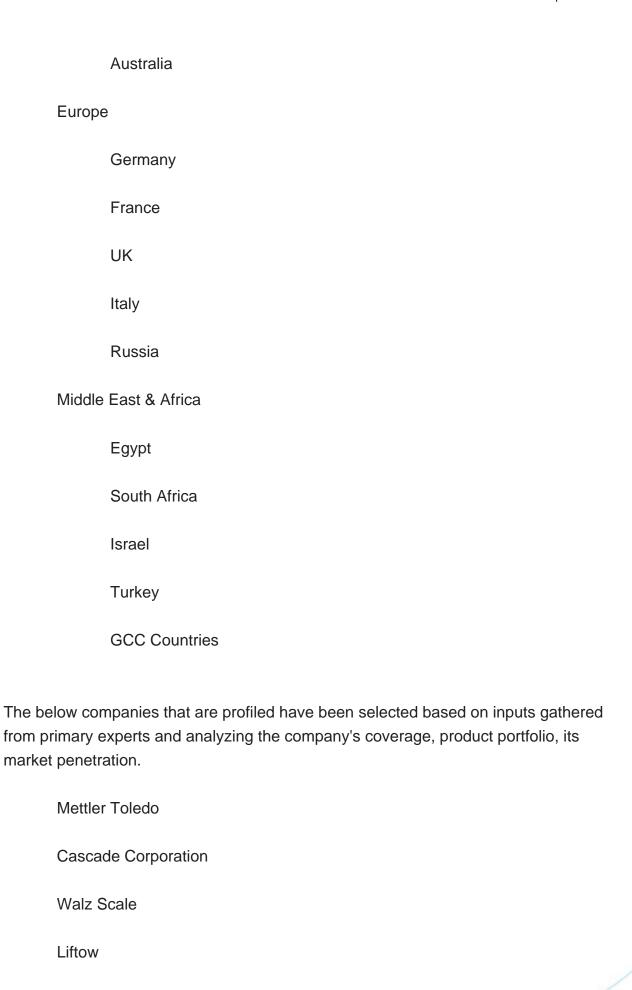
500-1000Kg

Above 1000Kg

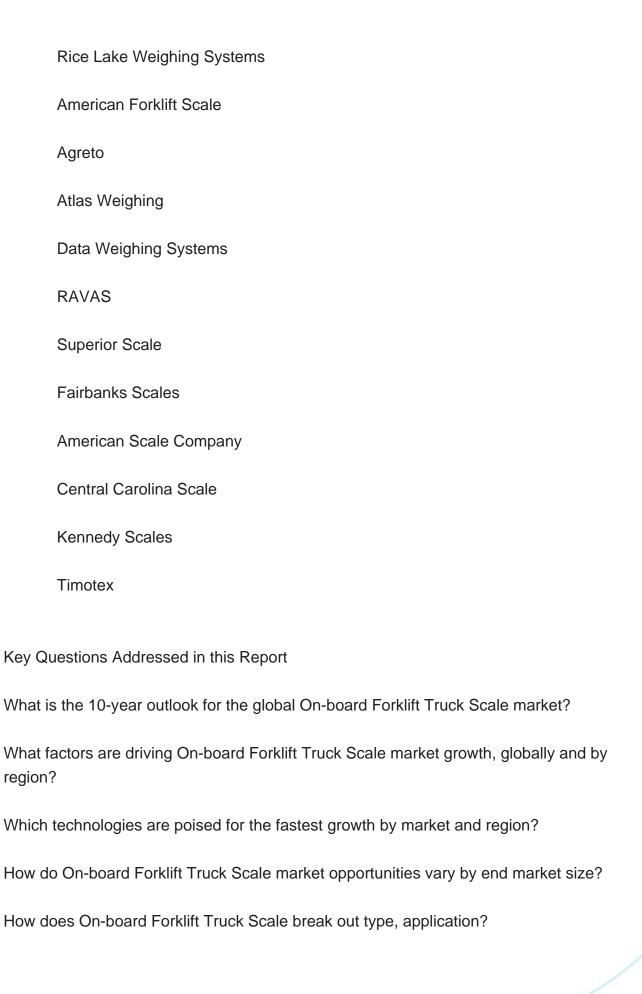














Contents

1 SCOPE OF THE REPORT

- 1.1 Market Introduction
- 1.2 Years Considered
- 1.3 Research Objectives
- 1.4 Market Research Methodology
- 1.5 Research Process and Data Source
- 1.6 Economic Indicators
- 1.7 Currency Considered
- 1.8 Market Estimation Caveats

2 EXECUTIVE SUMMARY

- 2.1 World Market Overview
 - 2.1.1 Global On-board Forklift Truck Scale Annual Sales 2019-2030
- 2.1.2 World Current & Future Analysis for On-board Forklift Truck Scale by Geographic Region, 2019, 2023 & 2030
- 2.1.3 World Current & Future Analysis for On-board Forklift Truck Scale by Country/Region, 2019, 2023 & 2030
- 2.2 On-board Forklift Truck Scale Segment by Type
 - 2.2.1 Below 500Kg
 - 2.2.2 500-1000Kg
 - 2.2.3 Above 1000Kg
- 2.3 On-board Forklift Truck Scale Sales by Type
 - 2.3.1 Global On-board Forklift Truck Scale Sales Market Share by Type (2019-2024)
- 2.3.2 Global On-board Forklift Truck Scale Revenue and Market Share by Type (2019-2024)
 - 2.3.3 Global On-board Forklift Truck Scale Sale Price by Type (2019-2024)
- 2.4 On-board Forklift Truck Scale Segment by Application
 - 2.4.1 Logistics
 - 2.4.2 Agriculture
 - **2.4.3 Mining**
 - 2.4.4 Manufacturing
 - 2.4.5 Others
- 2.5 On-board Forklift Truck Scale Sales by Application
- 2.5.1 Global On-board Forklift Truck Scale Sale Market Share by Application (2019-2024)



- 2.5.2 Global On-board Forklift Truck Scale Revenue and Market Share by Application (2019-2024)
 - 2.5.3 Global On-board Forklift Truck Scale Sale Price by Application (2019-2024)

3 GLOBAL ON-BOARD FORKLIFT TRUCK SCALE BY COMPANY

- 3.1 Global On-board Forklift Truck Scale Breakdown Data by Company
- 3.1.1 Global On-board Forklift Truck Scale Annual Sales by Company (2019-2024)
- 3.1.2 Global On-board Forklift Truck Scale Sales Market Share by Company (2019-2024)
- 3.2 Global On-board Forklift Truck Scale Annual Revenue by Company (2019-2024)
- 3.2.1 Global On-board Forklift Truck Scale Revenue by Company (2019-2024)
- 3.2.2 Global On-board Forklift Truck Scale Revenue Market Share by Company (2019-2024)
- 3.3 Global On-board Forklift Truck Scale Sale Price by Company
- 3.4 Key Manufacturers On-board Forklift Truck Scale Producing Area Distribution, Sales Area, Product Type
 - 3.4.1 Key Manufacturers On-board Forklift Truck Scale Product Location Distribution
 - 3.4.2 Players On-board Forklift Truck Scale Products Offered
- 3.5 Market Concentration Rate Analysis
 - 3.5.1 Competition Landscape Analysis
 - 3.5.2 Concentration Ratio (CR3, CR5 and CR10) & (2019-2024)
- 3.6 New Products and Potential Entrants
- 3.7 Mergers & Acquisitions, Expansion

4 WORLD HISTORIC REVIEW FOR ON-BOARD FORKLIFT TRUCK SCALE BY GEOGRAPHIC REGION

- 4.1 World Historic On-board Forklift Truck Scale Market Size by Geographic Region (2019-2024)
- 4.1.1 Global On-board Forklift Truck Scale Annual Sales by Geographic Region (2019-2024)
- 4.1.2 Global On-board Forklift Truck Scale Annual Revenue by Geographic Region (2019-2024)
- 4.2 World Historic On-board Forklift Truck Scale Market Size by Country/Region (2019-2024)
- 4.2.1 Global On-board Forklift Truck Scale Annual Sales by Country/Region (2019-2024)
 - 4.2.2 Global On-board Forklift Truck Scale Annual Revenue by Country/Region



(2019-2024)

- 4.3 Americas On-board Forklift Truck Scale Sales Growth
- 4.4 APAC On-board Forklift Truck Scale Sales Growth
- 4.5 Europe On-board Forklift Truck Scale Sales Growth
- 4.6 Middle East & Africa On-board Forklift Truck Scale Sales Growth

5 AMERICAS

- 5.1 Americas On-board Forklift Truck Scale Sales by Country
 - 5.1.1 Americas On-board Forklift Truck Scale Sales by Country (2019-2024)
 - 5.1.2 Americas On-board Forklift Truck Scale Revenue by Country (2019-2024)
- 5.2 Americas On-board Forklift Truck Scale Sales by Type
- 5.3 Americas On-board Forklift Truck Scale Sales by Application
- 5.4 United States
- 5.5 Canada
- 5.6 Mexico
- 5.7 Brazil

6 APAC

- 6.1 APAC On-board Forklift Truck Scale Sales by Region
 - 6.1.1 APAC On-board Forklift Truck Scale Sales by Region (2019-2024)
- 6.1.2 APAC On-board Forklift Truck Scale Revenue by Region (2019-2024)
- 6.2 APAC On-board Forklift Truck Scale Sales by Type
- 6.3 APAC On-board Forklift Truck Scale Sales by Application
- 6.4 China
- 6.5 Japan
- 6.6 South Korea
- 6.7 Southeast Asia
- 6.8 India
- 6.9 Australia
- 6.10 China Taiwan

7 EUROPE

- 7.1 Europe On-board Forklift Truck Scale by Country
- 7.1.1 Europe On-board Forklift Truck Scale Sales by Country (2019-2024)
- 7.1.2 Europe On-board Forklift Truck Scale Revenue by Country (2019-2024)
- 7.2 Europe On-board Forklift Truck Scale Sales by Type



- 7.3 Europe On-board Forklift Truck Scale Sales by Application
- 7.4 Germany
- 7.5 France
- 7.6 UK
- 7.7 Italy
- 7.8 Russia

8 MIDDLE EAST & AFRICA

- 8.1 Middle East & Africa On-board Forklift Truck Scale by Country
- 8.1.1 Middle East & Africa On-board Forklift Truck Scale Sales by Country (2019-2024)
- 8.1.2 Middle East & Africa On-board Forklift Truck Scale Revenue by Country (2019-2024)
- 8.2 Middle East & Africa On-board Forklift Truck Scale Sales by Type
- 8.3 Middle East & Africa On-board Forklift Truck Scale Sales by Application
- 8.4 Egypt
- 8.5 South Africa
- 8.6 Israel
- 8.7 Turkey
- 8.8 GCC Countries

9 MARKET DRIVERS, CHALLENGES AND TRENDS

- 9.1 Market Drivers & Growth Opportunities
- 9.2 Market Challenges & Risks
- 9.3 Industry Trends

10 MANUFACTURING COST STRUCTURE ANALYSIS

- 10.1 Raw Material and Suppliers
- 10.2 Manufacturing Cost Structure Analysis of On-board Forklift Truck Scale
- 10.3 Manufacturing Process Analysis of On-board Forklift Truck Scale
- 10.4 Industry Chain Structure of On-board Forklift Truck Scale

11 MARKETING, DISTRIBUTORS AND CUSTOMER

- 11.1 Sales Channel
 - 11.1.1 Direct Channels



- 11.1.2 Indirect Channels
- 11.2 On-board Forklift Truck Scale Distributors
- 11.3 On-board Forklift Truck Scale Customer

12 WORLD FORECAST REVIEW FOR ON-BOARD FORKLIFT TRUCK SCALE BY GEOGRAPHIC REGION

- 12.1 Global On-board Forklift Truck Scale Market Size Forecast by Region
 - 12.1.1 Global On-board Forklift Truck Scale Forecast by Region (2025-2030)
- 12.1.2 Global On-board Forklift Truck Scale Annual Revenue Forecast by Region (2025-2030)
- 12.2 Americas Forecast by Country
- 12.3 APAC Forecast by Region
- 12.4 Europe Forecast by Country
- 12.5 Middle East & Africa Forecast by Country
- 12.6 Global On-board Forklift Truck Scale Forecast by Type
- 12.7 Global On-board Forklift Truck Scale Forecast by Application

13 KEY PLAYERS ANALYSIS

- 13.1 Mettler Toledo
 - 13.1.1 Mettler Toledo Company Information
- 13.1.2 Mettler Toledo On-board Forklift Truck Scale Product Portfolios and Specifications
- 13.1.3 Mettler Toledo On-board Forklift Truck Scale Sales, Revenue, Price and Gross Margin (2019-2024)
 - 13.1.4 Mettler Toledo Main Business Overview
 - 13.1.5 Mettler Toledo Latest Developments
- 13.2 Cascade Corporation
- 13.2.1 Cascade Corporation Company Information
- 13.2.2 Cascade Corporation On-board Forklift Truck Scale Product Portfolios and Specifications
- 13.2.3 Cascade Corporation On-board Forklift Truck Scale Sales, Revenue, Price and Gross Margin (2019-2024)
 - 13.2.4 Cascade Corporation Main Business Overview
 - 13.2.5 Cascade Corporation Latest Developments
- 13.3 Walz Scale
 - 13.3.1 Walz Scale Company Information
 - 13.3.2 Walz Scale On-board Forklift Truck Scale Product Portfolios and Specifications



- 13.3.3 Walz Scale On-board Forklift Truck Scale Sales, Revenue, Price and Gross Margin (2019-2024)
 - 13.3.4 Walz Scale Main Business Overview
 - 13.3.5 Walz Scale Latest Developments
- 13.4 Liftow
 - 13.4.1 Liftow Company Information
 - 13.4.2 Liftow On-board Forklift Truck Scale Product Portfolios and Specifications
- 13.4.3 Liftow On-board Forklift Truck Scale Sales, Revenue, Price and Gross Margin (2019-2024)
 - 13.4.4 Liftow Main Business Overview
 - 13.4.5 Liftow Latest Developments
- 13.5 Rice Lake Weighing Systems
- 13.5.1 Rice Lake Weighing Systems Company Information
- 13.5.2 Rice Lake Weighing Systems On-board Forklift Truck Scale Product Portfolios and Specifications
- 13.5.3 Rice Lake Weighing Systems On-board Forklift Truck Scale Sales, Revenue, Price and Gross Margin (2019-2024)
 - 13.5.4 Rice Lake Weighing Systems Main Business Overview
 - 13.5.5 Rice Lake Weighing Systems Latest Developments
- 13.6 American Forklift Scale
 - 13.6.1 American Forklift Scale Company Information
- 13.6.2 American Forklift Scale On-board Forklift Truck Scale Product Portfolios and Specifications
- 13.6.3 American Forklift Scale On-board Forklift Truck Scale Sales, Revenue, Price and Gross Margin (2019-2024)
 - 13.6.4 American Forklift Scale Main Business Overview
 - 13.6.5 American Forklift Scale Latest Developments
- 13.7 Agreto
 - 13.7.1 Agreto Company Information
 - 13.7.2 Agreto On-board Forklift Truck Scale Product Portfolios and Specifications
- 13.7.3 Agreto On-board Forklift Truck Scale Sales, Revenue, Price and Gross Margin (2019-2024)
 - 13.7.4 Agreto Main Business Overview
 - 13.7.5 Agreto Latest Developments
- 13.8 Atlas Weighing
 - 13.8.1 Atlas Weighing Company Information
- 13.8.2 Atlas Weighing On-board Forklift Truck Scale Product Portfolios and Specifications
 - 13.8.3 Atlas Weighing On-board Forklift Truck Scale Sales, Revenue, Price and Gross



Margin (2019-2024)

- 13.8.4 Atlas Weighing Main Business Overview
- 13.8.5 Atlas Weighing Latest Developments
- 13.9 Data Weighing Systems
 - 13.9.1 Data Weighing Systems Company Information
- 13.9.2 Data Weighing Systems On-board Forklift Truck Scale Product Portfolios and Specifications
- 13.9.3 Data Weighing Systems On-board Forklift Truck Scale Sales, Revenue, Price and Gross Margin (2019-2024)
 - 13.9.4 Data Weighing Systems Main Business Overview
 - 13.9.5 Data Weighing Systems Latest Developments
- 13.10 RAVAS
 - 13.10.1 RAVAS Company Information
 - 13.10.2 RAVAS On-board Forklift Truck Scale Product Portfolios and Specifications
- 13.10.3 RAVAS On-board Forklift Truck Scale Sales, Revenue, Price and Gross Margin (2019-2024)
 - 13.10.4 RAVAS Main Business Overview
 - 13.10.5 RAVAS Latest Developments
- 13.11 Superior Scale
 - 13.11.1 Superior Scale Company Information
- 13.11.2 Superior Scale On-board Forklift Truck Scale Product Portfolios and Specifications
- 13.11.3 Superior Scale On-board Forklift Truck Scale Sales, Revenue, Price and Gross Margin (2019-2024)
 - 13.11.4 Superior Scale Main Business Overview
 - 13.11.5 Superior Scale Latest Developments
- 13.12 Fairbanks Scales
 - 13.12.1 Fairbanks Scales Company Information
- 13.12.2 Fairbanks Scales On-board Forklift Truck Scale Product Portfolios and Specifications
- 13.12.3 Fairbanks Scales On-board Forklift Truck Scale Sales, Revenue, Price and Gross Margin (2019-2024)
 - 13.12.4 Fairbanks Scales Main Business Overview
 - 13.12.5 Fairbanks Scales Latest Developments
- 13.13 American Scale Company
 - 13.13.1 American Scale Company Company Information
- 13.13.2 American Scale Company On-board Forklift Truck Scale Product Portfolios and Specifications
 - 13.13.3 American Scale Company On-board Forklift Truck Scale Sales, Revenue,



Price and Gross Margin (2019-2024)

- 13.13.4 American Scale Company Main Business Overview
- 13.13.5 American Scale Company Latest Developments
- 13.14 Central Carolina Scale
 - 13.14.1 Central Carolina Scale Company Information
- 13.14.2 Central Carolina Scale On-board Forklift Truck Scale Product Portfolios and Specifications
- 13.14.3 Central Carolina Scale On-board Forklift Truck Scale Sales, Revenue, Price and Gross Margin (2019-2024)
 - 13.14.4 Central Carolina Scale Main Business Overview
 - 13.14.5 Central Carolina Scale Latest Developments
- 13.15 Kennedy Scales
 - 13.15.1 Kennedy Scales Company Information
- 13.15.2 Kennedy Scales On-board Forklift Truck Scale Product Portfolios and Specifications
- 13.15.3 Kennedy Scales On-board Forklift Truck Scale Sales, Revenue, Price and Gross Margin (2019-2024)
 - 13.15.4 Kennedy Scales Main Business Overview
 - 13.15.5 Kennedy Scales Latest Developments
- 13.16 Timotex
 - 13.16.1 Timotex Company Information
 - 13.16.2 Timotex On-board Forklift Truck Scale Product Portfolios and Specifications
- 13.16.3 Timotex On-board Forklift Truck Scale Sales, Revenue, Price and Gross Margin (2019-2024)
 - 13.16.4 Timotex Main Business Overview
 - 13.16.5 Timotex Latest Developments

14 RESEARCH FINDINGS AND CONCLUSION



List Of Tables

LIST OF TABLES

- Table 1. On-board Forklift Truck Scale Annual Sales CAGR by Geographic Region (2019, 2023 & 2030) & (\$ millions)
- Table 2. On-board Forklift Truck Scale Annual Sales CAGR by Country/Region (2019, 2023 & 2030) & (\$ millions)
- Table 3. Major Players of Below 500Kg
- Table 4. Major Players of 500-1000Kg
- Table 5. Major Players of Above 1000Kg
- Table 6. Global On-board Forklift Truck Scale Sales by Type (2019-2024) & (K Units)
- Table 7. Global On-board Forklift Truck Scale Sales Market Share by Type (2019-2024)
- Table 8. Global On-board Forklift Truck Scale Revenue by Type (2019-2024) & (\$ million)
- Table 9. Global On-board Forklift Truck Scale Revenue Market Share by Type (2019-2024)
- Table 10. Global On-board Forklift Truck Scale Sale Price by Type (2019-2024) & (US\$/Unit)
- Table 11. Global On-board Forklift Truck Scale Sales by Application (2019-2024) & (K Units)
- Table 12. Global On-board Forklift Truck Scale Sales Market Share by Application (2019-2024)
- Table 13. Global On-board Forklift Truck Scale Revenue by Application (2019-2024)
- Table 14. Global On-board Forklift Truck Scale Revenue Market Share by Application (2019-2024)
- Table 15. Global On-board Forklift Truck Scale Sale Price by Application (2019-2024) & (US\$/Unit)
- Table 16. Global On-board Forklift Truck Scale Sales by Company (2019-2024) & (K Units)
- Table 17. Global On-board Forklift Truck Scale Sales Market Share by Company (2019-2024)
- Table 18. Global On-board Forklift Truck Scale Revenue by Company (2019-2024) (\$ Millions)
- Table 19. Global On-board Forklift Truck Scale Revenue Market Share by Company (2019-2024)
- Table 20. Global On-board Forklift Truck Scale Sale Price by Company (2019-2024) & (US\$/Unit)
- Table 21. Key Manufacturers On-board Forklift Truck Scale Producing Area Distribution



and Sales Area

Table 22. Players On-board Forklift Truck Scale Products Offered

Table 23. On-board Forklift Truck Scale Concentration Ratio (CR3, CR5 and CR10) & (2019-2024)

Table 24. New Products and Potential Entrants

Table 25. Mergers & Acquisitions, Expansion

Table 26. Global On-board Forklift Truck Scale Sales by Geographic Region (2019-2024) & (K Units)

Table 27. Global On-board Forklift Truck Scale Sales Market Share Geographic Region (2019-2024)

Table 28. Global On-board Forklift Truck Scale Revenue by Geographic Region (2019-2024) & (\$ millions)

Table 29. Global On-board Forklift Truck Scale Revenue Market Share by Geographic Region (2019-2024)

Table 30. Global On-board Forklift Truck Scale Sales by Country/Region (2019-2024) & (K Units)

Table 31. Global On-board Forklift Truck Scale Sales Market Share by Country/Region (2019-2024)

Table 32. Global On-board Forklift Truck Scale Revenue by Country/Region (2019-2024) & (\$ millions)

Table 33. Global On-board Forklift Truck Scale Revenue Market Share by Country/Region (2019-2024)

Table 34. Americas On-board Forklift Truck Scale Sales by Country (2019-2024) & (K Units)

Table 35. Americas On-board Forklift Truck Scale Sales Market Share by Country (2019-2024)

Table 36. Americas On-board Forklift Truck Scale Revenue by Country (2019-2024) & (\$ Millions)

Table 37. Americas On-board Forklift Truck Scale Revenue Market Share by Country (2019-2024)

Table 38. Americas On-board Forklift Truck Scale Sales by Type (2019-2024) & (K Units)

Table 39. Americas On-board Forklift Truck Scale Sales by Application (2019-2024) & (K Units)

Table 40. APAC On-board Forklift Truck Scale Sales by Region (2019-2024) & (K Units)

Table 41. APAC On-board Forklift Truck Scale Sales Market Share by Region (2019-2024)

Table 42. APAC On-board Forklift Truck Scale Revenue by Region (2019-2024) & (\$ Millions)



- Table 43. APAC On-board Forklift Truck Scale Revenue Market Share by Region (2019-2024)
- Table 44. APAC On-board Forklift Truck Scale Sales by Type (2019-2024) & (K Units)
- Table 45. APAC On-board Forklift Truck Scale Sales by Application (2019-2024) & (K Units)
- Table 46. Europe On-board Forklift Truck Scale Sales by Country (2019-2024) & (K Units)
- Table 47. Europe On-board Forklift Truck Scale Sales Market Share by Country (2019-2024)
- Table 48. Europe On-board Forklift Truck Scale Revenue by Country (2019-2024) & (\$ Millions)
- Table 49. Europe On-board Forklift Truck Scale Revenue Market Share by Country (2019-2024)
- Table 50. Europe On-board Forklift Truck Scale Sales by Type (2019-2024) & (K Units)
- Table 51. Europe On-board Forklift Truck Scale Sales by Application (2019-2024) & (K Units)
- Table 52. Middle East & Africa On-board Forklift Truck Scale Sales by Country (2019-2024) & (K Units)
- Table 53. Middle East & Africa On-board Forklift Truck Scale Sales Market Share by Country (2019-2024)
- Table 54. Middle East & Africa On-board Forklift Truck Scale Revenue by Country (2019-2024) & (\$ Millions)
- Table 55. Middle East & Africa On-board Forklift Truck Scale Revenue Market Share by Country (2019-2024)
- Table 56. Middle East & Africa On-board Forklift Truck Scale Sales by Type (2019-2024) & (K Units)
- Table 57. Middle East & Africa On-board Forklift Truck Scale Sales by Application (2019-2024) & (K Units)
- Table 58. Key Market Drivers & Growth Opportunities of On-board Forklift Truck Scale
- Table 59. Key Market Challenges & Risks of On-board Forklift Truck Scale
- Table 60. Key Industry Trends of On-board Forklift Truck Scale
- Table 61. On-board Forklift Truck Scale Raw Material
- Table 62. Key Suppliers of Raw Materials
- Table 63. On-board Forklift Truck Scale Distributors List
- Table 64. On-board Forklift Truck Scale Customer List
- Table 65. Global On-board Forklift Truck Scale Sales Forecast by Region (2025-2030) & (K Units)
- Table 66. Global On-board Forklift Truck Scale Revenue Forecast by Region (2025-2030) & (\$ millions)



Table 67. Americas On-board Forklift Truck Scale Sales Forecast by Country (2025-2030) & (K Units)

Table 68. Americas On-board Forklift Truck Scale Revenue Forecast by Country (2025-2030) & (\$ millions)

Table 69. APAC On-board Forklift Truck Scale Sales Forecast by Region (2025-2030) & (K Units)

Table 70. APAC On-board Forklift Truck Scale Revenue Forecast by Region (2025-2030) & (\$ millions)

Table 71. Europe On-board Forklift Truck Scale Sales Forecast by Country (2025-2030) & (K Units)

Table 72. Europe On-board Forklift Truck Scale Revenue Forecast by Country (2025-2030) & (\$ millions)

Table 73. Middle East & Africa On-board Forklift Truck Scale Sales Forecast by Country (2025-2030) & (K Units)

Table 74. Middle East & Africa On-board Forklift Truck Scale Revenue Forecast by Country (2025-2030) & (\$ millions)

Table 75. Global On-board Forklift Truck Scale Sales Forecast by Type (2025-2030) & (K Units)

Table 76. Global On-board Forklift Truck Scale Revenue Forecast by Type (2025-2030) & (\$ Millions)

Table 77. Global On-board Forklift Truck Scale Sales Forecast by Application (2025-2030) & (K Units)

Table 78. Global On-board Forklift Truck Scale Revenue Forecast by Application (2025-2030) & (\$ Millions)

Table 79. Mettler Toledo Basic Information, On-board Forklift Truck Scale Manufacturing Base, Sales Area and Its Competitors

Table 80. Mettler Toledo On-board Forklift Truck Scale Product Portfolios and Specifications

Table 81. Mettler Toledo On-board Forklift Truck Scale Sales (K Units), Revenue (\$ Million), Price (US\$/Unit) and Gross Margin (2019-2024)

Table 82. Mettler Toledo Main Business

Table 83. Mettler Toledo Latest Developments

Table 84. Cascade Corporation Basic Information, On-board Forklift Truck Scale Manufacturing Base, Sales Area and Its Competitors

Table 85. Cascade Corporation On-board Forklift Truck Scale Product Portfolios and Specifications

Table 86. Cascade Corporation On-board Forklift Truck Scale Sales (K Units), Revenue (\$ Million), Price (US\$/Unit) and Gross Margin (2019-2024)

Table 87. Cascade Corporation Main Business



Table 88. Cascade Corporation Latest Developments

Table 89. Walz Scale Basic Information, On-board Forklift Truck Scale Manufacturing

Base, Sales Area and Its Competitors

Table 90. Walz Scale On-board Forklift Truck Scale Product Portfolios and Specifications

Table 91. Walz Scale On-board Forklift Truck Scale Sales (K Units), Revenue (\$

Million), Price (US\$/Unit) and Gross Margin (2019-2024)

Table 92. Walz Scale Main Business

Table 93. Walz Scale Latest Developments

Table 94. Liftow Basic Information, On-board Forklift Truck Scale Manufacturing Base,

Sales Area and Its Competitors

Table 95. Liftow On-board Forklift Truck Scale Product Portfolios and Specifications

Table 96. Liftow On-board Forklift Truck Scale Sales (K Units), Revenue (\$ Million),

Price (US\$/Unit) and Gross Margin (2019-2024)

Table 97. Liftow Main Business

Table 98. Liftow Latest Developments

Table 99. Rice Lake Weighing Systems Basic Information, On-board Forklift Truck

Scale Manufacturing Base, Sales Area and Its Competitors

Table 100. Rice Lake Weighing Systems On-board Forklift Truck Scale Product

Portfolios and Specifications

Table 101. Rice Lake Weighing Systems On-board Forklift Truck Scale Sales (K Units),

Revenue (\$ Million), Price (US\$/Unit) and Gross Margin (2019-2024)

Table 102. Rice Lake Weighing Systems Main Business

Table 103. Rice Lake Weighing Systems Latest Developments

Table 104. American Forklift Scale Basic Information, On-board Forklift Truck Scale

Manufacturing Base, Sales Area and Its Competitors

Table 105. American Forklift Scale On-board Forklift Truck Scale Product Portfolios and

Specifications

Table 106. American Forklift Scale On-board Forklift Truck Scale Sales (K Units),

Revenue (\$ Million), Price (US\$/Unit) and Gross Margin (2019-2024)

Table 107. American Forklift Scale Main Business

Table 108. American Forklift Scale Latest Developments

Table 109. Agreto Basic Information, On-board Forklift Truck Scale Manufacturing

Base, Sales Area and Its Competitors

Table 110. Agreto On-board Forklift Truck Scale Product Portfolios and Specifications

Table 111. Agreto On-board Forklift Truck Scale Sales (K Units), Revenue (\$ Million),

Price (US\$/Unit) and Gross Margin (2019-2024)

Table 112. Agreto Main Business

Table 113. Agreto Latest Developments



Table 114. Atlas Weighing Basic Information, On-board Forklift Truck Scale Manufacturing Base, Sales Area and Its Competitors

Table 115. Atlas Weighing On-board Forklift Truck Scale Product Portfolios and Specifications

Table 116. Atlas Weighing On-board Forklift Truck Scale Sales (K Units), Revenue (\$ Million), Price (US\$/Unit) and Gross Margin (2019-2024)

Table 117. Atlas Weighing Main Business

Table 118. Atlas Weighing Latest Developments

Table 119. Data Weighing Systems Basic Information, On-board Forklift Truck Scale Manufacturing Base, Sales Area and Its Competitors

Table 120. Data Weighing Systems On-board Forklift Truck Scale Product Portfolios and Specifications

Table 121. Data Weighing Systems On-board Forklift Truck Scale Sales (K Units),

Revenue (\$ Million), Price (US\$/Unit) and Gross Margin (2019-2024)

Table 122. Data Weighing Systems Main Business

Table 123. Data Weighing Systems Latest Developments

Table 124. RAVAS Basic Information, On-board Forklift Truck Scale Manufacturing

Base, Sales Area and Its Competitors

Table 125. RAVAS On-board Forklift Truck Scale Product Portfolios and Specifications

Table 126. RAVAS On-board Forklift Truck Scale Sales (K Units), Revenue (\$ Million),

Price (US\$/Unit) and Gross Margin (2019-2024)

Table 127. RAVAS Main Business

Table 128. RAVAS Latest Developments

Table 129. Superior Scale Basic Information, On-board Forklift Truck Scale

Manufacturing Base, Sales Area and Its Competitors

Table 130. Superior Scale On-board Forklift Truck Scale Product Portfolios and Specifications

Table 131. Superior Scale On-board Forklift Truck Scale Sales (K Units), Revenue (\$ Million), Price (US\$/Unit) and Gross Margin (2019-2024)

Table 132. Superior Scale Main Business

Table 133. Superior Scale Latest Developments

Table 134. Fairbanks Scales Basic Information, On-board Forklift Truck Scale

Manufacturing Base, Sales Area and Its Competitors

Table 135. Fairbanks Scales On-board Forklift Truck Scale Product Portfolios and Specifications

Table 136. Fairbanks Scales On-board Forklift Truck Scale Sales (K Units), Revenue (\$ Million), Price (US\$/Unit) and Gross Margin (2019-2024)

Table 137. Fairbanks Scales Main Business

Table 138. Fairbanks Scales Latest Developments



Table 139. American Scale Company Basic Information, On-board Forklift Truck Scale Manufacturing Base, Sales Area and Its Competitors

Table 140. American Scale Company On-board Forklift Truck Scale Product Portfolios and Specifications

Table 141. American Scale Company On-board Forklift Truck Scale Sales (K Units),

Revenue (\$ Million), Price (US\$/Unit) and Gross Margin (2019-2024)

Table 142. American Scale Company Main Business

Table 143. American Scale Company Latest Developments

Table 144. Central Carolina Scale Basic Information, On-board Forklift Truck Scale Manufacturing Base, Sales Area and Its Competitors

Table 145. Central Carolina Scale On-board Forklift Truck Scale Product Portfolios and Specifications

Table 146. Central Carolina Scale On-board Forklift Truck Scale Sales (K Units),

Revenue (\$ Million), Price (US\$/Unit) and Gross Margin (2019-2024)

Table 147. Central Carolina Scale Main Business

Table 148. Central Carolina Scale Latest Developments

Table 149. Kennedy Scales Basic Information, On-board Forklift Truck Scale

Manufacturing Base, Sales Area and Its Competitors

Table 150. Kennedy Scales On-board Forklift Truck Scale Product Portfolios and Specifications

Table 151. Kennedy Scales On-board Forklift Truck Scale Sales (K Units), Revenue (\$ Million), Price (US\$/Unit) and Gross Margin (2019-2024)

Table 152. Kennedy Scales Main Business

Table 153. Kennedy Scales Latest Developments

Table 154. Timotex Basic Information, On-board Forklift Truck Scale Manufacturing

Base, Sales Area and Its Competitors

Table 155. Timotex On-board Forklift Truck Scale Product Portfolios and Specifications

Table 156. Timotex On-board Forklift Truck Scale Sales (K Units), Revenue (\$ Million),

Price (US\$/Unit) and Gross Margin (2019-2024)

Table 157. Timotex Main Business

Table 158. Timotex Latest Developments



List Of Figures

LIST OF FIGURES

- Figure 1. Picture of On-board Forklift Truck Scale
- Figure 2. On-board Forklift Truck Scale Report Years Considered
- Figure 3. Research Objectives
- Figure 4. Research Methodology
- Figure 5. Research Process and Data Source
- Figure 6. Global On-board Forklift Truck Scale Sales Growth Rate 2019-2030 (K Units)
- Figure 7. Global On-board Forklift Truck Scale Revenue Growth Rate 2019-2030 (\$ Millions)
- Figure 8. On-board Forklift Truck Scale Sales by Region (2019, 2023 & 2030) & (\$ Millions)
- Figure 9. Product Picture of Below 500Kg
- Figure 10. Product Picture of 500-1000Kg
- Figure 11. Product Picture of Above 1000Kg
- Figure 12. Global On-board Forklift Truck Scale Sales Market Share by Type in 2023
- Figure 13. Global On-board Forklift Truck Scale Revenue Market Share by Type (2019-2024)
- Figure 14. On-board Forklift Truck Scale Consumed in Logistics
- Figure 15. Global On-board Forklift Truck Scale Market: Logistics (2019-2024) & (K Units)
- Figure 16. On-board Forklift Truck Scale Consumed in Agriculture
- Figure 17. Global On-board Forklift Truck Scale Market: Agriculture (2019-2024) & (K Units)
- Figure 18. On-board Forklift Truck Scale Consumed in Mining
- Figure 19. Global On-board Forklift Truck Scale Market: Mining (2019-2024) & (K Units)
- Figure 20. On-board Forklift Truck Scale Consumed in Manufacturing
- Figure 21. Global On-board Forklift Truck Scale Market: Manufacturing (2019-2024) & (K Units)
- Figure 22. On-board Forklift Truck Scale Consumed in Others
- Figure 23. Global On-board Forklift Truck Scale Market: Others (2019-2024) & (K Units)
- Figure 24. Global On-board Forklift Truck Scale Sales Market Share by Application (2023)
- Figure 25. Global On-board Forklift Truck Scale Revenue Market Share by Application in 2023
- Figure 26. On-board Forklift Truck Scale Sales Market by Company in 2023 (K Units)
- Figure 27. Global On-board Forklift Truck Scale Sales Market Share by Company in



2023

- Figure 28. On-board Forklift Truck Scale Revenue Market by Company in 2023 (\$ Million)
- Figure 29. Global On-board Forklift Truck Scale Revenue Market Share by Company in 2023
- Figure 30. Global On-board Forklift Truck Scale Sales Market Share by Geographic Region (2019-2024)
- Figure 31. Global On-board Forklift Truck Scale Revenue Market Share by Geographic Region in 2023
- Figure 32. Americas On-board Forklift Truck Scale Sales 2019-2024 (K Units)
- Figure 33. Americas On-board Forklift Truck Scale Revenue 2019-2024 (\$ Millions)
- Figure 34. APAC On-board Forklift Truck Scale Sales 2019-2024 (K Units)
- Figure 35. APAC On-board Forklift Truck Scale Revenue 2019-2024 (\$ Millions)
- Figure 36. Europe On-board Forklift Truck Scale Sales 2019-2024 (K Units)
- Figure 37. Europe On-board Forklift Truck Scale Revenue 2019-2024 (\$ Millions)
- Figure 38. Middle East & Africa On-board Forklift Truck Scale Sales 2019-2024 (K Units)
- Figure 39. Middle East & Africa On-board Forklift Truck Scale Revenue 2019-2024 (\$ Millions)
- Figure 40. Americas On-board Forklift Truck Scale Sales Market Share by Country in 2023
- Figure 41. Americas On-board Forklift Truck Scale Revenue Market Share by Country in 2023
- Figure 42. Americas On-board Forklift Truck Scale Sales Market Share by Type (2019-2024)
- Figure 43. Americas On-board Forklift Truck Scale Sales Market Share by Application (2019-2024)
- Figure 44. United States On-board Forklift Truck Scale Revenue Growth 2019-2024 (\$ Millions)
- Figure 45. Canada On-board Forklift Truck Scale Revenue Growth 2019-2024 (\$ Millions)
- Figure 46. Mexico On-board Forklift Truck Scale Revenue Growth 2019-2024 (\$ Millions)
- Figure 47. Brazil On-board Forklift Truck Scale Revenue Growth 2019-2024 (\$ Millions)
- Figure 48. APAC On-board Forklift Truck Scale Sales Market Share by Region in 2023
- Figure 49. APAC On-board Forklift Truck Scale Revenue Market Share by Regions in 2023
- Figure 50. APAC On-board Forklift Truck Scale Sales Market Share by Type (2019-2024)



- Figure 51. APAC On-board Forklift Truck Scale Sales Market Share by Application (2019-2024)
- Figure 52. China On-board Forklift Truck Scale Revenue Growth 2019-2024 (\$ Millions)
- Figure 53. Japan On-board Forklift Truck Scale Revenue Growth 2019-2024 (\$ Millions)
- Figure 54. South Korea On-board Forklift Truck Scale Revenue Growth 2019-2024 (\$ Millions)
- Figure 55. Southeast Asia On-board Forklift Truck Scale Revenue Growth 2019-2024 (\$ Millions)
- Figure 56. India On-board Forklift Truck Scale Revenue Growth 2019-2024 (\$ Millions)
- Figure 57. Australia On-board Forklift Truck Scale Revenue Growth 2019-2024 (\$ Millions)
- Figure 58. China Taiwan On-board Forklift Truck Scale Revenue Growth 2019-2024 (\$ Millions)
- Figure 59. Europe On-board Forklift Truck Scale Sales Market Share by Country in 2023
- Figure 60. Europe On-board Forklift Truck Scale Revenue Market Share by Country in 2023
- Figure 61. Europe On-board Forklift Truck Scale Sales Market Share by Type (2019-2024)
- Figure 62. Europe On-board Forklift Truck Scale Sales Market Share by Application (2019-2024)
- Figure 63. Germany On-board Forklift Truck Scale Revenue Growth 2019-2024 (\$ Millions)
- Figure 64. France On-board Forklift Truck Scale Revenue Growth 2019-2024 (\$ Millions)
- Figure 65. UK On-board Forklift Truck Scale Revenue Growth 2019-2024 (\$ Millions)
- Figure 66. Italy On-board Forklift Truck Scale Revenue Growth 2019-2024 (\$ Millions)
- Figure 67. Russia On-board Forklift Truck Scale Revenue Growth 2019-2024 (\$ Millions)
- Figure 68. Middle East & Africa On-board Forklift Truck Scale Sales Market Share by Country in 2023
- Figure 69. Middle East & Africa On-board Forklift Truck Scale Revenue Market Share by Country in 2023
- Figure 70. Middle East & Africa On-board Forklift Truck Scale Sales Market Share by Type (2019-2024)
- Figure 71. Middle East & Africa On-board Forklift Truck Scale Sales Market Share by Application (2019-2024)
- Figure 72. Egypt On-board Forklift Truck Scale Revenue Growth 2019-2024 (\$ Millions)
- Figure 73. South Africa On-board Forklift Truck Scale Revenue Growth 2019-2024 (\$



Millions)

- Figure 74. Israel On-board Forklift Truck Scale Revenue Growth 2019-2024 (\$ Millions)
- Figure 75. Turkey On-board Forklift Truck Scale Revenue Growth 2019-2024 (\$ Millions)
- Figure 76. GCC Country On-board Forklift Truck Scale Revenue Growth 2019-2024 (\$ Millions)
- Figure 77. Manufacturing Cost Structure Analysis of On-board Forklift Truck Scale in 2023
- Figure 78. Manufacturing Process Analysis of On-board Forklift Truck Scale
- Figure 79. Industry Chain Structure of On-board Forklift Truck Scale
- Figure 80. Channels of Distribution
- Figure 81. Global On-board Forklift Truck Scale Sales Market Forecast by Region (2025-2030)
- Figure 82. Global On-board Forklift Truck Scale Revenue Market Share Forecast by Region (2025-2030)
- Figure 83. Global On-board Forklift Truck Scale Sales Market Share Forecast by Type (2025-2030)
- Figure 84. Global On-board Forklift Truck Scale Revenue Market Share Forecast by Type (2025-2030)
- Figure 85. Global On-board Forklift Truck Scale Sales Market Share Forecast by Application (2025-2030)
- Figure 86. Global On-board Forklift Truck Scale Revenue Market Share Forecast by Application (2025-2030)



I would like to order

Product name: Global On-board Forklift Truck Scale Market Growth 2024-2030

Product link: https://marketpublishers.com/r/G161D3355D01EN.html

Price: US\$ 3,660.00 (Single User License / Electronic Delivery)

If you want to order Corporate License or Hard Copy, please, contact our Customer

Service:

info@marketpublishers.com

Payment

First name:

To pay by Credit Card (Visa, MasterCard, American Express, PayPal), please, click button on product page https://marketpublishers.com/r/G161D3355D01EN.html

To pay by Wire Transfer, please, fill in your contact details in the form below:

Last name:	
Email:	
Company:	
Address:	
City:	
Zip code:	
Country:	
Tel:	
Fax:	
Your message:	
	**All fields are required
	Custumer signature

Please, note that by ordering from marketpublishers.com you are agreeing to our Terms & Conditions at https://marketpublishers.com/docs/terms.html

To place an order via fax simply print this form, fill in the information below and fax the completed form to +44 20 7900 3970