

# Global Oil Storage Tank Derrick Market Growth 2023-2029

https://marketpublishers.com/r/GEDAEE7CBB47EN.html

Date: November 2023

Pages: 130

Price: US\$ 3,660.00 (Single User License)

ID: GEDAEE7CBB47EN

# **Abstracts**

The report requires updating with new data and is sent in 48 hours after order is placed.

According to our LPI (LP Information) latest study, the global Oil Storage Tank Derrick market size was valued at US\$ million in 2022. With growing demand in downstream market, the Oil Storage Tank Derrick is forecast to a readjusted size of US\$ million by 2029 with a CAGR of % during review period.

The research report highlights the growth potential of the global Oil Storage Tank Derrick market. Oil Storage Tank Derrick are expected to show stable growth in the future market. However, product differentiation, reducing costs, and supply chain optimization remain crucial for the widespread adoption of Oil Storage Tank Derrick. Market players need to invest in research and development, forge strategic partnerships, and align their offerings with evolving consumer preferences to capitalize on the immense opportunities presented by the Oil Storage Tank Derrick market.

The oil storage tank derrick refers to the structure used to support and fix the oil storage tank to ensure the stability and safety of the storage tank. They are commonly used in the petroleum and chemical industries to provide support for the storage of oil, natural gas and chemicals.

Growth in the petroleum and chemical industries as global energy demand increases will drive the growth of the oil storage tank derrick market. At the same time, safety requirements for storage facilities are also increasing, which promotes the need for higher quality, safer and more reliable oil storage tank derricks.

Key Features:



The report on Oil Storage Tank Derrick market reflects various aspects and provide valuable insights into the industry.

Market Size and Growth: The research report provide an overview of the current size and growth of the Oil Storage Tank Derrick market. It may include historical data, market segmentation by Type (e.g., Steel Structure Derrick, Concrete Derrick), and regional breakdowns.

Market Drivers and Challenges: The report can identify and analyse the factors driving the growth of the Oil Storage Tank Derrick market, such as government regulations, environmental concerns, technological advancements, and changing consumer preferences. It can also highlight the challenges faced by the industry, including infrastructure limitations, range anxiety, and high upfront costs.

Competitive Landscape: The research report provides analysis of the competitive landscape within the Oil Storage Tank Derrick market. It includes profiles of key players, their market share, strategies, and product offerings. The report can also highlight emerging players and their potential impact on the market.

Technological Developments: The research report can delve into the latest technological developments in the Oil Storage Tank Derrick industry. This include advancements in Oil Storage Tank Derrick technology, Oil Storage Tank Derrick new entrants, Oil Storage Tank Derrick new investment, and other innovations that are shaping the future of Oil Storage Tank Derrick.

Downstream Procumbent Preference: The report can shed light on customer procumbent behaviour and adoption trends in the Oil Storage Tank Derrick market. It includes factors influencing customer 'purchasing decisions, preferences for Oil Storage Tank Derrick product.

Government Policies and Incentives: The research report analyse the impact of government policies and incentives on the Oil Storage Tank Derrick market. This may include an assessment of regulatory frameworks, subsidies, tax incentives, and other measures aimed at promoting Oil Storage Tank Derrick market. The report also evaluates the effectiveness of these policies in driving market growth.

Environmental Impact and Sustainability: The research report assess the environmental impact and sustainability aspects of the Oil Storage Tank Derrick market.



Market Forecasts and Future Outlook: Based on the analysis conducted, the research report provide market forecasts and outlook for the Oil Storage Tank Derrick industry. This includes projections of market size, growth rates, regional trends, and predictions on technological advancements and policy developments.

Recommendations and Opportunities: The report conclude with recommendations for industry stakeholders, policymakers, and investors. It highlights potential opportunities for market players to capitalize on emerging trends, overcome challenges, and contribute to the growth and development of the Oil Storage Tank Derrick market.

Market Segmentation:

Oil Storage Tank Derrick market is split by Type and by Application. For the period 2018-2029, the growth among segments provides accurate calculations and forecasts for consumption value by Type, and by Application in terms of volume and value.

Segmentation by type

Steel Structure Derrick

Concrete Derrick

Segmentation by application

Petroleum

Chemical Industry

Natural Gas

This report also splits the market by region:

Americas

**United States** 



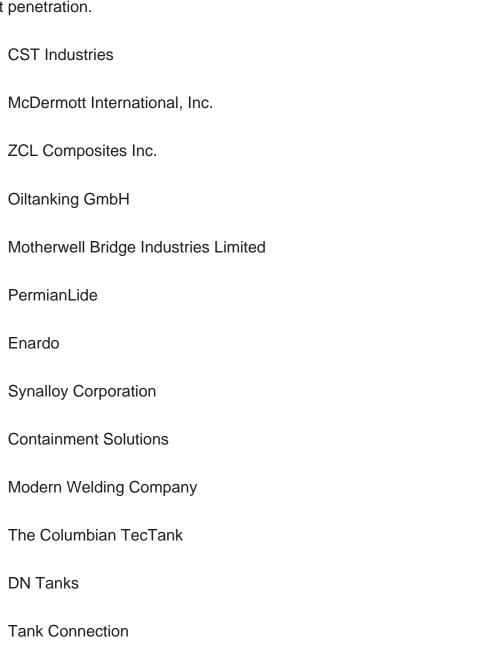
	Canada	
	Mexico	
	Brazil	
APAC		
	China	
	Japan	
	Korea	
	Southeast Asia	
	India	
	Australia	
Europ	Europe	
	Germany	
	France	
	UK	
	Italy	
	Russia	
Middle East & Africa		
	Egypt	
	South Africa	
	Israel	



Turkey

**GCC** Countries

The below companies that are profiled have been selected based on inputs gathered from primary experts and analyzing the company's coverage, product portfolio, its market penetration.



Petrochem Insulation Inc.

Tarsco Bolted Tank



Mesa Industries, Inc.

Fisher Tank Company

Central Valley Tank of California, Inc.

Hunan Dijing Environmental Protection New Materials Co., Ltd.

Key Questions Addressed in this Report

What is the 10-year outlook for the global Oil Storage Tank Derrick market?

What factors are driving Oil Storage Tank Derrick market growth, globally and by region?

Which technologies are poised for the fastest growth by market and region?

How do Oil Storage Tank Derrick market opportunities vary by end market size?

How does Oil Storage Tank Derrick break out type, application?



# **Contents**

The report requires updating with new data and is sent in 48 hours after order is placed.

According to our LPI (LP Information) latest study, the global Oil Storage Tank Derrick market size was valued at US\$ million in 2022. With growing demand in downstream market, the Oil Storage Tank Derrick is forecast to a readjusted size of US\$ million by 2029 with a CAGR of % during review period.

The research report highlights the growth potential of the global Oil Storage Tank Derrick market. Oil Storage Tank Derrick are expected to show stable growth in the future market. However, product differentiation, reducing costs, and supply chain optimization remain crucial for the widespread adoption of Oil Storage Tank Derrick. Market players need to invest in research and development, forge strategic partnerships, and align their offerings with evolving consumer preferences to capitalize on the immense opportunities presented by the Oil Storage Tank Derrick market.

The oil storage tank derrick refers to the structure used to support and fix the oil storage tank to ensure the stability and safety of the storage tank. They are commonly used in the petroleum and chemical industries to provide support for the storage of oil, natural gas and chemicals.

Growth in the petroleum and chemical industries as global energy demand increases will drive the growth of the oil storage tank derrick market. At the same time, safety requirements for storage facilities are also increasing, which promotes the need for higher quality, safer and more reliable oil storage tank derricks.

## Key Features:

The report on Oil Storage Tank Derrick market reflects various aspects and provide valuable insights into the industry.

Market Size and Growth: The research report provide an overview of the current size and growth of the Oil Storage Tank Derrick market. It may include historical data, market segmentation by Type (e.g., Steel Structure Derrick, Concrete Derrick), and regional breakdowns.

Market Drivers and Challenges: The report can identify and analyse the factors driving



the growth of the Oil Storage Tank Derrick market, such as government regulations, environmental concerns, technological advancements, and changing consumer preferences. It can also highlight the challenges faced by the industry, including infrastructure limitations, range anxiety, and high upfront costs.

Competitive Landscape: The research report provides analysis of the competitive landscape within the Oil Storage Tank Derrick market. It includes profiles of key players, their market share, strategies, and product offerings. The report can also highlight emerging players and their potential impact on the market.

Technological Developments: The research report can delve into the latest technological developments in the Oil Storage Tank Derrick industry. This include advancements in Oil Storage Tank Derrick technology, Oil Storage Tank Derrick new entrants, Oil Storage Tank Derrick new investment, and other innovations that are shaping the future of Oil Storage Tank Derrick.

Downstream Procumbent Preference: The report can shed light on customer procumbent behaviour and adoption trends in the Oil Storage Tank Derrick market. It includes factors influencing customer 'purchasing decisions, preferences for Oil Storage Tank Derrick product.

Government Policies and Incentives: The research report analyse the impact of government policies and incentives on the Oil Storage Tank Derrick market. This may include an assessment of regulatory frameworks, subsidies, tax incentives, and other measures aimed at promoting Oil Storage Tank Derrick market. The report also evaluates the effectiveness of these policies in driving market growth.

Environmental Impact and Sustainability: The research report assess the environmental impact and sustainability aspects of the Oil Storage Tank Derrick market.

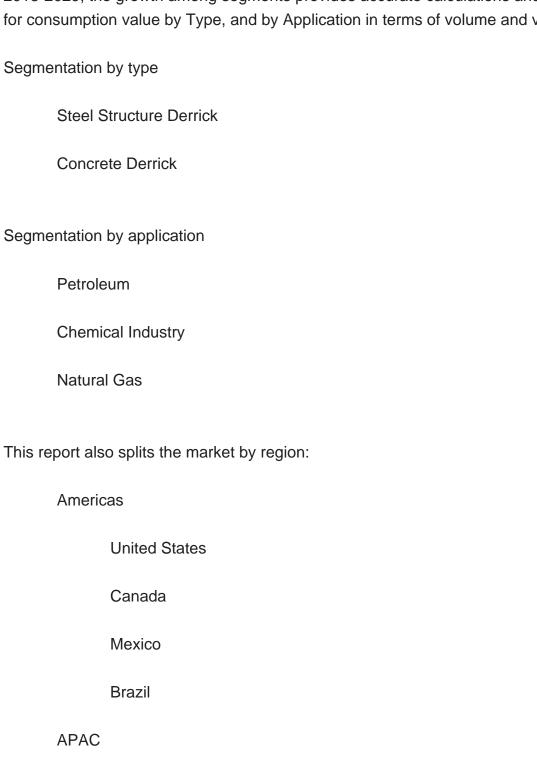
Market Forecasts and Future Outlook: Based on the analysis conducted, the research report provide market forecasts and outlook for the Oil Storage Tank Derrick industry. This includes projections of market size, growth rates, regional trends, and predictions on technological advancements and policy developments.

Recommendations and Opportunities: The report conclude with recommendations for industry stakeholders, policymakers, and investors. It highlights potential opportunities for market players to capitalize on emerging trends, overcome challenges, and contribute to the growth and development of the Oil Storage Tank Derrick market.



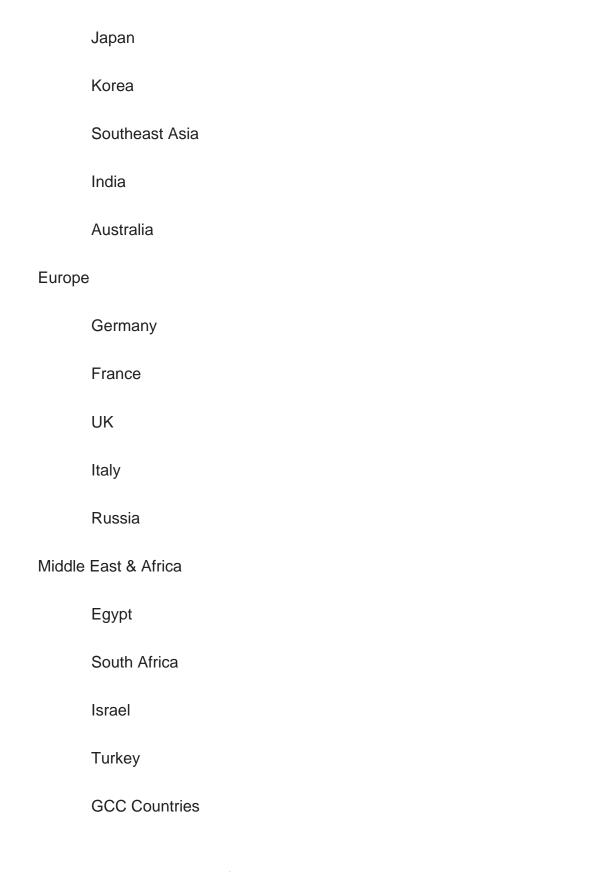
# Market Segmentation:

Oil Storage Tank Derrick market is split by Type and by Application. For the period 2018-2029, the growth among segments provides accurate calculations and forecasts for consumption value by Type, and by Application in terms of volume and value.



China





The below companies that are profiled have been selected based on inputs gathered from primary experts and analyzing the company's coverage, product portfolio, its market penetration.



CST Industries		
McDermott International, Inc.		
ZCL Composites Inc.		
Oiltanking GmbH		
Motherwell Bridge Industries Limited		
PermianLide		
Enardo		
Synalloy Corporation		
Containment Solutions		
Modern Welding Company		
The Columbian TecTank		
DN Tanks		
Tank Connection		
Tarsco Bolted Tank		
Petrochem Insulation Inc.		
Mesa Industries, Inc.		
Fisher Tank Company		
Central Valley Tank of California, Inc.		
Hunan Dijing Environmental Protection New Materials Co., Ltd.		



Key Questions Addressed in this Report

What is the 10-year outlook for the global Oil Storage Tank Derrick market?

What factors are driving Oil Storage Tank Derrick market growth, globally and by region?

Which technologies are poised for the fastest growth by market and region?

How do Oil Storage Tank Derrick market opportunities vary by end market size?

How does Oil Storage Tank Derrick break out type, application?



# **List Of Tables**

#### LIST OF TABLES

- Table 1. Oil Storage Tank Derrick Annual Sales CAGR by Geographic Region (2018, 2022 & 2029) & (\$ millions)
- Table 2. Oil Storage Tank Derrick Annual Sales CAGR by Country/Region (2018, 2022 & 2029) & (\$ millions)
- Table 3. Major Players of Steel Structure Derrick
- Table 4. Major Players of Concrete Derrick
- Table 5. Global Oil Storage Tank Derrick Sales by Type (2018-2023) & (K Units)
- Table 6. Global Oil Storage Tank Derrick Sales Market Share by Type (2018-2023)
- Table 7. Global Oil Storage Tank Derrick Revenue by Type (2018-2023) & (\$ million)
- Table 8. Global Oil Storage Tank Derrick Revenue Market Share by Type (2018-2023)
- Table 9. Global Oil Storage Tank Derrick Sale Price by Type (2018-2023) & (US\$/Unit)
- Table 10. Global Oil Storage Tank Derrick Sales by Application (2018-2023) & (K Units)
- Table 11. Global Oil Storage Tank Derrick Sales Market Share by Application (2018-2023)
- Table 12. Global Oil Storage Tank Derrick Revenue by Application (2018-2023)
- Table 13. Global Oil Storage Tank Derrick Revenue Market Share by Application (2018-2023)
- Table 14. Global Oil Storage Tank Derrick Sale Price by Application (2018-2023) & (US\$/Unit)
- Table 15. Global Oil Storage Tank Derrick Sales by Company (2018-2023) & (K Units)
- Table 16. Global Oil Storage Tank Derrick Sales Market Share by Company (2018-2023)
- Table 17. Global Oil Storage Tank Derrick Revenue by Company (2018-2023) (\$ Millions)
- Table 18. Global Oil Storage Tank Derrick Revenue Market Share by Company (2018-2023)
- Table 19. Global Oil Storage Tank Derrick Sale Price by Company (2018-2023) & (US\$/Unit)
- Table 20. Key Manufacturers Oil Storage Tank Derrick Producing Area Distribution and Sales Area
- Table 21. Players Oil Storage Tank Derrick Products Offered
- Table 22. Oil Storage Tank Derrick Concentration Ratio (CR3, CR5 and CR10) & (2018-2023)
- Table 23. New Products and Potential Entrants
- Table 24. Mergers & Acquisitions, Expansion



- Table 25. Global Oil Storage Tank Derrick Sales by Geographic Region (2018-2023) & (K Units)
- Table 26. Global Oil Storage Tank Derrick Sales Market Share Geographic Region (2018-2023)
- Table 27. Global Oil Storage Tank Derrick Revenue by Geographic Region (2018-2023) & (\$ millions)
- Table 28. Global Oil Storage Tank Derrick Revenue Market Share by Geographic Region (2018-2023)
- Table 29. Global Oil Storage Tank Derrick Sales by Country/Region (2018-2023) & (K Units)
- Table 30. Global Oil Storage Tank Derrick Sales Market Share by Country/Region (2018-2023)
- Table 31. Global Oil Storage Tank Derrick Revenue by Country/Region (2018-2023) & (\$ millions)
- Table 32. Global Oil Storage Tank Derrick Revenue Market Share by Country/Region (2018-2023)
- Table 33. Americas Oil Storage Tank Derrick Sales by Country (2018-2023) & (K Units)
- Table 34. Americas Oil Storage Tank Derrick Sales Market Share by Country (2018-2023)
- Table 35. Americas Oil Storage Tank Derrick Revenue by Country (2018-2023) & (\$ Millions)
- Table 36. Americas Oil Storage Tank Derrick Revenue Market Share by Country (2018-2023)
- Table 37. Americas Oil Storage Tank Derrick Sales by Type (2018-2023) & (K Units)
- Table 38. Americas Oil Storage Tank Derrick Sales by Application (2018-2023) & (K Units)
- Table 39. APAC Oil Storage Tank Derrick Sales by Region (2018-2023) & (K Units)
- Table 40. APAC Oil Storage Tank Derrick Sales Market Share by Region (2018-2023)
- Table 41. APAC Oil Storage Tank Derrick Revenue by Region (2018-2023) & (\$ Millions)
- Table 42. APAC Oil Storage Tank Derrick Revenue Market Share by Region (2018-2023)
- Table 43. APAC Oil Storage Tank Derrick Sales by Type (2018-2023) & (K Units)
- Table 44. APAC Oil Storage Tank Derrick Sales by Application (2018-2023) & (K Units)
- Table 45. Europe Oil Storage Tank Derrick Sales by Country (2018-2023) & (K Units)
- Table 46. Europe Oil Storage Tank Derrick Sales Market Share by Country (2018-2023)
- Table 47. Europe Oil Storage Tank Derrick Revenue by Country (2018-2023) & (\$ Millions)
- Table 48. Europe Oil Storage Tank Derrick Revenue Market Share by Country



(2018-2023)

Table 49. Europe Oil Storage Tank Derrick Sales by Type (2018-2023) & (K Units)

Table 50. Europe Oil Storage Tank Derrick Sales by Application (2018-2023) & (K Units)

Table 51. Middle East & Africa Oil Storage Tank Derrick Sales by Country (2018-2023) & (K Units)

Table 52. Middle East & Africa Oil Storage Tank Derrick Sales Market Share by Country (2018-2023)

Table 53. Middle East & Africa Oil Storage Tank Derrick Revenue by Country (2018-2023) & (\$ Millions)

Table 54. Middle East & Africa Oil Storage Tank Derrick Revenue Market Share by Country (2018-2023)

Table 55. Middle East & Africa Oil Storage Tank Derrick Sales by Type (2018-2023) & (K Units)

Table 56. Middle East & Africa Oil Storage Tank Derrick Sales by Application (2018-2023) & (K Units)

Table 57. Key Market Drivers & Growth Opportunities of Oil Storage Tank Derrick

Table 58. Key Market Challenges & Risks of Oil Storage Tank Derrick

Table 59. Key Industry Trends of Oil Storage Tank Derrick

Table 60. Oil Storage Tank Derrick Raw Material

Table 61. Key Suppliers of Raw Materials

Table 62. Oil Storage Tank Derrick Distributors List

Table 63. Oil Storage Tank Derrick Customer List

Table 64. Global Oil Storage Tank Derrick Sales Forecast by Region (2024-2029) & (K Units)

Table 65. Global Oil Storage Tank Derrick Revenue Forecast by Region (2024-2029) & (\$ millions)

Table 66. Americas Oil Storage Tank Derrick Sales Forecast by Country (2024-2029) & (K Units)

Table 67. Americas Oil Storage Tank Derrick Revenue Forecast by Country (2024-2029) & (\$ millions)

Table 68. APAC Oil Storage Tank Derrick Sales Forecast by Region (2024-2029) & (K Units)

Table 69. APAC Oil Storage Tank Derrick Revenue Forecast by Region (2024-2029) & (\$ millions)

Table 70. Europe Oil Storage Tank Derrick Sales Forecast by Country (2024-2029) & (K Units)

Table 71. Europe Oil Storage Tank Derrick Revenue Forecast by Country (2024-2029) & (\$ millions)



Table 72. Middle East & Africa Oil Storage Tank Derrick Sales Forecast by Country (2024-2029) & (K Units)

Table 73. Middle East & Africa Oil Storage Tank Derrick Revenue Forecast by Country (2024-2029) & (\$ millions)

Table 74. Global Oil Storage Tank Derrick Sales Forecast by Type (2024-2029) & (K Units)

Table 75. Global Oil Storage Tank Derrick Revenue Forecast by Type (2024-2029) & (\$ Millions)

Table 76. Global Oil Storage Tank Derrick Sales Forecast by Application (2024-2029) & (K Units)

Table 77. Global Oil Storage Tank Derrick Revenue Forecast by Application (2024-2029) & (\$ Millions)

Table 78. CST Industries Basic Information, Oil Storage Tank Derrick Manufacturing Base, Sales Area and Its Competitors

Table 79. CST Industries Oil Storage Tank Derrick Product Portfolios and Specifications

Table 80. CST Industries Oil Storage Tank Derrick Sales (K Units), Revenue (\$ Million),

Price (US\$/Unit) and Gross Margin (2018-2023)

Table 81. CST Industries Main Business

Table 82. CST Industries Latest Developments

Table 83. McDermott International, Inc. Basic Information, Oil Storage Tank Derrick Manufacturing Base, Sales Area and Its Competitors

Table 84. McDermott International, Inc. Oil Storage Tank Derrick Product Portfolios and Specifications

Table 85. McDermott International, Inc. Oil Storage Tank Derrick Sales (K Units),

Revenue (\$ Million), Price (US\$/Unit) and Gross Margin (2018-2023)

Table 86. McDermott International, Inc. Main Business

Table 87. McDermott International, Inc. Latest Developments

Table 88. ZCL Composites Inc. Basic Information, Oil Storage Tank Derrick

Manufacturing Base, Sales Area and Its Competitors

Table 89. ZCL Composites Inc. Oil Storage Tank Derrick Product Portfolios and Specifications

Table 90. ZCL Composites Inc. Oil Storage Tank Derrick Sales (K Units), Revenue (\$ Million), Price (US\$/Unit) and Gross Margin (2018-2023)

Table 91. ZCL Composites Inc. Main Business

Table 92. ZCL Composites Inc. Latest Developments

Table 93. Oiltanking GmbH Basic Information, Oil Storage Tank Derrick Manufacturing

Base, Sales Area and Its Competitors

Table 94. Oiltanking GmbH Oil Storage Tank Derrick Product Portfolios and Specifications



Table 95. Oiltanking GmbH Oil Storage Tank Derrick Sales (K Units), Revenue (\$ Million), Price (US\$/Unit) and Gross Margin (2018-2023)

Table 96. Oiltanking GmbH Main Business

Table 97. Oiltanking GmbH Latest Developments

Table 98. Motherwell Bridge Industries Limited Basic Information, Oil Storage Tank

Derrick Manufacturing Base, Sales Area and Its Competitors

Table 99. Motherwell Bridge Industries Limited Oil Storage Tank Derrick Product Portfolios and Specifications

Table 100. Motherwell Bridge Industries Limited Oil Storage Tank Derrick Sales (K

Units), Revenue (\$ Million), Price (US\$/Unit) and Gross Margin (2018-2023)

Table 101. Motherwell Bridge Industries Limited Main Business

Table 102. Motherwell Bridge Industries Limited Latest Developments

Table 103. PermianLide Basic Information, Oil Storage Tank Derrick Manufacturing

Base, Sales Area and Its Competitors

Table 104. PermianLide Oil Storage Tank Derrick Product Portfolios and Specifications

Table 105. PermianLide Oil Storage Tank Derrick Sales (K Units), Revenue (\$ Million),

Price (US\$/Unit) and Gross Margin (2018-2023)

Table 106. PermianLide Main Business

Table 107. PermianLide Latest Developments

Table 108. Enardo Basic Information, Oil Storage Tank Derrick Manufacturing Base,

Sales Area and Its Competitors

Table 109. Enardo Oil Storage Tank Derrick Product Portfolios and Specifications

Table 110. Enardo Oil Storage Tank Derrick Sales (K Units), Revenue (\$ Million), Price

(US\$/Unit) and Gross Margin (2018-2023)

Table 111. Enardo Main Business

Table 112. Enardo Latest Developments

Table 113. Synalloy Corporation Basic Information, Oil Storage Tank Derrick

Manufacturing Base, Sales Area and Its Competitors

Table 114. Synalloy Corporation Oil Storage Tank Derrick Product Portfolios and Specifications

Table 115. Synalloy Corporation Oil Storage Tank Derrick Sales (K Units), Revenue (\$

Million), Price (US\$/Unit) and Gross Margin (2018-2023)

Table 116. Synalloy Corporation Main Business

Table 117. Synalloy Corporation Latest Developments

Table 118. Containment Solutions Basic Information, Oil Storage Tank Derrick

Manufacturing Base, Sales Area and Its Competitors

Table 119. Containment Solutions Oil Storage Tank Derrick Product Portfolios and Specifications

Table 120. Containment Solutions Oil Storage Tank Derrick Sales (K Units), Revenue (\$



Million), Price (US\$/Unit) and Gross Margin (2018-2023)

Table 121. Containment Solutions Main Business

Table 122. Containment Solutions Latest Developments

Table 123. Modern Welding Company Basic Information, Oil Storage Tank Derrick

Manufacturing Base, Sales Area and Its Competitors

Table 124. Modern Welding Company Oil Storage Tank Derrick Product Portfolios and Specifications

Table 125. Modern Welding Company Oil Storage Tank Derrick Sales (K Units),

Revenue (\$ Million), Price (US\$/Unit) and Gross Margin (2018-2023)

Table 126. Modern Welding Company Main Business

Table 127. Modern Welding Company Latest Developments

Table 128. The Columbian TecTank Basic Information, Oil Storage Tank Derrick

Manufacturing Base, Sales Area and Its Competitors

Table 129. The Columbian TecTank Oil Storage Tank Derrick Product Portfolios and Specifications

Table 130. The Columbian TecTank Oil Storage Tank Derrick Sales (K Units), Revenue

(\$ Million), Price (US\$/Unit) and Gross Margin (2018-2023)

Table 131. The Columbian TecTank Main Business

Table 132. The Columbian TecTank Latest Developments

Table 133. DN Tanks Basic Information, Oil Storage Tank Derrick Manufacturing Base,

Sales Area and Its Competitors

Table 134. DN Tanks Oil Storage Tank Derrick Product Portfolios and Specifications

Table 135. DN Tanks Oil Storage Tank Derrick Sales (K Units), Revenue (\$ Million),

Price (US\$/Unit) and Gross Margin (2018-2023)

Table 136. DN Tanks Main Business

Table 137. DN Tanks Latest Developments

Table 138. Tank Connection Basic Information, Oil Storage Tank Derrick Manufacturing

Base, Sales Area and Its Competitors

Table 139. Tank Connection Oil Storage Tank Derrick Product Portfolios and

Specifications

Table 140. Tank Connection Oil Storage Tank Derrick Sales (K Units), Revenue (\$

Million), Price (US\$/Unit) and Gross Margin (2018-2023)

Table 141. Tank Connection Main Business

Table 142. Tank Connection Latest Developments

Table 143. Tarsco Bolted Tank Basic Information, Oil Storage Tank Derrick

Manufacturing Base, Sales Area and Its Competitors

Table 144. Tarsco Bolted Tank Oil Storage Tank Derrick Product Portfolios and Specifications

Table 145. Tarsco Bolted Tank Oil Storage Tank Derrick Sales (K Units), Revenue (\$



Million), Price (US\$/Unit) and Gross Margin (2018-2023)

Table 146. Tarsco Bolted Tank Main Business

Table 147. Tarsco Bolted Tank Latest Developments

Table 148. Petrochem Insulation Inc. Basic Information, Oil Storage Tank Derrick

Manufacturing Base, Sales Area and Its Competitors

Table 149. Petrochem Insulation Inc. Oil Storage Tank Derrick Product Portfolios and Specifications

Table 150. Petrochem Insulation Inc. Oil Storage Tank Derrick Sales (K Units),

Revenue (\$ Million), Price (US\$/Unit) and Gross Margin (2018-2023)

Table 151. Petrochem Insulation Inc. Main Business

Table 152. Petrochem Insulation Inc. Latest Developments

Table 153. Mesa Industries, Inc. Basic Information, Oil Storage Tank Derrick

Manufacturing Base, Sales Area and Its Competitors

Table 154. Mesa Industries, Inc. Oil Storage Tank Derrick Product Portfolios and Specifications

Table 155. Mesa Industries, Inc. Oil Storage Tank Derrick Sales (K Units), Revenue (\$ Million), Price (US\$/Unit) and Gross Margin (2018-2023)

Table 156. Mesa Industries, Inc. Main Business

Table 157. Mesa Industries, Inc. Latest Developments

Table 158. Fisher Tank Company Basic Information, Oil Storage Tank Derrick

Manufacturing Base, Sales Area and Its Competitors

Table 159. Fisher Tank Company Oil Storage Tank Derrick Product Portfolios and Specifications

Table 160. Fisher Tank Company Oil Storage Tank Derrick Sales (K Units), Revenue (\$ Million), Price (US\$/Unit) and Gross Margin (2018-2023)

Table 161. Fisher Tank Company Main Business

Table 162. Fisher Tank Company Latest Developments

Table 163. Central Valley Tank of California, Inc. Basic Information, Oil Storage Tank

Derrick Manufacturing Base, Sales Area and Its Competitors

Table 164. Central Valley Tank of California, Inc. Oil Storage Tank Derrick Product Portfolios and Specifications

Table 165. Central Valley Tank of California, Inc. Oil Storage Tank Derrick Sales (K

Units), Revenue (\$ Million), Price (US\$/Unit) and Gross Margin (2018-2023)

Table 166. Central Valley Tank of California, Inc. Main Business

Table 167. Central Valley Tank of California, Inc. Latest Developments

Table 168. Hunan Dijing Environmental Protection New Materials Co., Ltd. Basic

Information, Oil Storage Tank Derrick Manufacturing Base, Sales Area and Its Competitors

Table 169. Hunan Dijing Environmental Protection New Materials Co., Ltd. Oil Storage



Tank Derrick Product Portfolios and Specifications

Table 170. Hunan Dijing Environmental Protection New Materials Co., Ltd. Oil Storage Tank Derrick Sales (K Units), Revenue (\$ Million), Price (US\$/Unit) and Gross Margin (2018-2023)

Table 171. Hunan Dijing Environmental Protection New Materials Co., Ltd. Main Business

Table 172. Hunan Dijing Environmental Protection New Materials Co., Ltd. Latest Developments



# **List Of Figures**

#### **LIST OF FIGURES**

- Figure 1. Picture of Oil Storage Tank Derrick
- Figure 2. Oil Storage Tank Derrick Report Years Considered
- Figure 3. Research Objectives
- Figure 4. Research Methodology
- Figure 5. Research Process and Data Source
- Figure 6. Global Oil Storage Tank Derrick Sales Growth Rate 2018-2029 (K Units)
- Figure 7. Global Oil Storage Tank Derrick Revenue Growth Rate 2018-2029 (\$ Millions)
- Figure 8. Oil Storage Tank Derrick Sales by Region (2018, 2022 & 2029) & (\$ Millions)
- Figure 9. Product Picture of Steel Structure Derrick
- Figure 10. Product Picture of Concrete Derrick
- Figure 11. Global Oil Storage Tank Derrick Sales Market Share by Type in 2022
- Figure 12. Global Oil Storage Tank Derrick Revenue Market Share by Type (2018-2023)
- Figure 13. Oil Storage Tank Derrick Consumed in Petroleum
- Figure 14. Global Oil Storage Tank Derrick Market: Petroleum (2018-2023) & (K Units)
- Figure 15. Oil Storage Tank Derrick Consumed in Chemical Industry
- Figure 16. Global Oil Storage Tank Derrick Market: Chemical Industry (2018-2023) & (K Units)
- Figure 17. Oil Storage Tank Derrick Consumed in Natural Gas
- Figure 18. Global Oil Storage Tank Derrick Market: Natural Gas (2018-2023) & (K Units)
- Figure 19. Global Oil Storage Tank Derrick Sales Market Share by Application (2022)
- Figure 20. Global Oil Storage Tank Derrick Revenue Market Share by Application in 2022
- Figure 21. Oil Storage Tank Derrick Sales Market by Company in 2022 (K Units)
- Figure 22. Global Oil Storage Tank Derrick Sales Market Share by Company in 2022
- Figure 23. Oil Storage Tank Derrick Revenue Market by Company in 2022 (\$ Million)
- Figure 24. Global Oil Storage Tank Derrick Revenue Market Share by Company in 2022
- Figure 25. Global Oil Storage Tank Derrick Sales Market Share by Geographic Region (2018-2023)
- Figure 26. Global Oil Storage Tank Derrick Revenue Market Share by Geographic Region in 2022
- Figure 27. Americas Oil Storage Tank Derrick Sales 2018-2023 (K Units)
- Figure 28. Americas Oil Storage Tank Derrick Revenue 2018-2023 (\$ Millions)
- Figure 29. APAC Oil Storage Tank Derrick Sales 2018-2023 (K Units)
- Figure 30. APAC Oil Storage Tank Derrick Revenue 2018-2023 (\$ Millions)



- Figure 31. Europe Oil Storage Tank Derrick Sales 2018-2023 (K Units)
- Figure 32. Europe Oil Storage Tank Derrick Revenue 2018-2023 (\$ Millions)
- Figure 33. Middle East & Africa Oil Storage Tank Derrick Sales 2018-2023 (K Units)
- Figure 34. Middle East & Africa Oil Storage Tank Derrick Revenue 2018-2023 (\$ Millions)
- Figure 35. Americas Oil Storage Tank Derrick Sales Market Share by Country in 2022
- Figure 36. Americas Oil Storage Tank Derrick Revenue Market Share by Country in 2022
- Figure 37. Americas Oil Storage Tank Derrick Sales Market Share by Type (2018-2023)
- Figure 38. Americas Oil Storage Tank Derrick Sales Market Share by Application (2018-2023)
- Figure 39. United States Oil Storage Tank Derrick Revenue Growth 2018-2023 (\$ Millions)
- Figure 40. Canada Oil Storage Tank Derrick Revenue Growth 2018-2023 (\$ Millions)
- Figure 41. Mexico Oil Storage Tank Derrick Revenue Growth 2018-2023 (\$ Millions)
- Figure 42. Brazil Oil Storage Tank Derrick Revenue Growth 2018-2023 (\$ Millions)
- Figure 43. APAC Oil Storage Tank Derrick Sales Market Share by Region in 2022
- Figure 44. APAC Oil Storage Tank Derrick Revenue Market Share by Regions in 2022
- Figure 45. APAC Oil Storage Tank Derrick Sales Market Share by Type (2018-2023)
- Figure 46. APAC Oil Storage Tank Derrick Sales Market Share by Application (2018-2023)
- Figure 47. China Oil Storage Tank Derrick Revenue Growth 2018-2023 (\$ Millions)
- Figure 48. Japan Oil Storage Tank Derrick Revenue Growth 2018-2023 (\$ Millions)
- Figure 49. South Korea Oil Storage Tank Derrick Revenue Growth 2018-2023 (\$ Millions)
- Figure 50. Southeast Asia Oil Storage Tank Derrick Revenue Growth 2018-2023 (\$ Millions)
- Figure 51. India Oil Storage Tank Derrick Revenue Growth 2018-2023 (\$ Millions)
- Figure 52. Australia Oil Storage Tank Derrick Revenue Growth 2018-2023 (\$ Millions)
- Figure 53. China Taiwan Oil Storage Tank Derrick Revenue Growth 2018-2023 (\$ Millions)
- Figure 54. Europe Oil Storage Tank Derrick Sales Market Share by Country in 2022
- Figure 55. Europe Oil Storage Tank Derrick Revenue Market Share by Country in 2022
- Figure 56. Europe Oil Storage Tank Derrick Sales Market Share by Type (2018-2023)
- Figure 57. Europe Oil Storage Tank Derrick Sales Market Share by Application (2018-2023)
- Figure 58. Germany Oil Storage Tank Derrick Revenue Growth 2018-2023 (\$ Millions)
- Figure 59. France Oil Storage Tank Derrick Revenue Growth 2018-2023 (\$ Millions)
- Figure 60. UK Oil Storage Tank Derrick Revenue Growth 2018-2023 (\$ Millions)



- Figure 61. Italy Oil Storage Tank Derrick Revenue Growth 2018-2023 (\$ Millions)
- Figure 62. Russia Oil Storage Tank Derrick Revenue Growth 2018-2023 (\$ Millions)
- Figure 63. Middle East & Africa Oil Storage Tank Derrick Sales Market Share by Country in 2022
- Figure 64. Middle East & Africa Oil Storage Tank Derrick Revenue Market Share by Country in 2022
- Figure 65. Middle East & Africa Oil Storage Tank Derrick Sales Market Share by Type (2018-2023)
- Figure 66. Middle East & Africa Oil Storage Tank Derrick Sales Market Share by Application (2018-2023)
- Figure 67. Egypt Oil Storage Tank Derrick Revenue Growth 2018-2023 (\$ Millions)
- Figure 68. South Africa Oil Storage Tank Derrick Revenue Growth 2018-2023 (\$ Millions)
- Figure 69. Israel Oil Storage Tank Derrick Revenue Growth 2018-2023 (\$ Millions)
- Figure 70. Turkey Oil Storage Tank Derrick Revenue Growth 2018-2023 (\$ Millions)
- Figure 71. GCC Country Oil Storage Tank Derrick Revenue Growth 2018-2023 (\$ Millions)
- Figure 72. Manufacturing Cost Structure Analysis of Oil Storage Tank Derrick in 2022
- Figure 73. Manufacturing Process Analysis of Oil Storage Tank Derrick
- Figure 74. Industry Chain Structure of Oil Storage Tank Derrick
- Figure 75. Channels of Distribution
- Figure 76. Global Oil Storage Tank Derrick Sales Market Forecast by Region (2024-2029)
- Figure 77. Global Oil Storage Tank Derrick Revenue Market Share Forecast by Region (2024-2029)
- Figure 78. Global Oil Storage Tank Derrick Sales Market Share Forecast by Type (2024-2029)
- Figure 79. Global Oil Storage Tank Derrick Revenue Market Share Forecast by Type (2024-2029)
- Figure 80. Global Oil Storage Tank Derrick Sales Market Share Forecast by Application (2024-2029)
- Figure 81. Global Oil Storage Tank Derrick Revenue Market Share Forecast by Application (2024-2029)



#### I would like to order

Product name: Global Oil Storage Tank Derrick Market Growth 2023-2029
Product link: <a href="https://marketpublishers.com/r/GEDAEE7CBB47EN.html">https://marketpublishers.com/r/GEDAEE7CBB47EN.html</a>

Price: US\$ 3,660.00 (Single User License / Electronic Delivery)

If you want to order Corporate License or Hard Copy, please, contact our Customer

Service:

info@marketpublishers.com

# **Payment**

To pay by Credit Card (Visa, MasterCard, American Express, PayPal), please, click button on product page <a href="https://marketpublishers.com/r/GEDAEE7CBB47EN.html">https://marketpublishers.com/r/GEDAEE7CBB47EN.html</a>

To pay by Wire Transfer, please, fill in your contact details in the form below:

i iiot riairio.	
Last name:	
Email:	
Company:	
Address:	
City:	
Zip code:	
Country:	
Tel:	
Fax:	
Your message:	
	**All fields are required
	Custumer signature

Please, note that by ordering from marketpublishers.com you are agreeing to our Terms & Conditions at <a href="https://marketpublishers.com/docs/terms.html">https://marketpublishers.com/docs/terms.html</a>

To place an order via fax simply print this form, fill in the information below and fax the completed form to +44 20 7900 3970